

**IBM Paris Laboratory** 1, place J.-B. Clément 93881 NOISY LE GRAND Cedex France

# VisualAge Pacbase

V2-V2.5 > V3.5 Migration Aid for developers using the VisualAge Pacbase WorkStation or the VA Pac character mode interface

# **Table of Contents**

1.	INTRODUCTION	3
1.1		
1.2	2 References	3
2.	CHANGES ON THE REPOSITORY ENTITIES	4
2.1	1 CHANGES CONDION TO ALL ENTITEES	4
	1 CHANGES COMMON TO ALL ENTITIES	
	2.1.1 Timestamp on all the VA Pac Entities	
	2.1.3 Line renumbering	
	2 Entity-specific changes	
	2.2.1 Meta-Entities and User Relations	
	2.2.2 User Entities	
	2.2.3 User Manual (entity code U)	
	2.2.4 Report (entity code R)	
	2.2.5 Parameterized Input Aid (entity code I)	
	2.2.6 Database Block	
	2.2.7 Text	
	2.2.8 Segment	
2	NEW FUNCTIONALITIES	16
3.		
3.1	1 DATABASE CODE ON THE LOGIN SCREEN	16
3.2	2 ENHANCED ONLINE SEARCH	16
3.3		
3.4	4 Job Monitoring	16
4.	THE CHOICE FIELD	18
4.1		
	4.1.1 All Entities	
	4.1.2 Menu	
	4.1.3 List	
	4.1.4 Database	
	4.1.5 Extension Entity	
4.2		
	4.2.1 List	
4.3	3 SUPPRESSED CHOICES	
	4.3.2 User Manual	
	4.3.3 Database Block	
	4.3.4 Program	
	4.3.5 User Entity	
	•	
5.	GENERATION-PRINT REQUESTS	21
5.1	1 New commands	21
5.2		
5.3		
_	COMPATIBILITY	22
6.	CONFATIBILIT	23
6.1		
6.2		
6.3		
	6.3.1 Extraction Master Path	
	6.3.2 Quality Rules	
6.4		
	641 JCL Example of a PAF Batch User Program	2.4

## 1. Introduction

## 1.1 Purpose of this document

This document is intended to help you migrate to VisualAge Pacbase V3.5, using the character-mode interface or the VA Pac WorkStation.

Changes and enhancements included in this version are related to the following topics:

- The Repository entities
- The new functionalities
- Online choices
- Generation-print commands
- Compatibility with Pactables, DSMS, and the PAF function

The purpose of this document is to facilitate the transition from the 2.0/2.5 version to the 3.5 version, while ensuring a complete usability of the prior version's functionalities.

## 1.2 References

For complete reference information, the following documents are recommended reading:

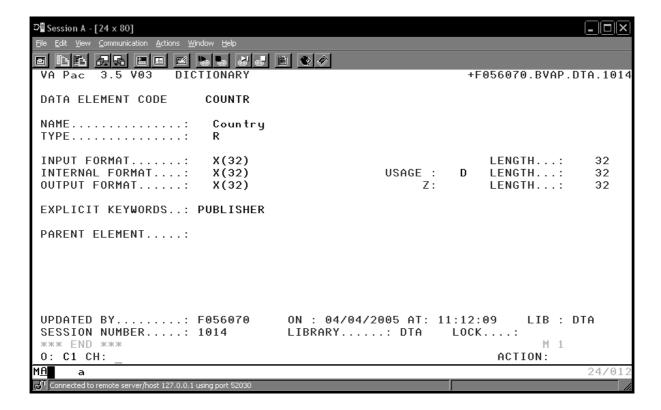
- Pocket Guide
- Character-mode User Interface
- User Interface Guide: VisualAge Pacbase WorkStation
- Data Dictionary

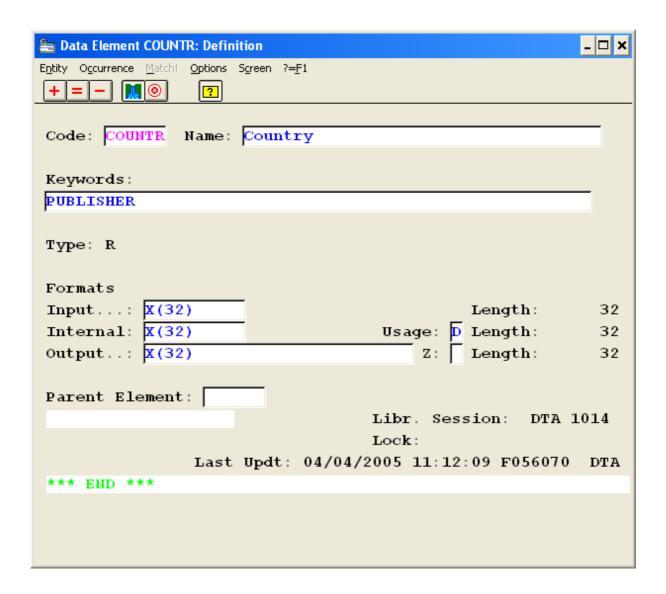
# 2. Changes on the Repository Entities

## 2.1 Changes Common to all Entities

## 2.1.1 Timestamp on all the VA Pac Entities

When an occurrence Definition or Description is updated, a timestamp record is updated. This record contains the date and time of the update, as well as the user who made it. This information is displayed on all Definition screens.





## 2.1.2 Splitting of the 'General Documentation' screen (-G) into several screens

In order to clarify the VA Pac model, the 'General Documentation' screen has been split into several screens.

GC choice

It replaces the –G choice on all the entities. It constitutes the actual comments. The following line types can be found on this screen:

- ' Comments 'A' Cobol alias
- GO choice

It is related to the options and parameters of the Screens, Dialogs or Database Blocks. It is reserved for the Library, Segment, Database Block, Screen and Program entities. The following line types can be found on this screen:

'O' Generation options

#### • - GG choice

It is related to the generation of the Database Blocks. It is reserved for the Segment, Database Block and Screen entities

The following line types can be found on this screen:

- 'G' Block generation.
- 'P' Generation of a Socrate Block (after line)
- 'V' Generation of a Socrate Block (before line)
- 'Z' Generation of a Socrate Block (after entity)

#### GE choice

It is related to the generation of error messages. It is reserved for the Data Structure, Screen, Segment and Data Element entities.

The following line types can be found on this screen:

- 'C' Documentation for online help
- 'D' Error message for batch applications
- 'F' Data Element code
- 'S' Modification of a standard error message
- 'T' Call of a Text section for the online help
- 'U' User error

#### – CR choice

It is related to the calls of occurrences via Relations.

Specificity of an 'I'-type line: call of a PIA

Depending on the value of the 'Line generation option' field entered in the PIA Description, the PIA call will be considered as a comment, a Dialog option or will be recognized upon generation:

- ➤ If one of the 'line generation option' lines is set to 'G', the PIA call will be present on the GG screen.
- ➢ If one of the 'line generation option' lines is set to 'O', the PIA call will be present on the − GO screen.
- ▶ In all the other cases, the PIA call will be present on the GC screen.

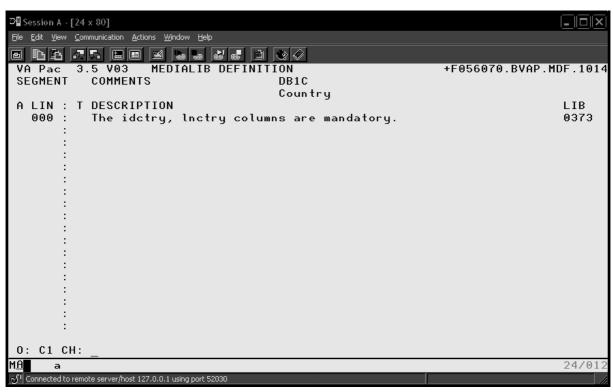
#### **Examples:**

A 'General Documentation' screen in the 2.5 version:

```
Paclink
                                                              2.5 U17
               MEDIALIB DEFINITION
VA Pac
                                                     +TEST.B670.MDF.757
SEGMENT
         GENERAL DOC.
                                  Country
A LIN : T COMMENT
                                                               LIB
         The idctry, lnctry columns are mandatory.
                                                               0373
  0757
  110 : C === List of country ordered by country's label
                                                               0757
  112 : C === be careful => the sc1c-lnctrs is defined in working
                                                               0757
  114 : C === like a Host Variable in the Server Component SC001C
                                                               0757
  116 : C === Don't forget to move the value from the logical View
                                                               0757
  118 : C === in this extraction criteria
                                                               0757
  0757
  160 : G SQL
                          EX EX SORTCTRY
                                                               0373
  180 : G where
                          lnctry >= :sc1c-lnctrs
                                                               0373
  200 : G
                          order by Inctry
                                                               0373
0: C1 CH:
| PACBASE | 009101102042 |
                                                               24 012
```

In the 3.5 version, the 'General Documentation' screen is replaced by the following screens:

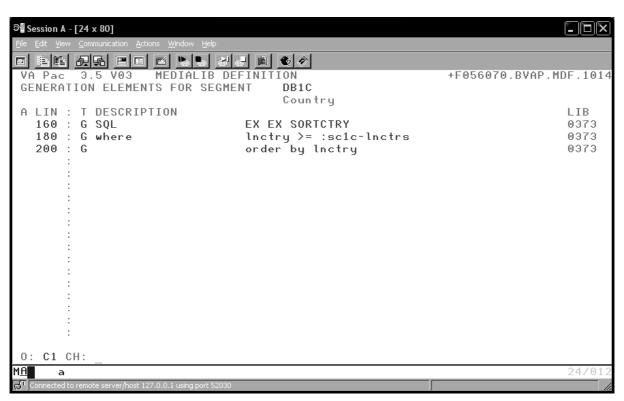
– GC choice



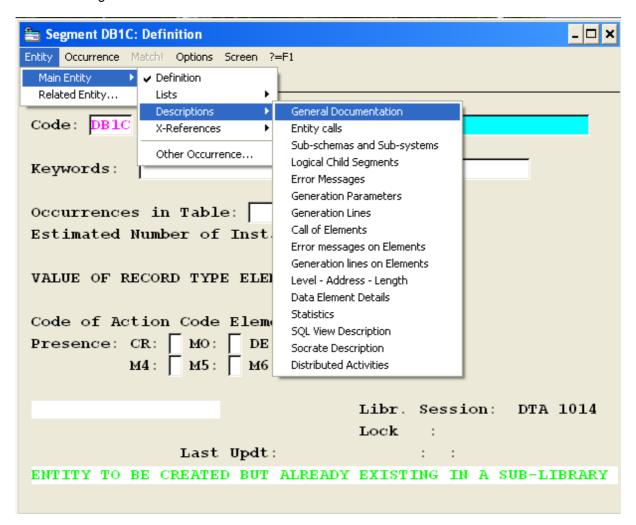
#### • - GE choice



#### – GG choice



In the VisualAge Pacbase WorkStation:



## 2.1.3 Line renumbering

This choice (.R nn) can be entered in the following screens:

 $\begin{array}{lll} \text{Text} & \text{T.....D} \\ \text{Program P.....P, } -\text{SC, } -\text{W, } -\text{9} \\ \text{Screen} & \text{O.....CE, } -\text{P, } -\text{W} \\ \text{Segment} & \text{S....CE} \end{array}$ 

It can no longer be preceded by another command.

## 2.2 Entity-specific changes

### 2.2.1 Meta-Entities and User Relations

In V3.x, the word 'Meta-Entity' replaces the V2.5 'User Entity' ('F' entity).



Access to the Definition (and other screens) of Meta Entities and User Relations is no longer available in the V3.x versions of the VisualAge Pacbase WorkStation and the VA Pac character-mode interface (available in Administrator workbench and in Developer workbench-Global module).

Access to Lists of Meta Entities (CH: LCF) and Lists of User Relations (CH: LCQ) remains available through the V3.x versions of the VisualAge Pacbase WorkStation and the VA Pac character-mode interface.

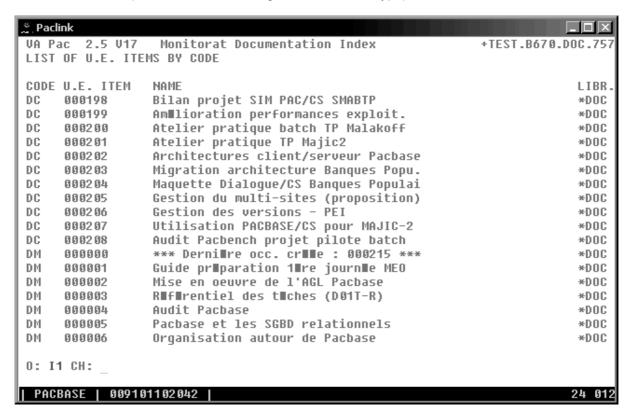
#### 2.2.2 User Entities

In V3.x, the word 'User Entity' replaces the V2.5 'User Entity Occurrence - UEO' ('\$' entity).

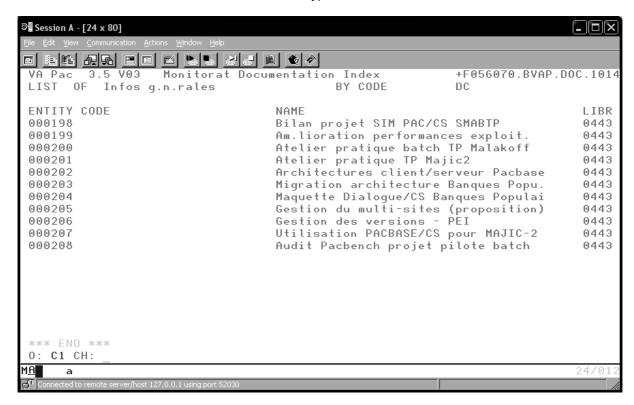
The new User Entity created in V3.5 has been enhanced in the following way:

- The code of the User Entity has increased from 6 to 30 characters
- The number of Descriptions has increased from 9 to 99
- The maximum length of a called Data Element has increased from 66 to 159 characters
- A description line can now be 1000 characters long

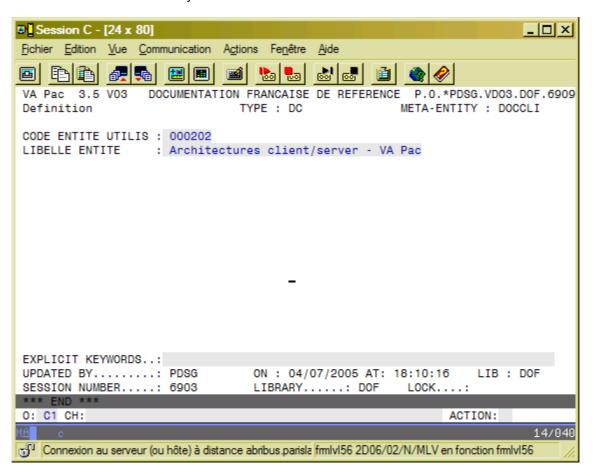
The LC\$dc choice (list of the UEOs starting from the DC call type) in V2.5:



then becomes the list of User Entities whose call type is DC in V3.5:



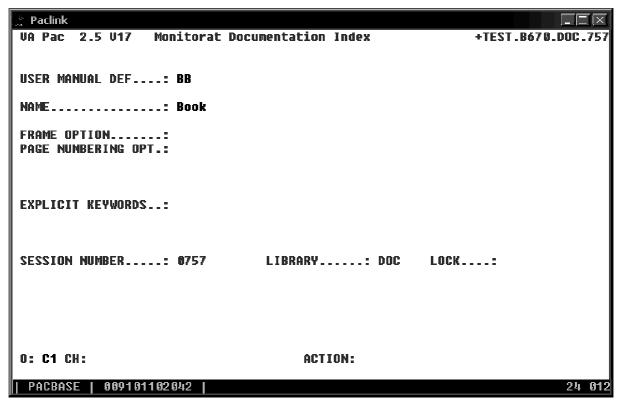
#### V3.5 Definition of a User Entity:

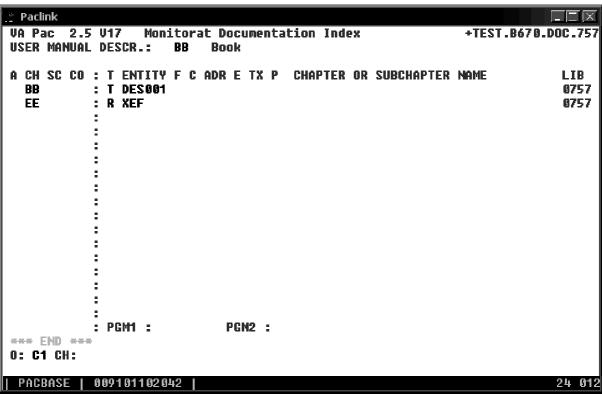


## 2.2.3 User Manual (entity code U)

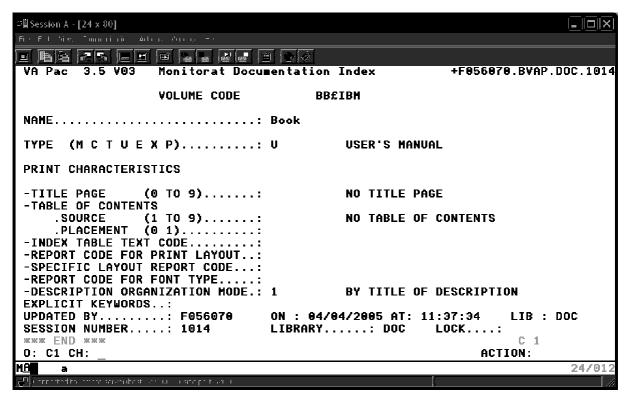
User Manuals (entity code U) no longer belong to the 3.5 Repository. Existing User Manuals are converted into Documents (entity code V) through the retrieval process, the character string '£IBM' being added to the code of each User Manual.

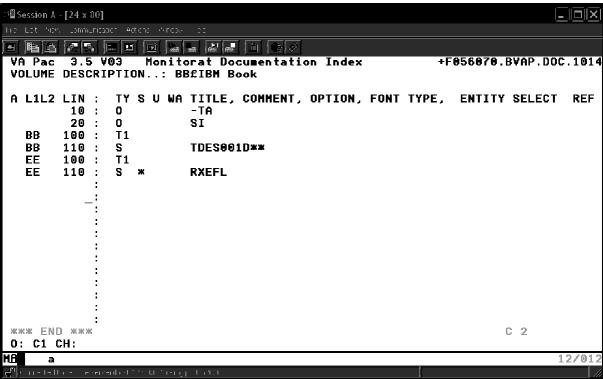
A 2.5 User Manual (entity code U) – Definition and Description screens:





A Volume (entity code V) resulting from the retrieval of the User Manual shown above – Definition and Description screens:





### 2.2.4 Report (entity code R)

The Report entity no longer depends on a Data Structure. It is therefore possible to create a 'ZZA' coded Report occurrence when no 'ZZ' Data Structure exists.

In the Call of Elements screen (R...CE choice), the request for a line transfer (via the 'T' action code) will transfer the line in its entirety, including the part of the line you cannot see on the current screen (ex: R...CE with the C1 and C2 views).

### 2.2.5 Parameterized Input Aid (entity code I)

The overall length of PIAs' parameters cannot exceed 450 characters. This length is now controlled when the PIA is described (I-D choice).

Now the PIA does not necessarily have a documentary type. Three types are authorized:

- C Comment
- G Generation Element
- O Generation Option

The following controls are performed:

- A C-type PIA cannot contain G- or O-type lines.
- A G-type PIA can contain comments and G-type lines
- An O-type PIA can contain comments and O-type lines
- A C-type PIA can be converted into an O- or a G-type PIA if it is not called yet.
   NOTE: The reverse is possible if there are no G- or O-type lines in the Description and if the PIA is not called yet.
- A C-type PIA can only be called in a Comments screens (-GC choice).
- A G-type PIA can only be called in a Generation Elements screen (-GG choice).
- An O-type PIA can only be called in a Generation Options screen (-GO choice).

#### 2.2.6 Database Block

A new cross-reference can be created on Data Elements called in the Block's Generation Elements screen. To create this cross-reference, use the same principle as with the other entities, i.e. enter a dash ('-') right before any character string which is 1 to 6 characters long.

#### 2.2.7 Text

Two new line type values can be used to assign texts (beginning and end) to any entity type:

"B" identifies the beginning of the text assignment to the occurrence indicated in the 'Text contents' field

"E" identifies the end of the text assignment to the occurrence indicated in the 'Text contents' field

Unlike the I- and J- type lines, both B- and E- line types can contain only one occurrence code (which can be up to 30 characters long for User Entities).

The entity type is always left-aligned and 3 characters long, whichever the entity type.

The values of the entity type are the same as on I- or J-type lines.

#### Examples:

E ELEM
P PROGR
\$XXUserEntity

## 2.2.8 Segment

The S –STA choice has evolved.

Statistics are now also based on the output formats.

This choice is now incompatible with the I1 option since this used to give an incoherent result when the Segment called child Data Elements.

## 3. New Functionalities

## 3.1 Database Code on the Login Screen

In order to avoid trying to connect to an unknown Library, or having the access denied for an authorization problem because the connection was requested on a wrong VA Pac Database, the logical code of the Database is now displayed on the login screen.

### 3.2 Enhanced Online Search

The character string is searched for in the VA Pac Database, whether the string has been entered in uppercase or lowercase letters

The maximum number of accesses to the VisualAge Pacbase Repository has been increased from 998 to 9998.

The message 'maximum number .....' is displayed when the maximum number of accesses has been reached, whether or not a line to be displayed has been found. This prevents time-out problems.

## 3.3 Generation of 'occurs' and 'value'

With COBOL II, you can write values as:

```
7-TB01.
7-TB01-A PIC X VALUE SPACE OCCURS 4.
7-TB01-B PIC 9 VALUE ZERO OCCURS 4.
7-TB02.
7-TB02-GR OCCURS 4.
7-TB02-B PIC X VALUE SPACE.
7-TB02-C PIC 9 VALUE ZERO.
```

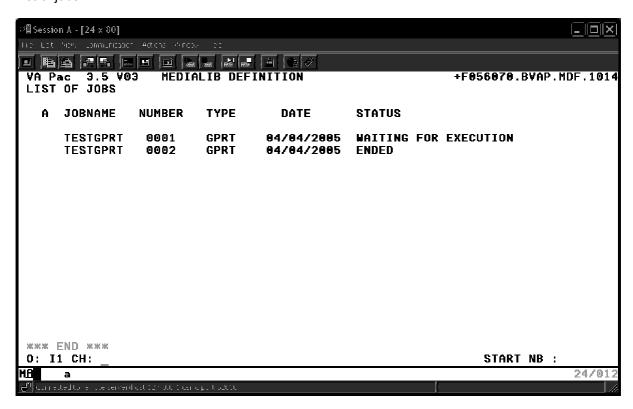
With the 3.5 version, the occursed Data Elements of a Segment are generated with a VALUE ZERO or VALUE SPACE if the Segment has a 'Z'-type description.

# 3.4 Job Monitoring

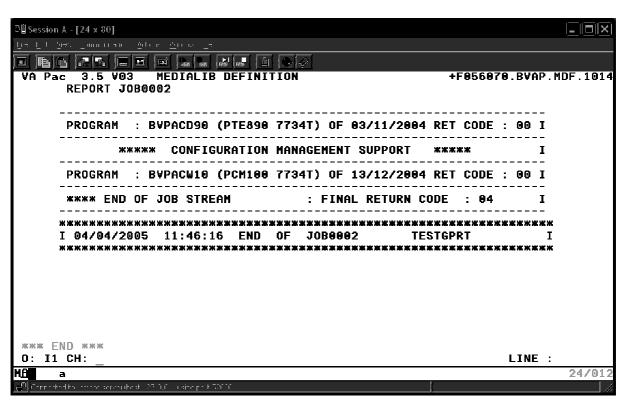
With this new functionality, you can see the status of the generation-print jobs (GPRT) submitted in online or batch mode.

The new online choice which enables you to monitor jobs is LJOB. It displays the list of the GPRT jobs of the connected user. You can set the cursor in this list in order to view the details of the GPRT report (equivalent to the IA report of the batch GPRT procedure).

### List of jobs:



#### Job detail:



## 4. THE CHOICE FIELD

### 4.1 New Choices

#### 4.1.1 All Entities

The 'Comments' (– G) screen is split into several screens:

- The GC choice replaces the G choice on all entities,
- The CR choice is related to the calls of occurrences via Relations,
- The GO choice groups the options and parameters of Screens or Dialogs (reserved to the Library, Segment, Database Block, Screen and Program entities),
- The GG choice is related to the generation of Database Blocks (reserved to the Segment, Database Block and Screen entities),
- The GE choice is related to the generation of error messages (reserved to the Data Structure, Screen, Segment and Data Element entities).

The – XZ choice gives the cross-references of the occurrence in the extension Relations.

The – XY choice gives the cross-references of the occurrence in the extension User Entities.

#### 4.1.2 Menu

HEX1 Sub-menu for Data Element cross-references

HEX2 ""

HML Sub-menu of Methodology lists

#### 4.1.3 List

LAE		_ist of Data	Elements by	≀ Cobol nam	าe (replaces	s the LACE choice)
-----	--	--------------	-------------	-------------	--------------	--------------------

LCH List of frozen sessions (replaces the LH choice)

LCY List of extension User Entities
LC\$ xx List of User Entities (xx = call type)

LDE datael List of the child Data Elements of a parent Data Element

LN\$ xx List of User Entities by name LN\* List of Libraries by name

LNB List of Database Blocks by name
LND List of Data Structures by name
LNF List of Meta Entities by name
LNH List of frozen sessions by name

LNI List of PIAs by name
LNP List of Programs by name
LNQ List of User Relations by name
LNR List of Reports by name
LNS List of Segments by name
LNT List of Texts by name
LNV List of Volumes by name

LNY xx List of extension User Entities by name

LOD List of Data Structures by external name in online Screens

List of online Screens by transaction code (replaces the LTO choice)

LRE List of Data Elements by relational name (replaces the LARE choice)

LRH List of frozen sessions by short name

LS\$ xx List of User Entities by short name

LSY xx List of extension User Entities by short code

LT\$ xx List of User Entities by entity type LTF List of Meta Entities by call type

LTI List of PIAs by type

LTQ List of Relations by entity type

List of extension User Entities by entity type
LKY xx List of extension User Entities by keyword

LXO List of Objects by name LXR List of Relations by label

#### 4.1.4 Database

B – GN Generation of SQL commands (replaces the B –GEN choice)

## 4.1.5 Extension Entity

Y Extension entity Définition

Y - AT Assigned texts Y - D Description

 $Y - D \ ID$  Description from the identifier Y - X Uses of extension Entity Y - XQ Uses in user Relations Y - XV Uses in Volumes

## 4.2 Modified Choices

#### 4.2.1 List

LNO List of Screens by name LTO List of Screens by type

## 4.3 Suppressed Choices

#### 4.3.1 List

LACE replaced with LAE
LARE replaced with LRE
LH replaced with LCH

### 4.3.2 User Manual

U

U - G

U - XQ

U - D

LCU

## 4.3.3 Database Block

B – GEN replaced with B – GN

## 4.3.4 Program

P – HCD zoom on DS call

## 4.3.5 User Entity

LC\$ replaced with LC\$ xx

## 5. Generation-Print Requests

The Generation and Print Commands screen has been modified:

- The order number has been suppressed
- The GP input choice can be followed by the code of the command (example CH: GPGCP to request a display starting from the GCP command)
- You do not enter a continuation line the same way as before
- There have been modifications in the OPERATION CODE. The GP screen now follows the standard rules:
  - OPTION U1: list of the user's requests in the Library (default option).
  - OPTION C1: list of the user's requests in the Library and in the higher Libraries.
  - OPTION I1: same as C1 but in inter-Library mode.
  - OPTION C2: list of the requests validated for the user in the Library or in the higher Libraries. No update is possible.
  - OPTION C4: JCL lines for the user, applicable at the Database level (ie all Libraries). JCL lines are stored in the Administration workspace.
  - OPTION C3: does not exist any more.
- Journalization of requests.
- Lowercase available in continuation lines (use of action code 'X').
- Existence check of the occurrence code.

### 5.1 New commands

DCY Description of Extension User Entities LAE List of Data Elements sorted by COBOL name LCY List of Extension User Entities LKY List of Extension User Entities by Keywords LN\$ List of User Entities by Name LNB List of Database Blocks by Name List of Data Structures by Name LND List of Meta-Entities by Name LNF LNI List of P.I.A.s by Name LNP List of Programs by Name List of User Relations by Name LNQ List of Reports by Name LNR LNS List of Segments by Name List of Texts by Name LNT LNV List of Volumes by Name

List of Extension User Entities by Name

List of Online Screens by Transaction code

The new commands below are available for eBusiness Entities of the 3.5 metamodel:

FMS Flow control for Servers.
FME Flow control for eBusiness Error messages
GEF Generation of error messages for a C/S Folder
GEI Generation of error messages for INIT/TERM Component
GES Generation of error messages for a C/S Component
GME Generate an Error Server
GMF Generate a Folder

List of Data Structures by External Name in Screens

LNY LOD

LOT

GMI Generate an INIT/TERM Server GMM Generate a Command Monitor

GMS Generate a Server

## 5.2 Commands which have been updated

DC\$ User Entities description
DCF Meta-Entities description
LC\$ List of User Entities by Code
LCF List of Meta-Entities by Code

LK\$ List of User Entities related by Keywords LKF List of Meta-Entities related by Keywords

LTO List of On-line Screens by Type LNO List of On-line Screens by Name.

## 5.3 Commands which have been suppressed

LACE list of Elements and Properties, by Cobol name

DCU Description of User manuals LCU List of User Manuals by code LKU List of User Manuals by keyword

PCU Printing of User Manuals or Manuals' chapters

GE6 Generation of error labels by file (R6)

## 6. Compatibility

### **6.1 DSMS**

The compatibility of VA Pacbase 3.5 and DSMS 2.0 or 2.5 is ensured by the availability of the new programs, BVPDS600 and BVPDS610, which are used by the DEXP procedure and working from the 3.5 archived Journal.

## 6.2 Pactables

The GETA and GETD procedures which are available with VA Pacbase 3.5 allow to generate description of tables in the 2.0 or 2.5 Pactables format.

### 6.3 PAF+ et PQC

#### 6.3.1 Extraction Master Path

Extraction Master Paths which were described in a User Entity Occurrence with a 7E call type and which could be accessed via the \$7E ccccc input choice, are now defined and described in an Extension Entity with a 7E call type, and can be accessed via the Y7E cccccc input choice.

## 6.3.2 Quality Rules

Quality rules which were described in a User Entity Occurrence with a 5Q call type and which could be accessed via the \$5Q ccccc input choice, are now defined and described in a Extension Entity with a 5Q call type, and can be accessed via the Y5Q ccccc input choice.

### **6.4 PAF**

The internal redesign of Repository entities involves a number of changes in the descriptions of PAF Tables. As a result, all programs calling PAF Tables must be regenerated and recompiled.

See in the chart below modifications made in the codes of Data Structures used in the description of PAF Tables.

DS Code	V2.0 - V2.5	V3.5		
ML	Manual	suppressed		
СМ	User Entity (UE)	Client Meta Entity		
CR	User Relation (UR)	Client User Relation		
TT	UE Occurrence (TT)	Client User Entity		
YY	Did not exist	Extension User Entity		

### 6.4.1 JCL Example of a PAF Batch User Program

```
//********************
//* VISUALAGE PACBASE
//*
//*
                 - JCL EXAMPLE -
//*
       EXECUTION OF A P.A.F. BATCH USER PROGRAM
//********************
// PAFBATCH PROC BASE=$BASE, CODE OF VAPAC DATABASE

// INDSV='$INDSV', INDEX OF SYSTEM VSAM FILES

// INDSN='$INDSN', INDEX OF SYSTEM NON VSAM FILES

// INDUV='$INDUV', INDEX OF USER VSAM FILES

//*: VSAMCAT='$VCAT', USER VSAM CATALOG

//*: SYSTCAT='$SCAT', SYSTEM VSAM CATALOG

// STEPLIB=, USER LIBRARY OF LOAD-MODULES
       STEPLIB=,
//
                              USER LIBRARY OF LOAD-MODULES
       OUT=$OUT
                              OUTPUT CLASS
//****************
//MAXKEY EXEC PGM=IDCAMS
//*******
//*:STEPCAT DD DSN=&VSAMCAT, DISP=SHR
//SYSPRINT DD SYSOUT=&OUT
//SYSPAF DD DSN=&&SYSPAF,DISP=(NEW,KEEP),
      SPACE=(CYL, (3,3)),
LRECL=1031, RECORG=KS, KEYOFF=0, KEYLEN=12
//
//
//MAXKEY DD DSN=&INDSN..BVPSY(MAXKEY),DISP=SHR
//SYSIN DD DSN=&INDSN..BVPSY(REPRO999),DISP=SHR
//WITHPAF EXEC PGM=----
//*********
//STEPLIB DD DSN=&STEPLIB, DISP=SHR
// DD DSN=$BCOB, DISP=SHR
//*:STEPCAT DD DSN=&VSAMCAT, DISP=SHR
//PAC7AN DD DSN=&INDUV..&BASE.AN,DISP=SHR
//PAC7AR DD DSN=&INDUV..&BASE.AR,DISP=SHR
//PAC7AE DD DSN=&INDSV..BVPAE,DISP=SHR
//PACGGN DD DSN=&INDSV..BVPGN,DISP=SHR
//PACGGR DD DSN=&INDSV..BVPGR,DISP=SHR
//PACGGU DD DSN=&INDSV..BVPGU,DISP=SHR
//SYSPAF DD DSN=&&SYSPAF,DISP=(OLD,KEEP)
//---- DD DSN=---
```

```
//----- DD DSN=---
//SYSOUT DD SYSOUT=&OUT
//SYSUDUMP DD SYSOUT=&OUT
// PEND
//PAFBATCH EXEC PAFBATCH
```