IBM Spectrum Protect Version 8.1.2

Using the Application Programming Interface



IBM Spectrum Protect Version 8.1.2

Using the Application Programming Interface



ote: —	use this information	on and the produc	t it supports, r	ead the informa	tion in "Notices"	on page 207.	

© Copyright IBM Corporation 1993, 2017.
US Government Users Restricted Rights – Use, duplication or disclosure restricted by GSA ADP Schedule Contract with IBM Corp.

Contents

About this publication v	Buffer copy elimination	
Who should read this publication v	API encryption	
Publications	Data deduplication	48
Conventions used in this publication v	API client-side data deduplication	50
1	Server-side data deduplication	53
What's new in Version 8.1.2 vii	Application failover	53
What o how in voicion of the first in the	Failover status information	
Chapter 1. API overview 1	Example flow diagrams for backup and archive Code example of API functions that send data to	56
Understanding configuration and options files 1	IBM Spectrum Protect storage	59
Setting up the API environment	File grouping	
	Receiving data from a server	63
Chapter 2. Building and running the	Partial object restore or retrieve	63
sample API application 5	Restoring or retrieving data	64
UNIX or Linux sample application source files 5	1 0	68
Building the UNIX or Linux sample application . 6	Code example of receiving data from a server	
Windows 64-bit sample application	Updating and deleting objects on the server	70
1 11	Deleting objects from the server	
Chapter 3. Considerations for designing	Logging events	71
an application 9	State diagram summary for the IBM Spectrum	
Determining size limits	Protect API	72
Maintaining API version control		
Using multithreading	Chapter 4. Understanding	
Signals and signal handlers	interoperability 7	75
Starting or ending a session	Backup-archive client interoperability	75
Session security	Naming your API objects	
Controlling access to password files 19	Backup-archive client commands you can use	
Creating an administrative user with client	with the API	77
owner authority	Operating system interoperability	
Object names and IDs	Backing up multiple nodes with client node proxy	
File space name	support	78
High-level and low-level names	••	
Object type	Chapter 5. Using the API with Unicode 8	31
Accessing objects as session owner	When to use Unicode	
Accessing objects across nodes and owners 23	Setting up Unicode	
Managing file spaces	beaming up concouct.	01
Associating objects with management classes 26	Chapter 6. API function calls 8	3 3
Query management classes 28		
Expiration/deletion hold and release 28	dsmBeginGetData	
Archive data retention protection	dsmBeginQuery	
Querying the IBM Spectrum Protect system 31	dsmBindMC	
Example of querying the system	dsmChangePW	
Server efficiency	dsmCleanUp	
Sending data to a server	dsmDeleteAccess	
The transaction model	dsmDeleteFS	
File aggregation	dsmDeleteObj	
LAN-free data transfer	dsmEndGetData	
Simultaneous-write operations	dsmEndGetDataEx	
Enhancing API performance	dsmEndGetObj	
Set up the API to send performance data to the	dsmEndQuery	
client performance monitor	dsmEndSendObj	90
Configuring client performance monitor options 37	dsmEndSendObjEx	
Sending objects to the server	dsmEndTxn	
Understanding backup and archive objects 39	dsmEndTxnEx	
Compression	dsmGetData	

dsmGetBufferData	dsmUpdateFS
dsmGetNextQObj	dsmUpdateObj
dsmGetObj	dsmUpdateObjEx
dsmGroupHandler	
dsmInit	Appendix A. API return codes source
dsmInitEx	file: dsmrc.h
dsmLogEvent	mer dami em i i i i i i i i i i i i i i i i i
dsmLogEventEx	Annual de D. ADI tono definitions
dsmQueryAccess	Appendix B. API type definitions
dsmQueryApiVersion	source files
dsmQueryApiVersionEx	
dsmQueryCliOptions	Appendix C. API function definitions
dsmQuerySessInfo	source file
dsmQuerySessOptions	
dsmRCMsg	Annandiy D. Accessibility feetures for
dsmRegisterFS	Appendix D. Accessibility features for
dsmReleaseBuffer	the IBM Spectrum Protect product
dsmRenameObj	family 205
dsmRequestBuffer	
dsmRetentionEvent	Notices 207
dsmSendBufferData	
dsmSendData	Glossary 211
dsmSendObj	Glossary 211
dsmSetAccess	
dsmSetUp	Index 213
dom Towns in a to	

About this publication

This publication provides information to help you to perform the following tasks:

- Add IBM Spectrum Protect[™] application program interface calls to an existing application
- Write programs with general-use program interfaces that obtain the services of IBM Spectrum Protect.

In addition to the application programming interface (API), the following programs are included on several operating systems:

- A backup-archive client program that backs up and archives files from your workstation or file server to storage, and restores and retrieves backup versions and archived copies of files to your local file systems.
- A Web backup-archive client that an authorized administrator, support person, or end user can use to perform backup, restore, archive, and retrieve services using a Web browser on a remote machine.
- An administrative client program that you can access from a Web browser or
 from the command line. An administrator controls and monitors server
 activities, defines storage management policies for backup, archive, and space
 management services, and sets up schedules to perform these services at regular
 intervals.

Who should read this publication

This publication provides instructions for you to add API calls to an existing application. You should be familiar with C programming language and IBM Spectrum Protect functions.

Publications

The IBM Spectrum Protect product family includes IBM Spectrum Protect Snapshot, IBM Spectrum Protect for Space Management, IBM Spectrum Protect for Databases, and several other storage management products from IBM®.

To view IBM product documentation, see IBM Knowledge Center.

Conventions used in this publication

This publication uses the following typographical conventions:

Example	Description
autoexec.ncf hsmgui.exe	A series of lowercase letters with an extension indicates program file names.
DSMI_DIR	A series of uppercase letters indicates return codes and other values.
dsmQuerySessInfo	Boldface type indicates a command that you type on a command line, the name of a function call, the name of a structure, a field within a structure, or a parameter.
timeformat	Boldface italic type indicates a backup-archive client option. The bold type is used to introduce the option, or used in an example.

Example	Description
dateformat	Italic type indicates an option, the value of an option, a new term, a placeholder for information you provide, or for special emphasis in the text.
maxcmdretries	Monospace type indicates fragments of a program or information as it might appear on a display screen, such a command example.
plus sign (+)	A plus sign between two keys indicates that you press both keys at the same time.

What's new in Version 8.1.2

IBM Spectrum Protect Version 8.1.2 introduces new features and updates.

For a list of new features and updates in this release, see API updates.

Chapter 1. API overview

The IBM Spectrum Protect application program interface (API) enables an application client to use storage management functions.

The API includes function calls that you can use in an application to perform the following operations:

- Start or end a session
- · Assign management classes to objects before they are stored on a server
- · Back up or archive objects to a server
- Restore or retrieve objects from a server
- Query the server for information about stored objects
- Manage file spaces
- · Send retention events

When you, as an application developer, install the API, you receive the files that an end user of an application needs:

- The API shared library.
- The messages file.
- The sample client options files.
- The source code for the API header files that your application needs.
- The source code for a sample application, and the makefile to build it.

For 64-bit applications, all compiles should be performed using compiler options that enable 64-bit support. For example, '-q64' should be used when building API applications on AIX^{\circledcirc} , and '-m64' should be used on Linux. See the sample make files for more information.

Important: When you install the API, ensure that all files are at the same level.

For information about installing the API, see Installing the IBM Spectrum Protect backup-archive clients.

References to UNIX and Linux include AIX, HP-UX, Linux, Mac OS X, and Oracle Solaris operating systems.

Understanding configuration and options files

Configuration and options files set the conditions and boundaries under which your session runs.

You, an administrator, or an end user can set option values to:

- Set up the connection to a server
- Control which objects are sent to the server and the management class to which they are associated

You define options in one or two files when you install the API on your workstation.

On UNIX and Linux operating systems, the options reside in two options files:

- dsm.opt the client options file
- · dsm.sys the client system options file

On other operating systems, the client options file (dsm.opt) contains all of the options.

Restriction: The API does not support the following backup-archive client options:

- autofsrename
- changingretries
- domain
- eventlogging
- groups
- subdir
- users
- virtualmountpoint

You also can specify options on the **dsmInitEx** function call. Use the option string parameter or the API configuration file parameter.

The same option can derive from more than one configuration source. When this happens, the source with the highest priority takes precedence. Table 1 lists the priority sequence.

Table 1. Configuration sources in order of decreasing priority

Priority	UNIX and Linux	Windows	Description
1	dsm.sys file (client system options)	not applicable	This file contains options that a system administrator sets only for UNIX and Linux. Tip: If your dsm.sys file contains server stanzas, ensure that the passwordaccess option specifies the same value (either prompt or generate) in each of the stanzas.
2	Option string (client options)	Option string (all options)	One of these options takes effect when it is passed as a parameter to a dsmInitEx call. The list can contain client options such as compressalways, servername (UNIX and Linux only), or tcpserveraddr (non-UNIX). With the API option string, an application client can make changes to the option values in the API configuration file and the client options file. For example, your application might query the end user if compression is required. Depending on the user responses, you can construct an API option string with this option and pass it into the call to dsmInitEx. For information about the API option string format, see "dsmInitEx" on page 113. You also can set this parameter to NULL. This indicates that there is no API option string for this session.
3	API configuration file (client options)	API configuration file (all options)	The values that you set in the API configuration file override the values that you set in the client options file. Set up the options in the API configuration file with values that are appropriate in the IBM Spectrum Protect session for the user. The values take effect when the API configuration file name is passed as a parameter in the dsmInitEx call. You also can set this parameter to NULL. This indicates that there is no API configuration file for this session.

Table 1. Configuration sources in order of decreasing priority (continued)

Priority	UNIX and Linux	Windows	Description
4	dsm.opt file	dsm.opt file	On LINITY and Linning are such as a such as demand the
	(client options)	(all options)	On UNIX and Linux operating systems the dsm.opt from contains the user options only. On other operating systems, the dsm.opt file contains all options. To override the options in these files, follow the method that are described in this table.
	Related conce	pts:	
	Processing	g options	

Setting up the API environment

The API uses unique environment variables to locate files. You can use different files for API applications from those that the backup-archive client uses. Applications can use the **dsmSetup** function call to override the values that the environment variables set.

Tip: On Windows, the default installation directory is: \$ SystemDrive \$ ProgramFiles\Common Files\Tivoli\TSM\api

Table 2 lists the API environment variables by operating system.

Table 2. API environment variables

Variables	UNIX and Linux	Windows
DSMI_CONFIG	The fully-qualified name for the client options file (dsm.opt).	The fully-qualified name for the client options file (dsm.opt).
DSMI_DIR	Points to the path that contains the dsm.sys, en_US subdirectory, and any other national language support (NLS) language. The en_US subdirectory must contain dsmclientV3.cat.	Points to the path that contains dscenu.txt and any NLS message file.
DSMI_LOG	Points to the path for the dsierror.log file.	Points to the path for the dsierror.log file. If the client errorlogname option is set, the location specified by that option overrides the directory specified by DSMI_LOG.

Chapter 2. Building and running the sample API application

The API package includes sample applications that demonstrate the API function calls in context. Install a sample application and review the source code to understand how you can use the function calls.

Select one of the following sample API application packages:

- The interactive, single-threaded application package (dapi*)
- The multithreaded application package (callmt*)
- The logical object grouping test application (dsmgrp*)
- The event-based retention policy sample application (callevnt)
- The deletion hold sample application (callhold)
- The data retention protection sample application (callret)
- The IBM Spectrum Protect data buffer sample program (callbuff)

To help you get started, review the procedure to build the sample dapismp sample application by your platform:

- For UNIX or Linux applications, see "UNIX or Linux sample application source files."
- For Windows applications, see "Windows 64-bit sample application" on page 7.

The dapismp sample application creates its own data streams when backing up or archiving objects. It does not read or write objects to the local disk file system. The object name does not correspond to any file on your workstation. The "seed string" that you issue generates a pattern that can be verified when the object is restored or retrieved. Once you compile the sample application and run dapismp to start it, follow the instructions that display on your screen.

UNIX or Linux sample application source files

To build and run the sample UNIX or Linux sample application, you need to ensure you have certain source files. Once you build the sample application you can compile and run it.

The files that are listed in Table 3 include the source files and other files that you need to build the sample application that is included with the API package.

Table 3. Files that you need to build the UNIX or Linux API sample application

File names	Description	
README_api_enu	README file	
dsmrc.h	Return codes header file	
dsmapitd.h	Common type definitions header file	
dsmapips.h	Operating system-specific type definitions header file	
dsmapifp.h	Function prototype header file	
release.h	Release values header file	

Table 3. Files that you need to build the UNIX or Linux API sample application (continued)

File names		Description
dapibkup.c dapidata.h dapiinit.c dapint64.h dapint64.c dapipref.c dapiproc.c dapiproc.h	dapipw.c dapiqry.c dapirc.c dapismp.c dapitype.h dapiutil.h dapiutil.c	Modules for the command line-driven sample application
makesmp[64].xxx		Makefile to build dapismp for your operating system. The <i>xxx</i> indicates the operating system.
callmt1.c callmt2.c		Multi-threaded sample files
callmtu1.c callmtu2.c		Multi-threaded Unicode sample files
libApiDS.xx libApiDS64.xx, or libApiTSM64.xx		Shared library (the suffix is platform-dependent)
dsmgrp.c callevnt.c callhold.c callret.c callbuff.c dpsthread.c		Grouping sample files Event-based retention policy sample source code Deletion hold sample source code Data retention protection sample source code

Building the UNIX or Linux sample application

You build the **dapismp** sample API application by using a compiler for your operating system.

You must install the following compilers to build the UNIX or Linux API sample application:

- IBM AIX IBM Visual Age compiler Version 6 or later
- HP-IA64 aCC compiler A.05.50 or later
- Linux GCC compiler Version 3.3.3 or later
- Mac OS X GCC compiler Version 4.0 or later
- Oracle Solaris Oracle Studio C++ compiler Version 11 or later
- 1. To build the API samples, run the following command:

```
gmake -f makesmp[64].xxx
```

Where *xxx* indicates the operating system.

- 2. After you build the samples, set up your environment variables, including the DSMI_DIR, and your options files. For more information, see "Understanding configuration and options files" on page 1.
- 3. The first time you log on, log on as the root user to register your password.

Tip: Setting the compressalways option to no might not resend an object uncompressed. This behavior depends on the application functionality.

To specify the Shared Memory communications method on AIX, the IBM Spectrum Protect API client user must comply with one of the following conditions:

- Must be logged in as the root user.
- Must have the same UID as the process that is running the IBM Spectrum Protect server.

For more information, see the application program documentation.

- 4. Run the **dapismp** command to start the application.
- 5. Choose from the list of options that is displayed. Ensure that you run the sign-on action before you run any other actions.

Requirement: Always prefix the file space, high-level, and low-level names with the correct path delimiter (/) when you enter the name, for example: /myfilespace. You must use this prefix even when you specify the asterisk (*) wildcard character.

Related concepts:

Environment variables (UNIX and Linux systems)

Windows 64-bit sample application

To build and run the sample application for Microsoft Windows 64-bit systems, you must install the IBM Spectrum Protect API and ensure that you have certain source files.

Restrictions:

- For best results, use dynamic loading. For an example, see the file dynaload.c and the implementation in the sample code.
- Files for the sample application are in the following directories:

api64\obj

Contains the API sample program object files.

api64\samprun

Contains the sample program dapismp. The sample program contains the execution directory.

- The DLL tsmapi64.dll is a 64-bit DLL.
- Use the Microsoft C/C++ Compiler Version 15 and the makefile makesmp64.mak to compile the API sample application dapismp. You might have to adjust the makefiles to fit your environment, specifically the library or the include directories.
- After you compile the application, run the sample application by issuing the command dapismp from the api64\samprun directory.
- Choose from the list of options displayed that are displayed. Ensure that you run the sign-on action before you run any other actions.
- Always prefix the file space, high-level, and low-level names with the correct path delimiter (\) when you enter the name, for example: \myfilespace. You must use this prefix even when you specify the asterisk (*) wildcard character.

For Windows operating systems, the source files that you must have to build the sample application are listed in Table 4 on page 8. The sample application is included in the API package. For your convenience, a precompiled executable (dapismp.exe) is also included.

Table 4. Files for building the Windows 64-bit API sample application

File names	Description
api.txt	README file
tsmapi64.dll	API DLLs
dsmrc.h dsmapitd.h dsmapips.h dsmapifp.h dsmapidl.h release.h	Return codes header file Common type definitions header file Operating system-specific type definitions header file Function prototype header file Dynamically loaded function prototype header file Release values header file
dapidata.h dapint64.h dapitype.h dapiutil.h	Source code header files
tsmapi64.lib	Implicit library
dapibkup.c dapiinit.c dapiint64.c dapipref.c dapiproc.c dapiproc.h dapipw.c dapiqry.c dapirc.c dapismp64.c dapiutil.c dynaload.c	Source code files for dapismp.exe
makesmpx64.mak (Windows x64) makesmp64.mak (Windows IA64)	Makefiles to build sample applications
callmt1.c callmt2.c callmtu164.c callmtu264.c	Multithreaded sample files
dpsthread.c	Sample file source code
callevnt.c callhold.c callret.c callbuff.c	Event-Based retention policy source code Deletion hold sample source code Data retention protection sample source code Shared buffer (no copy) sample source code.

Chapter 3. Considerations for designing an application

When you design an application, you must have a broad understanding of many aspects of the API.

To gain an understanding of the API, review the following topics:

- "Determining size limits" on page 12
- "Maintaining API version control" on page 12
- "Using multithreading" on page 14
- · "Signals and signal handlers" on page 14
- "Starting or ending a session" on page 15
- "Object names and IDs" on page 21
- "Controlling access to password files" on page 19
- "Accessing objects as session owner" on page 23
- "Accessing objects across nodes and owners" on page 23
- "Managing file spaces" on page 24
- "Associating objects with management classes" on page 26
- "Expiration/deletion hold and release" on page 28
- "Querying the IBM Spectrum Protect system" on page 31
- "Sending data to a server" on page 34
- "Example flow diagrams for backup and archive" on page 56
- "File grouping" on page 60
- "State diagram summary for the IBM Spectrum Protect API" on page 72

When you design your application, review the considerations in Table 5. Start structures with **memset** fields might change in subsequent releases. The stVersion value increments with each product enhancement.

Table 5. API Considerations for designing an application

Design item	Considerations
Setting locale The application must set the locale before the API is called. To set the locale to value, add the following code to the application: setlocale(LC_ALL,"");	
	To set the locale to another value, use the same call with the proper locale in the second parameter. Check for specifics in the documentation for each operating system that you are using.

Design item

Considerations

Session control

Apply the following guidelines to session control:

- Assign a unique node name for each IBM Spectrum Protect backup-archive client and IBM Spectrum Protect API client product that you use. The following products are examples of these clients:
 - IBM Spectrum Protect for Mail
 - or IBM Spectrum Protect HSM for Windows
- Use a consistent owner name across a backup and restore procedure.
- Use the passwordaccess option to manage access to the protected password file.
- Ensure that sessions for data movement end when the task is completed so that devices on the server are freed for use by other sessions.
- To permit LAN-free data transfer, use the dsmSetup function call with the multithread flag set to on.
- On AIX, when you are using multithreaded applications or LAN-free, especially running
 on machines with multiple processors, set the environment variable AIXTHREAD_SCOPE to S
 in the environment before you start the application, for better performance and more solid
 scheduling. For example:

EXPORT AIXTHREAD_SCOPE=S

By setting AIXTHREAD_SCOPE to S, user threads that are created with default attributes are placed into system-wide contention scope. If a user thread is created with system-wide contention scope, the user thread is bound to a kernel thread and is scheduled by the kernel. The underlying kernel thread is not shared with any other user thread. For more information about this environment variable, see the following topic:

"Using multithreading" on page 14

• Ensure that only one thread in a session calls any API function at any time. Applications that use multiple threads with the same session handle must synchronize the API calls. For example, use a **mutex** to synchronize API calls:

getTSMMutex() issue TSM API call releaseTSMMutex()

Use this approach only when the threads share a handle. You can use parallel calls to API functions if the calls have different session handles.

• Implement a threaded consumer/producer model for data movement. API calls are synchronous and the calls for dsmGetData function and dsmSendData function block until they are finished. By using a consumer/producer model, the application can read the next buffer during waiting periods for the network. Also, decoupling the data read/write and the network increases performance when there is a network bottleneck or delays. In general, the following holds:

Data thread <---> shared queue of buffers <---> communication thread (issue calls to the IBM Spectrum Protect API)

• Use the same session for multiple operations to avoid incurring an overhead. For applications that deal with many small objects, implement session-pooling so that the same session can be used across multiple small operations. An overhead is associated with opening and closing a session to the IBM Spectrum Protect server. The dsmInit/dsmInitEX call is serialized so even in a multithreaded application only one thread can sign on at any time. Also, during sign-on the API sends a number of one-time queries to the server so that the server can do all operations. These queries include policy, option, file spaces, and local configuration.

Table 5. API Considerations for designing an application (continued)

Design item	Considerations	
Operation sequence	 The IBM Spectrum Protect server locks file space database entries during some operations. The following rules apply when you are designing IBM Spectrum Protect API applications: Queries lock the file space during the entire transaction. The query lock can be shared with other query operations, so multiple query operations on the same file space can execute concurrently. The following operations are used to modify the IBM Spectrum Protect server database (DB Chg): send, get, rename, update, and delete. Completion of a DB Chg operation requires a file space lock during the database change at the end of the transaction. Multiple DB Chg operations on the same file space can execute concurrently. There might be a delay while the sequence waits for the lock at the end transaction. The query lock cannot be shared with DB Chg operations. A DB Chg operation delays the beginning of a query on the same file space, so design your applications to separate and serialize queries from DB Chg operations on the same file space. 	
Object naming	When you name objects, consider the following factors:	
, ,	• The specific object names are the high-level and low-level object names. If a unique identifier, such as a date stamp, is included in the name, then backup objects are always active. The objects expire only when they are marked inactive by the <code>dsmDeleteObj</code> function call.	
	• The restore method for objects determines how to format the name for easy queries. If you plan to use a partial object restore (POR), you cannot use compression. To suppress compression, use the dsmSendObj objAttr objCompressed=bTrue function.	
Object grouping	Group objects logically by using file spaces. A file space is a container on the server that provides a grouping category for the objects. The API queries all file spaces during the initial sign-on and also during queries, so the number of file spaces must be restricted. A reasonable assumption is that an application sets up 20 - 100 file spaces per node. The API can cater for more file spaces, but each file space incurs an overhead for the session. To create a more granular separation, use the directory object in the application.	
Object handling	Do not store objectID values to use for future restores. These values are not guaranteed to be persistent during the life of the object.	
	During a restore, pay special attention to the restore order. After the query, sort on this value before the restore. If you are using multiple types of serial media, then access the different types of media in separate sessions. For more information, see the following topic:	
	"Selecting and sorting objects by restore order" on page 65	
Management class	Consider how much control the application must have over the management class that is associated with the application objects. You can define include statements, or you can specify a name on the dsmSendObj function call.	
Object size	IBM Spectrum Protect needs to know a size estimate for each object. Consider how your application estimates the size of an object. An overestimation of the object size is better than an underestimation.	

Determining size limits

Certain data structures or fields in the API have size limits. These structures are often names or other text fields that cannot exceed a predetermined length.

The following fields are examples of data structures that have size limits:

- Application type
- Archive description
- Copy group destination
- Copy group name
- File space information
- · Management class name
- Object owner name
- Password

These limits are defined as constants within the header file dsmapitd.h. Any storage allocation is based on these constants rather than on numbers that you enter. For more information, see Appendix B, "API type definitions source files," on page 153.

Maintaining API version control

All APIs have some form of version control. The API version that you use in your application must be compatible with the version of the API library that is installed on the user workstation.

The dsmQueryApiVersionEx should be the first API call that you enter when you use the API. This call performs the following tasks:

- Confirms that the API library is installed and available on the end user's system
- Returns the version level of the API library that the application accesses

The API is designed to be upwardly compatible. Applications that are written to older versions or releases of the API library operate correctly when you run a later version.

Determining the release of the API library is very important because some releases might have different memory requirements and data structure definitions. Downward compatibility is unlikely. See Table 6 for information about your platform.

Table 6. Platform compatibility information

Platform	Description
Windows	The message files must be at the same level as the library (DLL).
UNIX or Linux	The API library and the message files must be at the same level.

The dsmQueryApiVersionEx call returns the version of the API library that is installed on the end user workstation. You can then compare the returned value with the version of the API that the application client is using.

The API version number of the application client is entered in the compiled object code as a set of four constants defined in dsmapitd.h:

```
DSM_API_VERSION
DSM_API_RELEASE
DSM_API_LEVEL
DSM_API_SUB_LEVEL
```

See Appendix B, "API type definitions source files," on page 153.

The API version of the application client should be less than, or equal to, the API library that is installed on the user's system. Be careful about any other condition. You can enter the <code>dsmQueryApiVersionEx</code> call at any time, whether the API session has been started or not.

Data structures that the API uses also have version control information in them. Structures have version information as the first field. As enhancements are made to structures, the version number is increased. When initializing the version field, use the defined structure Version value in dsmapitd.h.

Figure 1 demonstrates the type definition of the structure, <code>dsmApiVersionEx</code> from the header file, dsmapitd.h. The example then defines a global variable that is named <code>apiLibVer</code>. It also demonstrates how you can use it in a call to <code>dsmQueryApiVersionEx</code> to return the version of the end user's API library. Finally, the returned value is compared to the API version number of the application client.

```
typedef struct
       dsUint16_t stVersion;
                              /* Structure version
       dsUint16_t version;
                              /* API version
                            /* API release
       dsUint16 t release;
       dsUint16 t level;
                              /* API level
       dsUint16_t subLevel;
                            /* API sub level
} dsmApiVersionEx;
dsmApiVersionEx apiLibVer;
memset(&apiLibVer,0x00,sizeof(dsmApiVersionEx));
dsmQueryApiVersionEx(&apiLibVer);
/* check for compatibility problems */
dsInt16 t appVersion= 0, libVersion = 0;
 appVersion=(DSM_API_VERSION * 10000)+(DSM_API_RELEASE * 1000) +
(DSM_API_LEVEL * 100) + (DSM_API_SUBLEVEL);
 libVersion = (apiLibVer.version * 10000) + (apiLibVer.release * 1000) + (apiLibVer.subLevel);
  if (libVersion < appVersion)</pre>
     printf("The IBM Spectrum Protect API library is lower than the application version\n");
     printf("Install the current library version.\n");
     return 0;
printf("* API Library Version = %d.%d.%d.%d *\n",
    apiLibVer.version,
    apiLibVer.release.
    apiLibVer.level,
    apiLibVer.subLevel);
```

Figure 1. An example of obtaining the version level of the API

Using multithreading

The multithreaded API permits applications to create multiple sessions with the IBM Spectrum Protect server within the same process. The API can be entered again. Any calls can run in parallel from within different threads.

Tip: When you run applications that assume a multithreaded API, use the dsmQueryAPIVersionEx call.

To run the API in multithreaded mode, set the mtflag value to DSM MULTITHREAD on the dsmSetUp call. The dsmSetUp call must be the first call after the dsmQueryAPIVersionEx call. This call must return before any thread calls the dsmInitEx call. When all threads complete processing, enter a call to **dsmCleanUp**. The primary process should not end before all the threads complete processing. See callmt1.c in the sample application.

Restriction: The default for the API is single-thread mode. If an application does not call **dsmSetUp** with the *mtflag* value set to DSM_MULTITHREAD, the API permits only one session for each process.

Once **dsmSetUp** successfully completes, the application can begin multiple threads and enter multiple dsmInitEx calls. Each dsmInitEx call returns a handle for that session. Any subsequent calls on that thread for that session must use that handle value. Certain values are process-wide, environmental variables (values that are set on dsmSetUp). Each dsmInitEx call parses options again. Each thread can run with different options by specifying an overwrite file or an options string on the dsmInitEx call. This enables different threads to go to different servers, or use different node names.

Recommendation: On HP, set the thread stack to 64K or greater. The default value of the thread stack (32K) might not be sufficient

To permit application users to have a LAN-free session, use **dsmSetUp** mtFlag DSM MULTITHREAD in your application. This is necessary even if the application is single threaded. This flag activates the threading necessary for the IBM Spectrum Protect LAN-free interface.

Signals and signal handlers

The application handles signals from the user or the operating system. If the user enters a CTRL+C keystroke sequence, the application must catch the signal and send **dsmTerminate** calls for each of the active threads. Then, call **dsmCleanUp** to exit. If sessions are not closed properly, unexpected results might occur on the server.

The application requires signal handlers, such as SIGPIPE and SIGUSR1, for signals that cause the application to end. The application then receives the return code from the API. For example, to ignore SIGPIPE add the following instruction in your application: signal (SIGPIPE, SIG IGN). After this information is added, instead of the application exiting on a broken pipe, the proper return code is returned.

Starting or ending a session

IBM Spectrum Protect is a session-based product, and all activities must be performed within an IBM Spectrum Protect session. To start a session, the application starts the dsmInitEx call. This call must be performed before any other API call other than dsmQueryApiVersionEx, dsmQueryCliOptions, or dsmSetUp.

The dsmQueryCliOptions function can be called only before the dsmInitExcall. The function returns the values of important options, such as option files, compression settings, and communication parameters. The dsmInitEx call sets up a session with the server as indicated in the parameters that are passed in the call or defined in the options files.

The client node name, the owner name, and the password parameters are passed to the **dsmInitEx** call. The owner name is case-sensitive, but the node name and password are not. The application client nodes must be registered with the server before a session starts.

Each time an API application client starts a session with the server, the client application type is registered with the server. Always specify an operating system abbreviation for the application type value because this value is entered in the platform field on the server. The maximum string length is DSM_MAX_PLATFORM_LENGTH.

The **dsmInitEx** function call establishes the IBM Spectrum Protect session with the API configuration file and option list of the application client. The application client can use the API configuration file and option list to set a number of IBM Spectrum Protect options. These values override the values that are set in the user configuration files during installation. Users cannot change the options that the administrator defines. If the application client does not have a specific configuration file and option list, you can set both of these parameters to NULL. For more information about configuration files, see the following topic:

"Understanding configuration and options files" on page 1

The **dsmInitEx** function call establishes the IBM Spectrum Protect session, by using parameters that permit extended verification.

Check the <code>dsmInitEx</code> function call and the <code>dsmInitExOut</code> information return code. The administrator canceled the last session if the return code is okay (RC=ok) and the information return code (infoRC) is DSM_RC_REJECT_LASTSESS_CANCELED. To end the current session immediately, call <code>dsmTerminate</code>.

The dsmQuerySessOptions call returns the same fields as the dsmQueryCliOptions call. The call can be sent only within a session. The values reflect the client options that are valid during that session, from option files, and from any overrides from the dsmInitEx call.

After a session starts, the application can send a call to **dsmQuerySessInfo** to determine the server parameters that are set for this session. Items such as the policy domain and transaction limits are returned to the application with this call.

End sessions with a **dsmTerminate** call. Any connection with the server is closed and all resources that are associated with this session are freed.

For an example of starting and ending a session, see the following topic:

Figure 2 on page 18

The example defines a number of global and local variables that are used in calls to <code>dsmInitEx</code> and <code>dsmTerminate</code>. The <code>dsmInitEx</code> call takes a pointer to <code>dsmHandle</code> as a parameter, while the <code>dsmTerminate</code> call takes the <code>dsmHandle</code> as a parameter. The example in Figure 3 on page 18 displays the details of <code>rcApiOut</code>. The function <code>rcApiOut</code> calls the API function <code>dsmRCMsg</code>, which translates a return code into a message. The <code>rcApiOut</code> call then prints the message for the user. A version of <code>rcApiOut</code> is included in the API sample application. The <code>dsmApiVersion</code> function is a type definition that is found in the header file <code>dsmapitd.h</code>.

Session security

The IBM Spectrum Protect session-based system has security components that permit applications to start sessions in a secure manner. These security measures prohibit unauthorized access to the server and help to insure system integrity.

Every session that is started with the server must complete a sign-on process, requires a password. When the password is coupled with the node name of the client, it insures proper authorization when connecting to the server. The application client provides this password to the API to start the session.

Two methods of password processing are available: passwordaccess=prompt or passwordaccess=generate. If you use the passwordaccess=prompt option, you must include the password value on each dsmInitEx call. Or, you can supply the node name and owner name on the dsmInitEx call.

Passwords have expiration times associated with them. If a dsmInitEx call fails with a password-expired return code (DSM_RC_REJECT_VERIFIER_EXPIRED), the application client must enter the dsmChangePW call using the handle that is returned by dsmInitEx. This updates the password before the session can be established successfully. The example in Figure 4 on page 19 demonstrates the procedure to change a password by using dsmChangePW. The login owner must use a root user ID or an authorized user ID to change the password.

The second method, <code>passwordaccess=generate</code>, encrypts and stores the password value in a file. The node name and owner name cannot be supplied on the <code>dsmInitEx</code> call, and the system default values are used. This protects the security of the password file. When the password expires, the <code>generate</code> parameter creates a new one and updates the password file automatically.

Tips:

- 1. If two different physical machines have the same IBM Spectrum Protect node name or multiple paths are defined on one node using several server stanzas, passwordaccess=generate might only work for the stanza which is used first after password expiration. During the first client-server contact, the user is prompted for the same password for each server stanza separately, and for each stanza, a copy of the password is stored separately. When the password expires, a new password is generated for the stanza which connects the first client-server contact. All subsequent attempts to connect via other server stanzas fail, because there is no logical link between their respective copies of the old password, and the updated copy generated by the stanza used first after password expiration. In this case, you must update the passwords prior to expiration or after expiration as a recovery from the situation, as follows:
 - a. Run dsmadmc and update the password on the server.

- b. Run dsmc -servername=stanza1 and use the new password to generate a proper entry.
- c. Run dsmc -servername=stanza2 and use the new password to generate a proper entry.
- 2. For UNIX or Linux: Only the root user or an authorized user can change the password when using passwordaccess=prompt. Only the root user or an authorized user can start the password file when using passwordaccess=generate.

Restriction: The options users and groups are not recognized.

An application can restrict user access by other means, such as setting access filters.

Applications that use multiple IP connections to a single IBM Spectrum Protect server should use the same node name and IBM Spectrum Protect client password for each session. Follow these steps to enable this support:

- 1. Define one IBM Spectrum Protect server stanza in the dsm.sys file.
- 2. For the connections not using the default IP address, specify the option values for TCPserver address and TCPport on the dsmInitEx call.

These values override the IP connection information, but the session still uses the same dsm.sys stanza node and password information.

Note: Nodes in a cluster share a single password.

```
dsmApiVersionEx * apiApplVer;
               *node;
char
char
               *owner;
char
               *pw;
               *confFile = NULL;
char
               *options = NULL;
char
dsInt16 t
               rc = 0;
dsUint32 t
               dsmHandle;
dsmInitExIn t initIn;
dsmInitExOut_t initOut;
char
               *userName;
char
               *userNamePswd;
memset(&initIn, 0x00, sizeof(dsmInitExIn_t));
memset(&initOut, 0x00, sizeof(dsmInitExOut_t));
memset(&apiApplVer,0x00,sizeof(dsmapiVersionEx));
apiApplVer.version = DSM_API_VERSION; /* Set the applications compile */
apiApplVer.release = DSM_API_RELEASE; /* time version.
apiApplVer.level = DSM_API_LEVEL;
apiApplVer.subLevel= DSM_API_SUBLEVEL;
printf("Doing signon for node %s, owner %s, with password %s\n", node,owner,pw);
initIn.stVersion = dsmInitExInVersion;
initIn.dsmApiVersionP = &apiApplVer
initIn.clientNodeNameP = node;
initIn.clientOwnerNameP = owner;
initIn.clientPasswordP = pw;
initIn.applicationTypeP = "Sample-API AIX";
initIn.configfile = confFile;
initIn.options = options;
initIn.userNameP = userName;
initIn.userPasswordP = userNamePswd;
rc = dsmInitEx(&dsmHandle, &initIn, &initOut);
if (rc == DSM_RC_REJECT_VERIFIER_EXPIRED)
   printf("*** Password expired. Select Change Password.\n");
   return(rc);
else if (rc)
   printf("*** Init failed: ");
   rcApiOut(dsmHandle, rc); /* Call function to print error message */
   dsmTerminate(dsmHandle);
                              /* clean up memory blocks */
   return(rc);
}
```

Figure 2. An example of starting and ending a session

```
void rcApiOut (dsUint32_t handle, dsInt16_t rc)
{
    char *msgBuf;
    if ((msgBuf = (char *)malloc(DSM_MAX_RC_MSG_LENGTH+1)) == NULL)
    {
        printf("Abort: Not enough memory.\n");
        exit(1);
    }
    dsmRCMsg(handle, rc, msgBuf);
    printf("
        free(msgBuf);
    return;
}
```

Figure 3. Details of rcApiOut

Figure 4. An example of changing a password

Controlling access to password files

To control access to the protected password files on UNIX and Linux systems, you can log on as an authorized user and set the passwordaccess option to generate.

Complete the following steps when you set the passwordaccess to generate:

- 1. Write the application with a call to **dsmSetUp** which passes argv[0]. The argv[0] contains the name of the application that calls the API. The application is permitted to run an authorized user; however, the administrator must decide on the login name for the authorized user.
- 2. Set the effective user ID bit (S bit) for the application executable to 0n. The owner of the application executable file can then become an authorized user and can create a password file, update passwords, and run applications. The owner of the application executable file must be the same as the user ID that runs the program. In the following example, *User* is user1, the name of the application executable file is applA, and user1 has read/write permissions on the /home/user1 directory. The applA executable file has the following permissions:

```
-rwsr-xr-x user1 group1 applA
```

- 3. Instruct the users of the application to use the authorized user name to log in. IBM Spectrum Protect verifies that the login ID matches the application executable owner before it permits access to the protected password file.
- 4. Set the passworddir option in the dsm.sys file to point to a directory where this user has read/write access. For example, enter the following line in the server stanza of the dsm.sys file:

```
passworddir /home/user1
```

- 5. Create the password file and ensure that the authorized user owns the file.
- 6. Log on as user1 and run app1A.
- 7. Call **dsmSetUp** and pass in *argv*.

Creating an administrative user with client owner authority

An administrative user with client owner authority can set parameters on the **dsmInitEx** function call to start sessions. This user can function as an "administrative user" with backup and restore authority for the defined nodes.

To receive client owner authority, complete the following steps on the server:

1. Define the administrative user:

```
REGister Admin admin_name password
```

Where:

- admin name is the administrative user name.
- password is the admin password.
- 2. Define the authority level. Users with system or policy authority also have client owner authority.

Grant Authority admin name classes authority node

Where:

- admin_name is the administrative user.
- classes is the node.
- authority has one of the following levels of authority:
 - owner: full backup and restore authority for the node
 - node: single node
 - domain: group of nodes
- 3. Define access to a single node.

Register Node node name password userid=user id

Where:

- node_name is the client user node
- password is the client user node password
- *user_id* is the administrative user name

When the application uses the administrative user, the **dsmInitEx** function is called with the userName and userNamePswd parameters.

```
dsmInitEx
    clientNodeName = NULL
    clientOwnerName = NULL
    clientPassword = NULL
    userName = 'administrative user' name
    userNamePswd = 'administrative user' password
```

You can set the passwordaccess option to generate or prompt. With either parameter, the userNamePswd value starts the session. When the session starts, any backup or restore process can occur for that node.

Object names and IDs

The IBM Spectrum Protect server is an object storage server whose primary function is to efficiently store and retrieve named objects. The object ID is unique for each object and remains with the object for the life of the object *except* when you use export or import.

To meet this requirement IBM Spectrum Protect has two main storage areas, database and data storage.

- The database contains all metadata, such as the name or attributes associated with objects.
- The data storage contains the object data. The data storage is actually a storage hierarchy that the system administrator defines. Data are efficiently stored and managed on either online or offline media, depending on cost and access needs.

Each object that is stored on the server has a name associated with it. The client controls the following key components of that name:

- File space name
- High-level name
- Low-level name
- Object type

When making decisions about naming objects for an application, you might need to use an external name for the full object names to the end user. Specifically, the end user might need to specify the object in an Include or Exclude statement when the application is run. The exact syntax of the object name in these statements is platform-dependent. On the Windows operating system, the drive letter associated with the file space rather than the file space name itself is used in the Include or Exclude statement.

The object ID value that was assigned when you created the object might not be the same as when you perform a restore process. Applications should save the object name and then query to obtain the current object ID before doing a restore.

File space name

The file space name is one of the most important storage components. It can be the name of a file system, disk drive, or any other high-level qualifier that groups related data together.

IBM Spectrum Protect uses the file space to identify the file system or disk drive on which the data are located. In this way, actions can be performed on all entities within a file space, such as querying all objects within a specified file space. Because the file space is such an important component of the IBM Spectrum Protect naming convention, you use special calls to register, update, query, and delete file spaces.

The server also has administrative commands to query the file spaces on any node in IBM Spectrum Protect storage, and delete them if necessary. All data stored by the application client must have a file space name associated with it. Select the name carefully to group similar data together in the system.

To avoid possible interference, an application client should select different file space names from those that a backup-archive client would use. The application

client should publish its file space names so that end users can identify the objects for include-exclude statements, if necessary.

Note: On Windows platforms, a drive letter is associated with a file space. When you register or update a file space, you must supply the drive letter. Because the include-exclude list refers to the drive letter, you must keep track of each letter and its associated file space. In the sample program dapismp, the drive letter is set to "G" by default.

See Chapter 2, "Building and running the sample API application," on page 5 for more information on the sample programs.

High-level and low-level names

Two other components of the object name are the high-level name qualifier and the low-level name qualifier. The high-level name qualifier is the directory path in which the object belongs, and the low-level name qualifier is the actual name of the object in that directory path.

When the file space name, high-level name, and low-level name are concatenated, they must form a syntactically correct name on the operating system on which the client runs. It is not necessary for the name to exist as an object on the system or resemble the actual data on the local file system. However, the name must meet the standard naming rules to be properly processed by the <code>dsmBindMC</code> calls. See "Understanding backup and archive objects" on page 39 for naming considerations that are related to policy management.

Object type

The object type identifies the object as either a file or a directory. A file is an object that contains both attributes and binary data, and a directory is an object that contains only attributes.

Table 7 shows what the application client would code is for object names by platform.

Table 7. Application object name examples by platform

Platform	Client code for object name
UNIX or Linux	/myfs/highlev/lowlev
Windows	"myvol\highlev\lowlev" Note: On a Windows platform, a double backslash translates into a single backslash, because a backslash is the escape character. File space names start with a slash on the UNIX or Linux platform, but do not start with a slash on the Windows platform.

Accessing objects as session owner

Each object has an owner name associated with it. The rules determining what objects are accessed depend on what owner name is used when a session is started. Use this session owner value to control access to the object.

The session owner is set during the call to <code>dsmInitEx</code> in the <code>clientOwnerNameP</code> parameter. If you start a session with <code>dsmInitEx</code> owner name of <code>NULL</code> and you use <code>passwordaccess=prompt</code>, that session owner is handled with session (root or authorized user) authority. This is also true if you log in with a root user ID or an authorized user ID and you use <code>passwordaccess=generate</code>. During a session started in this manner, you can perform any action on any object that is owned by this node regardless of the actual owner of that object.

If a session is started with a specific owner name, the session can only perform actions on objects that have that object owner name associated with them. Backups or archives into the system all must have this owner name associated with them. Any queries performed return only the values that have this owner name associated with them. The object owner value is set during the <code>dsmSendObj</code> call in the <code>Owner</code> field of the <code>ObjAttr</code> structure. An owner name is case-sensitive. Table 8 summarizes the conditions under which a user has access to an object.

Table 8. Summary of user access to objects

Session owner	Object owner	User access
NULL (root, system owner)	" " (empty string)	Yes
NULL	Specific name	Yes
Specific name	" " (empty string)	No
Specific name	Same name	Yes
Specific name	Different name	No

Accessing objects across nodes and owners

Three function calls support cross-node, cross-owner access on the same platform: dsmSetAccess, dsmDeleteAccess, and dsmQueryAccess. These functions, along with the *-fromnode* and *-fromowner* string options that are passed on dsmInitEx, permit a complete cross-node query, restore and retrieve process through the API.

For example, User A on node A uses the **dsmSetAccess** function call to give access to its backups under the /db file space to User B from Node B. The access rule is displayed as:

ID	Type	Node	User	Path
1	Backup	Node B	User B	/db/*/*

When User B logs on at Node B, the option string to **dsmInitEx** is:

-fromnode=nodeA -fromowner=userA

These options are set for this session. Any queries access the file spaces, and files of Node A. Backups and archives are not permitted. Only query, restore, and retrieve processes are permitted from the file spaces for which User B has access. If the application tries to execute any operation using a **dsmBeginTxn** (for examples, backup or update) while signed in with a *-fromnode* or *-fromowner* option set, then

the **dsmBeginTxn** fails with the return code DSM RC ABORT NODE NOT AUTHORIZED. See the individual function calls and "dsmInitEx" on page 113 for more information.

Tip: On UNIX and Linux you can specify *-fromowner=root* in the option string that is passed on the **dsmInitEx** function call. This permits non-root users access to files that the root owns if a set access was performed.

Use the asnodename option on the dsmInitEx option string with the appropriate function to back up, archive, restore, retrieve, query or delete data under the target node name on the IBM Spectrum Protect server. See "Backing up multiple nodes with client node proxy support" on page 78 for information on enabling this option.

Managing file spaces

Because file spaces are important to the operation of the system, a separate set of calls is used to register, update, and delete file space identifiers. Before you can store any objects that are associated with a file space on the system, you must first register the file space with IBM Spectrum Protect.

Use the **dsmRegisterFS** call to accomplish this task. For more information about object names and IDs, see "Object names and IDs" on page 21.

The file space identifier is the top-level qualifier in a three-part name hierarchy. Grouping related data together within a file space makes management of that data much easier. For example, either the application client or the IBM Spectrum Protect server administrator can delete a file space and all the objects within that file space.

File spaces also permit the application client to provide information about the file space to the server that the administrator can then query. This information is returned on the query in the **qryRespFSData** structure and includes the following file system information:

Type	Definition
fstype	The file space type. This field is a character string that the application client sets.
fsAttr[platform].fsInfo	A client information field that is used for client-specific data.
capacity	The total amount of space in the file space.
occupancy	The amount of space that is currently occupied in the file space.
backStartDate	The time stamp when the latest backup started (set by sending a dsmUpdateFS call).
backCompleteDate	The time stamp when the latest backup completed (set by sending a dsmUpdateFS call).

Using capacity and occupancy depends on the application client. Some applications might not need information about the size of the file space, in which case these fields can default to 0. For more information about querying file spaces, see "Querying the IBM Spectrum Protect system" on page 31.

After a file space is registered with the system, you can back up or archive objects at any time. To update the occupancy and the capacity fields of the file space after a backup or archive operation, call **dsmUpdateFS**. This call ensures that the values for the occupancy and capacity of the file system are current. You can also update the **fsinfo**, **backupstart**, and **backupcomplete** fields.

If you want to monitor your last backup dates, enter a <code>dsmUpdateFS</code> call before you start the backup. Set the update action to DSM_FSUPD_BACKSTARTDATE. This forces the server to set the <code>backStartDate</code> field of the file space to the current time. After the backup is complete for that file space, enter a <code>dsmUpdateFS</code> call with the update action that is set to DSM_FSUPD_BACKCOMPLETEDATE. This call creates a time stamp on the end of the backup.

If a file space is no longer needed, you can delete it with the **dsmDeleteFS** command. On a UNIX or Linux operating system, only the root user or authorized users can delete file spaces.

The examples in Figure 5 demonstrate how to use the three file space calls for UNIX or Linux. For an example of how to use the three file space calls for Windows, see the sample program code that is installed on your system.

```
Register the file space if it has not already been done. */
dsInt16
              rc;
regFSData
             fsData:
             fsName[DSM MAX FSNAME LENGTH];
char
char
             smpAPI[] = "Sample-API";
strcpy(fsName,"/home/tallan/text");
memset(&fsData,0x00,sizeof(fsData));
fsData.stVersion = regFSDataVersion;
fsData.fsName = fsName;
fsData.fsType = smpAPI;
strcpy(fsData.fsAttr.unixFSAttr.fsInfo, "Sample API FS Info");
fsData.fsAttr.unixFSAttr.fsInfoLength =
      strlen(fsData.fsAttr.unixFSAttr.fsInfo) + 1;
fsData.occupancy.hi=0;
fsData.occupancy.lo=100;
fsData.capacity.hi=0;
fsData.capacity.lo=300;
rc = dsmRegisterFS(dsmHandle,fsData);
if (rc == DSM_RC_FS_ALREADY_REGED) rc = DSM_RC_OK; /* already done */
  printf("Filespace registration failed: ");
   rcApiOut(dsmHandle, rc);
   free(bkup buff);
   return (RC SESSION FAILED);
```

Figure 5. An example of working with file spaces, Part 1

```
/* Update the file space. */
dsmFSUpd
            updFilespace;
                                   /* for update FS */
updFilespace.stVersion = dsmFSUpdVersion;
updFilespace.fsType = 0;
                                    /* no change */
updFilespace.occupancy.hi = 0;
updFilespace.occupancy.lo = 50;
updFilespace.capacity.hi = 0;
updFilespace.capacity.lo = 200;
strcpy(updFilespace.fsAttr.unixFSAttr.fsInfo.
       "My update for filespace");
updFilespace.fsAttr.unixFSAttr.fsInfoLength =
      strlen(updFilespace.fsAttr.unixFSAttr.fsInfo);
updAction = DSM_FSUPD_FSINFO |
           DSM FSUPD OCCUPANCY
           DSM FSUPD CAPACITY;
rc = dsmUpdateFS (handle,fsName,&updFilespace,updAction);
printf("dsmUpdateFS rc=%d\n", rc);
```

Figure 6. An example of working with file spaces, Part 2

```
/* Delete the file space. */
printf("\nDeleting file space
rc = dsmDeleteFS (dsmHandle,fsName,DSM_REPOS_ALL);
if (rc)
{
   printf(" FAILED!!! ");
   rcApiOut(dsmHandle, rc);
}
else printf(" OK!\n");
```

Figure 7. An example of working with file spaces, Part 3

Associating objects with management classes

A primary feature of IBM Spectrum Protect is the use of policies (management classes) to define how objects are stored and managed in IBM Spectrum Protect storage. An object is associated with a management class when the object is backed up or archived.

This management class determines:

- How many versions of the object are kept if backed up
- How long to keep archive copies
- Where to insert the object in the storage hierarchy on the server

Management classes consist of both backup copy groups and archive copy groups. A copy group is a set of attributes that define the management policies for an object that is being backed up or archived. If a backup operation is being performed, the attributes in the backup copy group apply. If an archive operation is being performed, the attributes in the archive copy group apply.

The backup or archive copy group in a particular management class can be empty or NULL. If an object is bound to the NULL backup copy group, that object cannot be backed up. If an object is bound to the NULL archive copy group, the object cannot be archived.

Because the use of a policy is a very important component of IBM Spectrum Protect, the API requires that all objects sent to the server are first assigned a management class by using the <code>dsmBindMC</code> call. With IBM Spectrum Protect software, you can use an include-exclude list to affect management class binding. The <code>dsmBindMC</code> call uses the current Include-Exclude list to perform management class binding.

Include statements can associate a specific management class with a backup or archive object. Exclude statements can prevent objects from being backed up but not from being archived.

The API requires that <code>dsmBindMC</code> is called before you back up or archive an object. The <code>dsmBindMC</code> call returns a mcBindKey structure that contains information on management class and copy groups that are associated with the object. Check the copy group destination before proceeding with a send. When you send multiple objects in a single transaction, they must have the same copy group destination. The <code>dsmBindMC</code> function call returns the following information:

Table 9. Information returned on the dsmBindMC call

The name of the management class that was bound to the object. The application client can send the <code>dsmBeginQuery</code> call to determine all attributes of this management class.
Informs you if a backup copy group exists for this management class. If a backup operation is being performed and a backup copy group does not exist, this object cannot be sent to storage. You receive an error code if you attempted to send it using the dsmSendObj call.
This field identifies the storage pool to which the data is sent. If you are performing a multiple object backup transaction, all copy destinations within that transaction must be the same. If an object has a different copy destination than previous objects in the transaction, end the current transaction and begin a new transaction before you can send the object. You receive an error code if you attempt to send objects to different copy destinations within the same transaction.
Informs you if an archive copy group exists for this management class. If an archive operation is being performed and an archive copy group does not exist, this object cannot be sent to storage. You receive an error code if you attempted to send it using the dsmSendObj call.
This field identifies the storage pool to which the data are sent. If you are performing a multiple object archive transaction, all copy destinations within that transaction must be the same. If an object has a different copy destination than previous objects in the transaction, end the current transaction and begin a new transaction before you send the object. You receive an error code if you attempt to send objects to different copy destinations within the same transaction.

Backup copies of an object can be rebound to a different management class if a subsequent back up with the same object name is done that uses a management class different than the original. For example, if you back up ObjectA and bind it to Mgmtclass1, and later you back up ObjectA and bind it to Mgmtclass2, the most current backup rebinds any inactive copies to Mgmtclass2. The parameters defined in Mgmtclass2 would now control all copies. However the data does not move if the destination is different.

You can also rebind backup copies to a different management class using the <code>dsmUpdateObj</code> or <code>dsmUpdateObjEx</code> call with the DSM_BACKUPD_MC action. Related reference:

Query management classes

Applications can query management classes to determine what management classes are possible for a given node and to determine what the attributes are within the management class.

You can only bind objects to management classes by using the **dsmBindMC** call. You might want your applications to query the management class attributes and display them to end users. See "Querying the IBM Spectrum Protect system" on page 31 for more information.

In the example in Figure 8, a switch statement is used to distinguish between backup and archive operations when calling **dsmBindMC**. The information returned from this call is stored in the **MCBindKey** structure.

```
dsUint16 t
              send type:
dsUint32_t
              dsmHandle;
dsmObjName
            objName;
                         /* structure containing the object name */
mcBindKev
            MCBindKey;
                         /* management class information
                         /* save destination value
switch (send type)
  case (Backup Send) :
      rc = dsmBindMC(dsmHandle,&objName,stBackup,&MCBindKey);
      dest = MCBindKey.backup_copy_dest;
     break;
   case (Archive Send):
      rc = dsmBindMC(dsmHandle,&objName,stArchive,&MCBindKey);
      dest = MCBindKey.archive copy dest;
     break;
   default:;
}
if (rc)
   printf("*** dsmBindMC failed: ");
   rcApiOut(dsmHandle, rc);
   rc = (RC_SESSION_FAILED);
```

Figure 8. An example of associating a management class with an object

Expiration/deletion hold and release

You can hold deletion and expiration of specific archive objects in response to a pending or ongoing action that requires that particular data be held. In the event an action is initiated that might require access to data, that data must be available until the action is concluded and access to the data is no longer required as part of that process. After determining that the suspension is no longer required (released), normal deletion and expiration timing resumes per the original retention period.

Verify that the server is licensed by issuing a test dsmRetentionEvent call:

- 1. Query for one object you want to hold and get the ID.
- 2. Issue the dsmBeginTxn, dsmRetentionEvent with Hold, and dsmEndTxn.
- If the server is not licensed, you receive a vote of abort with reason code DSM_RC_ABORT_LICENSE_VIOLATION.

Restrictions:

- 1. You cannot issue more than one **dsmRetentionEvent** call in a single transaction.
- 2. You cannot issue a hold on an object that is already under hold.
- 1. To hold objects, complete the following steps:
 - a. Query the server for all the objects that you want to place under hold. Get the object ID for each object.
 - b. Issue a **dsmBeginTxn** call, then issue a **dsmRetentionEvent** call with the list of objects, followed by a **dsmEventType**: eventHoldObj call. If the number of objects exceeds the value of maxObjPerTxn, use multiple transactions.
 - c. Use the qryRespArchiveData response on the dsmGetNextQObj function call to confirm that the objects are put under hold. Check the value of objHeld in qryRespArchiveData.
- 2. To release objects from hold, complete the following steps:
 - a. Query the server for all the objects that you want to release from hold. Get the object ID for each object.
 - b. Issue a **dsmBeginTxn** call, then issue a **dsmRetentionEvent** call with the list of objects, followed by a **dsmEventType**: eventReleaseObj call. If the number of objects exceeds the value of maxObjPerTxn, use multiple transactions.
 - c. Use the qryRespArchiveData response on the dsmGetNextQObj function call to confirm if the objects were released from hold. Check the value of objHeld in qryRespArchiveData.

Archive data retention protection

Data that is under the control of IBM Spectrum Protect cannot be modified by unauthorized agents, such as an individual or a program. This protection extends to preventing the deletion of data, such as archive objects, by any agent before the expiration of the retention period.

Protecting archive retention helps to ensure that no individual or program can maliciously or accidentally delete data that is under the control of IBM Spectrum Protect. An archive object that is sent to an archive retention protection server is protected from accidental deletes and has an enforced retention period. Archive retention protection has the following restrictions:

- Only archive operations are allowed on a retention protection server.
- Any object that is not bound explicitly to a management class through a value in the <code>dsmBindMc</code> function call or through include-exclude statements is bound to the explicit name of the default management class. For example, if the default management class in the node policy is MC1, the object is bound explicitly to MC1 rather than to DEFAULT. On a query response, the object displays as bound to MC1.
- After you enable archive data retention protection, any attempt to delete an object before the retention period expires returns the code DSM_RC_ABORT_DELETE_NOT_ALLOWED on the end transaction.

See the IBM Spectrum Protect server documentation for instructions for setting retention protection for an archive object.

To set up archive data retention protection, complete the following steps:

- 1. On a new server installation with no previous data, run the **SET ARCHIVERETENTIONPROTECTION ON** command.
- 2. In the API option string on the **dsmInit** or **dsmInitEx** function calls, enter the following instruction:
 - -ENABLEARCHIVERETENTIONPROTECTION=yes

You can also set the enablearchiveretentionprotection option in your dsm.opt file on systems other than UNIX, or in your dsm.sys file on UNIX systems:

```
SERVERNAME srvr1.ret
   TCPPORT
   TCPSERVERADDRESS
                                    node.domain.company.com
   COMMMETHOD
                                    TCPIP
   ENABLEARCHIVERETENTIONPROTECTION YES
```

For more information about this option, see "The enablearchiveretentionprotection option."

3. Issue a query to the server to confirm that the IBM Spectrum Protect server is enabled for archive retention protection. Check the value of the archiveRetentionProtection field in the dsmQuerySessInfo structure.

The enablearchiveretentionprotection option

The enablearchiveretentionprotection option specifies whether to enable data retention protection for archive objects on the IBM Spectrum Protect server that is dedicated for this purpose. Your server administrator must activate data retention protection on a new server that does not already have stored objects (backup, archive, or space-managed). If the API application attempts to store a backup version or space-managed object on the server, an error message is issued.

The note in Chapter 3, "Considerations for designing an application," on page 9 states: "Do not store objectID values to use for future restores. They are not guaranteed to be persistent during the life of the object." can be relaxed for Archive manager applications since the archive-manager server does not support export or import. Archive-manager applications can save and use the objectID to improve the performance during object restore.

If the server issues the SET ARCHIVERETENTIONPROTECTION ON command, you cannot delete an archived object from the server by using the **delete filespace** command, until the policy parameters of the archive copy group are satisfied. See the appropriate server documentation for information about how to set up a management class.

Event-based retention policy

In an event-based retention policy, the retention time of an archive object is initiated by a business event, such as closing a bank account. Event-based retention closely aligns the IBM Spectrum Protect data retention policy with business requirements for data. When the event occurs, the application sends an **eventRetentionActivate** event for that object to the server to initiate the retention.

To use an event-based retention policy, complete the following steps:

- 1. On the server, create a management class with an archive **copygroup** of type EVENT. For more information, see the IBM Spectrum Protect server documentation.
- 2. Query the management class to confirm that the class is event-based. If the management class is event-based, the **retainInit** field in the **archDetailCG** structure is ARCH_RETINIT_EVENT.
- 3. Bind the objects to the event-based management class by using include, archmc, or explicitly through the mcNameP attribute in the ObjAttr structure on the dsmSendObj function call.
- 4. At the point that you want to start the retention for the object, query the server for all of the objects that are affected. Check to see whether they are in a

- PENDING state, and get the object ID. In a pending state, the **retentionInitiated** field in the **qryRespArchiveData** structure indicates DSM ARCH RETINIT PENDING.
- 5. Issue a dsmBeginTxn call, then issue a dsmRetentionEvent call with the list of objects, followed by a dsmEventType: eventRetentionActivate call. If the number of objects exceeds the value of maxObjPerTxn, use multiple transactions.

Restriction: You can issue only one **dsmRetentionEvent** call per transaction.

6. Query the objects to confirm that the retention is activated. If retention is initiated, the **retentionInitiated** field in the **qryRespArchiveData** structure has a value of I.

Querying the IBM Spectrum Protect system

The API has several queries, such as management class query, that applications can use.

All queries that use the **dsmBeginQuery** call follow these steps:

- 1. Send the **dsmBeginQuery** call with the appropriate query type:
 - Backup
 - Archive
 - · Active backed-up objects
 - File space
 - Management class

The <code>dsmBeginQuery</code> call informs the API of the data format that is returned from the server. The appropriate fields can be placed in the data structures that are passed by the <code>dsmGetNextQObj</code> calls. The begin query call also permits the application client to set the scope of the query by properly specifying the parameters on the begin query call.

Restriction: On UNIX or Linux systems, only the root user can query active backed-up objects. This query type is known as "fast path".

- 2. Enter the dsmGetNextQObj call to obtain each record from the query. This call passes a buffer that is large enough to hold the data that is returned from the query. Each query type has a corresponding data structure for the data returned. For example, a backup query type has an associated qryRespBackupData structure that is populated when the dsmGetNextQObj call is sent.
- 3. The **dsmGetNextQ0bj** call usually returns one of the following codes:
 - DSM RC MORE DATA: Send the dsmGetNextQObj call again.
 - DSM RC FINISHED: There is no more data. Send the **dsmEndQuery** call.
- 4. Send the dsmEndQuery call. When all query data are retrieved or more query data are not needed, enter the dsmEndQuery call to end the query process. The API flushes any remaining data from the query stream and releases any resources that were used for the query.

Figure 9 on page 32 displays the state diagram for query operations.

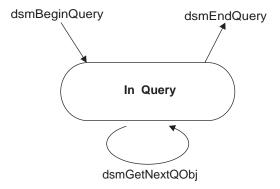


Figure 9. State diagram for general queries

Figure 10 displays the flowchart for query operations.

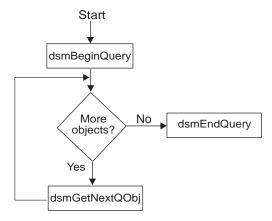


Figure 10. Flowchart for general queries

Example of querying the system

In this example a management class query prints out the values of all the fields in the backup and archive copy groups for a particular management class.

```
dsInt16
                       rc;
qryMCData
                     qMCData;
DataB1k
                     qData;
qryRespMCDetailData qRespMCData, *mcResp;
char
                     *mc, *s;
                      done = bFalse;
dsBool t
dsUint32_t
                        qry_item;
/* Fill in the qMCData structure with the query criteria we want */
qMCData.stVersion = qryMCDataVersion; /* structure version
qMCData.mcName
                = mc;
                                        /* management class name */
qMCData.mcDetail = bTrue;
                                        /* want full details?
/* Set parameters of the data block used to get or send data
qData.stVersion = DataBlkVersion;
qData.bufferLen = sizeof(gryRespMCDetailData);
qData.bufferPtr = (char *)&qRespMCData;
gRespMCData.stVersion = gryRespMCDetailDataVersion;
```

```
if ((rc = dsmBeginQuery(dsmHandle,qtMC,(dsmQueryBuff *)&qMCData)))
  printf("*** dsmBeginQuery failed: ");
  rcApiOut(dsmHandle, rc);
  rc = (RC_SESSION_FAILED);
else
  done = bFalse;
   qry_item = 0;
  while (!done)
      rc = dsmGetNextQ0bj(dsmHandle,&qData);
      if (( (rc == DSM_RC_MORE_DATA)
|| (rc == DSM_RC_FINISHED))
          && gData.numBytes)
         mcResp = (qryRespMCDetailData *)qData.bufferPtr;
         printf("Mgmt. Class
         printf("
         printf("
                    Backup CG Name:
            . /* other fields of backup and archive copy groups */
         printf(" Copy Destination:
      else
         done = bTrue;
         if (rc != DSM RC FINISHED)
            printf("*** dsmGetNextQObj failed: ");
            rcApiOut(dsmHandle, rc);
      if (rc == DSM RC FINISHED) done = bTrue;
   rc = dsmendQuery (dsmHandle);
```

Figure 11. An example of performing a system query

Server efficiency

Use these guidelines when you retrieve from, or send objects to, the IBM Spectrum Protect server.

• When you retrieve objects from the IBM Spectrum Protect server, follow these guidelines:

- Retrieve data in the restore order that is provided by the IBM Spectrum
 Protect server. The restore order is especially important for tape devices,
 because retrieving data that is not ordered can result in tape rewinds and
 mounts.
- Even when data is stored on a disk device, you can save time when the retrieves are ordered.
- Perform as much work as possible in a single IBM Spectrum Protect server session.
- Do not start and stop multiple sessions.
- When you send objects to the IBM Spectrum Protect server, follow these guidelines:
 - Send multiple objects in a single transaction.
 - Avoid sending one object per transaction, especially when the data is sent directly to a tape device. Part of the tape device transaction is to ensure that the data in the RAM buffers of the tape is written to media.

Related concepts:

"Selecting and sorting objects by restore order" on page 65

Related information:

"Starting or ending a session" on page 15

Sending data to a server

The API permits application clients to send data or named objects and their associated data to IBM Spectrum Protect server storage.

Tip: You can either back up or archive data. Perform all send operations within a transaction.

The transaction model

All data sent to IBM Spectrum Protect storage during a backup or archive operation is done within a transaction. A transaction model provides a high level of data integrity, but it does impose some restrictions that an application client must take into consideration.

Start a transaction by a call to **dsmBeginTxn** or end a transaction by a call to **dsmEndTxn**. A single transaction is an atomic action. Data sent within the boundaries of a transaction is either committed to the system at the end of the transaction or rolled back if the transaction ends prematurely.

Transactions can consist of either single object sends or multiple object sends. To improve system performance by decreasing system overhead, send smaller objects in a multiple object transaction. The application client determines whether single or multiple transactions are appropriate.

Send all objects within a multiple object transaction to the same copy destination. If you need to send an object to a different destination than the previous object, end the current transaction and start a new one. Within the new transaction, you can send the object to the new copy destination.

Note: Objects that do not contain any bit data (*sizeEstimate=0*) are not checked for copy destination consistency.

IBM Spectrum Protect limits the number of objects that can be sent in a multiple object transaction. To find this limit, call **dsmQuerySessInfo** and examine the **maxObjPerTxn** field. This field displays the value of the *TXNGroupmax* option that is set on your server.

The application client must keep track of the objects sent within a transaction to perform retry processing or error processing if the transaction ends prematurely. Either the server or the client can stop a transaction at any time. The application client must be prepared to handle sudden transaction ends that it did not start.

File aggregation

IBM Spectrum Protect servers use a function that is called file aggregation. With file aggregation, all objects sent in a single transaction are stored together, which saves space and improves performance. You can still query and restore the objects separately.

To use this function, all of the objects in a transaction should have the same file space name. If the file space name changes within a transaction, the server closes the existing aggregated object and begins a new one.

LAN-free data transfer

The API can take advantage of LAN-free data transfer if the **dsmSetUp** option for multithreading is ON. The API returns the existence of a LAN-free destination in the **Query Mgmt Class** response structure **archDetailCG** or **backupDetailCG** field **bLanFreeDest**.

You can use LAN-free operations on platforms that are supported by the storage agent. Macintosh platform is excluded.

LAN-free information is provided in the following output structures. The out structure (dsmEndGetDataExOut_t) for dsmEndGetData includes the field, totalLFBytesRecv. This is the total number of LAN-free bytes that are received. The out structure (dsmEndSendObjExOut_t) for dsmEndSendObjEx includes the field, totalLFBytesSent. This is the total number of LAN-free bytes that were sent. Related information:

LAN-free data movement: Storage agent overview

Simultaneous-write operations

You can configure IBM Spectrum Protect server storage pools to write simultaneously to a primary storage pool and copy storage pool or pools during a backup or archive. Use this configuration to create multiple copies of the object.

If a simultaneous-write operation fails, the return code on the <code>dsmEndTxn</code> function might be <code>DSM_RC_ABORT_STGPOOL_COPY_CONT_NO</code>, which indicates that the write to one of the copy storage pools failed, and the IBM Spectrum Protect storage pool option <code>COPYCONTINUE</code> was set to <code>NO</code>. The application terminates and the problem must be resolved by the IBM Spectrum Protect server administrator.

For more information about setting up simultaneous-write operations, see the IBM Spectrum Protect server documentation.

Enhancing API performance

You can use the tcpbuffsize and tcpnodelay client options and the **DataBlk** API parameter to enhance API performance.

Table 10 describes the actions that you can take to enhance the API performance.

Table 10. Backup-archive options and the API parameter that enhance performance

Backup-archive client options	Description	
tcpbuffsize	Specifies the size of the TCP buffer. The default value is 31 KB. To enhance performance, set the value to 32 KB.	
tcpnodelay	Specifies whether to send small buffers to the server rather than holding them. To enhance performance, set this option to <i>yes</i> for all platforms. This option is valid for Windows and AIX only.	
API parameter	Description	
DataBlk	This parameter is used with the dsmSendData function call to determine the application buffer size. For best results, set the parameter as a multiple of the <i>tcpbuffsize</i> value that is specified with the tcpbuffsize minus 4 bytes. For example, set a value of 2 for this parameter when the value of tcpbuffsize is set to 32 KB.	

Each **dsmSendData** call is synchronous and does not return until the data transferred to the API in the **dataBlkPtr** is flushed to the network. The API adds a 4-byte overhead to each transaction buffer that is placed on the network.

For example, when the transaction buffer size is 32 KB and the application **DataBlk** buffer size is 31 KB, then each application **DataBlk** buffer fits in a communications buffer and can be flushed immediately. However, if the application **DataBlk** buffer is exactly 32 KB, and because the API is adding 4 bytes per transaction buffer, two flushes are required; one of 32 KB and one of 4 bytes. Also, if you set the tcpnodelay option to no, flushing the 4 bytes might take up to 200 milliseconds.

Set up the API to send performance data to the client performance monitor

The client performance monitor is a component of the Tivoli® Storage Manager Administration Center that is used to display performance data that is collected by the API. The client performance monitor records and displays performance data for client backup, archive, and restore operations.

With performance monitoring enabled, you can display performance data that is collected by the API by using the performance monitor; the performance monitor is available in the Tivoli Storage Manager Administration Center. Starting with version 7.1, the Administration Center component is no longer included in Tivoli Storage Manager or IBM Spectrum Protect distributions. If you have an Administration Center that was installed with a previous server release, you can continue to use it to display performance data. If you do not already have an Administration Center installed, you can download the previously-released version from ftp://public.dhe.ibm.com/storage/tivoli-storage-management/maintenance/admincenter/v6r3/. For information about using the performance monitor, see the Tivoli Storage Manager Version 6.3 server documentation.

Configuring client performance monitor options

You enable IBM Spectrum Protect clients to use the performance monitor by specifying parameters in the client options file. You specify these options for each client that you want to monitor.

When you monitor performance on UNIX and Linux computers, set the open file descriptor limit to at least 1024, by using the following command:

ulimit -n 1024

To configure the client performance monitor options, complete the following steps:

- 1. Open the client options file for each client that you are monitoring. Depending on your configuration, the client options are in one of the following files:
 - dsm.opt
 - dsm.sys
- 2. Add the following options to the client options file:

PERFMONTCPSERVERADDRESS

PERFMONTCPPORT

PERFMONCOMMTIMEOUT

PERFMONTCPSERVERADDRESS

The PERFMONTCPSERVERADDRESS option specifies the host name or IP address of the system where the client performance monitor is installed.

Supported clients

This option is platform independent and is supported for all clients.

Options file

Set this option in the client options file (dsm.opt or dsm.sys).

Syntax

►►—PERFMONTCPServeraddress- server—

Parameters

server

The server host name or IP address of the system that has the client performance monitor installed (this is the same server that runs the Administration Center).

Examples

Options file:

PERFMONTCPSERVERADDRESS 131.222.10.5

Command line:

This option cannot be set using the command line.

PERFMONTCPPORT

The port number that the client performance monitor listens on for performance data from the clients.

Supported clients

This option is platform independent and is supported for all clients.

Options file

Set this option in the client options file (dsm.opt or dsm.sys).

Syntax



Parameters

port

The port that is monitored for client performance data. Port 5129 is the default port.

Examples

Options file:

PERFMONTCPPPORT 5000

Command line:

This option cannot be set using the command line.

PERFMONCOMMTIMEOUT

Specifies the maximum time, in seconds, that the dsmTerminate call waits for performance data to arrive after a session is ended.

Supported clients

This option is platform independent and is supported for all clients.

Options file

Set this option in the client options file (dsm.opt or dsm.sys).

Syntax



Parameters

seconds

The time to wait for remaining performance data to arrive, before ending the session.

Examples

Options file:

PERFMONCOMMTIMEOUT 60

Command line:

This option cannot be set using the command line.

Sending objects to the server

Application clients can send data or named objects and their associated data to IBM Spectrum Protect storage by using the API backup and archive functions. The backup and archive components of the system permit use of different management procedures for data that is sent to storage.

The size estimate attribute is an estimate of the total size of the data object to send to the server. If the application does not know the exact object size, set the <code>sizeEstimate</code> to a higher estimate. If the estimate is smaller than the actual size, the IBM Spectrum Protect server uses extra resources to manage extra space allocations.

Tips:

- Be as accurate as is possible when you make this size estimate. The server uses this attribute for efficient space allocation and object placement within its storage resources.
- If the estimate is smaller than the actual size, a server with caching does not allocate extra space and stops the send.

You might encounter problems if the *sizeEstimate* is much too large. The server might not have enough space for the estimated size but does have space for the actual size; or the server might use slower devices.

You can back up or archive objects that are larger than two gigabytes in size. The objects can be either compressed or uncompressed.

To start a send operation, call **dsmSendObj**. If you have more data than you can send at one time, you can make repeated calls to **dsmSendData** to transfer the remainder of the information. Call **dsmEndSendObj** to complete the send operation.

Understanding backup and archive objects

The backup component of the IBM Spectrum Protect system supports several versions of named objects that are stored on the server.

Any object backed up to the server that has the same name as an object that is already stored on the server from that client is subject to version control. Objects are considered to be in active or inactive states on the server. The latest copy of an object on the server that has not been deactivated is in the active state. Any other object with the same name, whether it is an older version or a deactivated copy, is considered inactive. Management class constructs define different management criteria. They are assigned to active and inactive objects on the server.

Table 11 on page 40 lists the copy group fields that apply to active and inactive states:

Table 11. Backup copy group fields

Field	Description
VEREXISTS	The number of inactive versions if active versions exist.
VERDELETED	The number of inactive versions if active versions do not exist.
RETEXTRA	The number of days to keep inactive versions.
RETONLY	The number of days to keep the last inactive versions if active versions do not exist.

If backup versions each have a unique name, such as using a time stamp in the name, then versioning does not happen automatically: every object is active. Active objects never expire, so an application would be responsible for deactivating these with the **dsmDeleteObj** call. In this situation, the application would need the deactivated objects to expire as soon as possible. The user would define a backup copy group with VERDELETED=0 and RETONLY=0.

The archive component of the IBM Spectrum Protect system permits objects to be stored on the server with retention or expiration period controls instead of version control. Each object stored is unique, even though its name might be the same as an object already archived. Archive objects have a description field associated with the metadata that can be used during query to identify a specific object.

Every object on the IBM Spectrum Protect server is assigned a unique object ID. The persistence of the original value is not guaranteed during the life of an object (specifically, after an export or import). Therefore, an application should not query and save the original object ID for use on later restores. Rather, an application should save the object name and insert date. You can use this information during a restore to query objects and verify the insert date. Then, the current object ID can be used to restore the object.

Compression

Configuration options on a given node and the **dsmSendObj** objCompressed option, determine whether IBM Spectrum Protect compresses the object during a send. Also, objects with a sizeEstimate less than DSM_MIN_COMPRESS_SIZE are never compressed.

If the object is compressed already (<code>objCompressed=bTrue</code>), it is not compressed again. If it is not compressed, IBM Spectrum Protect decides whether to compress the object, based on the values of the compression option that is set by the administrator and that is set in the API configuration sources.

The administrator can change compression thresholds on the server by using the register node command (compression=yes, no, or client-determined). If this is client-determined, then the compression behavior is determined by the compression option value in the configuration sources.

Some types of data, such as data that is already compressed, might actually get bigger when processed with the compression algorithm. When this happens, the return code DSM_RC_COMPRESS_GREW is generated. If you realize that this might happen, but you want the send operation to continue anyway, tell the end users to specify the following option in their options file:

COMPRESSAlways Yes

If, during a **dsmSendData** function, with compression enabled, you get DSM_RC_COMPRESS_GREW return code, you might want to start over and send the object again without compression. To enforce this, set the **dsmSendObj** ObjAttr.objCompressed to bTrue.

Information about the actual compression behavior during a <code>dsmSendObj</code> is returned by the <code>dsmEndSendObjEx</code> call. <code>objCompressed</code> specifies if compression was done. <code>totalBytesSent</code> is the number of bytes sent by the application. <code>totalCompressedSize</code> is the number of bytes after compression. The <code>dsmEndSendObjEx</code> call also has a <code>totalLFBytesSent</code> field that contains the total bytes sent over LAN-free.

Attention: If your application plans to use partial object restore or retrieve, you cannot compress the data while sending it. To enforce this, set the **dsmSendObj** ObjAttr.objCompressed to bTrue.

Compression type

The type of compression that the client uses is determined by the combination of compression and client-side data deduplication that is used during backup or archive processing.

The compression algorithm that is used by the client is reported by the API in a new field in the qryRespArchiveData and qryRespBackupData structures:

```
dsChar t compressAlg[20]; /* compression algorithm name */
```

The following types of compression are reported:

- LZ4 A faster and more efficient compression method that the client uses when a client-deduplicated object is sent to an LZ4-compatible container storage pool on the IBM Spectrum Protect server. The server must be at version 7.1.5 or later, and must use container storage pools. Client-side LZ4 compression is used only when client-side data deduplication is enabled.
- **LZW** A traditional type of compression that the client uses in any of the following situations:
 - Client-deduplicated objects are sent to traditional (non-container) storage pools on the server.
 - The client object does not undergo client-side data deduplication.
 - The client object undergoes only traditional server-side data deduplication.

Blank field

The object is not compressed by the client. The object is not compressed because the compression option is set to *no*, or the option is not specified during backup or archive processing. Although the object is not compressed by the client, it might be compressed by the server.

The compression type is not configurable. It is determined by the backup-archive client at the time of backup or archive processing.

Example

The following example shows the Compresssion Type field in the output of the backup and archive queries from the 64-bit sample application **dapismp**:

```
Enter selection ==>1
```

Filespace:\fs1 Highlevel:\hl

```
Lowlevel:\11
              Object Type(D/F/A):f
   Active(A), Inactive(I), Both(B):a
If root, query all owners? (Y/N):
              Object Owner Name:
  point in time date (MMDDYYYY):
   point in time time
                         (hhmm):
    Show detailed output? (Y/N):y
On Restore, Wait for mount?(Y/N):
Are the above responses correct (y/n/q)?
Item 1: \fs1\h1\11
  Object type: File
   Object state: Active
   Insert date: 2016/2/3 10:57:41
   Expiration date: 0/0/0 0:0:0
   Owner:
   Restore order: 0-0-0-0
  Object id: 0-40967
  Copy group: 1
  Media class: Fixed
  Mgmt class: DEFAULT
  Object info is
                       :IBM Spectrum Protect API Verify Data
  Object info length is :73
   Estimated size : 0 4000
  Compression : YES
   Compression Type: LZ4
   Encryption: NO
   Encryption Strength: NONE
  Client Deduplicated : YES
```

Buffer copy elimination

The buffer copy elimination function removes the copy of data buffers between an application and the IBM Spectrum Protect server, which results in better processor utilization. For maximum effect, use this approach in a LAN-free environment.

The buffers for data movement are allocated by IBM Spectrum Protect and a pointer is passed back to the application. The application places the data in the provided buffer, and that buffer is passed through the communication layers to the storage agent by using shared memory. The data is then moved to the tape device, which eliminates copies of data. This function can be used with either backup or archive operations.

Attention: When you use this method, pay extra attention to proper buffer handling and sizes of buffers. The buffers are shared between the components and any memory overwrite that is a result of a programming error results in severe errors.

The overall sequence of calls for backup/archive is as follows: dsmInitEx (UseTsmBuffers = True, numTsmBuffers = [how many IBM Spectrum Protect

```
-allocated buffers the application needs to allocate)
dsmBeginTxn
for each object in the txn
 dsmBindMC
    dsmSendObject
      dsmRequestBuffer
     dsmSendBufferData (sends and release the buffer used)
    dsmEndSendObjEx
```

dsmEndTxn for each buffer still held dsmReleaseBuffer dsmTerminate

The <code>dsmRequestBuffer</code> function can be called multiple times, up to the value that is specified by the numTsmBuffers option. An application can have two threads: a producer thread that fills buffers with data; and a consumer thread that sends those buffers to IBM Spectrum Protect with the <code>dsmSendBufferData</code> call. When a <code>dsmRequestBuffer</code> call is issued and the <code>numTsmBuffers</code> is reached, the <code>dsmRequestBuffer</code> call blocks until a buffer is released. The buffer release can happen by either calling <code>dsmSendBufferData</code>, which sends and releases a buffer or by calling <code>dsmReleaseBuffer</code>. For more information, see <code>callbuff.c</code> in the API sample directory.

If at any point there is a failure in the send, the application must release all the buffers that are held and terminate the session. For example:

```
If failure
for each data buffer held by application
call dsmReleaseBuffer
dsmTerminate
```

If an application calls **dsmTerminate** and a buffer is still held, the API does not exit. The following code is returned: DSM_RC_CANNOT_EXIT_MUST_RELEASE_BUFFER. If the application cannot release the buffer, the application must exit the process to force a cleanup.

Buffer copy elimination and restore and retrieve

The IBM Spectrum Protect server controls the amount of data to be placed in the buffer, based on tape access optimization with restore and retrieve. This method is not as beneficial to the application as the normal method of getting data. During prototyping, check the performance of the buffer copy elimination method and use this method only if you see a worthwhile improvement.

The maximum amount of data in a single buffer that is returned by the IBM Spectrum Protect server is (256K bytes – header overhead). As a consequence, only applications that deal with small buffer writes benefit from this data retrieval mechanism. The application must give special attention to the number of bytes in the buffer, depending on the object size, the network, and other boundary conditions. In some situations, the use of buffer copy elimination can actually perform worse than the normal restore. The API normally caches the data and returns a fixed length to the application. The application can then control the number of data writes back to the disk.

If you use buffer copy elimination, create a data-caching mechanism for buffers that are less than the preferred write buffer size. For example, if an application writes 64K data blocks to disk, the application must take these actions:

- 1. Call dsmGetBufferData.
- 2. Write out blocks of 64K.
- 3. On the final block, copy the remainder to a **tempBuff**, issue another **dsmGetBufferData** call, and fill the **tempBuff** with the rest of the data.
- 4. Continue writing blocks of 64K:

```
dsmGetBufferData #1 get 226K
Block1 64K - write to disk
Block2 64K - write to disk
Block3 64K - write to disk
Block4 34K - copy to tempbuff
Block5 18K - write to tempbuff

dsmGetBufferData #2 get 240K
Block1 30K - copy to tempbuff-write to disk
Block2 64K - write to disk
Block3 64K - write to disk
Block4 64K - write to disk
Block5 18K - write to tempbuff
etc
```

In this example, six disk writes are direct and 1 is cached.

The overall sequence of calls for restore and retrieve is as follows:

dsmInitEx (UseTsmBuffers = True numTsmBuffers = how many buffers the application wants to allocate).

```
dsmBeginGetData
While obj id
  dsmGetObj (no data restored on this call- buffer set to NULL)
While data to read
  dsmGetBufferData (returns the data in the data buffer)
  ...process data...
  dsmReleaseBuffer
dsmEndGetObj
dsmEndGetData
```

For every dsmGetBufferData call, implement a dsmReleaseBuffer call. The dsmGetBufferData and corresponding dsmReleaseBuffer do not need to be consecutive. An application might issue multiple dsmGetBufferData calls first to get several buffers, and then issue the corresponding dsmReleaseBuffer calls later. For sample code that uses this function, see callbuff.c in the API sample directory.

Restriction: Because the API provides the buffer and the goal is to minimize processor utilization, more processing of the data in the buffer is not permitted. The application cannot use encryption and compression with buffer copy elimination because both of these operations require data processing and copies.

Implement both the regular data movement path and the buffer copy elimination to enable the user to switch between both paths, based on their needs. If the user must compress or encrypt data, then use the existing mechanism. If there is a processor constraint, then use the new mechanism. Both of these mechanisms are complementary and do not completely replace each other.

API encryption

Two methods are available to encrypt data: application-managed encryption and IBM Spectrum Protect client encryption.

Select and use only one of these methods to encrypt data. The methods are mutually exclusive and if you encrypt data by using both methods, you will be unable to restore or retrieve some data. For example, assume that an application uses application-managed encryption to encrypt object A, and then uses IBM Spectrum Protect client encryption to encrypt object B. During a restore operation, if the application sets the option to use IBM Spectrum Protect client encryption and it tries to restore both objects, only object B can be restored; object A cannot be restored because it was encrypted by the application, not by the client.

Regardless of the encryption method that is used, the IBM Spectrum Protect must enable password authentication. By default, the server uses SET AUTHENTICATION ON.

The API uses either AES 128-bit or AES 256-bit encryption. AES 256-bit data encryption provides a higher level of data encryption than AES 128-bit data encryption. Files that are backed up by using AES 256-bit encryption cannot be restored with an earlier client. Encryption can be enabled with or without compression. If you use encryption, you cannot use the partial object restore and retrieve and buffer copy elimination functions.

Application-managed encryption

With application-managed encryption, the application provides the key password to the API (using key DSM_ENCRYPT_USER) and it is the application's responsibility to manage the key password.

Attention: If the encryption key is not saved, and you forgot the key, your data is unrecoverable.

The application provides the key password in the **dsmInitEx** call and must provide the proper key password at restore time.

Attention: If the key password is lost, there is no way to restore the data.

The same key password must be used for backup and restore (or archive and retrieve) operations for the same object. This method does not have a dependency on the IBM Spectrum Protect server level. To set up this method, the application needs to follow these steps:

- Set the bEncryptKeyEnabled variable to bTrue in the call to dsmInitEx, and set the encryptionPasswordP variable to point to a string with the encrypt key password.
- 2. Set the include.encrypt for the objects to encrypt. For example, to encrypt all data, set:

```
include.encrypt /.../* (UNIX)
and
include.encrypt *\...\* (Windows)
To encrypt the object /FS1/DB2/FULL, set:
include.encrypt /FS1/DB2/FULL
```

3. Set ENCRYPTKEY=PROMPT SAVE in the option string that is passed to the API in the dsmInitEx call on Windows. This option can also be set in dsm.opt (Windows) or dsm.sys (UNIX or Linux).

By default, the encryptkey option is set to prompt. This setting ensures that the key does not get stored automatically. If encryptkey save is specified, the key is stored by IBM Spectrum Protect on the local machine but then only one key can be valid for all IBM Spectrum Protect operations with the same node name.

After a send of an object, the **dsmEndSendObjEx** specifies whether an object was encrypted and which method was used. Possible values in the *encryptionType* field:

- DSM ENCRYPT NO
- DSM_ENCRYPT_USER
- DSM_ENCRYPT_CLIENTENCRKEY

The following table lists the API encryption types, prerequisites, and the functions that are available.

Table 12. API encryption types, prerequisites, and functions available

Type Prerequisite Fu		Function available	
ENCRYPTIONTYPE	None	Set the ENCRYPTIONTYPE in the option string that is passed to the API in the dsmInitEx call on Windows. ENCRYPTIONTYPE=AES128 by default.	
EncryptKey=save	None	API and backup-archive	
EncryptKey=prompt	None	API and backup-archive	
EncryptKey=generate	None	API and backup-archive	
EnableClientEncryptKey	None	API only	

Note: It is advised that the server has authentication turned 0N. If authentication is turned 0FF, the key is not encrypted, but the data is still encrypted. However, this is not recommended.

Table 13 shows how both Authorized Users and non-Authorized Users can encrypt or decrypt data during a backup or restore operation, depending on the value that is specified for the passwordaccess option. The TSM.PWD file must exist to perform the following authorized-user and non-authorized-user operations. The authorized user creates the TSM.PWD file and sets the encryptkey option to save and the passwordaccess option to generate.

Table 13. Encrypting or decrypting data with application managed key on UNIX or Linux

Operation	passwordaccess option	encryptkey option	Result
Authorized	generate	save	Data encrypted.
user backup	generate	prompt	Data encrypted if encryptionPasswordP contains an encryption password.
	prompt	save	Data encrypted if encryptionPasswordP contains an encryption password.
	prompt	prompt	Data encrypted if encryptionPasswordP contains an encryption password.
Authorized	generate	save	Data encrypted.
user restore	generate	prompt	Data encrypted if encryptionPasswordP contains an encryption password.
	prompt	save	Data encrypted if encryptionPasswordP contains an encryption password.
	prompt	prompt	Data encrypted if encryptionPasswordP contains an encryption password.
Non-	generate	save	Data encrypted.
authorized user backup	generate	prompt	Data encrypted if encryptionPasswordP contains an encryption password.
	prompt	save	Data encrypted if encryptionPasswordP contains an encryption password.
	prompt	prompt	Data encrypted if encryptionPasswordP contains an encryption password.
Non- authorized user restore	generate	save	Data encrypted.
	generate	prompt	Data encrypted if encryptionPasswordP contains an encryption password.
	prompt	save	data encrypted if encryptionPasswordP contains an encryption password.
	prompt	prompt	Data encrypted if encryptionPasswordP contains an encryption password.

IBM Spectrum Protect client encryption

IBM Spectrum Protect client encryption uses the key that is managed by the DSM_ENCRYPT_CLIENTENCRKEY value to protect your data. Client encryption is transparent to the application that is using the API, with the exception that partial object restore operations and retrieve operations are not possible for objects that were encrypted or compressed.

For both IBM Spectrum Protect client encryption and application-managed encryption, the encryption password refers to a string value that is used to generate the actual encryption key. The value for the encryption password option is 1-63 characters in length, but the key that is generated from it is always 8 bytes for 56 DES, 16 bytes for 128 AES, and 32 bytes for 256 AES.

Attention: If the encryption key is not available, data cannot be restored or retrieved. When you use ENABLECLIENTENCRYPTKEY for encryption, the encryption key is stored on the server database. For objects that use this method, the server database must exist and have the proper values for the objects for a proper restore. Ensure that you back up the server database frequently to prevent data loss.

This is the simpler method to implement, where one random encryption key is generated per session and it is stored on the IBM Spectrum Protect server with the object in the server database. During restore, the stored key is used for decryption. Using this method, the management of the key is the responsibility of IBM Spectrum Protect, and the application does not have to deal with the key at all. Because the key is stored in the server database, you must have a valid IBM Spectrum Protect database for a restore operation of an encrypted object. When the key is transmitted between the API and the server, it is also encrypted. The transmission of the key is secure, and when the key is stored in the IBM Spectrum Protect server database it is encrypted. The only time that the key is placed in the clear with the export data stream is when a node's data are exported between servers.

To enable IBM Spectrum Protect client encryption, complete the following steps:

- 1. Specify -ENABLECLIENTENCRYPTKEY=YES in the option string that is passed to the API on the dsmInitEx call or set the option in the system option file dsm.opt (Windows) or dsm.sys (UNIX or Linux).
- 2. Set the include.encrypt for the objects to encrypt. For example, to encrypt all data, set:

```
include.encrypt /.../* (UNIX)
and
include.encrypt *\...\* (Windows)
To encrypt the object /FS1/DB2/FULL, set:
include.encrypt /FS1/DB2/FULL
```

Data deduplication

Data deduplication is a method of reducing storage needs by eliminating redundant data.

Overview

Two types of data deduplication are available on IBM Spectrum Protect: *client-side* data deduplication and *server-side* data deduplication.

Client-side data deduplication is a data deduplication technique that is used on the backup-archive client to remove redundant data during backup and archive processing before the data is transferred to the IBM Spectrum Protect server. Using client-side data deduplication can reduce the amount of data that is sent over a local area network.

Server-side data deduplication is a data deduplication technique that is done by the server. The IBM Spectrum Protect administrator can specify the data deduplication location (client or server) to use with the **DEDUP** parameter on the **REGISTER NODE** or **UPDATE NODE** server command.

Enhancements

With client-side data deduplication, you can:

- Exclude specific files on a client from data deduplication.
- Enable a data deduplication cache that reduces network traffic between the client and the server. The cache contains extents that were sent to the server in previous incremental backup operations. Instead of querying the server for the existence of an extent, the client queries its cache.

Specify a size and location for a client cache. If an inconsistency between the server and the local cache is detected, the local cache is removed and repopulated.

Note: For applications that use the IBM Spectrum Protect API, the data deduplication cache must not be used because of the potential for backup failures caused by the cache being out of sync with the IBM Spectrum Protect server. If multiple, concurrent backup-archive client sessions are configured, there must be a separate cache configured for each session.

• Enable both client-side data deduplication and compression to reduce the amount of data that is stored by the server. Each extent is compressed before it is sent to the server. The trade-off is between storage savings and the processing power that is required to compress client data. In general, if you compress and deduplicate data on the client system, you are using approximately twice as much processing power as data deduplication alone.

The server can work with deduplicated, compressed data. In addition, backup-archive clients earlier than V6.2 can restore deduplicated, compressed data.

Client-side data deduplication uses the following process:

- The client creates extents. *Extents* are parts of files that are compared with other file extents to identify duplicates.
- The client and server work together to identify duplicate extents. The client sends non-duplicate extents to the server.

• Subsequent client data-deduplication operations create new extents. Some or all of those extents might match the extents that were created in previous data-deduplication operations and sent to the server. Matching extents are not sent to the server again.

Benefits

Client-side data deduplication provides several advantages:

- It can reduce the amount of data that is sent over the local area network (LAN).
- The processing power that is required to identify duplicate data is offloaded
 from the server to client nodes. Server-side data deduplication is always enabled
 for deduplication-enabled storage pools. However, files that are in the
 deduplication-enabled storage pools and that were deduplicated by the client,
 do not require additional processing.
- The processing power that is required to remove duplicate data on the server is eliminated, allowing space savings on the server to occur immediately.

Client-side data deduplication has a possible disadvantage. The server does not have whole copies of client files *until* you back up the primary storage pools that contain client extents to a non-deduplicated copy storage pool. (*Extents* are parts of a file that are created during the data-deduplication process.) During storage pool backup to a non-deduplicated storage pool, client extents are reassembled into contiguous files.

By default, primary sequential-access storage pools that are set up for data deduplication must be backed up to non-deduplicated copy storage pools before they can be reclaimed and before duplicate data can be removed. The default ensures that the server has copies of whole files at all times, in either a primary storage pool or a copy storage pool.

Important: For further data reduction, you can enable client-side data deduplication and compression together. Each extent is compressed before it is sent to the server. Compression saves space, but it increases the processing time on the client workstation.

The following options pertain to data deduplication:

- Deduplication
- Dedupcachepath
- Dedupcachesize
- Enablededupcache
- Exclude.dedup
- · Include.dedup

API client-side data deduplication

Client-side data deduplication is used by the API on the backup-archive client, to remove redundant data during backup and archive processing before the data is transferred to the IBM Spectrum Protect server.

Client-side data deduplication is used by the API, to remove redundant data during backup and archive processing before the data is transferred to the IBM Spectrum Protect server. Using client-side data deduplication can reduce the amount of data that is sent over a local area network. Using client-side data deduplication can also reduce the IBM Spectrum Protect server storage space.

When the client is enabled for client-side data deduplication, and you perform a backup or archive operation, the data is sent to the server as extents. The next time a backup or archive operation is performed, the client and server identify which data extents have already been backed up or archived, and send only the unique extents of data to the server.

For client-side data deduplication, the server and API must be at version 6.2 or later.

Before you use client-side data deduplication to back up or archive your files, the system must meet the following requirements:

- The client must have the deduplication option enabled.
- The server must enable the client for client-side data deduplication with the DEDUP=CLIENTORSERVER parameter on either the REGISTER NODE or UPDATE NODE command.
- The storage pool destination for the data must be a data deduplication-enabled storage pool. The data deduplication-enabled storage pool is file device type only.
- Ensure that the files are bound to the correct management class.
- A file can be excluded from client-side data deduplication processing. By default, all files are included.
- Files must be larger than 2 KB.
- The server can limit the maximum transaction size for data deduplication by setting the CLIENTDEDUPTXNLIMIT option on the server. See the server documentation information about this option.

If any of these requirements are not met, data is processed normally, with no client-side data deduplication.

Here are some data deduplication restrictions:

- LAN-free data movement and client-side data deduplication are mutually exclusive. If you enable both LAN-free data movement and client-side data deduplication, LAN-free data movement operations complete and client-side data deduplication is ignored.
- Encryption and client-side data deduplication are mutually exclusive. If you
 enable both encryption and client-side data deduplication, encryption operations
 complete and client-side data deduplication is ignored. Encrypted files, and files
 that are eligible for client-side data deduplication, can be processed in the same
 operation, but are done in separate transactions.

Requirements:

- 1. In any transaction, all files must be either included for data deduplication or excluded. If the transaction has mixed files, the transaction fails, and a return code of DSM_RC_NEEDTO_ENDTXN is returned by the API.
- 2. Use storage device encryption together with client-side data deduplication. Because SSL is used in combination with client-side deduplication, there is no need for client encryption.
- The following functions are not available for client-side data deduplication:
 - IBM Spectrum Protect for Space Management (HSM) client
 - API shared buffer
 - NAS
 - Subfile backup
- Buffer copy elimination cannot be used with data transformations like compression, encryption, and data deduplication.
- If you use client-side deduplication, the API detects and fails (with RC=254) backups of file extents that are marked as expired on the server during sending data to the server. If you want to retry the operation, you need to include that programming in the calling application.
- Simultaneous-write operations on the server takes precedence over client-side data deduplication. If simultaneous-write operations are enabled, client-side data deduplication does not occur.

Restriction: When client side data deduplication is enabled, the API cannot recover from a state where the server has run out of storage on the destination pool, even if there is a next pool defined. A stop reason code of DSM_RS_ABORT_DESTINATION_POOL_CHANGED is returned and the operation fails. There are two ways to recover from this situation:

- 1. Ask the administrator to add more scratch volumes to the original filepool.
- 2. Retry the operation with data deduplication disabled.

For even greater bandwidth savings, you can enable a local cache for data deduplication. The local cache saves queries from going to the IBM Spectrum Protect server. The default value for ENABLEDEDUPCACHE is NO, so that the cache is not out of sync with the server. If the cache is out of sync with the server, the application resends all data. If your application can retry on a failed transaction, and you want to use the local cache, set the ENABLEDEDUPCACHE option to YES in the dsm.opt (Windows) or dsm.sys (UNIX) file.

At the end of a restore, if *all* of the data was restored through the API, and the object was deduplicated by the client, an end-to-end digest is calculated and compared to the value calculated at backup time. If those values do not match, error DSM_RC_DIGEST_VALIDATION_ERROR is returned. If an application receives this error, the data is corrupt. This error can also be a result of a transient error on the network, so try the restore or retrieve again.

Here is an example of the query session command showing data deduplication information:

```
dsmQuerySessInfo Values:
Server Information:
Server name: SERVER1
Server Host: AVI
Server port: 1500
Server date: 2009/10/6 20:48:51
Server type: Windows
Server version: 6.2.0.0
Server Archive Retention Protection: NO Client Information:
```

```
Client node type: API Test1
Client filespace delimiter: :
Client hl & ll delimiter: \
Client compression: Client determined (3u)
Client archive delete: Client can delete archived objects
Client backup delete: Client CANNOT delete backup objects
Maximum objects in multiple object transactions: 4096
Lan free Enabled: NO
Deduplication: Client Or Server
General session info:
Node: AVI
Owner:
API Config file:
```

Here is an example of the query management class command showing data deduplication information:

```
Policy Information:
Domain name: DEDUP
Policyset name: DEDUP
Policy activation date: 0/0/0 0:0:0
Default management class: DEDUP
Backup retention grace period: 30 days
Archive retention grace period: 365 days
Mgmt. Class 1:
Name: DEDUP
Description: dedup - values like standard
Backup CG Name: STANDARD
Frequency: 0
Ver. Data Exists: 2
Ver. Data Deleted: 1
Retain Extra Ver: 30
Retain Only Ver: 60
Copy Destination: AVIFILEPOOL
Lan free Destination: NO
Deduplicate Data: YES
Archive CG Name: STANDARD
Frequency: 10000
Retain versions: 365
Copy Destination: AVIFILEPOOL
Lan free Destination: NO
Retain Init : CREATE
Retain Minimum: 65534
Deduplicate Data: YES
```

Related reference:

Deduplication option

Exclude files from data deduplication

You can choose to exclude backup or archive files from data deduplication.

To exclude files from data deduplication processing, follow these steps:

 Set the exclude.dedup option for the objects to exclude.
 For example, to exclude all dedup data for UNIX systems, set: exclude.dedup /.../*

 To exclude all dedup data for Windows systems, set: exclude.dedup *\...*

Important: If an object is sent to a data deduplication pool, data deduplication occurs on the server, even if the object is excluded from client-side data deduplication.

Include files for data deduplication

You can choose to include backup or archive files for data deduplication.

To refine the list of files to be included, the include.dedup option can be used in combination with the exclude.dedup option.

By default, all eligible objects are included for data deduplication.

```
Here are some UNIX and Linux examples:
    exclude.dedup /FS1/.../*
    include.dedup /FS1/archive/*

Here are some Windows examples:
    exclude.dedup E:\myfiles\...\*
    include.dedup E:\myfiles\archive\*
```

Server-side data deduplication

Server-side data deduplication is data deduplication that is performed by the server.

The IBM Spectrum Protect administrator can specify the data deduplication location (client or server) to use with the **DEDUP** parameter on the **REGISTER NODE** or **UPDATE NODE** server command.

In a data deduplication-enabled storage pool (file pool), only one instance of a data extent is retained. Other instances of the same data extent are replaced with a pointer to the retained instance.

For more information about server-side data deduplication, see the IBM Spectrum Protect server documentation.

Application failover

When the IBM Spectrum Protect server becomes unavailable because of an outage, applications that use the API can automatically fail over to a secondary server for data recovery.

The IBM Spectrum Protect server that the client and API connects to during normal production processes is called the *primary server*. When the primary server is set up for node replication, that server is also known as the *source replication server*. The client node data on the source replication server can be replicated to the *target replication server*. This server is also known as the *secondary server*, and is the server that the client automatically fails over to when the primary server fails.

The client and API must be configured for automated client failover, and must connect to a version 7.1 (or later) server that replicates client node data. The configuration for the API is the same as the configuration for the backup-archive client.

During normal operations, connection information for the secondary server is automatically sent to the client from the primary server during the logon process. The secondary server information is automatically saved to the client options file.

Each time the client application logs on to the IBM Spectrum Protect server, it attempts to contact the primary server. If the primary server is unavailable, the application automatically fails over to the secondary server by using the secondary server information in the client options file. In failover mode, the application can query the secondary server and restore or retrieve replicated data.

You must back up the application at least one time to the primary server. The API can fail over to the secondary server to recover data only if the data from the client node was replicated from the primary server to the secondary server.

Related concepts:

Automated client failover configuration and use

Failover status information

The API provides status information that applications can use to determine the failover status and the status of replicated client data on the secondary server.

The replication status indicates whether the most recent backup was replicated to the secondary server. If the time stamp of the most recent backup operation on the API matches the time stamp of the backup on the secondary server, the replication status is current. If the two time stamps do not match, the replication status is not current and the replicated data might be out-of-date.

The following replication status information is returned on the query filespace response on the dsmGetNextQObj function call in the qryRespFSData structure:

Table 14. Replication status information reported by the API	Table 14.	Replication	status	information	reported b	v the API
--	-----------	-------------	--------	-------------	------------	-----------

Status information	Туре	Definition
Start of last replication	lastRep1StartDate	The last time replication was started.
End of last replication	lastReplCmpltDate	The last time replication was completed, even if there was a failure.
Last backup store date (Server)	lastBackOpDateFromServer	The last store time stamp that was saved on the server.
Last backup store date (Local)	lastBackOpDateFromLocal	The last store time stamp that was saved on the client.

The failover status is reported by the blsFailOverMode field in the dsmInitExOut_t structure.

See Appendix B, "API type definitions source files," on page 153 for the structure and type definitions of the API.

The DSM RC SIGNON FAILOVER MODE return code indicates that the client and API failed over to the secondary server, and is running in failover mode.

Example of signon during a failover

The following sample output is an example of signing on the server during a failover:

Example of query session command

The following sample output is an example of the **query session** command that shows the secondary (replication) server information:

```
query session
dsmQuerySessInfo Values:
  Server Information:
    Server name : TARGET
Server Host : 123.45.6.79
    Server port : 1500
    Server date : 2013/5/21 14:13:32
Server type : Windows
    Server version: 7.1.0.0
    Server Archive Retention Protection: NO
  Replication Server Infomation
    Home Server name : MINE
    Replication Server name : TARGET
       Host : 123.45.6.79
Port : 1501
  Fail over status : Connected to replication server Client Information:
    Client node type
    Client filespace delimiter: /
    Client hl & ll delimiter : /
    Client compression : Client determined (3u)
Client archive delete : Client can delete archived objects
Client backup delete : Client CANNOT delete backup objects
    Maximum objects in multiple object transactions: 4096
    Lan free Enabled : NO
    Deduplication
                                   : Server Only
  General session info:
                     : KHOYT
    Node
    Node :
Access Node :
    Owner
    API Config file:
  Policy Information:
                                     : STANDARD
    Domain name
    Policyset name : STANDARD
Policy activation date : 0/0/0 0:0:0
Default management class : STANDARD
Rackup metantian
    Backup retention grace period : 30 days
    Archive retention grace period: 365 days
```

Example of query filespace command

The following sample output is an example of the **query filespace** command that shows the replication status of a file space on the secondary server:

```
filespace query
Filespace pattern to query:*
Are the above responses correct (y/n/q)?
Filespace Name Type
                                  Occupancy Capacity Start
                                                                             End
/fs
                 API:Sample
                                      100 300 0/0/0 0:0:0 0/0/0 0:0:0
     Start of last Replication : 2013/5/21 21:3:2 End of last Replication : 2013/5/21 21:3:3
                                       Server
     Last backup store date : 2013/5/21 21:18:25

Last archive store date : 0/0/0 0:0:0

Last HSM store date : 0/0/0 0:0:0
                                                                      2013/5/21 21:18:25
                                                                      0/0/0 0:0:0
                                                                      0/0/0 0:0:0
     FSINFO : Sample API FS Info
```

Related reference:

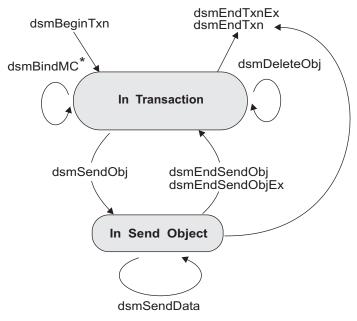
"dsmGetNextQObj" on page 105

Example flow diagrams for backup and archive

The API is designed for straightforward logic flows and clear transitions between the various states of the application client. This clean state transition catches logic flaws and program errors early in the development cycle, greatly enhancing the quality and reliability of the system.

For example, you cannot make a **dsmSendObj** call unless a transaction was started and a **dsmBindMC** call was previously made for the object that you are backing up.

Figure 12 on page 57 displays the state diagram for performing backup or archive operations within a transaction. The arrow pointing from "In Send Object" to <code>dsmEndTxn</code> indicates that a <code>dsmEndTxn</code> call can be started after a call to <code>dsmSendObj</code> or <code>dsmSendData</code>. You might want to do this if an error condition occurred during the send of an object and you want to stop the entire operation. In this case, you must use a vote of DSM_VOTE_ABORT. In normal circumstances, however, call <code>dsmEndSendObj</code> before you end the transaction.



* May be inside or outside of a transaction

Figure 12. State diagram for backup and archive operations

Figure 13 on page 58 displays the flowchart for performing backup or archive operations within a transaction.

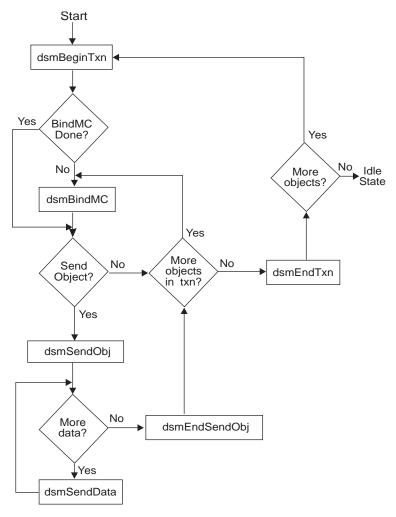


Figure 13. Flowchart for backup and archive operations

The primary feature in these two diagrams is the loop between the following API calls from within a transaction:

- dsmBindMC
- dsmSendObj
- dsmSendData
- dsmEndSendObj

The <code>dsmBindMC</code> call is unique in that you can start it from inside or outside of a transaction boundary. You can also start it from a different transaction, if required. The only requirement for the <code>dsmBindMC</code> call is that it is made prior to backing up or archiving an object. If the object that you are backing up or archiving is not associated with a management class, an error code is returned from <code>dsmSendObj</code>. In this situation, the transaction is ended by calling <code>dsmEndTxn</code> (this error condition is not shown in the flowchart).

The flowchart illustrates how an application would use multiple object transactions. It shows where decision points can be placed to determine if the object that is sent fits within the transaction or whether to start a new transaction.

Code example of API functions that send data to IBM Spectrum Protect storage

This example demonstrates the use of the API functions that send data to IBM Spectrum Protect storage. The **dsmSend0bj** call appears inside a switch statement, so that different parameters can be called depending on whether a backup or archive operation is being performed.

The **dsmSendData** call is called from inside a loop that repeatedly sends data until a flag is set that permits the program execution to exit the loop. The entire send operation is performed from within the transaction.

The third parameter on the **dsmSend0bj** call is a buffer that contains the archive description. Because backup objects do not have a description, this parameter is NULL when backing up an object.

Figure 8 on page 28 displays an example that shows the use of the **dsmBindMC** function call.

```
if ((rc = dsmBeginTxn(dsmHandle)) )
                                        /* API session handle */
   printf("*** dsmBeginTxn failed: ");
  rcApiOut(dsmHandle, rc);
  return;
/* Call dsmBindMC if not done previously */
objAttr.sizeEstimate.lo = 32000;
switch (send_type)
   case (Backup_Send) :
     rc = dsmSendObj(dsmHandle,stBackup,
     NULL,&objName,&objAttr,NULL);
     break;
   case (Archive_Send):
     archData.stVersion = sndArchiveDataVersion;
     archData.descr = desc;
     rc = dsmSendObj(dsmHandle,stArchive,
   &archData,&objName,&objAttr,NULL);
     break;
   default:;
if (rc)
{
  printf("*** dsmSendObj failed: ");
   rcApiOut(dsmHandle, rc);
   return:
done = bFalse;
while (!done)
   dataBlk.stVersion = DataBlkVersion;
   dataBlk.bufferLen = send amt;
   dataBlk.numBytes = 0;
   dataBlk.bufferPtr = bkup buff;
   rc = dsmSendData(dsmHandle,&dataBlk);
   if (rc)
     printf("*** dsmSendData failed: ");
     rcApiOut(dsmHandle, rc);
     done = bTrue;
   /st Adjust the dataBlk buffer for the next piece to send st/
rc = dsmEndSendObj(dsmHandle);
if (rc)
{
   printf("*** dsmEndSendObj failed: ");
  rcApiOut(dsmHandle, rc);
txn_reason = 0;
rc = dsmEndTxn(dsmHandle.
                                  /* API session handle
            DSM_VOTE_COMMIT,
                                 /* Commit transaction
            &txn reason);
                                 /* Reason if txn aborted
if (rc || txn_reason)
   printf("*** dsmEndTxn failed: rc = ");
   rcApiOut(dsmHandle, rc);
  printf(" reason =
```

Figure 14. An example of sending data to a server

File grouping

The IBM Spectrum Protect API has a logical file grouping protocol that relates several individual objects together. You can reference and manage these groups as a logical group on the server. A logical group requires that all group members and the group leader belong to the same node and file space on the server.

Each logical group has a group leader. If the group leader is deleted, the group is deleted. You cannot delete a member that is part of a group. Expiration of all members in a group is dependent on the group leader. For example, if a member is marked for expiration, the member does not expire unless the group leader expires. However, if a member is not marked for expiration, and the group leader is expired, then all members are expired.

File groups contain backup data only, and cannot contain archive data. Archive objects can use the **Archive Description** field to facilitate a type of grouping if required by an application.

The dsmGroupHandler call groups the operations. The dsmGroupHandler function must be called from within a transaction. Most group error conditions are caught on either the dsmEndTxnl or dsmEndTxnEx calls.

The out structure in <code>dsmEndTxnEx</code> includes a new field, <code>groupLeader0bjId</code>. This field contains the object ID of the group leader if a group was opened in that transaction. You can create a group across more than one transaction. A group is not committed, or saved, on the server until a close is performed. The <code>dsmGroupHandler</code> is an interface that can accept five different operations. They include:

- DSM_GROUP_ACTION_OPEN
- DSM_GROUP_ACTION_CLOSE
- DSM_GROUP_ACTION_ADD
- DSM_GROUP_ACTION_ASSIGNTO
- DSM_GROUP_ACTION_REMOVE

Table 15 lists the **dsmGroupHandler** function call actions:

Table 15. dsmGroupHanlder functions

Action	Description
OPEN	The OPEN action creates a group. The next object that is sent becomes the group leader. The group leader cannot have content. All objects after the first object become members that are added to the group. To create a group, open a group and pass in a unique string to identify the group. This unique identifier allows several groups with the same name to be opened. After the group is opened, the next object that is sent is the group leader. All other objects that are sent are group members.
CLOSE	 The CLOSE action commits and saves an open group. To close the group, pass in the object name and the unique string that is used in the open operation. The application must check for open groups and, if necessary, close or delete the groups. A group is not committed or saved until the group is closed. A CLOSE action fails in the following conditions: The group that you are trying to close has the same name as an existing open group. A management class incompatibility exists between the current closed group and the new group to be closed of the same name. In this case, complete the following steps: Query the previous closed group. If the management class of the existing closed group is different from the management class associated with the current open group, issue a dsmUpdateObject with type DSM_BACKUPD_MC. This command updates the existing group to the new management class. Issue the CLOSE action.

Table 15. dsmGroupHanlder functions (continued)

Action	Description		
ADD	The ADD action appends an object to a group. All objects that are sent after the ADD action are assigned to the group.		
ASSIGNTO	The ASSIGNTO action permits the client to assign objects that exist on the server to the declared peer group. This transaction sets up the PEER group relationship. The ASSIGNTO action is similar to the ADD action, with the following exceptions: • The ADD action applies to objects within an in-flight transaction. • The ASSIGNTO action applies to an object that is on the server.		
REMOVE	The REMOVE action removes a member, or a list of members, from a group. A group leader cannot be removed from a group. A group member must be removed before the member can be deleted.		

Use the following query types for group support:

- qtBackupGroups
- qtOpenGroups

The qtBackupGroups queries groups that are closed while qt0penGroups queries groups that are open. The query buffer for the new types has fields for groupLeader0bjId and objType. The query performs differently depending on the values for these two fields. The following table includes some query possibilities:

Table 16. Examples of queries

group Leader Obj Id.hi	group Leader Obj Id. lo	objType	Result
0	0	NULL	Returns a list of all group leaders
grpLdrObjId.hi	grpLdrObjId.lo	0	Returns a list for all group members that are assigned to the specified group leader (grpLdr0bjId).
grpLdrObjId.hi	grpLdrObjId.lo	objType	Returns a list by using BackQryRespEnhanced3, for each group member that is assigned to the specified group leader (grpLdr0bjId), and matching the object type (objType).

The response structure (qryRespBackupData) from dsmGetNextQObj includes two fields for group support:

- isGroupLeader
- isOpenGroup

These fields are Boolean flags. The following example displays the creation of the group, adding members to the group, and closing the group to commit the group on the IBM Spectrum Protect server.

```
dsmBeginTxn
dsmGroupHandler (PEER, OPEN, leader, uniqueId)
dsmBeginSendObj
 dsmEndSendOb.j
dsmEndTxnEx (With objId of leader)
Loop for multiple txns
dsmBeginTxn
 dsmGroupHandler (PEER, ADD, member, groupLeaderObjID)
 Loop for multiple objects
   dsmBeginSendObi
   Loop for data
    dsmSendData
   dsmEndSendObj
dsmEndTxn
dmBeginTxn
dsmGroupHandler(CLOSE)
dsmEndTxn
```

Figure 15. Example of pseudo-code that is used to create a group

For a code example, see the sample group program dsmgrp.c that is included in the API sampsrc directory.

Receiving data from a server

Application clients can receive data or named objects and their associated data from IBM Spectrum Protect storage by using the restore and retrieve functions. The restore function accesses objects that previously were backed up, and the retrieve function accesses objects that previously were archived.

Restriction: The API can only restore or retrieve objects that were backed up or archived using API calls.

Both restore and retrieve functions start with a query operation. The query returns different information depending on whether the data was originally backed up or archived. For instance, a query on backup objects returns information on whether an object is active or inactive, while a query on archive objects returns information such as object descriptions. Both queries return object IDs that are used to uniquely identify the object on the server.

Partial object restore or retrieve

The application client can receive only a portion of the object. This is called a partial object restore or a partial object retrieve.

Attention: Partial restore or retrieve of compressed or encrypted objects produces unpredictable results.

Note: If you code your application to use a partial object restore or retrieve, you cannot compress the data while sending it. To enforce this, set <code>ObjAttr.objCompressed</code> to <code>bTrue</code>.

To perform a partial object restore or retrieve, associate the following two data fields with each object **GetList** entry:

offset The byte offset into the object from which to begin returning data.

length The number of object bytes to return.

Use DSM_MAX_PARTIAL_GET_OBJ to determine the maximum number of objects that can perform a partial object restore or retrieve for a specific **dsmBeginGetData** list.

The following data fields, used on the **dsmBeginGetData** call, determine what portion of the object is restored or retrieved:

- If both the offset and length are zero, the entire object is restored or retrieved from IBM Spectrum Protect storage.
- If the offset is greater than zero, but the length is zero, the object is restored or retrieved from the offset to the end.
- If the length is greater than zero, only the portion of the object from the offset for the specified length is restored or retrieved.

Restoring or retrieving data

After a query is made and a session is established with the IBM Spectrum Protect server, you can run a procedure to restore or retrieve data.

To restore or retrieve data, complete the following steps:

- 1. Query the IBM Spectrum Protect server for either backup or archive data.
- 2. Determine the objects to restore or retrieve from the server.
- 3. Sort the objects on the Restore Order field.
- 4. Send the dsmBeginGetData call with the list of objects that you want to access.
- 5. Send the **dsmGetObj** call to obtain each object from the system. Multiple **dsmGetData** calls might be needed for each object to obtain all associated object data. Send the **dsmEndGetObj** call after all data for an object is obtained.
- 6. Send the **dsmEndGetData** call after all data for all objects is received, or to end the receive operation.

Querying the server

Before you begin any restore or retrieve operation, first query the IBM Spectrum Protect server to determine what objects you can receive from storage.

To send the query, the application must enter the parameter lists and structures for the <code>dsmBeginQuery</code> call. The structure must include the file space that the query examines and pattern-match entries for the high-level and low-level name fields. If the session was initialized with a NULL owner name, you do not need to specify the owner field. However, if the session was initialized with an explicit owner name, only objects that are associated with that owner name are returned.

The point-in-time **BackupQuery** query provides a snapshot of the system at a specific time. By specifying a valid date, you can query all files that are backed up to that time. Even if an object has an active backup from a later date, point-in-time overrides an object state so that the previous inactive copy is returned. For more information, see the following example: pitDate.

A query returns all information that is stored with the object, in addition to the information in the following table.

Table 17. Query to the server return information

Field	Description	
copyId	The copyIdHi and copyIdLo values provide an 8-byte number that uniquely identifies this object for this node in IBM Spectrum Protect storage. Use this ID to request a specific object from storage for restore or retrieve processing.	
restoreOrderExt	The restoreOrderExt value provides a mechanism for receiving objects from IBM Spectrum Protect storage in the most efficient manner possible. Sort the objects to restore on this value to ensu that tapes are mounted only one time and are read from front to back.	

You must keep some or all of the query information for later processing. Keep the copyId and restoreOrderExt fields because they are needed for the actual restore operation. You must also keep any other information needed to open a data file or identify a destination.

Call **dsmEndQuery** to finish the query operation.

Selecting and sorting objects by restore order

After the backup or archive query is performed, the application client must determine which objects, if any, are to be restored or retrieved.

Then you sort the objects in ascending order (low to high). This sorting is very important to the performance of the restore operation. Sorting the objects on the **restoreOrderExt** fields ensures that the data is read from the server in the most efficient order.

All data on disk is restored first, followed by data on media classes that require volume mounts (such as tape). The **restoreOrderExt** field also ensures that data on tape is read in order with processing starting at the front of a tape and progressing towards the end.

Properly sorting on the **restoreOrderExt** field means that duplicate tape mounts and unnecessary tape rewinds do not occur.

A non-zero value in the **restoreOrderExt**.top field correlates to a unique serial access device on the IBM Spectrum Protect server. Since a serial access device can only be used by one session / mount point at a time, the application should ensure that if it uses multiple sessions there are not concurrent restores with the same **restoreOrderExt**.top value. Otherwise the first session are able to access the objects, but other sessions wait until the first session terminates and the device becomes available.

The following example shows how to sort objects by using **Restore Order** fields.

Figure 16. Sorting objects with the restore order fields

```
/* the code for sorting starts from here */
dsmQueryType
               queryType;
qryBackupData
               queryBuffer;
DataB1k
               qDataB1kArea;
qryRespBackupData qbDataArea;
dsInt16 t rc;
dsBool \bar{t} done = bFalse;
int i = 0;
int qry_item;
SortOrder sortorder[100]; /* sorting can be done up to 100 items
                              only right now. Set appropriate
                              array size to fit your needs */
/*------
 NOTE: Make sure that proper initializations have been done to
  queryType,
      queryBuffer, qDataBlkAre, and qbDataArea.
  qDataBlkArea.bufferPtf = (char*) &qbDataArea;
  rc = dsmBeginQuery(dsmHandle, queryType, (void *) &queryBuffer);
  | Make sure to check rc from dsmBeginQuery
  while (!done)
     rc = dsmGetNextQObj(dsmHandle, &gDataBlkArea);
if ((rc == DSM RC MORE DATA)
        (rc == DSM RC FINISHED))
         &&( qDataBlkArea.numBytes))
        /***********************************/
        /* transferring restoreOrderExt and objId */
        /***********************************/
       sortorder[i].restoreOrderExt = qbDataArea.restoreOrderExt;
        sortorder[i].objId = qbDataArea.objId;
     } /* if ((rc == DSM RC MORE DATA) || (rc == DSM RC FINISHED)) */
     else
        done = bTrue;
        /*****************
        /* take appropriate action. */
        /************************/
     i++;
     qry_item++;
  } /* while (!done) */
  rc = dsmEndQuery(dsmHandle);
 /*check rc */
  /* sorting the array using gsort. After the call, */
  /* sortorder will be sorted by restoreOrderExt field */
  qsort(sortorder, qry item, sizeof(SortOrder), SortRestoreOrder);
 NOTE: Make sure to extract sorted object ids and store them in
  any data structure you want.
```

```
int SortRestoreOrder(SortOrder *a, SortOrder *b)
 This function compares restoreOrder fields from two structures.
 if (a > b)
   return(GREATERTHAN);
 | if (a < b)
   return(LESSTHAN);
 | if (a == b)
   return(EQUAL);
int SortRestoreOrder(SortOrder *a, SortOrder *b)
    if (a->restoreOrderExt.top > b->restoreOrderExt.top)
      return(GREATERTHAN);
    else if (a->restoreOrderExt.top < b->restoreOrderExt.top)
      return(LESSTHAN);
    else if (a->restoreOrderExt.hi hi > b->restoreOrderExt.hi hi)
      return(GREATERTHAN);
    else if (a->restoreOrderExt.hi hi < b->restoreOrderExt.hi hi)
       return(LESSTHAN);
    else if (a->restoreOrderExt.hi lo > b->restoreOrderExt.hi lo)
      return(GREATERTHAN);
    else if (a->restoreOrderExt.hi lo < b->restoreOrderExt.hi lo)
       return(LESSTHAN);
     else if (a->restoreOrderExt.lo hi > b->restoreOrderExt.lo hi)
       return(GREATERTHAN);
    else if (a->restoreOrderExt.lo_hi < b->restoreOrderExt.lo hi)
      return(LESSTHAN);
    else if (a->restoreOrderExt.lo lo > b->restoreOrderExt.lo lo)
       return(GREATERTHAN);
    else if (a->restoreOrderExt.lo lo < b->restoreOrderExt.lo lo)
      return(LESSTHAN);
    else
      return(EQUAL);
}
```

Starting the dsmBeginGetData call

After you select and sort the objects to receive, submit them to IBM Spectrum Protect for either a restore or retrieve operation. The **dsmBeginGetData** call begins a restore or retrieve operation. The objects are returned to the application client in the order you requested.

Complete the information for these two parameters in these calls:

mountWait

This parameter tells the server whether the application client waits for offline media to be mounted in order to obtain data for an object, or whether that object should be skipped during processing of the restore or retrieve operation.

dsmGetObjListP

This parameter is a data structure that contains the **objId** field which is a list of all object IDs that are restored or retrieved. Each **objId** is associated with a **partialObjData** structure that describes whether the entire **objId** or only a particular section of the object will be retrieved.

Each **objId** is eight bytes in length, so a single restore or retrieve request can contain thousands of objects. The number of objects to request in a single call is limited to DSM_MAX_GET_OBJ or DSM_MAX_PARTIAL_GET_OBJ.

Receiving each object to restore or retrieve

After the **dsmBeginGetData** call is sent, you can perform a procedure to receive each object that is sent from the server.

The DSM_RC_MORE_DATA return code means that a buffer was returned and that you should call <code>dsmGetData</code> again. Check the <code>DataBlk.numBytes</code> for the actual number of returned bytes.

When you obtain all data for an object, you must send a **dsmEndGetObj** call. If more objects will be received, send **dsmGetObj** again.

If you want to stop the process, for example, to discard any remaining data in the restore stream for all objects that are not yet received, send the **dsmEndGetData** call. This call flushes the data from the server to the client. However, using this method might take time to complete. If you want to end a restore operation, use **dsmTerminate** to close the session.

- 1. Send the **dsmGetObj** call to identify the object that you requested from the data stream and to obtain the first block of data that is associated with the object.
- 2. Send more dsmGetData calls, as necessary to obtain the remaining object data.

Example flow diagrams for restore and retrieve

A state diagram and a flowchart can be used to illustrate how to perform restore or retrieve operations.

The arrow pointing from "In Get Object" to <code>dsmEndGetData</code> indicates that you can send a <code>dsmEndGetData</code> call after a call to <code>dsmGetObj</code> or <code>dsmGetData</code>. You might need to do this if an error condition occurred while getting an object from IBM Spectrum Protect storage and you want to stop the operation. In normal circumstances, however, call <code>dsmEndGetObj</code> first.

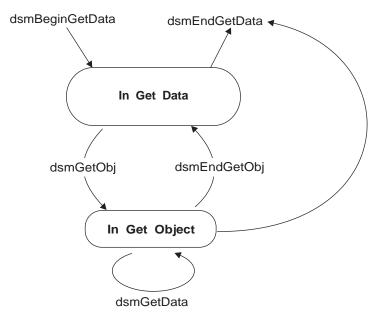


Figure 17. State diagram for restore and retrieve operations

Figure 18 on page 69 displays the flowchart for performing restore or retrieve operations.

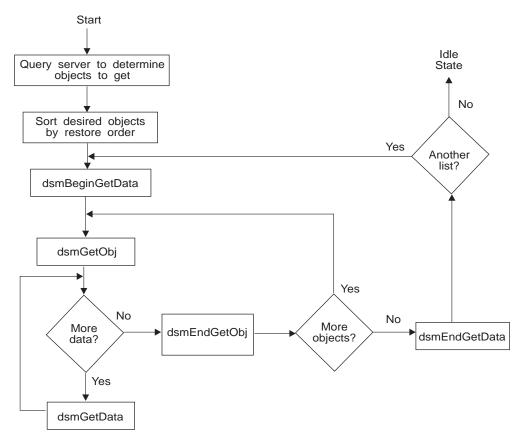


Figure 18. Flowchart for restore and retrieve operations

Code example of receiving data from a server

This example demonstrates using the API functions to retrieve data from IBM Spectrum Protect storage.

The dsmBeginGetData function call appears inside a switch statement, so that different parameters can be called depending on whether a restore or retrieve operation is being performed. The dsmGetData function call is called from inside a loop that repeatedly gets data from the server until a flag is set that permits the program execution to exit the loop.

Figure 19. An example of receiving data from a server

```
/* Call dsmBeginQuery and create a linked list of objects to restore. */
/* Process this list to create the proper list for the GetData calls. */
/* Set up the getList structure to point to this list.
                                                                      */
/* This example is set up to perform a partial object retrieve. To
                                                                      */
/* retrieve only complete objects, set up:
                                                                      */
/*
         getList.stVersion = dsmGetListVersion;
                                                                      */
/*
        getList.partialObjData = NULL;
                                                                      */
dsmGetList getList;
getList.stVersion = dsmGetListPORVersion; /* structure version
getList.numObjId = items;
                                         /* number of items in list
getList.objId
                  = (ObjID *)rest ibuff;
                                    /* list of object IDs to restore
getList.partialObjData = (PartialObjData *) part_ibuff;
                                      /* list of partial object data */
switch(get type)
```

```
case (Restore Get):
     rc = dsmBeginGetData(dsmHandle, bFalse, gtBackup, &getList);
   case (Retrieve Get):
     rc = dsmBeginGetData(dsmHandle,bFalse,gtArchive,&getList);
   default:;
if (rc)
  printf("*** dsmBeginGetData failed: ");
  rcApiOut(dsmHandle, rc);
  return rc;
/* Get each object from the list and verify whether it is on the */
/* server. If so, initialize structures with object attributes for */
/* data validation checks. When done, call dsmGetObj.
rc = dsmGetObj(dsmHandle,objId,&dataBlk);
done = bFalse;
while(!done)
  if ( (rc == DSM RC MORE DATA)
       || (rc == DSM_RC_FINISHED))
     if (rc == DSM RC MORE DATA)
         dataBlk.numBytes = 0;
         rc = dsmGetData(dsmHandle,&dataBlk);
         done = bTrue;
   }
  else
     printf("*** dsmGetObj or dsmGetData failed: ");
     rcApiOut(dsmHandle, rc);
     done = bTrue;
} /* while */
rc = dsmEndGetObj(dsmHandle);
/* check rc from dsmEndGetObj */
/* check rc from dsmEndGetData */
rc = dsmEndGetData(dsmHandle);
return 0;
```

Updating and deleting objects on the server

Your API applications can use thedsmUpdateObj or dsmUpdateObjEx function call to update objects that were archived or backed up. Use either call in the session state only, updating one object at a time. Use dsmUpdateObjEx to update any of several archive objects containing the same name.

To select an archive object, set the **dsmSendType** function call to **stArchive**.

- With **dsmUpdateObj**, only the latest archive object with the assigned name is updated.
- With **dsmUpdateObjEx**, any archived object can be updated by specifying the proper object ID.

For an archived object, the application can update the following fields:

- Description
- Object information
- Owner

To select a backup object, set **dsmSendType** to **stBackup**. For backed-up objects, only the active copy is updated.

For a backed-up object, the application can update the following fields:

- Management class
- · Object information
- Owner

Deleting objects from the server

API applications can make calls to either delete objects that were archived or turn off objects that were backed up. Deleting archived objects is dependent on the node authorization that was given when the administrator registered the node. Administrators can specify that nodes can delete archived objects.

Use the <code>dsmDeleteObj</code> function call to delete archived objects and turn off backup objects. Using this <code>delType</code> removes the backup object from the server. This is based on <code>objID</code>, deletes an object from the server database. Only an owner of an object can delete it. You can delete any version (active or inactive) of an object. The server reconciles the versions. If you delete an active version of an object, the first inactive version becomes active. If you delete an inactive version of an object, all older versions advance. The node must be registered with <code>backDel</code> permission.

An archived object is marked for deletion in storage when the system performs its next object expiration cycle. Once you delete an archived object from the server, you cannot retrieve it.

When you inactivate a backup object at the server, the object moves from an active state to an inactive state. These states have different retention policies associated with them that are based on the management class that is assigned.

Similar to the **dsmSendObj** call, a call to **dsmDeleteObj** is sent within the boundary of a transaction. The state diagram in Figure 12 on page 57 displays how a call to **dsmDeleteObj** is preceded by a call to **dsmBeginTxn** and followed by a call to **dsmEndTxn**.

Logging events

An API application can log event messages to central locations. The application can direct logging to the IBM Spectrum Protect server, the local machine, or both. The **dsmLogEventEx** function call is performed in a session. To view messages logged on the server, use the query **actlog** command through the administrative client.

Use the IBM Spectrum Protect client option, errorlogretention, to prune the client error log file if the application writes numerous client messages to the client log dsmLogType, either logLocal or logBoth.

For more information about IBM Spectrum Protect logs, see the IBM Spectrum Protect server documentation.

State diagram summary for the IBM Spectrum Protect API

Once you review all the considerations for creating your own application with the IBM Spectrum Protect API, review this state diagram summary of an entire application.

Figure 20 on page 73 contains the state diagram for the API. It contains all previously displayed state diagrams in addition to several other calls previously not displayed.

The points in this diagram include:

- Call dsmQueryApiVersionEx at any time. It has no state associated with it. See Figure 1 on page 13 for an example.
- Call dsmQueryCliOptions before a dsmInitEx call only.
- Use dsmRegisterFS, dsmUpdateFS, and dsmDeleteFS to manage file spaces. These calls are made from within an idle session state. Use the dsmBeginQuery call to query file spaces. For more information about file space calls, see "Managing file spaces" on page 24.
- Send the dsmBindMC call from within an idle session state or from within a send object transaction state. See the example in Figure 8 on page 28.
- Send the dsmChangePW call from within an idle session state.

Note: If the **dsmInitEx** call returns with a password-expired return code, the dsmChangePW call must be made before you start a valid session. See Figure 4 on page 19 for an example that uses dsmChangePW.

• If a call returns with an error, the state remains as it was. For example, if dsmGetObj returns with an error, the state remains In Get Data, and a call to dsmEndGetObj is a call sequence error.

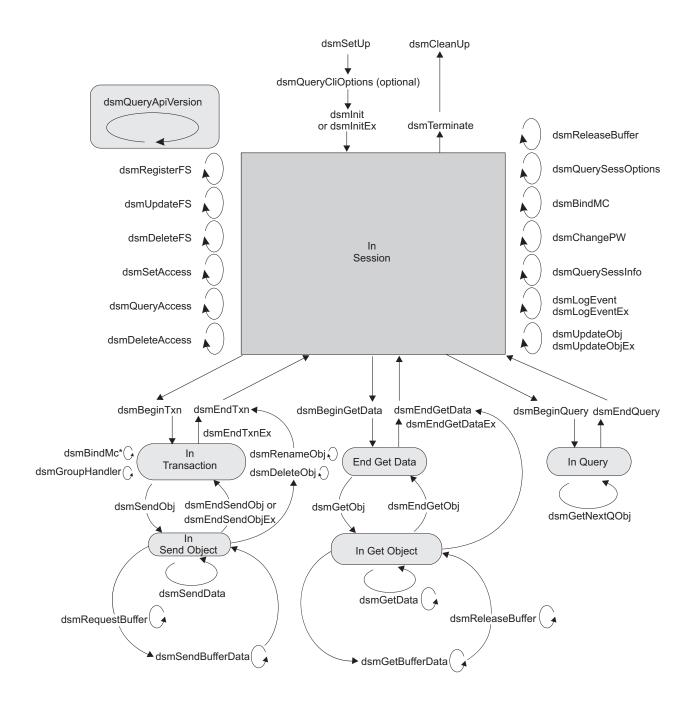


Figure 20. Summary state diagram for the API

^{*} Can be inside or outside of a transaction

Chapter 4. Understanding interoperability

The API has two types of interoperability: between the backup-archive client and API applications and between different operating systems.

Backup-archive client interoperability

The backup-archive command line can access API objects to provide limited interoperability. API objects can only be viewed and accessed from the backup-archive command line client and cannot be viewed or accessed from any of the graphical interfaces. The backup-archive command-line client can only restore content of the file and nothing else, so you should only use it for a salvage type of operation.

The following command-line actions are provided:

- Delete archive
- Delete filespace
- Query
- Restore
- Retrieve
- Set access

The path information is actual directories for backup-archive client objects. In contrast, the API object path information might not have any relationship to existing directories: the path might be completely contrived. Interoperability does not change this aspect of these object types. To use this feature successfully, follow the restrictions and conventions.

Notes:

- 1. There is no interoperability between the backup-archive client and API objects stored on a retention protection server.
- 2. You cannot use the backup-archive client GUIs to access files that were stored using the API client. You can only use the command line to access these files.

Naming your API objects

Establish a consistent naming convention for API object names. The naming convention must cater for the file space name, the high-level qualifier, and the low-level qualifier. The file space name and high-level qualifiers can refer to actual directory names. Each object name can consist of more than one directory name that applies to the low-level qualifier.

For convenience, use the name of the object that is not prefixed with directory information as the low-level qualifier. For more information, see "Object names and IDs" on page 21.

File space names must be fully qualified when they are referred to from either the API or the backup-archive command line. For example, on a UNIX or Linux operating system, you register the following file spaces:

- /a
- /a/b

When you refer to /a, objects that are related only to file space /a are displayed. To view objects that are related to /a/b, you must specify /a/b as the file space name.

After you register both file spaces, if you back up object b into file space /a, then a query for /a/b continues to display objects that are related only to file space /a/b.

The exception to this restriction occurs in file space references when you attempt to query or delete file spaces with the API. In both cases, the file space names do not have to be fully qualified if you use a wildcard character. For example, /a* refers to both /a and /a/b.

Tip: If interoperability is important for you, then avoid file space names that overlap.

On Windows systems, enclose file space names in braces { } for API objects when you access the objects from the backup-archive command line interface. Windows operating systems automatically place file space names in uppercase letters when you register or refer the names. However, this automatic function does not occur for the remainder of the object name specification. If you want full interoperability, place the high-level qualifier and the low-level qualifier in uppercase letters in the application when you back up API objects. If your application does not uppercase high-level qualifiers (directory names) and low-level qualifiers (file names) before it sends objects to the server, you will be unable to access the objects directly by name through the backup-archive client.

For example, if an object is stored on the server as {"FileSpacename"}\TEST\MYDIRNAME\file.txt, you cannot directly restore or query the file.txt object because your application did not uppercase the file name before the file was copied to the server. The only way to manipulate these objects is to use wildcard characters. For example, to query \TEST\MYDIRNAME\file.txt, a backup-archive client user must use wildcard characters for all parts of the object name that were not uppercased before they were sent to the server. The following command must be used to query this file.txt file:

dsmc query backup {"FileSpaceName"}\TEST\MYDIRNAME*

If any other of the other qualifiers are also saved in lowercase text, those qualifiers must also be queried by using wildcards. For example, to query an object that is stored as {"FileSpaceName"}\TEST\mydirname\file.txt, use the following command:

dsmc query backup {"FileSpaceName"}\TEST**

The examples that follow demonstrate these concepts. In both Windows and UNIX or Linux environments, you do not have to specify either the complete high-level or low-level qualifier. However, if you do not specify the complete qualifier, then you must use the wildcard character.

Platform	Example
Windows	To query all backed-up files in file space MYFS, enter the following string: dsmc q ba "{MYFS}**"
	You must use at least one asterisk (*) for each of the high-level and low-level qualifiers.

Platform	Example
UNIX or Linux	To query all backed-up files in file space /A, enter the following string: dsmc q ba "/A/*/*"
	You must use at least one asterisk (*) for each of the high-level and low-level qualifiers.

Backup-archive client commands you can use with the API

You can use a subset of backup-archive client commands within an application. For example, you can view and manage objects that other users own either on the same node or on a different node.

To view and manage objects that other users own either on the same node or on a different node, perform these steps:

- 1. Give access with the **set access** command.
- 2. Specify the owner and the node. Use the *fromowner* and *fromnode* options from the backup-archive command line to specify the owner and the node. For example:

dsmc q ba "/A/*/*" -fromowner=other_owner -fromnode=other_node

Table 18 describes the commands that you can use with API objects.

Table 18. Backup-archive client commands you can use with API objects

Command	Description	
Delete Archive	Archived files that the current user owns can be deleted. The set access command settings have no effect on this command.	
Delete Filespace	The delete filespace command affects API objects.	
Query	From the backup-archive command line, you can query backed up and archived API objects and objects that other users own, or that exist on other nodes. See "Naming your API objects" on page 75 for information about querying API objects.	
	Use the existing —fromowner option to query objects that a different user owns for which the set access permission has been given. Use the existing —fromnode option to query objects that exist on another node for which the set access permission has been given. For more information, see "dsmInitEx" on page 113.	
Restore	Note: Use these commands only for exception situations. API objects that	
Retrieve	are encrypted using the application managed key can be restored or retrieved if the encryption key is known or saved in the password file or registry. API objects encrypted by using transparent encryption cannot be restored or retrieved by using the backup-archive client.	
	These commands return data as bit files that are created by using default file attributes. You can restore or retrieve API objects that other users own, or that are from a different node. The set access command determines which objects qualify.	
Set Access	The set access command permits users to manage API objects that another user owns, or that are from another node.	

Operating system interoperability

The IBM Spectrum Protect API supports cross-platform interoperability. Applications on a UNIX or Linux system can operate on file spaces and objects that are backed up from a Windows system. Similarly, a Windows system can operate on file spaces and objects that are backed up from a UNIX or Linux system.

By default, the names of objects from one UNIX system are compatible with the names of objects from other UNIX systems. By default, names of objects from Windows systems are not compatible with names of objects from UNIX systems. Several parameters control the naming of objects in IBM Spectrum Protect file spaces. If you set up an application appropriately, the names of objects can be used by applications that run on both Windows systems and UNIX systems. Use the same parameters to back up and restore objects.

Restriction: A Windows application that uses Unicode creates a file space that is not compatible with applications that run on UNIX systems.

To achieve interoperability, complete the following setup tasks:

- 1. Establish a consistent naming convention. Select a character for the dir delimiter, such as forward slash (/) or backslash (\). Place the directory delimiter character in front of the file space name, the high-level qualifier, and the low-level qualifier.
- 2. When you call dsmInitEx, set the value of the dirDelimiter field to the directory delimiter character that you selected and set bCrossPlatform to bTrue.
- 3. Set the **useUnicode** flag to **bFalse** when you use the IBM Spectrum Protect interface. Unicode file names are not compatible with non-Unicode file names.

Backing up multiple nodes with client node proxy support

Backups of multiple nodes which share storage can be consolidated to a common target node name on the IBM Spectrum Protect server. This method is useful when the system that runs the backup can change over time, such as with a cluster. You can also use the asnodename option to restore data from a different system other than the one which ran the backup.

Use the asnodename option on the **dsmInitEx** option string to back up, archive, restore, and retrieve, query, or delete data under the target node name on the IBM Spectrum Protect server. You can also specify the asnodename option in the dsm.opt or dsm.sys file.

Restriction: Do not use target nodes as traditional nodes, especially if you encrypt your files before you back up to the server.

To enable this option, complete the following steps:

- 1. Install the API client on all nodes in a shared data environment.
- 2. If not already registered, register each node with the IBM Spectrum Protect server. Register the common "target" node name to be shared by each of the agent nodes that are used in your shared data environment.
- 3. Register each of the agent nodes in the shared data environment with the server. The agent node name is used for authentication. Data is not stored by using the agent node name when the asnodename option is used.

- 4. Ask your administrator to grant proxy authority to all nodes in the shared environment to access the target node name on the IBM Spectrum Protect server, by using the **grant proxynode** command.
- 5. Use the **query proxynode** administrative client command to display the client nodes that have the authority to perform client operations on behalf of another node. This authority is granted by the **grant proxynode** command. Or use the **dsmQuery** command with the query type **qtProxyNodeAuth** to see the nodes to which this node can proxy.
- 6. If the application is using user encryption of data, not TSMENCRKEY, ensure that all nodes use the same encryption key. You must use the same encryption key for all files that are backed up in the shared node environment.

Related tasks:

- Backing up data with client-node proxy support (UNIX and Linux systems)
- Backing up data with client-node proxy support (Windows systems)

Chapter 5. Using the API with Unicode

The IBM Spectrum Protect API supports Unicode UCS2, a fixed length, double-byte code page that has code points for all known code pages, such as Japanese, Chinese, or German. It supports as many as 65,535 unique code points.

Restriction: This feature is only available on Windows.

With Unicode, your application can back up and restore file names in any character set from the same machine. For example, on an English machine, you can back up and restore file names in any other language code page.

When to use Unicode

You can simplify your application that supports multiple languages by writing a Unicode application and by taking advantage of the IBM Spectrum Protect Unicode interface.

Use the IBM Spectrum Protect Unicode interface if any of the following conditions are true:

- If your application is already compiled for Unicode and it was converting to a multibyte character set (mbcs) before calling the IBM Spectrum Protect API.
- If you are writing a new application and want to enable your application to support Unicode.
- If your application uses a string passed to it from an operating system or other application that uses Unicode.

If you do not need Unicode, it is not necessary to compile your application again.

The API continues to support the dsm interface. The API SDK contains callmtu1.c and callmtu2.c sample programs that demonstrate how to use the Unicode API. Use **makemtu** to compile these programs.

Setting up Unicode

To set up and use Unicode you must perform a particular procedure so the API registers a Unicode file space on the server and all file names in that file space become Unicode strings.

Restriction: You cannot store Unicode and non-Unicode file names in the same file space.

- 1. Compile the code with the -DUNICODE flag.
- 2. All strings in your application must be wchar strings.
- 3. Follow the structures in the tsmapitd.h file, and the function definitions in the tsmapifp.h file for calls to the API.
- 4. Set the *useUnicode* flag to *bTrue* on the **tsmInitEx** function call. Any new file space is registered as a Unicode file space.

When you send data to previously registered, non-Unicode file spaces, the API continues to send file names as non-Unicode. Rename the old file spaces on the server to fsname_old and start a new Unicode file space for new data. The API

restores non-Unicode data from the old file spaces. Use the bIsUnicode field in the tsmQryRespFSData structure that is returned on a query file space to determine whether or not a file space is Unicode.

Each dsmXXX function call has a matching tsmXXX function call. The difference between the two are the structures that are used. All tsmXXX function call structures have dsChar_t types for string values when they are compiled with the UNICODE flag. The dsChar_r maps to wchar. There is no other difference between these interfaces.

Restriction: Use either one interface or the other. Do not mix the **dsmXXX** function call and tsmXXX function call interfaces. Ensure that you use the IBM Spectrum Protect structures and IBM Spectrum Protect version definitions.

Some constants continue to be defined in the dsmapitd.h file, so you need both the dsmapitd.h and the tsmapitd.h files when you compile.

You can use the IBM Spectrum Protect interface on other operating systems, such as UNIX or Linux, but on these operating systems, the dsChar_t type maps to char because Unicode is supported on only Windows operating systems. You can write only one variation of the application and compile on more than one operating system using the IBM Spectrum Protect interface. If you are writing a new application, use the IBM Spectrum Protect interface.

If you are upgrading an existing application:

- 1. Convert the dsmXXX function call structures and calls to the IBM Spectrum Protect interface.
- 2. Migrate existing file spaces.
- 3. Back up new file spaces with the *useUnicode* flag set to *true*.

Note: After you use a Unicode-enabled client to access a node, you cannot connect to the same node name with an older version of the API or with an API from another operating system. If your application uses cross-platform capability, do not use the Unicode flag. There is no cross-platform support between Unicode and non-Unicode operating systems.

When you enable the useUnicode flag, all string structures are treated as Unicode strings. On the server, only the following fields are true Unicode:

- File space name
- · High level
- Low level
- · Archive description

All remaining fields convert to mbcs in the local code page before they are sent to the server. Fields, such as nodename, are wchar strings. They must be valid in the current locale. For example, on a Japanese machine, you can back up files with Chinese names, but the node name must be a valid string in Japanese. The option file remains in the current code page. If you need to create a Unicode include-exclude list, use the inclexcl option with a file name and create a Unicode file with Unicode patterns in it.

Related reference:

inclexcl option

Chapter 6. API function calls

Table 19 provides an alphabetical list of the API function calls, a brief description and the location of more detailed information about the function call, which includes:

Element	Description	
Purpose	Describes the function call.	
Syntax	Contains the actual C code for the function call. This code is copied from the UNIX or Linux version of the dsmapifp.h header file. See Appendix C, "API function definitions source file," on page 195.	
	This file differs slightly on other operating systems. Application programmers for other operating systems should check their version of the header file, dsmapifp.h, for the exact syntax of the API definitions.	
Parameters	Describes each parameter in the function call, identifying it as either input (I) or output (O), depending on how it is used. Some parameters are designated as both input and output (I/O). The data types that are referenced in this section are defined in the dsmapitd.h header file. See Appendix B, "API type definitions source files," on page 153.	
Return codes	Contains a list of the return codes that are specific to the function call. General system errors, such as communication errors, server problems, or user errors that might appear on any call are not listed. The return codes are defined in the dsmrc.h header file. See Appendix A, "API return codes source file: dsmrc.h," on page 143.	

Table 19. API function calls

Function call and location	Description
"dsmBeginGetData" on page 85	Starts a restore or retrieve operation on a list of objects in storage.
"dsmBeginQuery" on page 87	Starts a query request to IBM Spectrum Protect for information.
"dsmBeginTxn" on page 91	Starts one or more transactions that begins a complete action. Either all of the actions succeed, or none succeed.
"dsmBindMC" on page 92	Associates, or binds, a management class to the object that is passed.
"dsmChangePW" on page 93	Changes an IBM Spectrum Protect password.
"dsmCleanUp" on page 94	This call is used if dsmSetUp was called.
"dsmDeleteAccess" on page 95	Deletes current authorization rules for backup versions or archived copies of your objects.
"dsmDeleteFS" on page 95	Deletes a file space from storage.
"dsmDeleteObj" on page 96	Turns off backup objects, or deletes archive objects in storage.
"dsmEndGetData" on page 97	Ends a dsmBeginGetData session that gets objects from storage.
"dsmEndGetDataEx" on page 98	Provides the total of LAN-free bytes that were sent.
"dsmEndGetObj" on page 98	Ends a dsmGetObj session that obtains data for a specified object.

Table 19. API function calls (continued)

Function call and location	Description
"dsmEndQuery" on page 99	Signifies the end of a dsmBeginQuery action.
"dsmEndSendObj" on page 99	Indicates the end of data that is sent to storage.
"dsmEndSendObjEx" on page 100	Provides compression information and the number of bytes that were sent.
"dsmEndTxn" on page 100	Ends an IBM Spectrum Protect transaction.
"dsmEndTxnEx" on page 102	Provides group leader object ID information to use with the ${\tt dsmGroupHandlerfunction}$ call.
"dsmGetData" on page 103	Obtains a byte stream of data from IBM Spectrum Protect and place it in the caller's buffer.
"dsmGetBufferData" on page 104	Gets an IBM Spectrum Protect-allocated buffer of data from the IBM Spectrum Protect server.
"dsmGetNextQObj" on page 105	Gets the next query response from a previous dsmBeginQuery call and places it in the caller's buffer.
"dsmGetObj" on page 108	Obtains the requested object data from the data stream and places it in the caller's buffer.
"dsmGroupHandler" on page 109	Performs an action on a logical file group depending on the input that is given.
"dsmInit" on page 110	Starts an API session and connects the client to storage.
"dsmInitEx" on page 113	Starts an API session using the additional parameters that permit extended verification.
"dsmLogEvent" on page 117	Logs a user message to the server log file, to the local error log, or to both.
"dsmLogEventEx" on page 118	Logs a user message to the server log file, to the local error log, or to both.
"dsmQueryAccess" on page 119	Queries the server for all access authorization rules for either backup versions or archived copies of your objects.
"dsmQueryApiVersion" on page 120	Performs a query request for the API library version that the application client accesses.
"dsmQueryApiVersionEx" on page 120	Performs a query request for the API library version that the application client accesses.
"dsmQueryCliOptions" on page 121	Queries important option values in the user's option files.
"dsmQuerySessInfo" on page 122	Starts a query request to IBM Spectrum Protect for information that is related to the operation of the specified session in dsmHandle.
"dsmQuerySessOptions" on page 123	Queries important option values that are valid in the specified session in dsmHandle .
"dsmRCMsg" on page 124	Obtains the message text that is associated with an API return code.
"dsmRegisterFS" on page 125	Registers a new file space with the server.
"dsmReleaseBuffer" on page 126	Returns an IBM Spectrum Protect-allocated buffer.
"dsmRenameObj" on page 126	Renames the high-level or low-level object name.
"dsmRequestBuffer" on page 128	Obtains an IBM Spectrum Protect-allocated buffer for buffer copy elimination.

Table 19. API function calls (continued)

Function call and location	Description
"dsmRetentionEvent" on page 129	Sends a list of object IDs to the server with a retention event operation to be performed on these objects.
"dsmSendBufferData" on page 130	Sends data from an IBM Spectrum Protect-allocated buffer.
"dsmSendData" on page 131	Sends a byte stream of data to IBM Spectrum Protect via a buffer.
"dsmSendObj" on page 132	Starts a request to send a single object to storage.
"dsmSetAccess" on page 135	Gives other users, or nodes, access to backup versions or archived copies of your objects, access to all your objects, or access to a selective set.
"dsmSetUp" on page 136	Overwrites environment variable values.
"dsmTerminate" on page 138	Ends a session with the server and cleans up the IBM Spectrum Protect environment.
"dsmUpdateFS" on page 138	Updates a file space in storage.
"dsmUpdateObj" on page 139	Updates the objInfo information that is associated with an active backup object already on the server, or it updates archived objects.
"dsmUpdateObjEx" on page 140	Updates the objInfo information that is associated with a specific archive object even when there are multiple objects with same name, or it updates active backup objects.
Related reference:	
API return codes	

dsmBeginGetData

The **dsmBeginGetData** function call starts a restore or retrieve operation on a list of objects in storage. This list of objects is contained in the dsmGetList structure. The application creates this list with values from the query that preceded a call to dsmBeginGetData.

The caller first must use the restore order fields that are obtained from the object query to sort the list that is contained in this call. This ensures that the objects are restored from storage in the most efficient way possible without rewinding or remounting data tapes.

When getting whole objects, the maximum dsmGetList.numObjID is DSM_MAX_GET_OBJ. When getting partial objects, the maximum is DSM_MAX_PARTIAL_GET_OBJ.

Follow the call to dsmBeginGetData with one or more calls to dsmGetObj to obtain each object within the list. After each object is obtained, or additional data for the object is not needed, the **dsmEndGetObj** call is sent.

When all objects are obtained, or the dsmEndGetObj is canceled, the dsmEndGetData call is sent. You then can start the cycle again.

Syntax

```
dsInt16_t dsmBeginGetData (dsUint32_t dsmHandle,
  dsBool_t mountWait,
  dsmGetType getType,
  dsmGetList *dsmGetObjListP);
```

Parameters

dsUint32 t dsmHandle (I)

The handle that associates this call with a previous **dsmInitEx** call.

dsBool_t mountWait (I)

A Boolean true or false value indicates whether or not the application client waits for offline media to be mounted if the data that is needed is currently offline. If mountWait is true, the application waits for the server to mount the required media. The application waits until the media is mounted or the request is canceled.

dsmGetType getType (I)

An enumerated type consisting of **gtBackup** and **gtArchive** that indicates what type of object to get.

dsmGetList *dsmGetObjListP (I)

The structure that contains information about the objects or partial objects to restore or retrieve. The structure points to a list of object IDs and, in the case of a partial object restore or retrieve, a list of associated offsets and lengths. If your application uses the partial object restore or retrieve function, set the **dsmGetList.stVersion** field to **dsmGetListPORVersion**. In a partial object restore or retrieve, you cannot compress data while sending it. To enforce this, set **ObjAttr.objCompressed** to *bTrue*.

See Figure 19 on page 69 and Appendix B, "API type definitions source files," on page 153 for more information on this structure.

See "Partial object restore or retrieve" on page 63 for more information on partial object restore or retrieve.

Return codes

The return code numbers are provided in parentheses ().

Table 20. Return codes for dsmBeginGetData

Return code	Explanation
DSM_RC_ABORT_INVALID_OFFSET (33)	The offset that was specified during a partial object retrieve is greater than the length of the object.
DSM_RC_ABORT_INVALID_LENGTH (34)	The length that was specified during a partial object retrieve is greater than the length of the object, or the offset in addition to the length extends past the end of the object.
DSM_RC_NO_MEMORY (102)	There is no RAM remaining to complete the request.
DSM_RC_NUMOBJ_EXCEED (2029)	The dsmGetList.numObjId is greater than DSM_MAX_GET_OBJ.
DSM_RC_OBJID_NOTFOUND (2063)	The object ID was not found. The object was not restored.
DSM_RC_WRONG_VERSION_PARM (2065)	The API version of the application client is different from the IBM Spectrum Protect library version.

dsmBeginQuery

The **dsmBeginQuery** function call starts a query request to the server for information about data, file spaces, and management classes.

Specifically, dsmBeginQuery can query:

- Archived data
- Backed-up data
- Active backed-up data
- File spaces
- Management classes

The query data that is returned from the call is obtained by one or more calls to <code>dsmGetNextQObj</code>. When the query is complete, the <code>dsmEndQuery</code> call is sent.

Syntax

```
dsInt16_t dsmBeginQuery (dsUint32_t
  dsmQueryType queryType,
  dsmQueryBuff *queryBuffer);
```

Parameters

dsUint32 t dsmHandle (I)

The handle that associates this call with a previous **dsmInitEx** call.

dsmQueryType queryType (I)

Identifies the type of query to run. Assign one of the following options:

gtArchive

Queries archived objects.

qtBackup

Queries backed-up objects.

qtBackupActive

Queries active, backed-up objects only for the entire file space name that you pass. This query is called a "fast path" and is an efficient way to query active objects from storage.

Prerequisite: You must be logged on as a root user on a UNIX or Linux operating system.

qtFilespace

Queries registered file spaces.

qtMC

Queries defined management classes.

qtBackupGroups

Queries groups that are closed.

qt0penGroups

Queries groups that are open.

qtProxyNodeAuth

Queries nodes to which this node can proxy.

qtProxyNodePeer

Queries peer nodes with the same target.

dsmQueryBuff *queryBuffer (I)

Identifies a pointer to a buffer that is mapped to a particular data structure. This structure is associated with the query type that you pass. These structures contain the selection criteria for each query type. Complete the fields in each structure to specify the scope of the query that you want to run. The stVersion field in each structure contains the structure version number.

The data structures and their related fields include the following items:

qryArchiveData

objName

The complete object name. You can use a wildcard character, such as an asterisk (*) or a question mark (?), in the high-level or low-level portion of the name. An asterisk matches zero or more characters, and a question mark matches one character. The objType field of objName can have one of the following values:

- DSM OBJ FILE
- DSM OBJ DIRECTORY
- DSM_OBJ_ANY_TYPE

For more information about high-level and low-level names, see the following topic: "High-level and low-level names" on page 22.

owner

The owner name of the object.

insDateLowerBound

The lower boundary for the insert date that the object was archived. To obtain the default lower boundary, set the year component to DATE_MINUS_INFINITE.

insDateUpperBound

The upper boundary for the insert date that the object was archived. To obtain the default upper boundary, set the year component to DATE_PLUS_INFINITE.

expDateLowerBound

The lower boundary for the expiration date. The default values for both expiration date fields are the same as for the insert date fields.

expDateUpperBound

The upper boundary for the expiration date.

descr

The archive description. Enter an asterisk (*) to search all descriptions.

gryBackupData

objName

The complete object name. You can use a wildcard character, such as an asterisk (*) or a question mark (?), in the high-level or low-level portion of the name. An asterisk matches zero or more characters, and a question mark matches one character. The objType field of objName can have one of the following values:

- DSM OBJ FILE
- DSM_OBJ_DIRECTORY
- DSM_OBJ_ANY_TYPE

For more information about high-level and low-level names, see the following topic: "High-level and low-level names" on page 22.

owner

The owner name of the object.

objState

You can query for one of the following object states:

- DSM ACTIVE
- DSM INACTIVE
- DSM ANY MATCH

pitDate

The point-in-time value. A query with this field returns the most recent object that is backed up before this date and time. The objState can be active or inactive. Objects that are deleted before the pitDate are not returned. For example:

```
Mon - backup ABC(1), DEF, GHI
Tue - backup ABC(2), delete DEF
Thr - backup ABC(3)
```

On Friday, call the query with a point-in-time value of Wednesday at 12:00:00 a.m. The call returns the following information:

```
ABC(2) - an Inactive copy
GHI - an Active copy
```

The call does not return DEF because that object as deleted prior to the point-in-time value.

qryABackupData

objName

The complete object name. You can use a wildcard character, such as an asterisk (*) or a question mark (?), in the high-level or low-level portion of the name. An asterisk matches zero or more characters, and a question mark matches one character. The objType field of objName can have one of the following values:

- DSM OBJ FILE
- DSM OBJ DIRECTORY
- DSM OBJ ANY TYPE

For more information about high-level and low-level names, see the following topic: "High-level and low-level names" on page 22.

qryFSData

fsName

Enter the name of a specific file space in this field, or enter an asterisk (*) to retrieve information about all registered file spaces.

qryMCData

mcName

Enter the name of a specific management class, or enter an empty string (" ") to retrieve information about all management classes.

Note: You cannot use an asterisk (*).

mcDetail

Determines whether information on the backup and archive copy groups of the management class is returned. The following values are valid:

- bTrue
- bFalse

qryBackupGroup:

groupType

The group type is DSM GROUPTYPE PEER.

fsName

The file space name.

owner

The owner ID.

groupLeaderObjId

The group leader object ID.

objType

The object type.

qryProxyNodeAuth:

targetNodeName

The target node name.

peerNodeName

The peer node name.

h1Address

The peer address of the high-level name.

llAddress

The peer address of the low-level name.

qryProxyNodePeer:

targetNodeName

The target node name.

peerNodeName

The peer node name.

h1Address

The peer address of the high-level name.

11Address

The peer address of the low-level name.

Return codes

The following table describes the return codes for the **dsmBeginQuery** function call.

Table 21. Return codes for dsmBeginQuery

Return code	Return code number	Explanation
DSM_RC_NO_MEMORY	102	There is not enough memory to complete the request.
DSM_RC_FILE_SPACE_NOT_FOUND	124	The specified file space was not found.
DSM_RC_NO_POLICY_BLK	2007	Server policy information was not available.
DSM_RC_INVALID_OBJTYPE	2010	Invalid object type.
DSM_RC_INVALID_OBJOWNER	2019	Invalid object owner name.
DSM_RC_INVALID_OBJSTATE	2024	Invalid object condition.
DSM_RC_WRONG_VERSION_PARM	2065	The API version of the application client is different from the IBM Spectrum Protect library version.

dsmBeginTxn

The <code>dsmBeginTxn</code> function call begins one or more IBM Spectrum Protect transactions that begin a complete action; either all the actions succeed or none succeed. An action can be either a single call or a series of calls. For example, a <code>dsmSendObj</code> call that is followed by a number of <code>dsmSendData</code> calls can be considered a single action. Similarly, a <code>dsmSendObj</code> call with a <code>dataBlkPtr</code> that indicates a data area containing the object to back up is also considered a single action.

Try to group more than one object together in a single transaction for data transfer operations. Grouping objects results in significant performance improvements in the IBM Spectrum Protect system. From both a client and a server perspective, a certain amount of overhead is incurred by starting and ending each transaction.

There are limits to what you can perform within a single transaction. These restrictions include:

- A maximum number of objects that you can send or delete in a single transaction. This limit is located in the data that <code>dsmQuerySessInfo</code> returns in the <code>ApiSessInfo.maxObjPerTxn</code> field. This corresponds to the <code>TxnGroupMax</code> server option.
- All objects that are sent to the server (either backup or archive) within a single transaction must have the same copy destination that is defined in the

management class binding for the object. This value is located in the data that dsmBindMC returns in the mcBindKey.backup_copy_dest or mcBindKey.archive_copy_dest fields.

With the API, either the application client can monitor and control these restrictions, or the API can monitor these restrictions. If the API is monitoring restrictions, appropriate return codes from the API calls inform the application client when one or more restrictions are reached.

Always match a **dsmBeginTxn** call with a **dsmEndTxn** call to optimize the set of actions within a pair of **dsmBeginTxn** and **dsmEndTxn** calls.

Syntax 3 4 1

dsInt16 t dsmBeginTxn (dsUint32 t dsmHandle);

Parameters

dsUint32_t dsmHandle (I)

The handle that associates this call with a previous **dsmInitEx** call.

Return codes

The return code numbers are provided in parentheses ().

Table 22. Return codes for dsmBeginTxn

Return code	Explanation
DSM_RC_ABORT_NODE_NOT_AUTHORIZED (36)	FROMNODE or FROMOWNER is not allowed for TXN operations.

dsmBindMC

The **dsmBindMC** function call associates, or binds, a management class to the passed object. The object is passed through the include-exclude list that is pointed to in the options file. If a match is not found in the Include list for a specific management class, the default management class is assigned. The Exclude list can prevent objects from a backup but not from an archive.

The application client can use the parameters that are returned in the mcBindKey structure to determine if this object should be backed up or archived, or whether a new transaction must be started because of different copy destinations. See dsmBeginTxn for more information.

Call <code>dsmBindMC</code> before you call <code>dsmSendObj</code> because every object must have a management class associated with it. This call can be performed within a transaction or outside of a transaction. For example, within a multiple object transaction, if <code>dsmBindMC</code> indicates that the object has a different copy destination than the previous object, the transaction must be ended and a new transaction started. In this case, another <code>dsmBindMC</code> is not required because one has already been performed for this object.

Syntax

```
dsInt16_t dsmBindMC (dsUint32_t
  dsmObjName *objNameP,
  dsmSendType sendType,
  mcBindKey *mcBindKeyP);
```

Parameters

dsUint32 t dsmHandle (I)

The handle that associates this call with a previous **dsmInitEx** call.

dsmObjName *objNameP (I)

A pointer to the structure that contains the file space name, high-level object name, low-level object name, and object type.

dsmSendType sendType (I)

Identifies whether this management class bind is performed for archive or backup sends. The possible values for this call include:

Name Description

stBackup A backup object

stArchive An archive object

stBackupMountWait A backup object

stArchiveMountWait An archive object

For the **dsmBindMC** call, stBackup and stBackupMountWait are equivalent, and stArchive and stArchiveMountWait are equivalent.

mcBindKey *mcBindKeyP (0)

This is the address of an mcBindKey structure where the management class information is returned. The application client can use the information that is returned here to determine if this object fits within a multiple object transaction, or to perform a management class query on the management class that is bound to the object.

Return codes

The return code numbers are provided in parentheses ().

Table 23. Return codes for dsmBindMC

Return code	Explanation
DSM_RC_NO_MEMORY (102)	There is no RAM remaining to complete the request.
DSM_RC_INVALID_PARM (109)	One of the parameters that was passed has an invalid value.
DSM_RC_TL_EXCLUDED (185)	The backup object is excluded and cannot be sent.
DSM_RC_INVALID_OBJTYPE (2010)	Invalid object type.
DSM_RC_INVALID_SENDTYPE (2022)	Invalid send type.
DSM_RC_WRONG_VERSION_PARM (2065)	Application client API version is different from the IBM Spectrum Protect library version.

dsmChangePW

The dsmChangePW function call changes an IBM Spectrum Protect password. On a multiple-user operating system such as UNIX or Linux, only the root user or the authorized user can use this call.

On Windows operating systems, you can specify the password in the dsm.opt file. In this situation, dsmChangePW does not update the dsm.opt file. After the call to dsmChangePW is made, you must update the dsm.opt file separately.

This call must process successfully if <code>dsmInitEx</code> returns DSM_RC_VERIFIER_EXPIRED. The session ends if the <code>dsmChangePW</code> call fails in this situation.

If **dsmChangePW** is called for some other reason, the session remains open regardless of the return code.

Syntax

```
dsInt16_t dsmChangePW (dsUint32_t dsmHandle,
    char *oldPW,
    char *newPW);
```

Parameters

dsUint32 t dsmHandle (I)

The handle that associates this call with a previous **dsmInitEx** call.

char *oldPW (I)

The old password of the caller. The maximum length is DSM_MAX_VERIFIER_LENGTH.

char *newPW (I)

The new password of the caller. The maximum length is DSM_MAX_VERIFIER_LENGTH.

Return codes

The return code numbers are provided in parentheses ().

Table 24. Return codes for dsmChangePW

Return code	Explanation
DSM_RC_ABORT_BAD_VERIFIER (6)	An incorrect password was entered.
DSM_RC_AUTH_FAILURE (137)	Authentication failure. Old password is incorrect.
DSM_RC_NEWPW_REQD (2030)	A value must be entered for the new password.
DSM_RC_OLDPW_REQD (2031)	A value must be entered for the old password.
DSM_RC_PASSWD_TOOLONG (2103)	The specified password is too long.
DSM_RC_NEED_ROOT (2300)	The API caller must be a root user or an authorized user.

dsmCleanUp

The dsmCleanUp function call is used if dsmSetUp was called. The dsmCleanUp function call should be called after dsmTerminate. You cannot make any other calls after you call dsmCleanUp.

There are no return codes that are specific to this call.

Syntax

```
dsInt16_t DSMLINKAGE dsmCleanUp
     (dsBool_t mtFlag);
```

Parameters

dsBool t mtFlag (I)

This parameter specifies that the API was used either in a single thread or a multithread mode. Possible values include:

- DSM_SINGLETHREAD
- DSM MULTITHREAD

dsmDeleteAccess

The **dsmDeleteAccess** function call deletes current authorization rules for backup versions or archived copies of your objects. When you delete an authorization rule, you revoke the access a user has to any files that are specified by the rule.

When you use **dsmDeleteAccess**, you can only delete one rule at a time. Obtain the rule ID through the **dsmQueryAccess** command.

There are no return codes that are specific to this call.

Syntax

Parameters

```
dsUint32 t dsmHandle (I)
```

The handle that associates this call with a previous **dsmInitEx** call.

```
dsUint32_t ruleNum (I)
```

The rule ID for the access rule that is deleted. This value is obtained from a **dsmQueryAccess** function call.

dsmDeleteFS

The **dsmDeleteFS** function call deletes a file space from storage. To delete a file space, you must have the appropriate permissions that your IBM Spectrum Protect administrator gave you. To determine whether you have the necessary permissions, call **dsmQuerySessInfo**. This function call returns a data structure of type <code>ApiSessInfo</code>, that includes two fields, <code>archDel</code> and <code>backDel</code>.

Note:

- On a UNIX or Linux operating system, only a root user or an authorized user can delete a file space.
- If the file space that you need to delete contains backup versions, you must have backup delete authority (*backDel* = BACKDEL_YES). If the file space contains archive copies, you must have archive delete authority (*archDel* = ARCHDEL_YES). If the file space contains both backup versions and archive copies, you must have both types of delete authority.
- When using an archive manager server, a file space cannot actually be removed. This function call returns rc=0 even though the file space was not actually deleted. The only way to verify that the file space has been deleted is to issue a filespace query to the server.
- The IBM Spectrum Protect server delete file-space function is a background process. If errors other than those detected before passing a return code happen, they are recorded in the IBM Spectrum Protect server log.

Syntax

Parameters

dsUint32 t dsmHandle (I)

The handle that associates this call with a previous **dsmInitEx** call.

char *fsName (I)

A pointer to the file space name to delete. The wildcard character is not permitted.

unsigned char repository (I)

Indicates whether the file space to delete is a backup repository, archive repository, or both. The possible values for this field include:

```
DSM_ARCHIVE_REP /* archive repository */
DSM_BACKUP_REP /* backup repository */
DSM_REPOS_ALL /* all repository types */
```

Return codes

The return code numbers are provided in parentheses ().

Table 25. Return codes for dsmDeleteFS

Return code	Explanation
DSM_RC_ABORT_NOT_AUTHORIZED (27)	You do not have the necessary authority to delete the file space.
DSM_RC_INVALID_REPOS (2015)	Invalid value for repository.
DSM_RC_FSNAME_NOTFOUND (2060)	File space name not found.
DSM_RC_NEED_ROOT (2300)	API caller must be a root user.

dsmDeleteObj

The **dsmDeleteObj** function call inactivates backup objects, deletes backup objects, or it deletes archive objects in storage. The **dtBackup** type inactivates the currently active backup copy only. The **dtBackupID** type removes from the server whichever object ID is specified. Call this function from within a transaction.

See dsmBeginTxn for more information.

Before you send <code>dsmDeleteObj</code>, send the query sequence that is described in "Querying the IBM Spectrum Protect system" on page 31 to obtain the information for <code>delInfo</code>. The call to <code>dsmGetNextQObj</code> returns a data structure named <code>qryRespBackupData</code> for backup queries or <code>qryRespArchiveData</code> for archive queries. These data structures contain the information that you need for <code>delInfo</code>.

The value of max0bjPerTxn determines the maximum number of objects that you can delete in a single transaction. To obtain this value, call dsmQuerySessInfo.

Tip: Your node must have the appropriate permission that your administrator set. To delete archive objects, you must have archive delete authority. You do not need backup delete authority to inactivate a backup object.

Syntax

```
dsInt16_t dsmDelete0bj (dsUint32_t dsmHandle,
   dsmDelType delType,
   dsmDelInfo delInfo)
```

Parameters

dsUint32 t dsmHandle (I)

The handle that associates this call with a previous **dsmInitEx** call.

dsmDelType delType (I)

Indicates what type of object (backup or archive) to delete. Possible values include:

Name	Description
dtArchive	The object to delete was previously archived.
dtBackup	The object to inactivate was previously backed up.
dtBackupID	The object to delete was previously backed up.
	Restriction: Using this delType with <i>objID</i> removes the backup
	object from the server. Only an owner of an object can delete it.
	You can delete any version (active or inactive) of an object. The server reconciles the versions. If you delete an active version of an object, the first inactive version becomes active. If you delete an inactive version of an object, all older versions will advance. The node must be registered with backDel permission.

dsmDelInfo delInfo (I)

A structure whose fields identify the object. The fields are different, depending on whether the object is a backup object or an archive object. The structure to inactivate a backup object, delBack, contains the object name and the object copy group. The structure for an archive object, delArch, contains the object ID.

The structure to remove a backup object, delBackID, contains the object ID.

Return codes

The return code numbers are provided in parentheses ().

Table 26. Return codes for dsmDeleteObj

Return code	Explanation
DSM_RC_FS_NOT_REGISTERED (2061)	File space name is not registered.
DSM_RC_WRONG_VERSION_PARM (2065)	Application client API version is different from the IBM Spectrum Protect library version.

dsmEndGetData

The **dsmEndGetData** function call ends a **dsmBeginGetData** session that obtains objects from storage.

The **dsmEndGetData** function call starts after all objects that you want to restore are processed, or ends the get process prematurely. Call **dsmEndGetData** to end a **dsmBeginGetData** session before you can continue other processing.

Depending on when **dsmEndGetData** is called, the API might need to finish processing a partial data stream before the process can be stopped. The caller, therefore, should not expect an immediate return from this call. Use **dsmTerminate** if the application needs to close the session and end the restore immediately.

There are no return codes that are specific to this call.

Syntax

dsInt16 t dsmEndGetData (dsUint32 t dsmHandle);

Parameters

dsUint32 t dsmHandle (I)

The handle that associates this call with a previous **dsmInitEx** call.

dsmEndGetDataEx

The dsmEndGetDataEx function call provides the total of LAN-free bytes that were sent. It is an extension of the dsmEndGetData function call.

Syntax

Parameters

dsmEndGetDataExIn_t *dsmEndGetDataExInP (I)

Passes the end get object dsmHandle that identifies the session and associates it with subsequent calls.

dsmEndGetDataExOut_t *dsmEndGetDataExOutP (0)

This structure contains this input parameter:

totalLFBytesRecv

The total LAN-free bytes that are received.

dsmEndGetObj

The **dsmEndGetObj** function call ends a **dsmGetObj** session that obtains data for a specified object.

Start the **dsmEndGetObj** call after an end of data is received for the object. This indicates that all data was received, or that no more data will be received for this object. Before you can start another **dsmGetObj** call, you must call **dsmEndGetObj**.

Depending on when **dsmEndGetObj** is called, the API might need to finish processing a partial data stream before the process can stop. Do not expect an immediate return from this call.

Syntax

```
dsInt16 t dsmEndGetObj (dsUint32 t dsmHandle);
```

Parameters

dsUint32_t dsmHandle (I)

The handle that associates this call with a previous **dsmInitEx** call.

Return codes

The return code numbers are provided in parentheses ().

Table 27. Return codes for dsmEndGetObj

Return code	Explanation
DSM_RC_NO_MEMORY (102)	There is no RAM remaining to complete the request.

dsmEndQuery

The dsmEndQuery function call signifies the end of a dsmBeginQuery action. The application client sends dsmEndQuery to complete a query. This call either is sent after all query responses are obtained through dsmGetNextQObj, or it is sent to end a query before all data are returned.

Tip: IBM Spectrum Protect continues to send the query data from the server to the client in this case, but the API discards any remaining data.

Once a **dsmBeginQuery** is sent, a **dsmEndQuery** must be sent before any other activity can start.

There are no return codes that are specific to this call.

Syntax

dsInt16_t dsmEndQuery (dsUint32_t dsmHandle);

Parameters

dsUint32 t dsmHandle (I)

The handle that associates this call with a previous **dsmInitEx** call.

dsmEndSendObj

The **dsmEndSendObj** function call indicates the end of data that is sent to storage.

Enter the dsmEndSendObj function call to indicate the end of data from the dsmSendObj and dsmSendData calls. A protocol violation occurs if this is not performed. The exception to this rule is if you call dsmEndTxn to end the transaction. Doing this discards all data that was sent for the transaction.

Syntax

```
dsInt16 t dsmEndSendObj (dsUint32 t dsmHandle);
```

Parameters

dsUint32_t dsmHandle (I)

The handle that associates this call with a previous **dsmInitEx** call.

Return codes

The return code numbers are provided in parentheses ().

Table 28. Return codes for dsmEndSendObj

Return code	Explanation	
DSM_RC_NO_MEMORY (102)	There is no RAM remaining to complete this request.	

dsmEndSendObjEx

The **dsmEndSendObjEx** function call provides additional information regarding the number of bytes processed. The information includes: total bytes sent, compression information, lan-free bytes, and deduplication information.

The dsmEndSendObjEx function call is an extension of the dsmEndSendObj function call.

Syntax

Parameters

dsmEndSendObjExIn t *dsmEndSendObjExInP (I)

This parameter passes the end send object dsmHandle that identifies the session and associates it with subsequent calls.

dsmEndSendObjExOut_t *dsmEndSendObjExOutP (0)

This parameter passes the end send object information:

Name	Description
totalBytesSent	The total number of bytes that are read from the application.
objCompressed	A flag that displays if the object was compressed.
totalCompressedSize	The total byte size after compression.
tota1LFBytesSent	The total LAN-free bytes that were sent.
objDeduplicated	A flag that displays if the object was deduplicated by the API.
tota1DedupSize	Total bytes sent after deduplication.

Return codes

The return code numbers are provided in parentheses ().

Table 29. Return codes for dsmEndSendObjEx

Return code	Explanation
DSM_RC_NO_MEMORY (102)	There is no RAM remaining to complete this request.

dsmEndTxn

The <code>dsmEndTxn</code> function call ends an IBM Spectrum Protect transaction. Pair the <code>dsmEndTxn</code> function call with <code>dsmBeginTxn</code> to identify the call or set of calls that are considered a transaction. The application client can specify on the <code>dsmEndTxn</code> call whether the transaction must be committed or ended.

Perform all of the following calls within the bounds of a transaction:

- dsmSendObj
- dsmSendData
- dsmEndSendObj
- dsmDeleteObj

Syntax

```
dsInt16 t dsmEndTxn (dsUint32 t dsmHandle,
   dsUint8 t
               vote,
   dsUint1\overline{6}_t *reason);
```

Parameters

dsUint32 t dsmHandle (I)

The handle that associates this call with a previous **dsmInitEx** call.

dsUint8_t vote (I)

Indicates whether the application client commits all the actions that are done between the previous dsmBeginTxn call and this call. The following values are possible:

```
DSM VOTE COMMIT
                   /* commit current transaction
DSM_VOTE_ABORT
                   /* roll back current transaction */
```

Use DSM_VOTE_ABORT only if your application finds a reason to stop the transaction.

dsUint16 t *reason (0)

If the call to **dsmEndTxn** ends with an error, or the value of vote is not agreed to, this parameter has a reason code that indicates why the vote failed. The return code for the call might be zero, and the reason code might be non-zero. Therefore, the application client must always check for errors on both the return code and the reason (if (rc | reason)) before you can assume a successful completion.

If the application specifies a vote of DSM VOTE ABORT, the reason code is DSM_RS_ABORT_BY_CLIENT (3). See Appendix A, "API return codes source file: dsmrc.h," on page 143 for a list of the possible reason codes. Numbers 1 through 50 in the return codes list are reserved for the reason codes. If the server ends the transaction, the return code is DSM RC CHECK REASON CODE. In this case, the reason value contains more information on the cause of the abort.

Return codes

Table 30. Return codes for dsmEndTxn

Return code	Explanation
DSM_RC_ABORT_CRC_FAILED (236)	The CRC that was received from the server does not match the CRC that was calculated by the client.
DSM_RC_INVALID_VOTE (2011)	The value that was specified for vote is not valid.
DSM_RC_CHECK_REASON_CODE (2302)	The transaction was aborted. Check the reason field.
DSM_RC_ABORT_STGPOOL_COPY_CONT_NO (241)	The write to one of the copy storage pools failed, and the IBM Spectrum Protect storage pool option COPYCONTINUE is set to NO. The transaction terminates.
DSM_RC_ABORT_RETRY_SINGLE_TXN (242)	 This abort code indicates that the current transaction was aborted because of a problem during a store operation. The problem can be resolved by sending each file in an individual transaction. This error is typical in the following circumstances: The next storage pool has a different copy storage pool list. The operation is switched to this pool in the middle of a transaction.

dsmEndTxnEx

The **dsmEndTxnEx** function call provides group leader object ID information for you to use with the **dsmGroupHandler** function call. It is an extension of the **dsmEndTxn** function call.

Syntax

Parameters

dsmEndTxnExIn_t *dsmEndTxnExInP (I)

This structure contains the following parameters:

dsmHandle

The handle that identifies the session and associates it with subsequent IBM Spectrum Protect calls.

dsUint8_t vote (I)

Indicates whether or not the application client commits all the actions that are done between the previous **dsmBeginTxn** call and this call. The possible values are:

Use DSM_VOTE_ABORT only if your application has found a reason to stop the transaction.

dsmEndTxnExOut_t *dsmEndTxnExOutP (0)

This structure contains the following parameters:

dsUint16_t *reason (0)

If the call to **dsmEndTxnEx** ends with an error or the value of *vote* is not agreed to, this parameter has a reason code indicating why the vote failed.

Tip: The return code for the call might be zero, and the reason code might be non-zero. Therefore, the application client must always check for errors on both the return code and the reason (if (rc || reason)) before you can assume a successful completion.

If the application specifies a vote of DSM_VOTE_ABORT, the reason code is DSM_RS_ABORT_BY_CLIENT (3). See Appendix A, "API return codes source file: dsmrc.h," on page 143 for a list of the possible reason codes. Numbers 1 through 50 in the return codes list are reserved for the reason codes. If the server ends the transaction, the return code is DSM_RC_CHECK_REASON_CODE. In this case, the reason value contains more information on the cause of the abort.

groupLeaderObjId

The group leader object ID that is returned when the DSM_ACTION_OPEN flag is used with the dsmGroupHandler call.

Return codes

The return code numbers are provided in parentheses ().

Table 31. Return codes for dsmEndTxnEx

Return code	Explanation
DSM_RC_INVALID_VOTE (2011)	The value that was specified for vote is invalid.
DSM_RC_CHECK_REASON_CODE (2302)	The transaction was aborted. Check the reason field.
DSM_RC_ABORT_STGPOOL_COPY_CONT_NO (241)	The write to one of the copy storage pools failed, and the IBM Spectrum Protect storage pool option COPYCONTINUE was set to NO. The transaction terminates.
DSM_RC_ABORT_RETRY_SINGLE_TXN (242)	During a simultaneous-write operation, an object in the transaction is going to a destination with different copy storage pools. End the current transaction and send each object again in its own transaction.

dsmGetData

The dsmGetData function call obtains a byte stream of data from IBM Spectrum Protect and places it in the caller's buffer. The application client calls dsmGetData when there is more data to receive from a previous dsmGetObj or dsmGetData call.

Syntax 1

dsInt16_t dsmGetData (dsUint32_t dsmHandle, DataBlk *dataBlkPtr);

Parameters

dsUint32 t dsmHandle (I)

The handle that associates this call with a previous **dsmInitEx** call.

DataBlk *dataBlkPtr (I/0)

Points to a structure that includes both a pointer to the buffer for the data that is received and the size of the buffer. On return, this structure contains the number of bytes that is actually transferred. See Appendix B, "API type definitions source files," on page 153 for the type definition.

Return codes

Table 32. Return codes for dsmGetData

Return code	Explanation
DSM_RC_ABORT_INVALID_OFFSET (33)	The offset that was specified during a partial object retrieve is greater than the length of the object.
DSM_RC_ABORT_INVALID_LENGTH (34)	The length that was specified during a partial object retrieve is greater than the length of the object, or the offset in addition to the length extends beyond the end of the object.
DSM_RC_FINISHED (121)	Finished processing. The last buffer was received. Check numBytes for the amount of data and then call IBM Spectrum ProtectdsmEndGetObj.
DSM_RC_NULL_DATABLKPTR (2001)	Datablock pointer is null.
DSM_RC_ZERO_BUFLEN (2008)	Buffer length is zero for datablock pointer.
DSM_RC_NULL_BUFPTR (2009)	Buffer pointer is null for datablock pointer.

Table 32. Return codes for dsmGetData (continued)

Return code	Explanation
DSM_RC_WRONG_VERSION_PARM (2065)	The application client's API version is different from the IBM Spectrum Protect library version.
DSM_RC_MORE_DATA (2200)	There is more data to get.

dsmGetBufferData

The dsmGetBufferData function call receives a byte stream of data from IBM Spectrum Protect through a buffer. After each call the application needs to copy the data and release the buffer through a call to dsmReleaseBuffer. If the number of buffers held by the application equals the numTsmBuffers specified in the dsmInitEx call, the dsmGetBufferData function blocks until a dsmReleaseBuffer is called.

Syntax

Parameters

getDataExIn t * dsmGetBufferDataExInP (I)

This structure contains the following input parameter.

dsUint32_t dsmHandle

The handle that identifies the session and associates it with a previous dsmInitEx call.

getDataExOut t * dsmGetBufferDataExOutP (0)

This structure contains the following output parameters.

dsUint8_t tsmBufferHandle(0)

The handle that identifies the buffer received.

char *dataPtr(0)

The address to which the data was written.

dsUint32 t numBytes(0)

Actual number of bytes written by IBM Spectrum Protect.

Return codes

Table 33. Return codes for dsmGetBufferData

Return code	Explanation	
DSM_RC_BAD_CALL_SEQUENCE (2041)	The call was not issued in the proper state.	
DSM_RC_OBJ_ENCRYPTED (2049)	This function cannot be used for encrypted objects.	
DSM_RC_OBJ_COMPRESSED (2048)	This function cannot be used for compressed objects.	
DSM_RC_BUFF_ARRAY_ERROR (2045)	A buffer array error occurred.	

dsmGetNextQObj

The **dsmGetNextQ0bj** function call gets the next query response from a previous **dsmBeginQuery** call and places the response in the caller buffer.

The **dsmGetNextQ0bj** call is called one or more times. Each time the function is called, either a single query record is retrieved, or an error or a DSM RC FINISHED reason code is returned. If DSM RC FINISHED is returned, there is no more data to process. When all query data is retrieved, or if no more query data is needed, send the dsmEndQuery call to end the query process.

The dataBlkPtr parameter must point to a buffer that is defined with the qryResp*Data structure type. The context in which dsmGetNextQObj is called determines the type of structure that is entered on the query response.

Syntax

```
dsInt16 t dsmGetNextQObj (dsUint32_t dsmHandle,
  DataBlk *dataBlkPtr);
```

Parameters

dsUint32 t dsmHandle (I)

The handle that associates this call with a previous **dsmInitEx** call.

DataBlk *dataBlkPtr (I/0)

Points to a structure that includes both a pointer to the buffer for the data to be received and the size of the buffer. This buffer is the qryResp*Data response structure. On return, this structure contains the number of bytes that is transferred. The structure that is associated with each type of query is described in the following table. For more information about the type definition of DataBlk, see the following topic: Appendix B, "API type definitions source files," on page 153.

Table 34. DataBlk pointer structure

Query	Response structure	Fields of special interest
qtArchive qryRespArchiveData	qryRespArchiveData	sizeEstimate Contains the value that is passed on a previous dsmSendObj call. mediaClass Can have a value of MEDIA_FIXED if the object is on disk, or MEDIA_LIBRARY if the object is on tape.
		<pre>clientDeduplicated Indicates whether this object is deduplicated by the client.</pre>

Table 34. DataBlk pointer structure (continued)

Query	Response structure	Fields of special interest
qtBackup qryRespBackupData	restoreOrderExt Is of type dsUint16_t. Sort on this field when several objects are restored on a dsmBeginGetData call. An example of sorting code for this call is in the API sample, dapiqry.c. For a sorting example, see the following topic: Figure 16 on page 65.	
		sizeEstimate Contains the value that is passed on a previous dsmSendObj call.
		mediaClass Can have a value of MEDIA_FIXED if the object is on disk or MEDIA_LIBRARY if the object is on tape.
		clientDeduplicated Indicates whether this object is deduplicated by the client.
qtBackupActive	qryARespBackupData	
qtBackupGroups	qryRespBackupData	dsBool_t isGroupLeader If true, signifies this object is a group leader.
qt0penGroups	qryRespBackupData	dsBool_t isOpenGroup; If true, signifies this group is open and not complete.

Table 34. DataBlk pointer structure (continued)

Query	Response structure	Fields of special interest
qtFilespace	qryRespFSData	backStartDate Contains the server time stamp when the file space is updated with the backStartDate action.
		<pre>backCompleteDate Contains the server time stamp when the file space is updated with the backCompleteDate action.</pre>
		lastReplStartDate Contains the time stamp for the lastime that replication was started on the server.
		lastReplCmpltDate Contains the time stamp for the las time that replication was completed, even if there was a failure.
		lastBackOpDateFromServer Contains the last store time stamp that was saved on the server.
		lastBackOpDateFromLocal Contains the last store time stamp that was saved on the client.
qtMC	qryRespMCData qryRespMCDetailData	
qtProxyNodeAuth	qryRespProxyNodeData targetNodeName peerNodeName h1Address 11Address	
qtProxyNodePeer	qryRespProaxyNodeData targetNodeName peerNodeName h1Address 11Address	

Return codes

The following table describes the return codes for the dsmGetNextQObj function call.

Table 35. Return codes for the dsmGetNextQ0bj function call

Return code	Return code number	Description
DSM_RC_ABORT_NO_MATCH	2	No match for the query was requested.
DSM_RC_FINISHED	121	Finished processing (start dsmEndQuery). There is no more data to process.
DSM_RC_UNKNOWN_FORMAT	122	The file that IBM Spectrum Protect attempted to restore or retrieve has an unknown format.

Table 35. Return codes for the dsmGetNextQObj function call (continued)

Return code	Return code number	Description
DSM_RC_COMM_PROTOCOL_ERROR	136	Communication protocol error.
DSM_RC_NULL_DATABLKPTR	2001	Pointer is not pointing to a data block.
DSM_RC_INVALID_MCNAME	2025	Invalid management class name.
DSM_RC_BAD_CALL_SEQUENCE	2041	The sequence of calls is invalid.
DSM_RC_WRONG_VERSION_PARM	2065	The version of the application client API is different from the IBM Spectrum Protect library version.
DSM_RC_MORE_DATA	2200	There is more data to get.
DSM_RC_BUFF_TOO_SMALL	2210	Buffer is too small.

dsmGetObj

The **dsmGetObj** function call obtains the requested object data from the IBM Spectrum Protect data stream and places it in the caller's buffer. The **dsmGetObj** call uses the object ID to obtain the next object or partial object from the data stream.

The data for the indicated object is placed in the buffer to which <code>DataBlk</code> points. If more data is available, you must make one or more calls to <code>dsmGetData</code> to receive the remaining object data until a return code of <code>DSM_RC_FINISHED</code> is returned. Check the numBytes field in <code>DataBlk</code> to see whether any data remains in the buffer.

Objects should be asked for in the order that they were listed on the <code>dsmBeginGetData</code> call in the <code>dsmGetList</code> parameter. The exception is when the application client needs to pass over an object in the data stream to get to an object later in the list. If the object that is indicated by the object ID is not the next object in the stream, the data stream is processed until the object is located, or the stream is completed. Use this feature with care, because it might be necessary to process and discard large amounts of data to locate the requested object.

Requirement: If **dsmGet0bj** returns a failure code (NOT FINISHED or MORE_DATA), the session must be terminated to stop the restore operation. This is especially important when you use encryption and receive a RC_ENC_WRONG_KEY. You must start a new session with the proper key.

Syntax

```
dsInt16_t dsmGet0bj (dsUint32_t dsmHandle,
    ObjID *objIdP,
    DataBlk *dataBlkPtr);
```

Parameters

dsUint32_t dsmHandle (I)

The handle that associates this call with a previous **dsmInitEx** call.

ObjID *objIdP (I)

A pointer to the ID of the object to restore.

DataBlk *dataBlkPtr (I/0)

A pointer to the buffer where the restored data are placed.

Return codes

The return code numbers are provided in parentheses ().

Table 36. Return codes for dsmGetObj

Return code	Explanation
DSM_RC_ABORT_INVALID_OFFSET (33)	The offset that is specified during a partial object retrieve is greater than the length of the object.
DSM_RC_ABORT_INVALID_LENGTH (34)	The length that is specified during a partial object retrieve is greater than the length of the object, or the offset in addition to the length extends past the end of the object.
DSM_RC_FINISHED (121)	Finished processing (start dsmEndGet0bj).
DSM_RC_WRONG_VERSION_PARM (2065)	Application client's API version is different from the IBM Spectrum Protect library version.
DSM_RC_MORE_DATA (2200)	There is more data to get.
RC_ENC_WRONG_KEY (4580)	The key provided in the dsmInitEx call, or the saved key, does not match the key that was used to encrypt this object. Terminate the session and provide the proper key.

dsmGroupHandler

The dsmGroupHandler function call performs an action on a logical file group depending on the input that is given. The client relates a number of individual objects together to reference and manage on the IBM Spectrum Protect server as a logical group.

For more information, see "File grouping" on page 60.

Syntax

```
dsInt16 t dsmGroupHandler (dsmGroupHandlerIn t *dsmGroupHandlerInP,
                          dsmGroupHandlerOut_t *dsmGroupHandlerOutP);
```

Parameters

dsmGroupHandlerIn_t *dsmGroupHandlerInP (I)

Passes group attributes to the API.

groupType

The type of the group. Values include:

DSM_GROUPTYPE_PEER - peer group

actionType

The action to be executed. Values include:

- DSM_GROUP_ACTION_OPEN creates a new group
- DSM_GROUP_ACTION_CLOSE commits and saves an open group
- DSM_GROUP_ACTION_ADD appends to a group
- DSM_GROUP_ACTION_ASSIGNTO assigns to another group
- DSM_GROUP_ACTION_REMOVE- removes a member from a group

memberType.

The group type of the object. Values include:

- DSM_MEMBERTYPE_LEADER group leader
- DSM_MEMBERTYPE_MEMBER group member

*uniqueGroupTagP

A unique string ID that is associated with a group.

leaderObjId

The Object ID for the group leader.

*objNameP

A pointer to the object name of the group leader.

memberObjList

A list of objects to remove or assign.

dsmGroupHandlerOut_t *dsmGroupHandlerOutP (0)

Passes the address of the structure that the API completes. The structure version number is returned.

Return codes

The return code numbers are provided in parentheses ().

Table 37. Return codes for dsmGroupHandler

Return code	Explanation
DSM_RC_ABORT_INVALID_GROUP_ACTION (237)	An invalid operation was attempted on a group leader or member.

dsmlnit

The **dsmInit** function call starts an API session and connects the client to IBM Spectrum Protect storage. The application client can have only one active session open at a time. To open another session with different parameters, use the **dsmTerminate** call first to end the current session.

To permit cross-node query and restore or retrieve, use the *-fromnode* and *-fromowner* string options. See "Accessing objects across nodes and owners" on page 23 for more information.

Syntax

Parameters

dsUint32 t *dsmHandle (0)

The handle that identifies this initialization session and associates it with subsequent IBM Spectrum Protect calls.

dsmApiVersion *dsmApiVersionP (I)

A pointer to the data structure identifying the version of the API that the application client is using for this session. The structure contains the values of the three constants, DSM_API_VERSION, DSM_API_RELEASE, and DSM_API_LEVEL, that are set in the dsmapitd.h file. A previous call to <code>dsmQueryApiVersion</code> must be performed to ensure that compatibility exists between the application client API version and the version of the API library that is installed on the user's workstation.

char *clientNodeNameP (I)

This parameter is a pointer to the node for the IBM Spectrum Protect session. All sessions must have a node name associated with them. The constant, DSM_MAX_NODE_LENGTH, in the dsmapitd.h file sets the maximum size that is permitted for a node name.

The node name is not case-sensitive.

If this parameter is set both to NULL and *passwordaccess* is set to *prompt*, the API attempts to obtain the node name first from the options string that was passed. If it is not there, the API then attempts to obtain the node name from the configuration file or options files. If these attempts to find the node name fail, the UNIX or Linux API uses the system host name, while APIs on other operating systems return the DSM_RC_REJECT_ID_UNKNOWN code.

This parameter must be NULL if the *passwordaccess* option in the dsm.sys file is set to *generate*. The API uses the system host name.

char *clientOwnerNameP (I)

This parameter is a pointer to the owner of the IBM Spectrum Protect session. If the operating system on which the session starts is a multi-user operating system, an owner name of NULL (the root user) has the authority to back up, archive, restore, or retrieve any objects belonging to the application, regardless of the owner of the object.

The owner name is case-sensitive.

This parameter must be NULL if the *passwordaccess* option in the dsm.sys file is set to *generate*. The API then uses the login user ID.

Note: On a multi-user operating system, if *passwordaccess* is set to *prompt*, it is not necessary for the owner name to match the active user ID of the session running the application.

char *clientPasswordP (I)

This parameter is a pointer to the password of the node on which the IBM Spectrum Protect session runs. The DSM_MAX_VERIFIER_LENGTH constant in the dsmapitd.h file sets the maximum size that is permitted for a password.

The password is not case-sensitive.

Except when the password file is first started, the value of this parameter is ignored if *passwordaccess* is set to *generate*.

char *applicationType (I)

This parameter identifies the application that is running the session. The application client defines the value.

Each time an API application client starts a session with the server, the application type (or platform) of the client is updated on the server. We recommend that the application type value contain an operating system abbreviation because this value is entered in the <code>platform</code> field on the server. The maximum string length is DSM_MAX_PLATFORM_LENGTH.

To see the current value of the application type, call **dsmQuerySessInfo**.

char *configfile (I)

This parameter points to a character string that contains the fully-qualified name of an API configuration file. Options specified in the API configuration file override their specification in the client options file. Options files are defined when IBM Spectrum Protect (client or API) is installed.

char *options (I)

Points to a character string that can contain user options such as:

- Compressalways
- Servername (UNIX or Linux only)
- TCPServeraddr
- Fromnode
- Fromowner
- EnableClientEncryptKey

The application client can use the option list to override the values of these options that the configuration file sets.

The format of the options is:

- 1. Each option that is specified in the option list begins with a dash (-) and is followed by the option keyword.
- 2. The keyword, in turn, is followed by an equal sign (=) and then followed by the option parameter.
- 3. If the option parameter contains a blank space, enclose the parameter with single or double quotes.
- 4. If more than one option is specified, separate the options with blanks.

If options are NULL, values for all options are taken from the user options file or the API configuration file.

Return codes

Table 38. Return codes for dsmlnit

Return code	Explanation
DSM_RC_ABORT_SYSTEM_ERROR (1)	The server has detected a system error and has notified the clients.
DSM_RC_REJECT_VERIFIER_EXPIRED (52)	Password has expired and must be updated.
DSM_RC_REJECT_ID_UNKNOWN (53)	Could not find the node name.
DSM_RC_AUTH_FAILURE (137)	There was an authentication failure.
DSM_RC_NO_STARTING_DELIMITER (148)	There is no starting delimiter in pattern.
DSM_RC_NEEDED_DIR_DELIMITER (149)	A directory delimiter is needed immediately before and after the "match directories" meta-string ("") and one was not located.
DSM_RC_NO_PASS_FILE (168)	The password file is not available.
DSM_RC_UNMATCHED_QUOTE (177)	An unmatched quote is in the option string.
DSM_RC_NLS_CANT_OPEN_TXT (0610)	Unable to open the message text file.
DSM_RC_INVALID_OPT (400)	An entry in the option string is invalid.
DSM_RC_INVALID_DS_HANDLE (2014)	Invalid DSM handle.
DSM_RC_NO_OWNER_REQD (2032)	Owner parameter must be NULL when <i>passwordaccess</i> is set to <i>generate</i> .
DSM_RC_NO_NODE_REQD (2033)	Node parameter must be NULL when passwordaccess is set to generate.
DSM_RC_WRONG_VERSION (2064)	The API version for the application client has a higher value than the IBM Spectrum Protect version.
DSM_RC_PASSWD_TOOLONG (2103)	The password that was specified is too long.
DSM_RC_NO_OPT_FILE (2220)	A configuration file could not be located.

Table 38. Return codes for dsmlnit (continued)

Return code	Explanation
DSM_RC_INVALID_KEYWORD (2221)	A keyword that was specified in an options string is invalid.
DSM_RC_PATTERN_TOO_COMPLEX (2222)	The include-exclude pattern is too complex for IBM Spectrum Protect to interpret.
DSM_RC_NO_CLOSING_BRACKET (2223)	There is no closing bracket in the pattern.
DSM_RC_INVALID_SERVER (2225)	For a multi-user environment, the server in the system configuration file was not found.
DSM_RC_NO_HOST_ADDR (2226)	Not enough information to connect to host.
DSM_RC_MACHINE_SAME (2227)	The nodename that is defined in the options file cannot be the same as the system host name.
DSM_RC_NO_API_CONFIGFILE (2228)	Cannot open the configuration file.
DSM_RC_NO_INCLEXCL_FILE (2229)	The include-exclude file was not found.
DSM RC NO SYS OR INCLEXCL (2230)	Either the dsm.svs file or the include-exclude file was not found.

Related concepts:

Client options file overview

Processing options

dsmInitEx

The **dsmInitEx** function call starts an API session by using the additional parameters for extended verification.

Syntax

Parameters

dsUint32_t *dsmHandleP (0)

The handle that identifies this initialization session and associates it with subsequent IBM Spectrum Protect calls.

dsmInitExIn_t *dsmInitExInP

This structure contains the following input parameters:

dsmApiVersion *dsmApiVersionP (I)

This parameter is a pointer to the data structure that identifies the version of the API that the application client is using for this session. The structure contains the values of the four constants, DSM_API_VERSION, DSM_API_RELEASE, DSM_API_LEVEL, and DSM_API_SUBLEVEL that are set in the dsmapitd.h file. Call <code>dsmQueryApiVersionEx</code> and verify that the API version of the application client and the version of the API library that is installed on the user's workstation is compatible.

char *clientNodeNameP (I)

This parameter is a pointer to the node for the IBM Spectrum Protect session. All sessions must be associated with a node name. The DSM_MAX_NODE_LENGTH constant in the dsmapitd.h file sets the maximum size for a node name.

The node name is not case-sensitive.

If this parameter is set to NULL, and passwordaccess is set to prompt, the API attempts to obtain the node name first from the options string that was passed. If it is not there, the API then attempts to obtain the node name from the configuration file or options files. If these attempts to find the node name fail, the UNIX or Linux API uses the system host name, while the APIs from other operating systems return DSM_RC_REJECT_ID_UNKNOWN.

This parameter must be NULL if the passwordaccess option in the dsm.sys file is set to generate. The API then uses the system host name.

char *clientOwnerNameP (I)

This parameter is a pointer to the owner of the IBM Spectrum Protect session. If the operating system is a multi-user platform, an owner name of NULL (the root user) has the authority to back up, archive, restore, or retrieve any objects that belong to the application, regardless of the owner of the object.

The owner name is case-sensitive.

This parameter must be NULL if the passwordaccess option in the dsm.sys file is set to generate. The API then uses the login user ID.

Tip: On a multi-user platform, if passwordaccess is set to prompt, it is not necessary for the owner name to match the active user ID of the session that is running the application.

char *clientPasswordP (I)

A pointer to the password of the node on which the IBM Spectrum Protect session runs. The DSM_MAX_VERIFIER_LENGTH constant in the dsmapitd.h file sets the maximum size that is allowed for a password.

The password is not case-sensitive.

Except when the password file is first started, the value of this parameter is ignored if passwordaccess is set to generate.

char *userNameP;

A pointer to the administrative user name that has client authority for this node.

char *userPasswordP;

A pointer to the password for the **userName** parameter, if a value is supplied.

char *applicationType (I)

Identifies the application that is running the IBM Spectrum Protect session. The application client identifies the value.

Each time an API application client starts a session with the server, the application type (or operating system) of the client is updated on the server. The value is entered in the **platform** field on the server. Consider using an operating system ID in the value. The maximum string length is defined in the DSM_MAX_PLATFORM_LENGTH constant.

To view the current value of the application type, call **dsmQuerySessInfo**.

char *configfile (I)

Points to a character string that contains the fully qualified name of an API configuration file. Options that are specified in the API configuration file override their specification in the client options file. Options files are defined when IBM Spectrum Protect (client or API) is installed.

char *options (I)

Points to a character string that can contain user options such as:

- Compressalways
- Servername (UNIX and Linux systems only)
- TCPServeraddr (not for UNIX systems)
- Fromnode
- Fromowner

The application client can use the options list to override the values of these options that the configuration file sets.

Options have the following format:

- 1. Each option that is specified in the option list begins with a dash (-) and is followed by the option keyword.
- 2. The keyword is followed by an equal sign (=) and then the option parameter.
- 3. If the option parameter contains a blank space, enclose the parameter with single or double quotation marks.
- 4. If more than one option is specified, separate the options with blanks.

If options are NULL, the values for all options are taken from the user options file or the API configuration file.

dirDelimiter

The directory delimiter that is prefixed on the file space, high-level or low-level names. You must specify the dirDelimiter parameter only if the application overrides the system defaults. In a UNIX or Linux environment, the default is forward slash (/). In a Windows environment, the default is backslash $(\)$.

useUnicode

A Boolean flag that indicates whether Unicode is enabled. The useUnicode flag must be false to achieve cross-platform interoperability between UNIX and Windows systems.

bCrossPlatform

A Boolean flag that must be set (bTrue) to achieve cross-platform interoperability between UNIX and Windows systems. When the bCrossPlatform flag is set, the API ensures that the file spaces are not Unicode and that the application does not use Unicode. A Windows application that uses Unicode is not compatible with applications that use non-Unicode encodings. The bCrossPlatform flag must not be set for a Windows application that uses Unicode.

UseTsmBuffers

Indicates whether to use buffer copy elimination.

numTsmBuffers

Number of buffers when useTsmBuffers=bTrue.

bEncryptKeyEnabled

Indicates whether encryption with application-managed key is used.

encryptionPasswordP

The encryption password.

Restriction: When encryptkey=save, if an encrypt key exists, the value that is specified in the **encryptionPasswordP** is ignored.

dsmAppVersion *appVersionP (I)

This parameter is a pointer to the data structure that identifies the version

information of the application that is starting an API session. The structure contains the values of the four constants, applicationVersion, applicationRelease, applicationLevel, and applicationSubLevel, which are set in the tsmapitd.h file.

dsmInitExOut t *dsmInitExOut P

This structure contains the output parameters.

dsUint32_t *dsmHandle (0)

The handle that identifies this initialization session and associates it with subsequent API calls.

infoRC

Additional information about the return code. Check both the function return code and the value of infoRC. An infoRC value of DSM_RC_REJECT_LASTSESS_CANCELED (69), the IBM Spectrum Protect indicates that the administrator canceled the last session.

Return codes

Table 39. Return codes for dsmInitEx

Return code	Explanation
DSM_RC_ABORT_SYSTEM_ERROR (1)	The IBM Spectrum Protect server detected a system error and notified the clients.
DSM_RC_REJECT_VERIFIER_EXPIRED (52)	Password expired and must be updated. The next call must be dsmChangePW with the handle returned on this call.
DSM_RC_REJECT_ID_UNKNOWN (53)	Cannot not find the node name.
DSM_RC_TA_COMM_DOWN (103)	The communications link is down.
DSM_RC_AUTH_FAILURE (137)	There was an authentication failure.
DSM_RC_NO_STARTING_DELIMITER (148)	There is no starting delimiter in pattern.
DSM_RC_NEEDED_DIR_DELIMITER (149)	A directory delimiter is needed immediately before and after the "match directories" meta-string (""), but was not found.
DSM_RC_NO_PASS_FILE (168)	The password file is not available.
DSM_RC_UNMATCHED_QUOTE (177)	An unmatched quotation mark is in the option string.
DSM_RC_NLS_CANT_OPEN_TXT (0610)	Unable to open the message text file.
DSM_RC_INVALID_OPT (2013)	An entry in the option string is invalid.
DSM_RC_INVALID_DS_HANDLE (2014)	Invalid DSM handle.
DSM_RC_NO_OWNER_REQD (2032)	Owner parameter must be NULL when passwordaccess is set to generate.
DSM_RC_NO_NODE_REQD (2033)	Node parameter must be NULL when passwordaccess is set to generate.
DSM_RC_WRONG_VERSION (2064)	Application client's API version has a higher value than the IBM Spectrum Protect version.
DSM_RC_PASSWD_TOOLONG (2103)	The specified password is too long.
DSM_RC_NO_OPT_FILE (2220)	No configuration file is found.
DSM_RC_INVALID_KEYWORD (2221)	A keyword that is specified in an options string is invalid.
DSM_RC_PATTERN_TOO_COMPLEX (2222)	Include-exclude pattern too complex to be interpreted by IBM Spectrum Protect.
DSM_RC_NO_CLOSING_BRACKET (2223)	There is no closing bracket in the pattern.

Table 39. Return codes for dsmInitEx (continued)

Return code	Explanation
DSM_RC_INVALID_SERVER (2225)	For a multi-user environment, the server in the system configuration file was not found.
DSM_RC_NO_HOST_ADDR (2226)	Not enough information to connect to the host.
DSM_RC_MACHINE_SAME (2227)	The node name that is defined in the options file cannot be the same as the system host name.
DSM_RC_NO_API_CONFIGFILE (2228)	Cannot open the configuration file.
DSM_RC_NO_INCLEXCL_FILE (2229)	The include-exclude file was not found.
DSM_RC_NO_SYS_OR_INCLEXCL (2230)	Either the dsm.sys or the include-exclude file was not found.

Related concepts:

Client options file overview

Processing options

dsmLogEvent

The dsmLogEvent function call logs a user message (ANE4991 I) to the server log file, to the local error log, or to both. A structure of type logInfo is passed in the call. This call must be performed while at InSession state inside a session. Do not perform it within a send, get, or query. To retrieve messages logged on the server, use the query actlog command through the administrative client.

See the summary state diagram, Figure 20 on page 73.

Syntax

```
dsInt16 t dsmLogEvent
    (dsUint32 t dsmHandle,
    logInfo
                  *logInfoP);
```

Parameters

dsUint32 t dsmHandle(I)

The handle that associates this call with a previous **dsmInitEx** call.

logInfo *logInfoP (I)

Passes the message and destination. The application client is responsible for allocating storage for the structure.

The fields in the **logInfo** structure are:

message

The text of the message to be logged. This must be a null-ended string. The maximum length is DSM_MAX_RC_MSG_LENGTH.

dsmLogtype

Specifies where to log the message. Possible values include: logServer, logLocal, logBoth.

Return codes

The return code numbers are provided in parentheses ().

Table 40. Return codes for dsmLogEvent

Return code	Explanation
DSM_RC_STRING_TOO_LONG (2120)	The message string is too long.

dsmLogEventEx

The **dsmLogEventEx** function call logs a user message to the server log file, to the local error log, or to both. This call must be made while at an **InSession** state within a session. The call cannot be made within a send, get, or query call.

Summary state diagram: For an overview of the session interactions, see the summary state diagram in the following topic:

```
Figure 20 on page 73
```

The severity determines the IBM Spectrum Protect message number. To view messages that are logged on the server, use the **query actlog** command through the administrative client. Use the IBM Spectrum Protect client option, errorlogretention, to prune the client error log file if the application generates numerous client messages written to the client log, dsmLogType either logLocal or logBoth. For more information, see the IBM Spectrum Protect server documentation.

Syntax

```
extern dsInt16_t DSMLINKAGE dsmLogEventEx(
    dsUint32_t dsmHandle,
    dsmLogExIn_t *dsmLogExInP,
    dsmLogExOut_t *dsmLogExOutP
);
```

Parameters

dsUint32 t dsmHandle(I)

The handle that associates this call with a previous **dsmInitEx** call.

dsmLogExIn_t *dsmLogExInP

This structure contains the input parameters.

dsmLogSeverity severity;

This parameter is the event severity. The possible values are:

```
logSevInfo, /* information ANE4990 */
logSevWarning, /* warning ANE4991 */
logSevError, /* Error ANE4992 */
logSevSevere /* severe ANE4993 */
```

char appMsgID[8];

This parameter is a string to identify the specific application message. A suitable format is three characters that are followed by four numbers, for example: DSM0250.

dsmLogType logType;

This parameter specifies where to direct the event. The parameter has the following possible values:

logServer

- · logLocal
- logBoth

char *message;

This parameter is the text of the event message to log. The text must be a null-ended string. The maximum length is DSM_MAX_RC_MSG_LENGTH.

Restriction: Messages that go to the server must be in English. Non-English messages do not display correctly.

dsmLogExOut_t *dsmLogExOutP

This structure contains the output parameters. Currently, there are no output parameters.

Return codes

The return code numbers are provided in parentheses ().

Table 41. Return codes for dsmLogEventEx

Return code	Explanation
DSM_RC_STRING_TOO_LONG (2120)	The message string is too long.

dsmQueryAccess

The **dsmQueryAccess** function call queries the server for all access authorization rules for either backup versions or archived copies of your objects. A pointer to an array of access rules is passed in to the call, and the completed array is returned. A pointer to the number of rules is passed in to indicate how many rules are in the array.

There are no return codes that are specific to this call.

Syntax

Parameters

dsUint32 t dsmHandle (I)

The handle that associates this call with a previous **dsmInitEx** call.

qryRespAccessData **accessListP (0)

A pointer to an array of qryRespAccessData elements that the API library allocates. Each element corresponds to an access rule. The number of elements in the array is returned in the **numberOfRules** parameter. The information that is returned in each qryRespAccessData element includes the following:

Name	Description
ruleNumber	The ID for the access rule. This identifies the rule for deletion.
AccessType	The backup or archive type.
Node	The node on which you gave access.
0wner	The user to whom you gave access.
objName	The high-level, or low-level file space descriptors.

dsUint32_t *numberOfRules (0)

Returns the number of rules in the accessList array.

dsmQueryApiVersion

The **dsmQueryApiVersion** function call performs a query request for the API library version that the application client accesses.

All updates to the API are made in an upward-compatible format. Any application client with an API version or release less than, or equal to, the API library on the end user's workstation operates without change. Be aware before you proceed that should the <code>dsmQueryApiVersion</code> call return a version or version release older than that of the application clients, some API calls might be enhanced in a manner that is not supported by the end user's older version of the API.

The application API version number is stored in the dsmapitd.h header file as constants DSM_API_VERSION, DSM_API_RELEASE, and DSM_API_LEVEL.

There are no return codes that are specific to this call.

Syntax

```
void dsmQueryApiVersion (dsmApiVersion *apiVersionP);
```

Parameters

dsmApiVersion *apiVersionP (0)

This parameter is a pointer to the structure that contains the API library version, release, and level components. For example, if the library is version 1.1.0, then, after returning from the call, the fields of the structure contain the following values:

```
dsmApiVersionP->version = 1
dsmApiVersionP->release = 1
dsmApiVersionP->level = 0
```

dsmQueryApiVersionEx

The **dsmQueryApiVersionEx** function call performs a query request for the API library version that the application client accesses.

All updates to the API are made in an upward-compatible format. Any application client that has an API version or release less than or equal to the API library on the end user's workstation operates without change. See Summary of Code Changes in the README_api_enu file for exceptions to upward compatibility. If the <code>dsmQueryApiVersionEx</code> call returns a version or version release that is different from that of the application client, be aware before you proceed that some API calls might be enhanced in a manner that is not supported by the end user's older version of the API.

The application API version number is stored in the dsmapitd.h header file as constants DSM_API_VERSION, DSM_API_RELEASE, DSM_API_LEVEL, and DSM_API_SUBLEVEL.

There are no return codes that are specific to this call.

Syntax

```
void dsmQueryApiVersionEx (dsmApiVersionEx *apiVersionP);
```

Parameters

dsmApiVersionEx *apiVersionP (0)

This parameter is a pointer to the structure that contains the API library's version, release, level, and sublevel components. For example, if the library is Version 5.5.0.0, then, after returning from the call, the fields of the structure contain the following values:

- ApiVersionP->version = 5
- ApiVersionP->release = 5
- ApiVersionP->level
- ApiVersionP->subLevel = 0

dsmQueryCliOptions

The dsmQueryCliOptions function call queries important option values in the user's option files. A structure of type optStruct is passed in the call and contains the information. This call is performed before **dsmInitEx** is called, and it determines the setup before the session.

There are no return codes that are specific to this call.

Syntax

```
dsInt16 t dsmQueryCliOptions
    (optStruct
                   *optstructP);
```

Parameters

optStruct *optstructP (I/0)

This parameter passes the address of the structure that the API completes. The application client is responsible for allocating storage for the structure. On successful return, the appropriate information is entered in the fields in the structure.

The following information is returned in the **optStruct** structure:

Name	Description
dsmiDir	The value of the environment DSMI_DIR variable.
dsmiConfig	The client option file as specified by the DSMI_CONFIG environment variable.
serverName	The name of the IBM Spectrum Protect server.
commMethod	The communication method selected. See the #defines for DSM_COMM_* in the dsmapitd.h file.
serverAddress	The address of the server that is based on the communication method.
nodeName	The client node (machine) name.
compression	This field provides information regarding the compression option.
passwordAccess	The values are: bTrue for generate, and bFalse for prompt.

Related concepts:

Processing options

dsmQuerySessInfo

The dsmQuerySessInfo function call starts a query request to IBM Spectrum Protect for information related to the operation of the specified session in dsmHandle. A structure of type ApiSessInfo is passed in the call, with all available session related information entered. This call is started after a successful dsmInitEx call.

The information that is returned in the ApiSessInfo structure includes the

- Server information: port number, date and time, and type
- Client defaults: application type, delete permissions, delimiters, and transaction
- Session information: login ID, and owner
- Policy data: domain, active policy set, and retention grace period

See Appendix B, "API type definitions source files," on page 153 for information about the content of the structure that is passed and each field within it.

Syntax

```
dsInt16 t dsmQuerySessInfo (dsUint32 t
                                              dsmHandle,
  ApiSessInfo *SessInfoP);
```

Parameters

dsUint32 t dsmHandle (I)

The handle that associates this call with a previous **dsmInitEx** call.

ApiSessInfo *SessInfoP (I/0)

This parameter passes the address of the structure that the API enters. The application client is responsible for allocating storage for the structure and for completing the field entries that indicate the version of the structure that is used. On successful return, the fields in the structure are completed with the appropriate information. The adsmServerName is the name that is given in the define server command on the IBM Spectrum Protect server. If the archiveRetentionProtection field is true, the server is enabled for retention protection.

Return codes

Table 42. Return codes for dsmQuerySessInfo

Return code	Explanation
DSM_RC_NO_SESS_BLK (2006)	No server session block information.
DSM_RC_NO_POLICY_BLK (2007)	No server policy information available.
DSM_RC_WRONG_VERSION_PARM (2065)	Application client's API version is different from the IBM Spectrum Protect library version.

dsmQuerySessOptions

The dsmQuerySessOptions function call queries important option values that are valid in the specified session in dsmHandle. A structure of type optStruct is passed in the call and contains the information.

This call is started after a successful dsmInitEx call. The values that are returned might be different from the values returned on a dsmQueryCliOptions call, depending on values that are passed to the **dsmInitEx** call, primarily optString, and optFile. For information about option precedence, see "Understanding configuration and options files" on page 1.

There are no return codes that are specific to this call.

Syntax

```
dsInt16_t dsmQuerySessOptions
   (dsUint32_t dsmHandle,
                *optstructP);
   optStruct
```

Parameters

dsUint32 t dsmhandle(I)

The handle that associates this call with a previous **dsmInitEx** call.

optStruct *optstructP (I/0)

This parameter passes the address of the structure that the API completes. The application client is responsible for allocating storage for the structure. On successful return, the fields in the structure are completed with the appropriate information.

The information returned in the optStruct structure is:

Name	Description
dsmiDir	The value of the DSMI_DIR environment variable.
dsmiConfig	The dsm.opt file that the DSMI_CONFIG environment variable specifies.
serverName	The name of the IBM Spectrum Protect server stanza in the options file.
commMethod	The communication method that was selected. See the #defines for DSM_COMM_* in the dsmapitd.h file.
serverAddress	The address of the server that is based on the communication method.
nodeName	The name of the client's node (machine).
compression	The value of the compression option (bTrue=on and bFalse=off).
compressAlways	The value of the compressalways option (bTrue=on and bFalse=off).
passwordAccess	Value bTrue for generate, and bFalse for prompt.

Related concepts:

Processing options

dsmRCMsg

The dsmRCMsg function call obtains the message text that is associated with an API return code.

The **msg** parameter displays the message prefix return code in parentheses (), followed by the message text. For example, a call to dsmRCMsg might return the following:

ANS0264E (RC2300) Only root user can execute dsmChangePW or dsmDeleteFS.

For some languages where characters are different in ANSII and OEM code pages, it might be necessary to convert strings from ANSII to OEM before printing them out (for example, Eastern European single-byte character sets). The following is an example:

```
dsmRCMsg(dsmHangle, rc, msgBuf);
#ifdef WIN32
#ifndef WIN64
CharToOemBuff(msgBuf, msgBuf, strlen(msgBuf));
#endif
printf("
```

Syntax

```
dsInt16_t dsmRCMsg (dsUint32_t
                             dsmHandle,
  dsInt16_t dsmRC,
           *msg);
  char
```

Parameters

dsUint32_t dsmHandle (I)

The handle that associates this call with a previous **dsmInitEx** call.

dsInt16 t dsmRC (I)

The API return code of the associated message text. The API return codes are listed in the dsmrc.h file. See Appendix A, "API return codes source file: dsmrc.h," on page 143 for more information.

char *msg(0)

This parameter is the message text that is associated with the return code, **dsmRC**. The caller is responsible for allocating enough space for the message

The maximum length for **msg** is defined as DSM_MAX_RC_MSG_LENGTH.

On platforms that have National Language Support and a choice of language message files, the API returns a message string in the national language.

Return codes

Table 43. Return codes for dsmRCMsg

Return code	Explanation
DSM_RC_NULL_MSG (2002)	The msg parameter for dsmRCMsg call is a NULL pointer.
DSM_RC_INVALID_RETCODE (2021)	Return code that was passed to dsmRCMsg call is an invalid code.
DSM_RC_NLS_CANT_OPEN_TXT (0610)	Unable to open the message text file.

dsmRegisterFS

The dsmRegisterFS function call registers a new file space with the IBM Spectrum Protect server. Register a file space first before you can back up any data to it.

Application clients should not use the same file space names that a backup-archive client would use.

- On UNIX or Linux, run the **df** command for these names.
- On Windows, these names are generally the volume labels that are associated with the different drives on your system.

Syntax

```
dsInt16_t dsmRegisterFS (dsUint32_t
                                          dsmHandle,
  regFSData *regFilespaceP);
```

Parameters

dsUint32 t dsmHandle (I)

The handle that associates this call with a previous **dsmInitEx** call.

regFSData *regFilespaceP (I)

This parameter passes the name of the file space and associated information that you need to register with the IBM Spectrum Protect server.

Tip: The *fstype* field includes the prefix, "API:". All file space queries display this string. For example, if the user passes myfstype for fstype in dsmRegisterFS, the actual value string on the server is returned as API:myfstype when queried. This prefix distinguishes API objects from backup-archive objects.

The usable area for **fsInfo** is now DSM_MAX_USER_FSINFO_LENGTH.

Return codes

Table 44. Return codes for dsmRegisterFS

Return code	Explanation
DSM_RC_INVALID_FSNAME (2016)	Invalid file space name.
DSM_RC_INVALID_DRIVE_CHAR (2026)	Drive letter is not an alphabetic character.
DSM_RC_NULL_FSNAME (2027)	Null file space name.
DSM_RC_FS_ALREADY_REGED (2062)	File space is already registered.
DSM_RC_WRONG_VERSION_PARM (2065)	Application client's API version is different from the IBM Spectrum Protect library version.
DSM_RC_FSINFO_TOOLONG (2106)	File space information is too long.

dsmReleaseBuffer

The <code>dsmReleaseBuffer</code> function returns a buffer to IBM Spectrum Protect. The application calls <code>dsmReleaseBuffer</code> after a <code>dsmGetDataEx</code> was called and the application has moved all the data out of the buffer and is ready to release it. <code>dsmReleaseBuffer</code> requires that <code>dsmInitEx</code> was called with the <code>UseTsmBuffers</code> set to <code>btrue</code> and a non-zero value was provided for <code>numTsmBuffers</code>. <code>dsmReleaseBuffer</code> should also be called if the application is about to call <code>dsmTerminate</code> and it still holds data buffers.

dsmReleaseBufferSyntax

Parameters

releaseBufferIn t * dsmReleaseBufferInP (I)

This structure contains the following input parameters.

```
dsUint32_t dsmHandle (I)
```

The handle that associates this call with a previous **dsmInitEx** call.

dsUint8 t tsmBufferHandle(I)

The handle that identifies this buffer.

char *dataPtr(I)

The address to which the application is written.

Return codes

The return code numbers are provided in parentheses ().

Table 45. Return codes for dsmReleaseBuffer

Return code	Explanation
DSM_RC_BAD_CALL_SEQUENCE	The call was not issued in the proper state.
DSM_RC_INVALID_TSMBUFFER	The handle or the value of dataPtr are invalid.
DSM_RC_BUFF_ARRAY_ERROR	A buffer array error occurred.

dsmRenameObj

The <code>dsmRenameObj</code> function call renames the high-level or low-level object name. For backup objects, pass in the current object name and changes either for high-level or low-level object names. For archive objects, pass in the current object file space name and object ID, and changes either for high-level or low-level object names. Use this function call within <code>dsmBeginTxn</code> and <code>dsmEndTxn</code> calls.

The merge flag determines whether or not a duplicate backup object name is merged with the existing backups. If the new name corresponds to an existing object and merge is true, the current object is converted to the new name and it becomes the active version of the new name while the existing active object that had that name becomes the top most inactive copy of the object. If the new name corresponds to an existing object and merge is false, the function then returns the return code, DSM_RC_ABORT_DUPLICATE_OBJECT.

Restrictions:

Only the owner of the object can rename it.

Ι Ι • The dsmRenameObj function is not supported if data retention protection is enabled on the IBM Spectrum Protect server or if you are connected to the IBM Spectrum Protect for Data Retention server.

The **dsmRenameObj** function call tests for these merge conditions:

- The current dsm0bjName object and the new high-level or low-level object must match on owner, copy group, and management class.
- The current dsm0bjName must have been backed up more recently than the currently active object with the new name.
- There must be only an active copy of the current dsm0bjName with no inactive copies.

Syntax

```
dsInt16_t dsmRenameObj (dsmRenameIn_t
                                         *dsmRenameInP,
                        dsmRenameOut_t
                                       *dsmRenameOutP);
```

Parameters

dsUint32 t dsmHandle (I)

The handle that associates this call with a previous **dsmInitEx** call.

dsmRenameIn_t *dsmRenameInP

This structure contains the input parameters.

dsUint8 t repository (I);

This parameter indicates whether the file space to delete is in the backup repository or the archive repository.

dsmObjName *objNameP (I);

This parameter is a pointer to the structure that contains the current file space name, high-level object name, low-level object name, and object type.

char newHl [DSM MAX HL LENGTH + 1];

This parameter specifies the new high-level name.

char newLl [DSM MAX LL LENGTH + 1];

This parameter specifies the new low-level name.

dsBool_t merge;

This parameter determines whether or not a backup object is merged with duplicate named objects. The values are either true or false.

ObjID;

The object ID for archive objects.

dsmRenameOut t *dsmRnameOutP

This structure contains the output parameters.

Note: There are no output parameters.

Return codes

Table 46. Return codes for dsmRenameObj

Return code	Explanation
DSM_RC_ABORT_MERGE_ERROR (45)	Server detected a merge error.
DSM_RC_ABORT_DUPLICATE_OBJECT (32)	Object already exists and merge is false.

Table 46. Return codes for dsmRenameObj (continued)

Return code	Explanation
DSM_RC_ABORT_NO_MATCH (2)	Object not found.
DSM_RC_REJECT_SERVER_DOWNLEVEL (58)	The IBM Spectrum Protect server must be at V3.7.4.0 or later for this function to work.

dsmRequestBuffer

The dsmRequestBuffer function returns a buffer to IBM Spectrum Protect. The application calls dsmRequestBuffer after a dsmGetDataEx was called and the application has moved all the data out of the buffer and is ready to release it.

dsmReleaseBuffer requires that **dsmInitEx** was called with the *UseTsmBuffers* set to *btrue* and a non-zero value was provided for *numTsmBuffers*. **dsmReleaseBuffer** should also be called if the application is about to call **dsmTerminate** and it still holds IBM Spectrum Protect buffers.

Syntax

Parameters

getBufferIn_t * dsmRequestBufferInP (I)

This structure contains the following input parameter:

dsUint32 t dsmHandle

The handle that identifies the session and associates it with a previous **dsmInitEx** call.

getBufferOut_t *dsmRequestBufferOut P (0)

This structure contains the output parameters.

dsUint8 t tsmBufferHandle(0)

The handle that identifies this buffer.

char *dataPtr(0)

The address to which application is written.

dsUint32_t *bufferLen(0)

Maximum number of bytes that can be written to this buffer.

Return codes

Table 47. Return codes for dsmRequestBuffer

Return code	Explanation
DSM_RC_BAD_CALL_SEQUENCE (33)	The call was not issued in the proper state.
DSM_RC_SENDDATA_WITH_ZERO_SIZE (34)	If the object being sent is 0 length, no calls to dsmReleaseBuffer are allowed.
DSM_RC_BUFF_ARRAY_ERROR (121)	A valid buffer could not be obtained.

dsmRetentionEvent

The dsmRetentionEvent function call sends a list of object IDs to the IBM Spectrum Protect server, with a retention event operation to be performed on these objects. Use this function call within **dsmBeginTxn** and **dsmEndTxn** calls.

Note: The server must be at version 5.2.2.0 or later for this function to work.

The maximum number of objects in a call is limited to the value of max0bjPerTxn that is returned in the *ApisessInfo* structure from a **dsmQuerySessInfo** call.

Only an owner of an object can send an event on that object.

The following events are possible:

eventRetentionActivate

Can be issued only for objects that are bound to an event based management class. Sending this event activates the event for this object and the state of the retention for this object changes from DSM_ARCH_RETINIT_PENDING to DSM_ARCH_RETINIT_STARTED.

eventHoldObj

This event issues a retention or deletion hold on the object so that, until a release is issued, the object is not expired and cannot be deleted.

eventReleaseObj

This event can only be issued for an object that has a value of DSM_ARCH_HELD_TRUE in the **objectHeld** field and removes the hold on the object resuming the original retention policy.

Before you send dsmRetentionEvent, send the query sequence that is described in "Querying the IBM Spectrum Protect system" on page 31 to obtain the information for the object. The call to dsmGetNextQObj returns a data structure named gryRespArchiveData for archive gueries. This data structure contains the information that is needed for dsmRetentionEvent.

Syntax 1

```
extern dsInt16 t DSMLINKAGE dsmRetentionEvent(
);
```

Parameters

dsmRetentionEventIn t *dsmRetentionEventP

This structure contains the following input parameters:

dsUint16_t stVersion;

This parameter indicates the structure version.

```
dsUint32 t dsmHandle (I)
```

The handle that associates this call with a previous **dsmInitEx** call.

dsmEventType_t evenType (I);

This parameter indicates the event type. See the beginning of this section for the meaning of these possible values: eventRetentionActivate, eventHoldObj, eventReleaseObj

dsmObjList_t objList;

This parameter indicates a list of object IDs to signal.

Return codes

The return code numbers are provided in parentheses ().

Table 48. Return codes for dsmRetentionEvent

Return code	Explanation
DSM_RC_ABORT_NODE_NOT_AUTHORIZED (36)	The node or user does not have proper authority.
DSM_RC_ABORT_TXN_LIMIT_EXCEEDED (249)	Too many objects in the transaction.
DSM_RC_ABORT_OBJECT_ALREADY_HELD (250)	Object is already held, cannot issue another hold.
DSM_RC_REJECT_SERVER_DOWNLEVEL (58)	The server must be at V5.2.2.0 or later for this function to work.

dsmSendBufferData

The dsmSendBufferData function call sends a byte stream of data to IBM Spectrum Protect through a buffer that was provided in a previous dsmReleaseBuffer call. The application client can pass any type of data for storage on the server. Usually this data are file data, but it is not limited to file data. You can call dsmSendBufferData several times, if the byte stream of data that you are sending is large. Regardless of whether the call succeeds or fails, the buffer is released.

Restriction: When you use the useTsmBuffers option, even if an object is included for compression, the object is not compressed.

Syntax

```
dsInt16_t dsmSendBufferData
                             (sendBufferDataIn t
                                                       *dsmSendBufferDataExInP.
                              sendBufferDataOut t
                                                       *dsmSendBufferDataOutP);
```

Parameters

sendBufferDataIn t * dsmSendBufferDataInP (I)

This structure contains the following input parameters.

dsUint32 t dsmHandle (I)

The handle that associates this call with a previous **dsmInitEx** call.

dsUint8 t tsmBufferHandle(I)

The handle that identifies the buffer to send.

char *dataPtr(I)

The address to which application data was written.

dsUint32 t numBytes(I)

The actual number of bytes written by the application (should always be less than the value provided in dsmReleaseBuffer).

Return codes

Table 49. Return codes for dsmSendBufferData

Return code	Explanation
DSM_RC_BAD_CALL_SEQUENCE (2041)	The call was not issued in the proper state.
DSM RC INVALID TSMBUFFER (2042)	The handle or the value of dataPtr are invalid.

Table 49. Return codes for dsmSendBufferData (continued)

Return code	Explanation
DSM_RC_BUFF_ARRAY_ERROR (2045)	A buffer array error occurred.
DSM_RC_TOO_MANY_BYTES (2043)	The value of <i>numBytes</i> is bigger than the size of the buffer provided in the dsmReleaseBuffer call.

dsmSendData

The dsmSendData function call sends a byte stream of data to IBM Spectrum Protect through a buffer. The application client can pass any type of data for storage on the server. Usually, these data are file data, but are not limited to such. You can call dsmSendData several times, if the byte stream of data that you want to send is large.

Restriction: The application client cannot reuse the buffer that is specified in dsmSendData until the dsmSendData call returns.

Tip: If IBM Spectrum Protect returns code 157 (DSM_RC_WILL_ABORT), start a call to dsmEndSendObj and then to dsmEndTxn with a vote of DSM_VOTE_COMMIT. The application then receives return code 2302

(DSM_RC_CHECK_REASON_CODE) and passes the reason code back to the application user. This informs the user why the server is ending the transaction.

Syntax

dsInt16 t dsmSendData (dsUint32 t dsmHandle, DataBlk *dataBlkPtr);

Parameters

dsUint32_t dsmHandle (I)

The handle that associates this call with a previous **dsmInitEx** call.

DataBlk *dataBlkPtr (I/0)

This parameter points to a structure that includes both a pointer to the buffer from which the data are to be sent, as well as the size of the buffer. On return, this structure contains the number of bytes that is actually transferred. See Appendix B, "API type definitions source files," on page 153 for the type definition.

Return codes

Table 50. Return codes for dsmSendData

Return code	Explanation
DSM_RC_NO_COMPRESS_MEMORY (154)	Insufficient memory available to perform data compression or expansion.
DSM_RC_COMPRESS_GREW (155)	During compression the compressed data grew in size compared to the original data.
DSM_RC_WILL_ABORT (157)	An unknown and unexpected error occurred, causing the transaction to halt.
DSM_RC_WRONG_VERSION_PARM (2065)	Application client's API version is different than the IBM Spectrum Protect library version.

Table 50. Return codes for dsmSendData (continued)

Return code	Explanation
DSM_RC_NEEDTO_ENDTXN (2070)	Need to end the transaction.
DSM_RC_OBJ_EXCLUDED (2080)	The include-exclude list excludes the object.
DSM_RC_OBJ_NOBCG (2081)	The object has no backup copy group and will not be sent to the server.
DSM_RC_OBJ_NOACG (2082)	The object has no archive copy group and is not sent to the server.
DSM_RC_SENDDATA_WITH_ZERO_SIZE (2107)	The object cannot send data with a zero byte sizeEstimate.

dsmSendObj

The **dsmSend0bj** function call starts a request to send a single object to storage. Multiple dsmSendObj calls and associated dsmSendData calls can be made within the bounds of a transaction for performance reasons.

The **dsmSend0bj** call processes the data for the object as a byte stream passed in memory buffers. The dataBlkPtr parameter in the dsmSendObj call permits the application client to either:

- Pass the data and the attributes (the attributes are passed through the **objAttrPtr**) of the object in a single call.
- Specify part of the object data through the **dsmSendObj** call and the remainder of the data through one or more dsmSendData calls.

Alternatively, the application client can specify only the attributes through the dsmSend0bj call and specify the object data through one or more calls to dsmSendData. For this method, set dataBlkPtr to NULL on the dsmSendObj call.

Tip: For certain object types, byte stream data might not be associated with the data; for example, a directory entry with no extended attributes.

Before dsmSendObj is called, a preceding dsmBindMC call must be made to properly bind a management class to the object that you want to back up or archive. The API keeps this binding so that it can associate the proper management class with the object when it is sent to the server. If you permit the management class that is bound on a dsmSendObj call to default for an object type of directory (DSM_OBJ_DIRECTORY), the default might not be the default management class. Instead, the management class with the greatest retention time is used. If more than one management class exists with this retention time, the first one that is encountered is used.

Follow all object data that is sent to storage with a **dsmEndSendObj** call. If you do not have object data to send to the server, or all data was contained within the dsmSend0bj call, start a dsmEndSend0bj call before you can start another dsmSend0bj call. If multiple data sends were required through the dsmSendData call, the dsmEndSendObj follows the last send to indicate the state change.

Tip: If IBM Spectrum Protect returns code 157 (DSM_RC_WILL_ABORT), start a call to dsmEndTxn with a vote of DSM_VOTE_COMMIT. The application receives return code 2302 (DSM_RC_CHECK_REASON_CODE) and passes the reason code back to the application user. This informs the user why the server is ending the transaction.

If the reason code is 11 (DSM_RS_ABORT_NO_REPOSIT_SPACE), it is possible that the *sizeEstimate* is too small for the actual amount of data. The application needs to determine a more accurate sizeEstimate and send the data again.

Syntax

```
dsInt16 t dsmSendObj (dsUint32 t
                                    dsmHandle,
  dsmSendType sendType,
           *sendBuff,
  void
  dsmOb.jName *ob.jNameP.
  ObjAttr *objAttrPtr,
  DataB1k
          *dataBlkPtr);
```

Parameters

dsUint32 t dsmHandle (I)

The handle that associates this call with a previous **dsmInitEx** call.

dsmSendType sendType (I)

This parameter specifies the type of send that is being performed. Possible values include:

Name	Description
stBackup	A backup object that is sent to the server.
stArchive	An archive object that is sent to the server.
stBackupMountWait	A backup object for which you want the server to wait until the necessary device, such as a tape, is mounted.
stArchiveMountWait	An archive object for which you want the server to wait until the necessary device, such as a tape, is mounted.

Note: Use the MountWait types if there is any possibility that your application user might send data to a tape.

void *sendBuff (I)

This parameter is a pointer to a structure that contains other information specific to the **sendType** on the call. Currently, only a **sendType** of **stArchive** has an associated structure. This structure is called sndArchiveData and it contains the archive description.

dsmObjName *objNameP (I)

This parameter is a pointer to the structure that contains the file space name, high-level object name, low-level object name, and object type. See "Object names and IDs" on page 21 for more information.

ObjAttr *objAttrPtr (I)

This parameter passes object attributes of interest to the application. See Appendix B, "API type definitions source files," on page 153 for the type definition.

The attributes are:

- **owner** refers to the owner of the object. Determining whether the owner is declared to be a specific name or an empty string is important when getting the object back from IBM Spectrum Protect storage. See "Accessing objects as session owner" on page 23 for more information.
- **sizeEstimate** is a best estimate of the total size of the data object to send to the server. Be as accurate as possible on this size, because the server uses this attribute for efficient space allocation and object placement within its storage resources.

If the size estimate that you specified is significantly smaller than the actual number of bytes that are sent, the server might have difficulty allocating enough space and end the transaction with a reason code of 11 (DSM_RS_ABORT_NO_REPOSIT_SPACE).

Note: The size estimate is for the total size of the data object in bytes. Objects with a size smaller than DSM_MIN_COMPRESS_SIZE do not compress.

If your object has no bit data (only the attribute information from this call), the **sizeEstimate** should be zero.

Note: Starting with Version 5.1.0, the copy destination within a transaction is not checked for consistency on zero-length objects.

objCompressed is a Boolean value that states whether or not the object data have already been compressed.

If the object is compressed (object compressed=bTrue), IBM Spectrum Protect does not try to compress it again. If it is not compressed, IBM Spectrum Protect decides whether to compress the object, based on the values of the compression option set by the administrator and set in the API configuration

If your application plans to use partial object restore or retrieve, you cannot compress the data while sending it. To enforce this, set ObjAttr.objCompressed to bTrue.

• **objInfo** saves information about the particular object.

Restriction: Information is not stored here automatically. When this attribute is used, you must set the attribute, objInfoLength, to show the length of objInfo.

- mcNameP contains the name of a management class that overrides the management class that is obtained from dsmBindMC.
- disableDeduplication is a Boolean value. When it is set to true, this object is not deduplicated by the client.

DataBlk *dataBlkPtr (I/0)

This parameter points to a structure that includes both a pointer to the buffer of data that is to be backed up or archived and the size of that buffer. This parameter applies to dsmSend0bj only. If you want to begin sending data on a subsequent dsmSendData call, rather than on the dsmSendObj call, set the buffer pointer in the DataBlk structure to NULL. On return, this structure contains the number of bytes that is actually transferred. See Appendix B, "API type definitions source files," on page 153 for the type definition.

Return codes

Table 51. Return codes for dsmSendObj

Return code	Explanation
DSM_RC_NO_COMPRESS_MEMORY (154)	Insufficient memory available to perform data compression or expansion.
DSM_RC_COMPRESS_GREW (155)	During compression, the compressed data grew in size compared to the original data.

Table 51. Return codes for dsmSendObj (continued)

Return code	Explanation
DSM_RC_WILL_ABORT (157)	An unknown and unexpected error occurred, causing the transaction to be halted.
DSM_RC_TL_NOACG (186)	The management class for this file does not have a valid copy group for the send type.
DSM_RC_NULL_OBJNAME (2000)	Null object name.
DSM_RC_NULL_OBJATTRPTR (2004)	Null object attribute pointer.
DSM_RC_INVALID_OBJTYPE (2010)	Invalid object type.
DSM_RC_INVALID_OBJOWNER (2019)	Invalid object owner.
DSM_RC_INVALID_SENDTYPE (2022)	Invalid send type.
DSM_RC_WILDCHAR_NOTALLOWED (2050)	Wildcard characters not allowed.
DSM_RC_FS_NOT_REGISTERED (2061)	File space not registered.
DSM_RC_WRONG_VERSION_PARM (2065)	Application client's API version is different from the IBM Spectrum Protect library version.
DSM_RC_NEEDTO_ENDTXN (2070)	Need to end transaction.
DSM_RC_OBJ_EXCLUDED (2080)	The include-exclude list excluded the object.
DSM_RC_OBJ_NOBCG (2081)	The object has no backup copy group, and it is not sent to the server.
DSM_RC_OBJ_NOACG (2082)	The object has no archive copy group, and it is not sent to the server.
DSM_RC_DESC_TOOLONG (2100)	Description is too long.
DSM_RC_OBJINFO_TOOLONG (2101)	Object information is too long.
DSM_RC_HL_TOOLONG (2102)	High-level qualifier is too long.
DSM_RC_FILESPACE_TOOLONG (2104)	File space name is too long.
DSM_RC_LL_TOOLONG (2105)	Low-level qualifier is too long.
DSM_RC_NEEDTO_CALL_BINDMC (2301)	dsmBindMC must be called first.

dsmSetAccess

The dsmSetAccess function call gives other users or nodes access to backup versions or archived copies of your objects, access to all your objects, or access to a selective set. When you give access to another user, that user can query, restore, or retrieve your files. This command supports wildcards for the following fields: fs, hl, ll, node, owner.

Note: You cannot give access to both backup versions and archive copies by using a single command. You must specify either backup or archive.

Syntax

```
dsInt16_t DSMLINKAGE dsmSetAccess
        (dsUint32 t
                            dsmHandle,
        dsmSetAccessType
                            accessType,
        dsmObjName
                            *objNameP,
        char
                            *node,
        char
                            *owner);
```

Parameters

dsUint32 t dsmHandle (I)

The handle that associates this call with a previous **dsmInitEx** call.

dsmAccessType accessType (I)

This parameter specifies the type of objects for which you want to give access. Possible values include:

Name	Description
atBackup	Specifies that access is being set to backup objects.

atArchive Specifies that the access is being set for archive objects.

dsmObjName *objNameP (I)

This parameter is a pointer to the structure that contains the file space name, the high-level object name, and the low-level object name.

Note: To specify all file spaces, use an asterisk (*) for the file space name.

char *node (I)

This parameter is a pointer to the node name for which access is given. For any node, specify an asterisk (*).

char *owner (I)

This parameter is a pointer to the user name on the node to which you gave access. For all users, specify an asterisk (*).

Return codes

The return code numbers are provided in parentheses ().

Table 52. Return codes for dsmSetAccess

Return code	Explanation
DSM_RC_INVALID_ACCESS_TYPE (2110)	Invalid access type specified.
DSM_RC_FILE_SPACE_NOT_FOUND (124)	Specified file space was not found on the server.
DSM_RC_QUERY_COMM_FAILURE (2111)	Communication error during server query.
DSM_RC_NO_FILES_BACKUP (2112)	No files were backed up for this file space.
DSM_RC_NO_FILES_ARCHIVE (2113)	No files were archived for this file space.
DSM_RC_INVALID_SETACCESS (2114)	Invalid formulation of set access.

dsmSetUp

The dsmSetUp function call overwrites environment variable values. Call dsmSetUp before dsmInitEx. The values that were passed in the envSetUp structure overwrite any existing environment variables or defaults. If you specify NULL for a field, values are taken from the environment. If you do not set a value, the values are taken from the defaults.

Requirements:

- 1. If you use dsmSetUp, always call dsmTerminate before dsmCleanUp.
- 2. API instrumentation can only be activated if the testflag INSTRUMENT: API is set in the configuration file and the dsmSetUp or dsmCleanUp calls are used in the application.

Syntax

```
dsInt16 t DSMLINKAGE dsmSetUp
          (dsBool_t mtFlag,
  envSetUp *envSetUpP);
```

Parameters

dsBool_t mtFlag (I)

This parameter specifies if the API will be used in a single thread, or a multithread mode. Values include:

DSM SINGLETHREAD DSM MULTITHREAD

Requirement: The multithread flag must be on for LAN-free data transfer to occur.

envSetUp *envSetUpP(I)

This parameter is a pointer to the structure that holds the overwrite values. Specify NULL if you do not want to override existing environment variables. The fields in the **envSetUp** structure include:

Name	Description
dsmiDir	A fully-qualified directory path that contains a message file on
	UNIX or Linux. It also specifies the dsm.sys directories.
dsmiConfig	The fully-qualified name of the client options file.
dsmi Log	The fully-qualified path of the error log directory.
argv	Pass the argv[0] name of the calling program if the application must run with authorized user authority. See "Controlling access to password files" on page 19 for more information.
1 ogName	The file name for an error log if the application does not use dsierror.log.
inclExclCaseSensitive	Indicates whether include/exclude rules are case-sensitive or case-insensitive. This parameter can be used on Windows only, it is ignored elsewhere.

Return codes

The return code numbers are provided in parentheses ().

Table 53. Return codes for dsmSetUp

Return code	Explanation
DSM_RC_ACCESS_DENIED (106)	Access to the specified file or directory is denied.
DSM_RC_INVALID_OPT (0400)	An invalid option was found.
DSM_RC_NO_HOST_ADDR (0405)	The TCPSERVERADDRESS for this server is not defined in the server name stanza in the system options file.
DSM_RC_NO_OPT_FILE (0406)	The options file specified by filename cannot be found.
DSM_RC_MACHINE_SAME (0408)	The NODENAME defined in the options file cannot be the same as the system <code>HostName</code> .
DSM_RC_INVALID_SERVER (0409)	The system options file does not contain the SERVERNAME option.
DSM_RC_INVALID_KEYWORD (0410)	An invalid option keyword was found in the dsmInitEx configuration file, the option string, dsm.sys, or dsm.opt.
DSM_RC_PATTERN_TOO_COMPLEX (0411)	The include or exclude pattern issued is too complex to be accurately interpreted by IBM Spectrum Protect.

Table 53. Return codes for dsmSetUp (continued)

Return code	Explanation
DSM_RC_NO_CLOSING_BRACKET (0412)	The include or exclude pattern is incorrectly constructed. The closing bracket is missing.
DSM_RC_NLS_CANT_OPEN_TXT (0610)	The system is unable to open the message text file.
DSM_RC_NLS_INVALID_CNTL_REC (0612)	The system is unable to use the message text file.
DSM_RC_NOT_ADSM_AUTHORIZED (0927)	You must be the authorized user to have multithreading and passwordaccess generate.
DSM_RC_NO_INCLEXCL_FILE (2229)	The include-exclude file was not found.
DSM_RC_NO_SYS_OR_INCLEXCL (2230)	Either the dsm.sys or the include-exclude file was not found.

dsmTerminate

The **dsmTerminate** function call ends a session with the IBM Spectrum Protect server and cleans up the IBM Spectrum Protect environment.

Syntax

There are no return codes that are specific for this call. dsInt16 t dsmTerminate (dsUint32 t dsmHandle);

Parameters

dsUint32_t dsmHandle (I)

The handle that associates this call with a previous **dsmInitEx** call.

dsmUpdateFS

The **dsmUpdateFS** function call updates a file space in IBM Spectrum Protect storage. This update ensures that the administrator has a current record of your file space.

Syntax

```
dsInt16_t dsmUpdateFS (dsUint32_t dsmHandle,
    char *fs,
    dsmFSUpd *fsUpdP,
    dsUint32 t fsUpdAct);
```

Parameters

dsUint32 t dsmHandle (I)

The handle that associates this call with a previous **dsmInitEx** call.

char *fs (I)

This parameter is a pointer to the file space name.

dsmFSUpd *fsUpdP (I)

This parameter is a pointer to the structure that has the correct fields for the update that you want. Complete only those fields that need updating.

dsUint32 t fsUpdAct (I)

A 2-byte bit map that indicates which of the fields to update. The bit masks have the following values:

- DSM FSUPD FSTYPE
- DSM_FSUPD_FSINFO

Tip: For Windows operating systems, the drive letter value from **dsmDOSAttrib** is also updated when **FSINFO** is selected.

- DSM_FSUPD_OCCUPANCY
- DSM_FSUPD_CAPACITY
- DSM FSUPD BACKSTARTDATE
- DSM FSUPD BACKCOMPLETEDATE

For a description of these bit masks, see the DSM_FSUPD definitions in the following topic: Appendix B, "API type definitions source files," on page 153.

Return codes

The following table lists return codes for the **dsmUpdateFS** function call.

Table 54. Return codes for dsmUpdateFS

Return code	Return code number	Description
DSM_RC_FS_NOT_REGISTERED	2061	File space name is not registered.
DSM_RC_WRONG_VERSION_PARM	2065	The API version of the application client is different from the IBM Spectrum Protect library version.
DSM_RC_FSINFO_TOOLONG	2106	File space information is too long.

dsmUpdateObj

The <code>dsmUpdateObj</code> function call updates the meta information associated with an active backup or archive object already on the server. The application bit data is not affected. To update an object, you must give a specific non-wildcard name. To update an archived object, set the <code>dsmSendType</code> to <code>stArchive</code>. Only the latest named archive object is updated.

You can only start the **dsmUpdateObj** call in the session state; it cannot be called inside a transaction because it performs its own transaction. And, you can update only one object at a time.

Restriction: On a UNIX or Linux operating system, if you change the owner field, you cannot query or restore the object unless you are the root user.

Syntax

```
dsInt16_t dsmUpdate0bj
  (dsUint32_t dsmHandle,
   dsmSendType sendType,
  void *sendBuff,
  dsmObjName *objNameP,
  ObjAttr *objAttrPtr, /* objInfo */
  dsUint16 t objUpdAct); /* action bit vector */
```

Parameters

The field descriptions are the same as those in **dsmSendObj**, with the following exceptions:

```
dsmObjName *objNameP (I)
```

You cannot use a wildcard.

```
ObjAttr *objAttrPtr (I)
```

The **objCompressed** field is ignored for this call.

Other differences are:

- owner. If you specify a new owner field, the owner changes.
- **sizeEstimate**. If you specify a non-zero value it should be the actual amount of data sent, in bytes. The value is stored in the IBM Spectrum Protect metadata for future use.
- **objInfo**. This attribute contains the new information to be placed in the **objInfo** field. Set the **objInfoLength** to the length of the new **obiInfo**.

dsUint16 t objUpdAct

The bit masks and possible actions for **objUpdAct** are:

DSM_BACKUPD_MC

Updates the management class for the object.

DSM_BACKUPD_OBJINFO

Updates objInfo, objInfoLength, and sizeEstimate.

DSM_BACKUPD_OWNER

Updates the owner of the object.

DSM ARCHUPD DESCR

Updates the **Description** field. Enter the value for the new description through the **SendBuff** parameter. See the sample program for proper use.

DSM_ARCHUPD_OBJINFO

Updates objInfo, objInfoLength, and sizeEstimate.

DSM ARCHUPD OWNER

Updates the owner of the object.

Return codes

The return code numbers are provided in parentheses ().

Table 55. Return codes for dsmUpdateObj

Return code	Explanation
DSM_RC_INVALID_ACTION (2232)	Invalid action.
DSM_RC_FS_NOT_REGISTERED (2061)	File space not registered.
DSM_RC_BAD_CALL_SEQUENCE (2041)	Sequence of calls is invalid.
DSM_RC_WILDCHAR_NOTALLOWED (2050)	Wildcard characters are not allowed.
DSM_RC_ABORT_NO_MATCH (2)	Previous query does not match.

dsmUpdateObjEx

The <code>dsmUpdateObjEx</code> function call updates the meta information that is associated with an active backup or archive object that is on the server. The application bit data is not affected. To update an object, you must specify a non-wildcard name, or you can specify the object ID to update a specific archived object. You cannot use wildcard characters when specifying the name. To update a backup object, set the <code>dsmSendType</code> parameter to <code>stBackup</code>. To update an archived object, set the <code>dsmSendType</code> parameter to <code>stArchive</code>.

You can only start the dsmUpdateObjEx call in the session state; it cannot be called inside a transaction because it performs its own transaction. You can update only one object at a time.

Restriction: On a UNIX or Linux operating system, if you change the owner field, you cannot query or restore the object unless you are the root user. Only the current active version of a backup object can be updated.

Syntax

```
dsInt16 t dsmUpdateObjEx
    (dsmUpdateObjExIn_t *dsmUpdateObjExInP,
  dsmUpdateObjExOut_t *dsmUpdateObjExOutP);
```

Parameters

dsmUpdateObjExIn_t *dsmUpdateObjExInP

This structure contains the following input parameters:

dsUint16 t stVersion (I)

The current version of the structure that is used.

dsUint32 t dsmHandle (I)

The handle that associates this call with a previous **dsmInitEx** call.

dsmSendType sendType (I)

The type of send that is being performed. The value can be:

stBackup

A backup object that is sent to the server.

stArchive

An archive object that is sent to the server.

dsmObjName *objNameP (I)

A pointer to the structure that contains the filespace name, high-level object name, low-level object name, and object type. You cannot use a wildcard.

ObjAttr *objAttrPtr (I)

Passes object attributes to the application. The values that are updated depend on the flags in the **objUpdAct** field. The **objCompressed** attribute is ignored for this call.

The attributes are:

- **owner** changes the owner if a new name is entered.
- **sizeEstimate** is the actual amount of data that is sent in bytes. The value is stored in the IBM Spectrum Protect meta data for future use.
- **objCompressed** is a Boolean value that states whether or not the object data have already been compressed.
- **objInfo** is an attribute that contains the new information to be placed in the **objInfo** field. Set the **objInfoLength** to the length of the new objInfo.
- **mcNameP** contains the name of a management class that overrides the management class that is obtained from dsmBindMC.

dsUint32 t objUpdAct

Specifies the bit masks and actions for **objUpdAct** are:

DSM BACKUPD MC

Updates the management class for the object.

DSM_BACKUPD_OBJINFO

Updates the information object (objInfo), the length of the information object (objInfoLength), and the amount of data that is sent (sizeEstimate) for the backup object.

DSM_BACKUPD_OWNER

Updates the owner for the backup object.

DSM_ARCHUPD_DESCR

Updates the **Description** field for the archive object. Enter the value for the new description through the **sendBuff** parameter.

DSM_ARCHUPD_OBJINFO

Updates the information object (objInfo), the length of the information object (objInfoLength), and the amount of data that is sent (sizeEstimate) for the archive object.

DSM_ARCHUPD_OWNER

Updates the owner of the archive object.

ObjID archObjId

Specifies the unique object ID for a specific archive object. Because multiple archive objects can have the same name, this parameter identifies a specific one. You can obtain the object ID by using a query archive call.

dsmUpdateObjExOut_t *dsmUpdateObjExOutP

This structure contains the output parameter:

dsUint16_t stVersion (I)

The current version of the structure that is used.

Return codes

The return code numbers are provided in parentheses () in the following table.

Table 56. Return codes for dsmUpdateObjEx

Return code	Explanation
DSM_RC_INVALID_ACTION (2012)	Invalid action.
DSM_RC_FS_NOT_REGISTERED (2061)	File space not registered.
DSM_RC_BAD_CALL_SEQUENCE (2041)	Sequence of calls is invalid.
DSM_RC_WILDCHAR_NOTALLOWED (2050)	Wildcard characters are not allowed.
DSM_RC_ABORT_NO_MATCH (2)	Previous query does not match.

Appendix A. API return codes source file: dsmrc.h

The dsmrc.h header file contains all return codes that the API can return to an application.

The information that is provided here contains a point-in-time copy of the dsmrc.h file that is distributed with the API. View the file in the API distribution package for the latest version.

```
* Tivoli Storage Manager
* API Client Component
* (C) Copyright IBM Corporation 1993,2010
         ***********************************
/* Header File Name: dsmrc.h
/* Descriptive-name: Return codes from Tivoli Storage Manager APIs
{\tt \#ifndef\_H\_DSMRC}
#define H DSMRC
#ifndef DSMAPILIB
#ifndef H ANSMACH
typedef int RetCode;
#endif
#endif
                                           0 /* successful completion
#define DSM RC SUCCESSFUL
#define DSM_RC_OK
                                           0 /* successful completion
#define DSM RC UNSUCCESSFUL
                                           -1 /* unsuccessful completion */
/* dsmEndTxn reason code */
#define DSM_RS_ABORT_SYSTEM_ERROR
                                                1
#define DSM RS ABORT NO MATCH
#define DSM_RS_ABORT_BY_CLIENT
#define DSM_RS_ABORT_ACTIVE_NOT_FOUND
                                                3
#define DSM_RS_ABORT_NO_DATA
#define DSM_RS_ABORT_BAD_VERIFIER
#define DSM RS ABORT NODE IN USE
#define DSM_RS_ABORT_EXPDATE_TOO_LOW
#define DSM_RS_ABORT_DATA_OFFLINE
                                                8
#define DSM_RS_ABORT_EXCLUDED_BY_SIZE
#define DSM_RS_ABORT_NO_STO_SPACE_SKIP
#define DSM_RS_ABORT_NO_REPOSIT_SPACE
                                                11
                                                DSM RS ABORT NO STO SPACE SKIP
#define DSM_RS_ABORT_MOUNT_NOT_POSSIBLE
#define DSM_RS_ABORT_SIZESTIMATE_EXCEED
                                                12
                                                13
#define DSM_RS_ABORT_DATA_UNAVAILABLE
#define DSM_RS_ABORT_RETRY
#define DSM_RS_ABORT_NO_LOG_SPACE
                                                15
                                                16
#define DSM_RS_ABORT_NO_DB_SPACE
                                                17
#define DSM_RS_ABORT_NO_MEMORY
                                                18
#define DSM_RS_ABORT_FS_NOT_DEFINED
#define DSM_RS_ABORT_NODE_ATREADY_DEFED
#define DSM_RS_ABORT_NO_DEFAULT_DOMAIN
                                                20
                                                21
                                                22
#define DSM_RS_ABORT_INVALID_NODENAME
#define DSM_RS_ABORT_INVALID_POL_BIND
                                                23
#define DSM_RS_ABORT_DEST_NOT_DEFINED
#define DSM_RS_ABORT_WAIT_FOR_SPACE
                                                25
                                                26
#define DSM_RS_ABORT_NOT_AUTHORIZED
                                                27
#define DSM_RS_ABORT_RULE_ALREADY_DEFED
                                                28
#define DSM_RS_ABORT_NO_STOR_SPACE_STOP
                                                29
#define DSM_RS_ABORT_LICENSE_VIOLATION
                                                30
```

```
#define DSM RS ABORT EXTOBJID ALREADY EXISTS 31
#define DSM_RS_ABORT_DUPLICATE_OBJECT
#define DSM_RS_ABORT_INVALID_OFFSET
                                                          33
                                                                  /* Partial Object Retrieve */
#define DSM_RS_ABORT_INVALID_LENGTH
                                                          34
                                                                  /* Partial Object Retrieve */
#define DSM_RS_ABORT_STRING_ERROR
#define DSM_RS_ABORT_NODE_NOT_AUTHORIZED
                                                          35
                                                          36
#define DSM_RS_ABORT_RESTART_NOT_POSSIBLE
                                                          37
#define DSM_RS_ABORT_RESTORE_IN_PROGRESS
                                                          38
#define DSM_RS_ABORT_SYNTAX_ERROR
                                                          39
#define DSM_RS_ABORT_DATA_SKIPPED
                                                          40
#define DSM_RS_ABORT_EXCEED_MAX_MP
                                                          41
#define DSM_RS_ABORT_NO_OBJSET_MATCH
#define DSM_RS_ABORT_PVR_ERROR
                                                          42
                                                          43
#define DSM_RS_ABORT_BAD_RECOGTOKEN
#define DSM_RS_ABORT_MERGE_ERROR
                                                          44
                                                          45
#define DSM_RS_ABORT_FSRENAME_ERROR
                                                          46
#define DSM_RS_ABORT_INVALID_OPERATION #define DSM_RS_ABORT_STGPOOL_UNDEFINED
                                                          47
                                                          48
#define DSM_RS_ABORT_INVALID_DATA_FORMAT
                                                          49
#define DSM_RS_ABORT_DATAMOVER_UNDEFINED
                                                          50
#define DSM_RS_ABORT_INVALID_MOVER_TYPE
#define DSM_RS_ABORT_ITEM_IN_USE
                                                          231
                                                          232
#define DSM_RS_ABORT_LOCK_CONFLICT
                                                          233
#define DSM_RS_ABORT_SRV_PLUGIN_COMM_ERROR
#define DSM_RS_ABORT_SRV_PLUGIN_OS_ERROR
                                                          234
                                                          235
#define DSM_RS_ABORT_CRC_FAILED
#define DSM_RS_ABORT_INVALID_GROUP_ACTION
                                                          236
                                                          237
#define DSM_RS_ABORT_DISK_UNDEFINED
                                                          238
#define DSM RS ABORT BAD DESTINATION
                                                          239
#define DSM_RS_ABORT_DATAMOVER_NOT_AVAILABLE 240
#define DSM_RS_ABORT_STGPOOL_COPY_CONT_NO
#define DSM_RS_ABORT_RETRY_SINGLE_TXN
                                                          241
                                                          242
#define DSM_RS_ABORT_TOC_CREATION_FAIL
                                                          243
#define DSM_RS_ABORT_TOC_LOAD_FAIL
#define DSM_RS_ABORT_PATH_RESTRICTED
                                                          244
                                                          245
#define DSM_RS_ABORT_NO_LANFREE_SCRATCH
#define DSM_RS_ABORT_INSERT_NOT_ALLOWED
                                                          246
                                                          247
#define DSM RS ABORT DELETE NOT ALLOWED
                                                          248
#define DSM_RS_ABORT_TXN_LIMIT_EXCEEDED
#define DSM_RS_ABORT_OBJECT_ALREADY_HELD
                                                          249
                                                          250
#define DSM_RS_ABORT_INVALID_CHUNK_REFERENCE 254
#define DSM_RS_ABORT_DESTINATION_NOT_DEDUP
#define DSM_RS_ABORT_DESTINATION_POOL_CHANGED 257
#define DSM_RS_ABORT_NOT_ROOT
/* RETURN CODE */
#define DSM_RC_ABORT_SYSTEM_ERROR
#define DSM_RC_ABORT_NO_MATCH
                                                          DSM RS ABORT SYSTEM ERROR
                                                         DSM_RS_ABORT_NO_MATCH
#define DSM RC ABORT BY CLIENT
                                                          DSM RS ABORT BY CLIENT
#define DSM_RC_ABORT_ACTIVE_NOT_FOUND
#define DSM_RC_ABORT_NO_DATA
                                                          DSM RS ABORT ACTIVE NOT FOUND
                                                         DSM RS ABORT NO DATA
#define DSM_RC_ABORT_BAD_VERIFIER
                                                          DSM_RS_ABORT_BAD_VERIFIER
#define DSM RC ABORT NODE IN USE
                                                         DSM_RS_ABORT_NODE_IN_USE
#define DSM_RC_ABORT_EXPDATE_TOO_LOW
                                                          DSM_RS_ABORT_EXPDATE_TOO_LOW
#define DSM_RC_ABORT_DATA_OFFLINE
#define DSM_RC_ABORT_EXCLUDED_BY_SIZE
                                                         DSM_RS_ABORT_DATA_OFFLINE
DSM_RS_ABORT_EXCLUDED_BY_SIZE
#define DSM RC ABORT NO REPOSIT SPACE
                                                          DSM RS ABORT NO STO SPACE SKIP
#define DSM_RC_ABORT_NO_STO_SPACE_SKIP
                                                          DSM_RS_ABORT_NO_STO_SPACE_SKIP
#define DSM_RC_ABORT_MOUNT_NOT_POSSIBLE
                                                          DSM_RS_ABORT_MOUNT_NOT_POSSIBLE
#define DSM_RC_ABORT_SIZESTIMATE_EXCEED
#define DSM_RC_ABORT_DATA_UNAVAILABLE
                                                          DSM_RS_ABORT_SIZESTIMATE_EXCEED
                                                          DSM_RS_ABORT_DATA_UNAVAILABLE
#define DSM RC ABORT RETRY
                                                          DSM RS ABORT RETRY
#define DSM_RC_ABORT_NO_LOG_SPACE
                                                          DSM_RS_ABORT_NO_LOG_SPACE
#define DSM_RC_ABORT_NO_DB_SPACE
#define DSM_RC_ABORT_NO_MEMORY
                                                          DSM_RS_ABORT_NO_DB_SPACE
                                                          DSM RS ABORT NO MEMORY
#define DSM_RC_ABORT_FS_NOT_DEFINED
                                                          DSM RS ABORT FS NOT DEFINED
#define DSM_RC_ABORT_NODE_ALREADY_DEFED
                                                          DSM_RS_ABORT_NODE_ALREADY_DEFED
#define DSM_RC_ABORT_NO_DEFAULT_DOMAIN
                                                          DSM_RS_ABORT_NO_DEFAULT_DOMAIN
#define DSM_RC_ABORT_INVALID_NODENAME
#define DSM_RC_ABORT_INVALID_POL_BIND
#define DSM_RC_ABORT_DEST_NOT_DEFINED
                                                         DSM_RS_ABORT_INVALID_NODENAME
DSM_RS_ABORT_INVALID_POL_BIND
DSM_RS_ABORT_DEST_NOT_DEFINED
```

```
#define DSM RC ABORT WAIT FOR SPACE
                                                            DSM RS ABORT WAIT FOR SPACE
#define DSM_RC_ABORT_NOT_AUTHORIZED
                                                            DSM RS ABORT NOT AUTHORIZED
#define DSM_RC_ABORT_RULE_ALREADY_DEFED
                                                            DSM RS ABORT RULE ALREADY DEFED
#define DSM_RC_ABORT_NO_STOR_SPACE_STOP
                                                            DSM_RS_ABORT_NO_STOR_SPACE_STOP
#define DSM_RC_ABORT_LICENSE_VIOLATION
                                                            DSM RS ABORT LICENSE VIOLATION
#define DSM_RC_ABORT_EXTOBJID_ALREADY_EXISTS_DSM_RS_ABORT_EXTOBJID_ALREADY_EXISTS
#define DSM_RC_ABORT_DUPLICATE_OBJECT
                                                            DSM_RS_ABORT_DUPLICATE_OBJECT
#define DSM RC ABORT INVALID OFFSET
                                                            DSM RS ABORT INVALID OFFSET
#define DSM_RC_ABORT_INVALID_LENGTH
                                                            DSM_RS_ABORT_INVALID_LENGTH
#define DSM_RC_ABORT_STRING_ERROR
#define DSM_RC_ABORT_NODE_NOT_AUTHORIZED
#define DSM_RC_ABORT_RESTART_NOT_POSSIBLE
                                                            DSM_RS_ABORT_STRING_ERROR
                                                            DSM RS ABORT NODE NOT AUTHORIZED
                                                            DSM RS ABORT RESTART NOT POSSIBLE
#define DSM_RC_ABORT_RESTORE_IN_PROGRESS
                                                            DSM_RS_ABORT_RESTORE_IN_PROGRESS
#define DSM RC ABORT SYNTAX ERROR
                                                            DSM RS ABORT SYNTAX ERROR
#define DSM RC ABORT DATA SKIPPED
                                                            DSM RS ABORT DATA SKIPPED
#define DSM_RC_ABORT_EXCEED_MAX_MP
                                                            DSM RS ABORT EXCEED MAX MP
#define DSM_RC_ABORT_NO_OBJSET_MATCH
#define DSM_RC_ABORT_PVR_ERROR
                                                            DSM_RS_ABORT_NO_OBJSET_MATCH
                                                            DSM_RS_ABORT_PVR_ERROR
#define DSM RC ABORT BAD RECOGTOKEN
                                                            DSM RS ABORT BAD RECOGTOKEN
#define DSM_RC_ABORT_MERGE_ERROR
#define DSM_RC_ABORT_FSRENAME_ERROR
                                                            DSM_RS_ABORT_MERGE_ERROR
                                                            DSM RS ABORT FSRENAME ERROR
#define DSM_RC_ABORT_INVALID_OPERATION
                                                            DSM_RS_ABORT_INVALID_OPERATION
#define DSM_RC_ABORT_STGPOOL_UNDEFINED
#define DSM_RC_ABORT_INVALID_DATA_FORMAT
                                                            DSM_RS_ABORT_STGPOOL_UNDEFINED
                                                            DSM_RS_ABORT_INVALID_DATA_FORMAT
#define DSM_RC_ABORT_DATAMOVER_UNDEFINED
                                                            DSM_RS_ABORT_DATAMOVER_UNDEFINED
#define DSM_RC_ABORT_INVALID_MOVER_TYPE
#define DSM_RC_ABORT_ITEM_IN_USE
#define DSM_RC_ABORT_LOCK_CONFLICT
#define DSM_RC_ABORT_SRV_PLUGIN_COMM_ERROR
#define DSM_RC_ABORT_SRV_PLUGIN_OS_ERROR
                                                            DSM_RS_ABORT_INVALID_MOVER_TYPE
DSM_RS_ABORT_ITEM_IN_USE
                                                            DSM_RS_ABORT_LOCK_CONFLICT
                                                            DSM_RS_ABORT_SRV_PLUGIN_COMM_ERROR DSM_RS_ABORT_SRV_PLUGIN_OS_ERROR
#define DSM_RC_ABORT_CRC_FAILED
                                                            DSM_RS_ABORT_CRC_FAILED
#define DSM_RC_ABORT_INVALID_GROUP_ACTION
#define DSM_RC_ABORT_DISK_UNDEFINED
                                                            DSM_RS_ABORT_INVALID_GROUP_ACTION
DSM_RS_ABORT_DISK_UNDEFINED
#define DSM_RC_ABORT_BAD_DESTINATION
                                                            DSM_RS_ABORT_BAD_DESTINATION
#define DSM_RC_ABORT_DATAMOVER_NOT_AVAILABLE
                                                            DSM_RS_ABORT_DATAMOVER_NOT_AVAILABLE
#define DSM RC ABORT STGPOOL COPY CONT NO
                                                            DSM RS ABORT STGPOOL COPY CONT NO
#define DSM_RC_ABORT_RETRY_SINGLE_TXN
#define DSM_RC_ABORT_TOC_CREATION_FAIL
                                                            DSM_RS_ABORT_RETRY_SINGLE_TXN
DSM_RS_ABORT_TOC_CREATION_FAIL
                                                            DSM_RS_ABORT_TOC_LOAD_FAIL
#define DSM_RC_ABORT_TOC_LOAD_FAIL
#define DSM_RC_ABORT_PATH_RESTRICTED
                                                            DSM RS ABORT PATH RESTRICTED
#define DSM RC ABORT NO LANFREE SCRATCH
                                                            DSM RS ABORT NO LANFREE SCRATCH
                                                           DSM_RS_ABORT_INSERT_NOT_ALLOWED
DSM_RS_ABORT_DELETE_NOT_ALLOWED
#define DSM_RC_ABORT_INSERT_NOT_ALLOWED
#define DSM_RC_ABORT_DELETE_NOT_ALLOWED
#define DSM_RC_ABORT_TXN_LIMIT_EXCEEDED
                                                            DSM_RS_ABORT_TXN_LIMIT_EXCEEDED
#define DSM_RC_ABORT_DBJECT_ALREADY_HELD DSM_RS_ABORT_DBJECT_ALREADY_HELD #define DSM_RC_ABORT_INVALID_CHUNK_REFERENCE DSM_RS_ABORT_INVALID_CHUNK_REFERENCE #define DSM_RC_ABORT_DESTINATION_NOT_DEDUP DSM_RS_ABORT_DESTINATION_NOT_DEDUP #define DSM_RC_ABORT_DESTINATION_POOL_CHANGED DSM_RS_ABORT_DESTINATION_POOL_CHANGED
#define DSM RC ABORT NOT ROOT
                                                            DSM RS ABORT NOT ROOT
#define DSM_RC_ABORT_CERTIFICATE_NOT_FOUND
                                                            DSM RS ABORT CERTIFICATE NOT FOUND
/* Definitions for server signon reject codes
/* These error codes are in the range (51 to 99) inclusive.
#define DSM_RC_REJECT_NO_RESOURCES
#define DSM_RC_REJECT_VERIFIER_EXPIRED
                                                            51
                                                            52
#define DSM_RC_REJECT_ID_UNKNOWN
                                                            53
#define DSM RC REJECT DUPLICATE ID
#define DSM RC REJECT SERVER DISABLED
                                                            55
#define DSM_RC_REJECT_CLOSED_REGISTER
#define DSM_RC_REJECT_CLIENT_DOWNLEVEL
                                                            56
                                                            57
#define DSM_RC_REJECT_SERVER_DOWNLEVEL
#define DSM_RC_REJECT_ID_IN_USE
#define DSM_RC_REJECT_ID_LOCKED
                                                            58
                                                            59
                                                            61
#define DSM_RC_SIGNONREJECT_LICENSE_MAX
                                                            62
#define DSM_RC_REJECT_NO_MEMORY
                                                            63
#define DSM RC REJECT NO DB SPACE
#define DSM_RC_REJECT_NO_LOG_SPACE
#define DSM_RC_REJECT_INTERNAL_ERROR
                                                            65
                                                            66
#define DSM_RC_SIGNONREJECT_INVALID_CLI
                                                            67
                                                               /* client type not licensed */
#define DSM_RC_CLIENT_NOT_ARCHRETPROT
                                                            68
#define DSM_RC_REJECT_LASTSESS_CANCELED
                                                            69
#define DSM_RC_REJECT_UNICODE_NOT_ALLOWED
#define DSM_RC_REJECT_NOT_AUTHORIZED
                                                            70
                                                            71
```

```
#define DSM_RC_REJECT_INVALID_SESSIONINIT
                                              74
#define DSM_RC_REJECT_WRONG_PORT
                                              75
#define DSM_RC_CLIENT_NOT_SPMRETPROT
                                              79
#define DSM RC USER ABORT
                                    101 /* processing aborted by user
#define DSM RC NO MEMORY
                                    102 /* no RAM left to complete request
#define DSM_RC_TA_COMM_DOWN
#define DSM_RC_FILE_NOT_FOUND
                                   2021 /* no longer used
                                                                              */
                                    104 /* specified file not found
                                                                              */
#define DSM_RC_PATH_NOT_FOUND
                                    105 /* specified path doesn't exist
#define DSM RC ACCESS DENIED
                                    106 /* denied due to improper permission
                                    107 /* no more file handles available
#define DSM RC NO HANDLES
#define DSM_RC_FILE_EXISTS
                                    108 /* file already exists
#define DSM RC INVALID PARM
                                    109 /* invalid parameter passed. CRITICAL*/
#define DSM RC INVALID HANDLE
                                    110 /* invalid file handle passed
#define DSM RC DISK FULL
                                    111 /* out of disk space
#define DSM RC PROTOCOL VIOLATION
                                    113 /* call protocol violation. CRITICAL */
#define DSM_RC_UNKNOWN ERROR
                                    114 /* unknown system error. CRITICAL
#define DSM_RC_UNEXPECTED_ERROR
                                    115 /* unexpected error. CRITICAL
                                                                              */
#define DSM_RC_FILE BEING_EXECUTED 116 /* No write is allowed
#define DSM_RC_DIR_NO_SPACE
                                    117 /* directory can't be expanded
                                                                              */
#define DSM_RC_LOOPED_SYM_LINK
                                    118 /* too many symbolic links were
                                           encountered in translating path.
                                                                              */
#define DSM RC FILE NAME TOO LONG
                                    119 /* file name too long
#define DSM_RC_FILE_SPACE_LOCKED
                                    120 /* filespace is locked by the system
#define DSM RC FINISHED
                                    121 /* finished processing
                                                                              */
                                    122 /* unknown format
#define DSM RC UNKNOWN FORMAT
#define DSM_RC_NO_AUTHORIZATION
                                    123 /* server response when the client has
                                           no authorization to read another
                                           host's owner backup/archive data
#define DSM RC FILE SPACE NOT FOUND 124/* specified file space not found
                                                                              */
#define DSM_RC_TXN_ABORTED
                                    125 /* transaction aborted
#define DSM RC SUBDIR AS FILE
                                    126 /* Subdirectory name exists as file
#define DSM RC PROCESS NO SPACE
                                    127 /* process has no more disk space.
                                                                              */
#define DSM RC PATH TOO LONG
                                        /* a directory path being build became
                                           too long
#define DSM_RC_NOT_COMPRESSED
                                        /* file thought to be compressed is
                                           actually not
#define DSM RC TOO MANY BITS
                                    130 /* file was compressed using more bits
                                           then the expander can handle
                                                                              */
#define DSM_RC_SYSTEM_ERROR
                                    131 /* internal system error
#define DSM RC NO SERVER RESOURCES 132 /* server out of resources.
#define DSM_RC_FS_NOT_KNOWN
                                    133 /* the file space is not known by the
                                           server
#define DSM RC NO LEADING DIRSEP
                                    134 /* no leading directory separator
#define DSM RC WILDCARD DIR
                                    135 /* wildcard character in directory
                                           path when not allowed
#define DSM RC COMM PROTOCOL ERROR 136
                                        /* communications protocol error
                                                                              */
#define DSM_RC_AUTH_FAILURE
                                    137 /* authentication failure
                                                                              */
#define DSM_RC_TA_NOT_VALID
                                    138 /* TA not a root and/or SUID program */
#define DSM RC KILLED
                                    139 /* process killed.
#define DSM_RC_RETRY
                                    143 /* retry same operation again
                                                                              */
#define DSM_RC_WOULD_BLOCK
                                    145 /* operation would cause the system
                                           block waiting for input.
#define DSM RC TOO SMALL
                                    146 /* area for compiled pattern small
#define DSM RC UNCLOSED
                                    147 /* no closing bracket in pattern
                                                                              */
#define DSM_RC_NO_STARTING_DELIMITER 148 /* pattern has to start with
                                             directory delimiter
#define DSM RC NEEDED DIR DELIMITER 149 /* a directory delimiter is needed
                                           immediately before and after the
                                           "match directories" metastring
                                            ("...") and one wasn't found
#define DSM_RC_UNKNOWN_FILE_DATA_TYPE 150 /* structured file data type is
                                              unknown
#define DSM_RC_BUFFER_OVERFLOW
                                    151 /* data buffer overflow
#define DSM RC NO COMPRESS MEMORY
                                    154 /* Compress/Expand out of memory
#define DSM RC COMPRESS GREW
                                    155 /* Compression grew
                                                                              */
#define DSM_RC_INV_COMM_METHOD
                                    156 /* Invalid comm method specified
#define DSM_RC_WILL_ABORT
                                    157 /* Transaction will be aborted
#define DSM RC FS WRITE LOCKED
                                    158 /* File space is write locked
                                                                              */
{\tt \#define\ DSM\_RC\_SK\overline{I}PPED\_\overline{B}Y\_USER}
                                    159 /* User wanted file skipped in the
                                           case of ABORT_DATA_OFFLINE
```

73

#define DSM_RC_REJECT_TOKEN_TIMEOUT
#define DSM_RC_REJECT_INVALID_NODE_TYPE

```
#define DSM RC TA_NOT_FOUND
                                                         160 /* TA not found in it's directory
#define DSM_RC_TA_ACCESS_DENIED 161 /* Access to TA is denied
#define DSM_RC_FS_NOT_READY
                                                         162 /* File space not ready
                                                         163 /* File space is bad
#define DSM_RC_FS_IS_BAD
#define DSM RC FIO ERROR
                                                        164 /* File input/output error
#define DSM_RC_WRITE_FAILURE 165 /* Error writing to file #define DSM_RC_OVER_FILE_SIZE_LIMIT 166 /* File over system/user limit
                                                        167 /* Could not create file/directory,
#define DSM_RC_CANNOT_MAKE
                                                                    could be a bad name
#define DSM_RC_NO_PASS_FILE
                                                         168 /* password file needed and user is
                                                                   not root
                                                         169 \ /* \ password \ stored \ locally \ doesn't
#define DSM RC VERFILE OLD
                                                                   match the one at the host
#define DSM RC INPUT ERROR
                                                         173 /* unable to read keyboard input
#define DSM_RC_REJECT_PLATFORM_MISMATCH 174 /* Platform name doesn't match
                                                                         up with what the server says
                                                                         is the platform for the client */
\#define DSM_RC_TL_NOT_FILE_OWNER 175 / * User trying to backup a file is not
                                                                     the file's owner.
#define DSM RC COMPRESSED DATA CORRUPTED 176 /* Compressed data is corrupted
#define DSM_RC_UNMATCHED_QUOTE
                                                         177
                                                                          /* missing starting or ending quote */
                                                                          /* Failed over to the replication server,
#define DSM RC SIGNON FAILOVER MODE 178
                                                                              running in failover mode */
#define DSM RC FAILOVER MODE FUNC BLOCKED 179 /* function is blocked because
                                                                                session is in failover mode */
/* Return codes 180-199 are reserved for Policy Set handling
/*-----*/
#define DSM_RC_PS_MULTBCG
#define DSM_RC_PS_MULTBCG
#define DSM_RC_PS_MULTACG
#define DSM_RC_PS_MULTACG
#define DSM_RC_PS_NODFLTMC
#define DSM_RC_PS_NODFLTMC
#define DSM_RC_PS_NODFLTMC
#define DSM_RC_TL_NOBCG
#define DSM_RC_TL_NOBCG
#define DSM_RC_TL_NOBCG
#define DSM_RC_TL_NOBCG
#define DSM_RC_TL_NOBCG
#define DSM_RC_PS_NODFLTMC
#define DSM_RC_TL_NOBCG
#define DSM_RC_PS_MULTBCG
#define DSM_RC_PS_MULTBCGG
#define DSM_RC_PS_MULTBCGG
#define DSM_RC_PS_MULTBC
                                                       184 /* Backup req, no backup copy group */
#define DSM_RC_TL_NOBCG
#define DSM_RC_TL_EXCLUDED
                                                        185 /* Backup req, excl. by in/ex filter */
#define DSM RC TL NOACG
                                                        186 /* Archive req, no archive copy group */
#define DSM_RC_PS_INVALID_ARCHMC 187 /* Invalid MC name in archive override*/
#define DSM_RC_NO_PS_DATA 188 /* No policy set data on the server */
                                                         188 /* No policy set data on the server */
#define DSM_RC_PS_INVALID_DIRMC
                                                        189 /* Invalid directory MC specified in
                                                                     the options file.
#define DSM RC PS NO CG IN DIR MC 190 /* No backup copy group in directory MC.
                                                                    Must specify an MC using DirMC
                                                                     option.
#define DSM RC WIN32 UNSUPPORTED FILE TYPE 280 /* File is not of
                                                                                Win32 type FILE TYPE DISK */
/* Return codes for the Trusted Communication Agent
#define DSM RC TCA NOT ROOT 161 /* Access to TA is denied */
#define DSM_RC_TCA_SHR_MEM_BLOCK_ERR 200 /* Error attaching shared memory #define DSM_RC_TCA_SHR_MEM_BLOCK_ERR 200 /* Shared memory block error #define DSM_RC_TCA_SHR_MEM_IN_USE 200 /* Shared memory block error
#define DSM_RC_TCA_SHARED_MEMORY_ERROR 200 /* Shared memory block error #define DSM_RC_TCA_SEGMENT_MISMATCH 200 /* Shared memory block error
#define DSM_RC_TCA_FORK_FAILED 292 /* Error forking off TCA process
#define DSM_RC_TCA_DIED
                                                        294 /* TCA died unexpectedly
#define DSM_RC_TCA_INVALID_REQUEST 295 /* Invalid request sent to TCA
#define DSM_RC_TCA_SEMGET_ERROR 297 /* Error getting semaphores
#define DSM_RC_TCA_SEM_OP_ERROR 298 /* Error in semaphore set or wait
#define DSM_RC_TCA_NOT_ALLOWED 299 /* TCA not allowed (multi thread)
/* 400-430 for options
/*-----
#define DSM_RC_INVALID_OPT 400 /* invalid option
#define DSM_RC_NO_HOST_ADDR
#define DSM_RC_NO_OPT_FILE
                                                            405 /* Not enuf info to connect server */
                                                            406 /* No default user configuration file*/
                                                            408 /* -MACHINENAME same as real name */
#define DSM_RC_MACHINE_SAME
                                                            409 /* Invalid server name from client */
#define DSM_RC_INVALID_SERVER
#define DSM_RC_INVALID_KEYWORD
                                                            410 /* Invalid option keyword
#define DSM_RC_PATTERN_TOO_COMPLEX 411 /* Can't match Include/Exclude entry*/
#define DSM_RC_NO_CLOSING_BRACKET 412 /* Missing closing bracket inc/excl */
                                                            412 /* Missing closing bracket inc/excl */
#define DSM_RC_OPT_CLIENT_NOT_ACCEPTING 417/* Client doesn't accept this option
                                                                           from the server
#define DSM_RC_OPT_CLIENT_DOES_NOT_WANT 418/* Client doesn't want this value
                                                                           from the server
#define DSM_RC_OPT_NO_INCLEXCL_FILE 419 /* inclexcl file not found
```

```
#define DSM_RC_OPT_OPEN_FAILURE
#define DSM_RC_OPT_INV_NODENAME
                                        420 /* can't open file
                                        421/* used for Windows if nodename=local
                                             machine when CLUSTERNODE=YES */
#define DSM_RC_OPT_NODENAME_INVALID 423/* generic invalid nodename
#define DSM_RC_OPT_ERRORLOG_CONFLICT 424/* both logmax & retention specified */
#define DSM_RC_OPT_SCHEDLOG_CONFLICT 425/* both logmax & retention specified */
#define DSM_RC_CANNOT_OPEN_TRACEFILE 426/* cannot open trace file #define DSM_RC_CANNOT_OPEN_LOGFILE 427/* cannot open error log file
#define DSM_RC_OPT_SESSINIT_LF_CONFLICT 428/* both sessioninit=server and
                enablelanfree=yes are specified*/
#define DSM_RC_OPT_DEDUP_CONFLICT 429/* option will be ignored #define DSM_RC_OPT_DEDUP_CONFLICT 430/* cannot open error log file
                                                                                    */
#define DSM_RC_OPT_HSMLOG_CONFLICT 431/* both logmax & retention specified */
/*------/
/* 600 to 610 for volume label codes
/*------*/
#define DSM_RC_DUP_LABEL 600 /* duplicate volume label found */
#define DSM_RC_NO_LABEL 601 /* drive has no label */
/* Return codes for message file processing
#define DSM_RC_NLS_CANT_OPEN_TXT 610 /* error trying to open msg txt file */
#define DSM_RC_NLS_CANT_READ_HDR 611 /* error trying to read header */
#define DSM_RC_NLS_CANT_READ_HDR 612 /* invalid control record
#define DSM_RC_NLS_INVALID_CNTL_REC 612 /* invalid control record
#define DSM_RC_NLS_INVALID_TIME_FMT 613 /* invalid default date format #define DSM_RC_NLS_INVALID_TIME_FMT 614 /* invalid default time format #define DSM_RC_NLS_INVALID_NUM_FMT 615 /* invalid default number format
/*-----/
/* Return codes 620-630 are reserved for log message return codes */
/*-----/
#define DSM_RC_LOG_CANT_BE_OPENED 620 /* error trying to open error log */
#define DSM_RC_LOG_ERROR_WRITING_TO_LOG 621 /* error occurred writing to log file
#define DSM_RC_LOG_NOT_SPECIFIED 622 /* no error log file was specified
                                                                                    */
/* Return codes 900-999 TSM CLIENT ONLY
/*-----*/
\#define DSM_RC_NOT_ADSM_AUTHORIZED 927 /* Must be ADSM authorized to perform*/
                                           /* action : root user or pwd auth */
#define DSM RC REJECT USERID UNKNOWN 940 /* userid unknown on server
#define DSM_RC_FILE_IS_SYMLINK 959 /* errorlog or trace is a symbolic
#define DSM RC DIRECT STORAGE AGENT UNSUPPORTED 961 /* Direct connection to SA not supported */
\#define\ DSM\_RC\_FS\_NAMESPACE\_DOWNLEVEL\ 963\ /*\ Long\ namespace\ has\ been\ removed\ from
                                               from the Netware volume */
#define DSM_RC_CONTINUE_NEW_CONSUMER 972 /* Continue processing using a new consumer */
#define DSM_RC_CONTINUE_NEW_CONSUMER_NODEDUP 973 /* Continue processing using a new consumer no dedup*/
#define DSM_RC_CONTINUE_NEW_CONSUMER_NOCOMPRESS 976 /* Continue processing using a new consumer no compression */
#define DSM_RC_SERVER_SUPPORTS_FUNC 994 / * the server supports this function */
#define DSM_RC_SERVER_AND_SA_SUPPORT_FUNC 995 /* Both server and SA support func */
#define DSM_RC_SERVER_DOWNLEVEL_FUNC 996 /* The server is downlevel for func */
#define DSM_RC_STORAGEAGENT_DOWNLEVEL 997 /* the storage agent is downlevel */
#define DSM RC SERVER AND SA DOWNLEVEL 998 /* both server and SA downlevel
/* TCP/IP error codes */
#define DSM_RC_NETWORK_UNREACHABLE -54 /* TCP/IP host name unreachable */
#define DSM_RC_WINSOCK_MISSING -55 /* TCP/IP WINSOCK.DLL missing
#define DSM_RC_TCPIP_DLL_LOADFAILURE -56 /* Error from LoadLibrary */
#define DSM_RC_TCPIP_LOADFAILURE -57 /* Error from GetProcAddress */
#define DSM_RC_TCPIP_USER_ABORT -58 /* User aborted while in TCP/IP layer */
/* Return codes (-71)-(-90) are reserved for CommTSM error codes */
/*-----*/
```

```
#define DSM RC TSM FAILURE
                                         -71 /* TSM communications failure
#define DSM_RC_TSM_ABORT
                                        -72 /* Session aborted abnormally
/*comm3270 error codes - no longer used*/
                                     2021 /* no longer used
#define DSM_RC_COMM_TIMEOUT
#define DSM_RC_EMULATOR_INACTIVE 2021
#define DSM_RC_BAD_HOST_ID 2021
                                               /* no longer used
                                               /* no longer used
#define DSM_RC_HOST_SESS_BUSY
                                               /* no longer used
                                       2021
#define DSM_RC_3270_CONNECT_FAILURE 2021 /* no longer used
#define DSM RC NO ACS3ELKE DLL
                                     2021 /* no longer used
#define DSM_RC_EMULATOR_ERROR 2021
#define DSM_RC_EMULATOR_BACKLEVEL 2021
                                       2021
                                               /* no longer used
                                               /* no longer used
#define DSM_RC_CKSUM_FAILURE
                                               /* no longer used
                                       2021
/* The following Return codes are for EHLLAPI for Windows
                                                                                          */
#define DSM_RC_3270COMMError_DLL
                                              2021 /* no longer used
                                                                                         */
*/
*/
*/
*/
*/
*/
*/
*/
*/
*/
*/
#define DSM_RC_3270COMMError_GetProc
                                              2021
                                                    /* no longer used
#define DSM RC EHLLAPIError DLL
                                                      /* no longer used
                                              2021
#define DSM_RC_EHLLAPIError_GetProc
                                              2021 /* no longer used
#define DSM_RC_EHLLAPIError_HostConnect 2021
#define DSM_RC_EHLLAPIError_AllocBuff 2021
                                                      /* no longer used
                                                      /* no longer used
#define DSM RC EHLLAPIError SendKey
                                              2021
                                                     /* no longer used
#define DSM_RC_EHLLAPIError_PacketChk
#define DSM_RC_EHLLAPIError_ChkSum
                                              2021
                                                      /* no longer used
                                                     /* no longer used
                                              2021
#define DSM_RC_EHLLAPIError_HostTimeOut 2021
                                                     /* no longer used
#define DSM_RC_EHLLAPIError_Send
                                              2021
                                                      /* no longer used
#define DSM_RC_EHLLAPIError_Recv
                                                     /* no longer used
                                              2021
                                                     /* no longer used
/* no longer used
/* no longer used
#define DSM_RC_EHLLAPIError_General
#define DSM_RC_PC3270_MISSING_DLL
                                              2021
                                                      /* no longer used
                                              2021
#define DSM_RC_3270COMM_MISSING_DLL
                                              2021
                                                      /* no longer used
/* NETBIOS error codes */
#define DSM_RC_NETB_ERROR
                                       -151 /* Could not add node to LAN
#define DSM_RC_NETB_NO_DLL
                                       -152 /* The ACSNETB.DLL could not be loaded*/
#define DSM_RC_NETB_LAN_ERR
#define DSM_RC_NETB_NAME_ERR
                                       -155 /* LAN error detected
                                                                                          */
                                       -158 /* Netbios error on Add Name
                                                                                          */
                                       -159 /* Netbios send timeout
#define DSM_RC_NETB_TIMEOUT
                                       -160 /* Netbios not installed - DOS
#define DSM_RC_NETB_NOTINST
#define DSM_RC_NETB_REBOOT
                                       -161 /* Netbios config err - reboot DOS
/* Named Pipe error codes */
#define DSM_RC_NP_ERROR
                                                      -190
/* CPIC error codes */
#define DSM_RC_CPIC_ALLOCATE_FAILURE
#define DSM_RC_CPIC_TYPE_MISMATCH
                                                      2021 /* no longer used
                                                      2021 /* no longer used
#define DSM_RC_CPIC_PIP_NOT_SPECIFY_ERR
                                                      2021 /* no longer used
#define DSM_RC_CPIC_SECURITY_NOT_VALID
#define DSM_RC_CPIC_SYNC_LVL_NO_SUPPORT
#define DSM_RC_CPIC_TPN_NOT_RECOGNIZED
#define DSM_RC_CPIC_TP_ERROR
                                                      2021 /* no longer used
                                                      2021 /* no longer used
                                                      2021 /* no longer used
                                                      2021 /* no longer used
#define DSM RC CPIC PARAMETER ERROR
                                                      2021 /* no longer used
#define DSM_RC_CPIC_PROD_SPECTFIC_ERR
#define DSM_RC_CPIC_PROGRAM_ERROR
#define DSM_RC_CPIC_RESOURCE_ERROR
                                                      2021 /* no longer used
                                                      2021 /* no longer used
                                                      2021 /* no longer used
#define DSM_RC_CPIC_DEALLOCATE_ERROR
                                                      2021 /* no longer used
#define DSM_RC_CPIC_SVC_ERROR
                                                      2021 /* no longer used
#define DSM_RC_CPIC_PROGRAM_STATE_CHECK
#define DSM_RC_CPIC_PROGRAM_PARAM_CHECK
                                                      2021 /* no longer used
                                                      2021 /* no longer used
#define DSM_RC_CPIC_UNSUCCESSFUL
                                                      2021 /* no longer used
#define DSM RC UNKNOWN CPIC PROBLEM
                                                      2021 /* no longer used
#define DSM RC CPIC MISSING LU
                                                      2021 /* no longer used
#define DSM_RC_CPIC_MISSING_TP
#define DSM_RC_CPIC_SNA6000_LOAD_FAIL
                                                      2021 /* no longer used
                                                      2021 /* no longer used
#define DSM_RC_CPIC_STARTUP_FAILURE
                                                      2021 /* no longer used
/* Return codes -300 to -307 are reserved for IPX/SPX communications
/*-----
#define DSM RC TLI ERROR
                                                      2021 /* no longer used
#define DSM_RC_IPXSPX_FAILURE
#define DSM_RC_TLI_DLL_MISSING
                                                      2021 /* no longer used
                                                      2021 /* no longer used
#define DSM_RC_DLL_LOADFAILURE
                                                      2021 /* no longer used
                                                      2021 /* no longer used
#define DSM_RC_DLL_FUNCTION_LOADFAILURE
#define DSM_RC_IPXCONN_REFUSED
#define DSM_RC_IPXCONN_TIMEDOUT
#define DSM_RC_IPXADDR_UNREACHABLE
                                                      2021 /* no longer used
                                                      2021 /* no longer used
                                                      2021 /* no longer used
```

```
#define DSM RC CPIC MISSING DLL
                                                  2021 /* no longer used
#define DSM_RC_CPIC_DLL_LOADFAILURE
                                                  2021 /* no longer used
                                                                                */
#define DSM_RC_CPIC_FUNC_LOADFAILURE
                                                  2021 /* no longer used
/*=== Shared Memory Protocol error codes
#define DSM_RC_SHM_TCPIP_FAILURE
#define DSM_RC_SHM_FAILURE
                                                  -450
                                                  -451
#define DSM_RC_SHM_NOTAUTH
                                                  -452
#define DSM RC NULL OBJNAME
                                     2000 /* Object name pointer is NULL
                                     2001 /* dataBlkPtr is NULL
#define DSM_RC_NULL_DATABLKPTR
                                     2002 /* msg parm in dsmRCMsg is NULL
#define DSM_RC_NULL_MSG
                                                                                 */
#define DSM RC NULL OBJATTRPTR
                                     2004 /* Object Attr Pointer is NULL
                                                                                 */
#define DSM_RC_NO_SESS_BLK
                                     2006 /* no server session info
                                                                                 */
#define DSM_RC_NO_POLICY_BLK
                                     2007 /* no policy hdr
                                                                info
#define DSM RC ZERO BUFLEN
                                     2008 /* bufferLen is zero for dataBlkPtr */
#define DSM RC NULL BUFPTR
                                     2009 /* bufferPtr is NULL for dataBlkPtr */
#define DSM_RC_INVALID_OBJTYPE
#define DSM_RC_INVALID_VOTE
                                     2010 /* invalid object type
                                     2011 /* invalid vote
                                                                                 */
#define DSM RC INVALID ACTION
                                     2012 /* invalid action
#define DSM_RC_INVALID_DS_HANDLE
#define DSM_RC_INVALID_REPOS
                                     2014 /* invalid ADSM handle
                                     2015 /* invalid value for repository
                                     2016 /* fs should start with dir delim
#define DSM_RC_INVALID_FSNAME
                                                                                 */
                                     2017 /* invalid full path name
#define DSM_RC_INVALID_OBJNAME
#define DSM_RC_INVALID_LLNAME
                                     2018 /* 11 should start with dir delim
#define DSM_RC_INVALID_OBJOWNER
#define DSM_RC_INVALID_ACTYPE
                                     2019 /* invalid object owner name
                                                                                 */
                                     2020 /* invalid action type
                                                                                 */
#define DSM_RC_INVALID_RETCODE
                                     2021 /* dsmRC in dsmRCMsg is invalid
#define DSM RC INVALID SENDTYPE
                                     2022 /* invalid send type
#define DSM_RC_INVALID_PARAMETER
                                     2023 /* invalid parameter
#define DSM_RC_INVALID_OBJSTATE
                                     2024 /* active, inactive, or any match?
                                                                                 */
                                     2025 /* Mgmt class name not found
#define DSM_RC_INVALID_MCNAME
                                                                                 */
#define DSM_RC_INVALID_DRIVE_CHAR
                                     2026 /* Drive letter is not alphabet
#define DSM_RC_NULL_FSNAME
                                     2027 /* Filespace name is NULL
#define DSM RC INVALID HLNAME
                                     2028 /* hl should start with dir delim
                                                                                 */
#define DSM_RC_NUMOBJ_EXCEED
                                     2029 /* BeginGetData num objs exceeded
                                                                                 */
#define DSM RC NEWPW REQD
                                     2030 /* new password is required
                                                                                 */
#define DSM_RC_OLDPW_REQD
                                     2031 /* old password is required
#define DSM_RC_NO_OWNER_REQD
                                     2032 /* owner not allowed. Allow default */
#define DSM RC NO NODE REQD
                                     2033 /* node not allowed w/ pw=generate
#define DSM RC KEY MISSING
                                     2034 /* key file can't be found
                                     2035 /* content of key file is bad
#define DSM_RC_KEY_BAD
#define DSM_RC_BAD_CALL_SEQUENCE
                                     2041 /* Sequence of DSM calls not allowed*/
#define DSM_RC_INVALID_TSMBUFFER
#define DSM_RC_TOO MANY_BYTES
                                     2042 /* invalid value for tsmbuffhandle or dataPtr */
                                     2043 /* too many bytes copied to buffer */
#define DSM_RC_MUST_RELEASE_BUFFER 2044 /* cant exit app needs to release buffers */
#define DSM_RC_BUFF_ARRAY_ERROR 2045 /* internal buff array error */
                                     2045 /* internal buff array error
#define DSM RC INVALID DATABLK
                                     2046 /* using tsmbuff datablk should be null */
#define DSM_RC_ENCR_NOT_ALLOWED
                                     2047 /* when using tsmbuffers encription not allowed */
#define DSM RC_OBJ_COMPRESSED
                                     2048 /* Can't restore using tsmBuff on compressed object */
                                     2049 /* Cant restore using tsmbuff an encr obj */
#define DSM_RC_OBJ_ENCRYPTED
#define DSM_RC_WILDCHAR NOTALLOWED 2050 /* Wild card not allowed for hl,ll */
#define DSM_RC_POR_NOT_ALLOWED
                                     2051 /* Can't use partial object restore with tsmBuffers */
#define DSM_RC_NO_ENCRYPTION_KEY
                                     2052 /* Encryption key not found*/
#define DSM_RC_ENCR_CONFLICT
                                     2053 /* mutually exclusive options */
#define DSM RC FSNAME NOTFOUND
                                     2060 /* Filespace name not found
                                                                                 */
#define DSM RC FS NOT REGISTERED
                                     2061 /* Filespace name not registered
                                                                                 */
                                     2062 /* Filespace already registered
#define DSM RC FS ALREADY REGED
                                                                                 */
#define DSM_RC_OBJID_NOTFOUND
                                     2063 /* No object id to restore
                                                                                 */
#define DSM_RC_WRONG_VERSION
                                     2064 /* Wrong level of code
#define DSM_RC_WRONG_VERSION_PARM
                                     2065 /* Wrong level of parameter struct
#define DSM_RC_NEEDTO_ENDTXN
                                     2070 /* Need to call dsmEndTxn
                                                                                 */
#define DSM RC OBJ EXCLUDED
                                     2080 /* Object is excluded by MC
#define DSM_RC_OBJ_NOBCG
                                     2081 /* Object has no backup copy group
                                     2082 /* Object has no archive copy group */
#define DSM_RC_OBJ_NOACG
#define DSM_RC_APISYSTEM_ERROR
                                     2090 /* API internal error
#define DSM RC DESC TOOLONG
                                          2100 /* description is too long
#define DSM_RC_OBJINFO_TOOLONG
                                          2101 /* object attr objinfo too long
```

```
#define DSM RC HL TOOLONG
                                     2102 /* High level qualifier is too long */
#define DSM_RC_PASSWD_TOOLONG
#define DSM_RC_FILESPACE_TOOLONG
                                     2103 /* password is too long
                                     2104 /* filespace name is too long
#define DSM_RC_LL_TOOLONG
                                     2105 /* Low level qualifier is too long */
#define DSM RC FSINFO TOOLONG
                                     2106 /* filespace length is too big
#define DSM_RC_SENDDATA_WITH_ZERO_SIZE 2107 /* send data w/ zero est
/*=== new return codes for dsmaccess ===*/
#define DSM RC INVALID ACCESS TYPE 2110 /* invalid access type
#define DSM_RC_QUERY COMM_FAILURE 2111 /* communication error during query */
#define DSM_RC_NO_FILES_BACKUP
#define DSM_RC_NO_FILES_ARCHIVE
                                2112 /* No backed up files for this fs
                                2113 /* No archived files for this fs
#define DSM_RC_INVALID_SETACCESS 2114 /* invalid set access format
/*=== new return codes for dsmaccess ===*/
#define DSM_RC_STRING_TOO_LONG
                                2120 /* String parameter too long
                                                                       */
#define DSM RC MORE DATA
                                2200 /* There are more data to restore
#define DSM_RC_BUFF_T00_SMALL
                                2210 /* DataBlk buffer too small for gry */
#define DSM_RC_NO_API_CONFIGFILE
                                2228 /*specified API confg file not found*/
#define DSM RC NO INCLEXCL FILE
                                2229 /* specified inclexcl file not found*/
#define DSM_RC_NO_SYS_OR_INCLEXCL 2230 /* either dsm.sys or inclexcl file
                                        specified in dsm.svs not found */
#define DSM_RC_REJECT_NO_POR_SUPPORT 2231 /* server doesn't have POR support*/
#define DSM_RC_NEED_ROOT
                                2300 /* API caller must be root
#define DSM_RC_NEEDTO_CALL_BINDMC 2301 /* dsmBindMC must be called first */
#define DSM_RC_CHECK_REASON_CODE 2302 /* check reason code from dsmEndTxn */
#define DSM_RC_NEEDTO_ENDTXN_DEDUP_SIZE_EXCEEDED 2303 /* max dedup bytes exceeded */
/*=== return codes 2400 - 2410 used by lic file see agentrc.h ===*/
/*=== return codes 2410 - 2430 used by Oracle agent see agentrc.h ===*/
#define DSM_RC_ENC_WRONG_KEY
                                4580 /* the key provided is incorrect
#define DSM_RC_ENC_NOT_AUTHORIZED 4582 /* user is not allowed to decrypt
#define DSM_RC_ENC_TYPE_UNKNOWN 4584 /* encryption type unknown
/*-----
  Return codes (4600)-(4624) are reserved for clustering
#define DSM_RC_CLUSTER_INFO_LIBRARY_NOT_LOADED
                                                  4600
#define DSM_RC_CLUSTER_LIBRARY_INVALID
                                                  4601
#define DSM_RC_CLUSTER_LIBRARY_NOT_LOADED
                                                  4602
#define DSM_RC_CLUSTER_NOT_MEMBER_OF_CLUSTER
#define DSM_RC_CLUSTER_NOT_ENABLED
                                                  4603
                                                  4604
#define DSM_RC_CLUSTER_NOT_SUPPORTED
                                                  4605
#define DSM RC CLUSTER UNKNOWN ERROR
/*-----
  Return codes (5200)-(5600) are reserved for new Server ABORT codes (dsmcomm.h)
  #define DSM RS ABORT CERTIFICATE NOT FOUND 5200
Return codes (5701)-(5749) are reserved for proxy
#define DSM RC PROXY REJECT NO RESOURCES
                                                  5702
#define DSM_RC_PROXY_REJECT_DUPLICATE_ID
                                                  5705
#define DSM_RC_PROXY_REJECT_ID_IN_USE
                                                  5710
#define DSM_RC_PROXY_REJECT_INTERNAL_ERROR
#define DSM_RC_PROXY_REJECT_NOT_AUTHORIZED
#define DSM_RC_PROXY_INVALID_FROMNODE
#define DSM_RC_PROXY_INVALID_SERVERFREE
                                                  5717
                                                  5722
                                                  5746
                                                  5747
                                                  5748
#define DSM_RC_PROXY_INVALID_CLUSTER
#define DSM_RC_PROXY_INVALID_FUNCTION
/*-----
  Return codes 5801 - 5849 are reserved for cryptography/security
#define DSM_RC_CRYPTO_ICC_ERROR
                                                  5801
#define DSM_RC_CRYPTO_ICC_CANNOT_LOAD
                                                  5802
#define DSM_RC_SSL_NOT_SUPPORTED
                                                  5803
#define DSM_RC_SSL_INIT_FAILED
#define DSM_RC_SSL_KEYFILE_OPEN_FAILED
                                                  5804
                                                  5805
#define DSM_RC_SSL_KEYFILE_BAD_PASSWORD
```

5806

Related reference:

API return codes

Appendix B. API type definitions source files

This appendix contains structure definitions, type definitions, and constants for the API. The first header files, dsmapitd.h and tsmapitd.h, illustrate the definitions that are common to all operating systems.

The second header file, dsmapips.h, provides an example of definitions that are specific to a particular operating system; in this example, the Windows platform.

The third header file, release.h, includes the version and release information.

The information that is provided here contains a point-in-time copy of the files that are distributed with the API. View the files in the API distribution package for the latest version.

```
* Tivoli Storage Manager
* API Client Component
* (C) Copyright IBM Corporation 1993,2010
/****************************
* Header File Name: dsmapitd.h
              ***********
* Environment:
              ** This is a platform-independent source file **
              *************
* Design Notes:
              This file contains basic data types and constants
              includable by all client source files. The constants
              within this file should be set properly for the
              particular machine and operating system on which the
              client software is to be run.
              Platform specific definitions are included in dsmapips.h
* Descriptive-name: Definitions for Tivoli Storage manager API constants
#ifndef _H_DSMAPITD
#define _H_DSMAPITD
#include "dsmapips.h"
                   /* Platform specific definitions*/
#include "release.h"
/*=== set the structure alignment to pack the structures ===*/
#if (_OPSYS_TYPE == DS_WINNT) && !defined(_WIN64)
#pragma pack(1)
#endif
#ifdef MAC
/*----
http://developer.apple.com/documentation/DeveloperTools/Conceptual/PowerPCRuntime/Data/chapter 2 section 3.html
#pragma option align=<mode>
where <mode> is power, mac68k, natural, or packed.
#pragma options align=packed
#endif
```

```
typedef char osChar t;
/*<><>>>>>>>>>>>
API Version, Release, and Level to use in dsmApiVersion on dsmInit()
+-----*/
#define DSM_API_VERSION COMMON_VERSION
#define DSM_API_TERSION COMMON_VERSION
#define DSM_API_RELEASE COMMON_RELEASE
#define DSM_API_EVEL COMMON_LEVEL
#define DSM_API_SUBLEVEL COMMON_SUBLEVEL
 | Maximum field lengths
#define DSM_MAX_CG_DEST_LENGTH 30 /* copy group destination */
#define DSM_MAX_CG_NAME_LENGTH 30 /* copy group name */
#define DSM_MAX_DESCR_LENGTH 255 /* archive description */
#define DSM_MAX_DOMAIN_LENGTH 30 /* policy domain name */
#define DSM_MAX_SINFO_LENGTH 500 /* filespace info */
#define DSM_MAX_FSINFO_LENGTH 480 /* max user filespace info*/
#define DSM_MAX_FSINFO_LENGTH 1024 /* filespace name */
#define DSM_MAX_FSIYPE_LENGTH 32 /* filespace type */
#define DSM_MAX_HL_LENGTH 1024 /* object high level name */
#define DSM_MAX_ID_LENGTH 64 /* session node name */
#define DSM_MAX_ID_LENGTH 256 /* object low level name */
#define DSM_MAX_MC_NAME_LENGTH 30 /* management class name */
#define DSM_MAX_OBJINFO_LENGTH 255 /* object info */
#define DSM_MAX_OBJINFO_LENGTH 1500 /* Extended object info */
+-----*/
                                                   /* Object info */
/* Extended object info */
                                          1500
#define DSM_MAX_EXT_OBJINFO_LENGTH
#define DSM MAX OWNER LENGTH
                                          64
                                                   /* object owner name
                                                 /* application type
/* policy set name
/* server platform type
/* password
#define DSM_MAX_PLATFORM_LENGTH
                                          16
                                                                                   */
#define DSM_MAX_PS_NAME_LENGTH
#define DSM_MAX_SERVERTYPE_LENGTH
#define DSM_MAX_VERIFIER_LENGTH
                                          30
                                                                                   */
                                          32
                                          5∠
64
                                          1024
                                                    /* API config file path */
#define DSM PATH MAX
#define DSM_NAME_MAX
                                                   /* API config file name */
                                          255
                                                   /* node/machine name
#define DSM_MAX_NODE_LENGTH
                                          64
                                                      /* msg parm for dsmRCMsg */
#define DSM MAX RC MSG LENGTH
                                          1024
#define DSM_MAX_SERVER_ADDRESS
                                                     /* server address */
                                          1024
#define DSM MAX MC DESCR LENGTH
                                          DSM MAX DESCR LENGTH /* mgmt class */
#define DSM_MAX_SERVERNAME_LENGTH
                                          DSM_MAX_ID_LENGTH /* server name */
#define DSM MAX GET OBJ
                                          4080 /* max objs on BeginGetData */
#define DSM_MAX_PARTIAL_GET_OBJ
                                          1300 /* max partial objs on BeginGetData */
                                               /* max compression algorithm name */
#define DSM_MAX_COMPRESSTYPE_LENGTH 32
/*-------
 Minimum field lengths
#define DSM_MIN_COMPRESS_SIZE 2048 /* minimum number of bytes an object */
                                  /* needs before compression is allowed*/
 /*-----
  Values for mtFlag in dsmSetup call
 +-----
#define DSM MULTITHREAD bTrue
#define DSM_SINGLETHREAD bFalse
    Values for object type in dsmObjName structure
   Note: These values must be kept in sync with dsmcomm.h
+-----*/
#define DSM_OBJ_ANY_TYPE
                                          0xFF /* for future use
```

```
Type definition for compressedState in QryResp
#define DSM OBJ COMPRESSED UNKNOWN 0
#define DSM_OBJ_COMPRESSED_YES 1
#define DSM_OBJ_COMPRESSED_NO 2
Definitions for "group type" field in tsmGrouphandlerIn t
Definitions for "member type" field in tsmGrouphandlerIn_t
#define DSM_MEMBERTYPE_LEADER 0x01 /* group leader */ #define DSM_MEMBERTYPE_MEMBER 0x02 /* group member */
Definitions for "operation type" field in tsmGrouphandlerIn_t
+----*/
| Values for copySer in DetailCG structures for Query Mgmt Class response |
+-----*/
#define Copy_Serial_Static 1 /*Copy_Serialization_Static */
#define Copy_Serial_Shared_Static 2 /*Copy_Serialization_Shared_Static*/
#define Copy_Serial_Shared_Dynamic 3 /*Copy_Serialization_Shared_Dynamic*/
#define Copy_Serial_Dynamic 4 /*Copy_Serialization_Dynamic */
/*------+
| Values for copyMode in DetailCG structures for Query Mgmt Class response |
+-----*/
#define Copy_Mode_Modified 1 /*Copy Mode Modified */
#define Copy_Mode_Absolute 2 /*Copy Mode Absolute */
/*-----+
| Values for objState in qryBackupData structure
| Boundary values for dsmDate.year field in qryArchiveData structure
-----
/*-----
Bits masks for update action parameter on dsmUpdateFS()
+-----
#define DSM_FSUPD_FSTYPE ((unsigned) 0x00000002)
#define DSM_FSUPD_FSINFO ((unsigned) 0x00000004)
#define DSM_FSUPD_BACKSTARTDATE ((unsigned) 0x00000008)
#define DSM_FSUPD_BACKCOMPLETEDATE ((unsigned) 0x00000010)
#define DSM_FSUPD_OCCUPANCY ((unsigned) 0x00000020)
#define DSM_FSUPD_CAPACITY ((unsigned) 0x000000040)
```

```
#define DSM_FSUPD_RESERVED1 ((unsigned) 0x00000100)
Bits mask for backup update action parameter on dsmUpdateObj()
+-----*/
#define DSM_BACKUPD_OWNER ((unsigned) 0x00000001)
#define DSM_BACKUPD_OBJINFO ((unsigned) 0x00000002)
#define DSM_BACKUPD_MC ((unsigned) 0x00000004)
#define DSM_ARCHUPD_OWNER ((unsigned) 0x00000001)
#define DSM_ARCHUPD_OBJINFO ((unsigned) 0x00000002)
#define DSM_ARCHUPD_DESCR ((unsigned) 0x00000004)
| Values for repository parameter on dsmDeleteFS()
+-----*/
#define DSM_ARCHIVE_REP 0x0A /* archive repository */
#define DSM_BACKUP_REP 0x0B /* backup repository */
#define DSM_REPOS_ALL 0x01 /* all respository types */
/*------+
Values for vote parameter on dsmEndTxn()
+-----
#define DSM_VOTE_COMMIT 1 /* commit current transaction */
#define DSM_VOTE_ABORT 2 /* roll back current transaction */
Values for various flags returned in ApiSessInfo structure.
+-----*/
/* Client compression field codes */
#define COMPRESS_YES 1 /* client must compress data
#define COMPRESS_NO 2 /* client must NOT compress data
#define COMPRESS_CD 3 /* client determined
/* Archive delete permission codes. */
#define ARCHDEL_YES 1 /* archive delete allowed #define ARCHDEL_NO 2 /* archive delete NOT allowed
/* Backup delete permission codes. */
#define BACKDEL_YES 1 /* backup delete allowed #define BACKDEL_NO 2 /* backup delete NOT allowed
/*------
  Values for various flags returned in optStruct structure.
 -----*/
#define DSM PASSWD GENERATE 1
#define DSM_PASSWD_PROMPT 0
#define DSM_COMM_TCP 1 /* tcpip */#define DSM_COMM_NAMEDPIPE 2 /* Named pipes */#define DSM_COMM_SHM 3 /* Shared Memory */
/* obsolete commmethods */
#define DSM_COMM_PVM_IUCV 12
#define DSM_COMM_3270
                          12
#define DSM_COMM_IUCV
                          12
#define DSM_COMM_PWSCS 12
#define DSM_COMM_SNA_LU6_2 12
#define DSM_COMM_IPXSPX 12 /* For IPX/SPX support */
#define DSM_COMM_NETBIOS 12 /* NETBIOS */
#define DSM_COMM_400COMM 12
#define DSM_COMM_CLIO 12 /* CLIO/S */
/*-----
Values for userNameAuthorities in dsmInitEx for future use
·
+-----*/
#define DSM_USERAUTH_NONE ((dsInt16_t)0x0000)
#define DSM_USERAUTH_ACCESS ((dsInt16_t)0x0001)
#define DSM_USERAUTH_OWNER ((dsInt16_t)0x0002)
#define DSM_USERAUTH_POLICY ((dsInt16_t)0x0004)
```

```
#define DSM_USERAUTH_SYSTEM ((dsInt16_t)0x0008)
Values for encryptionType on dsmEndSendObjEx, queryResp
+-----*/
#define DSM_ENCRYPT_CLIENTENCRKEY ((dsUint8_t)0x02)
#define DSM_ENCRYPT_DES_56BIT ((dsUint8_t)0x04)
#define DSM_ENCRYPT_AES_128BIT ((dsUint8_t)0x08)
#define DSM_ENCRYPT_AES_256BIT ((dsUint8_t)0x10)
Definitions for mediaClass field.
/*
 * The following constants define a hierarchy of media access classes.
 * Lower numbers indicate media which can supply faster access to data.
/* Fixed: represents the class of on-line, fixed media (such as
          hard disks). */
#define MEDIA FIXED
                                0x10
/* Library: represents the class of mountable media accessible
            through a mechanical mounting device. */
#define MEDIA_LIBRARY 0x20
/* future use */
#define MEDIA_NETWORK
                                0x30
/* future use */
#define MEDIA_SHELF
                                0x40
/* future use */
#define MEDIA_OFFSITE
                                0x50
/* future use */
#define MEDIA UNAVAILABLE
                                0xF0
Type definition for partial object data for dsmBeginGetData()
typedef struct
   dsUint16_t stVersion; /* Structure version */
dsStruct64_t partialObjOffset; /* offset into object to begin reading */
dsStruct64_t partialObjLength; /* amount of object to read */
} PartialObjData;
                                  /* partial object data
#define PartialObjDataVersion 1 /*
                                                                                */
/*------
 Type definition for date structure
typedef struct
                                      /* year, 16-bit integer (e.g., 1990) */
/* month, 8-bit integer (1 - 12) */
/* day. 8-bit integer (1 - 31) */
/* hour, 8-bit integer (0 - 23) */
   dsUint16_t year;
   dsUint8_t month;
              day;
hour;
   dsUint8_t
   dsUint8 t
                                       /* minute, 8-bit integer (0 - 59) */
/* second, b-bit integer (0 - 59) */
   dsUint8 t minute:
   dsUint8 t second;
}dsmDate ;
Type definition for Object ID on dsmGetObj() and in dsmGetList structure
typedef dsStruct64_t ObjID ;
```

```
Type definition for dsmQueryBuff on dsmBeginQuery()
typedef void dsmQueryBuff;
Type definition for dsmGetType parameter on dsmBeginGetData()
typedef enum
       gtBackup = 0x00,
                                         /* Backup processing type
                                          /* Archive processing type */
       gtArchive
} dsmGetType ;
/*------
 Type definition for dsmQueryType parameter on dsmBeginQuery()
typedef enum
  qtArchive = 0x00,
                                  /* Archive query type
                                  /* Backup query type
  qtBackup,
  qtBackupActive,
                                  /* Fast query for active backup files */
                                  /* Filespace query type
  qtFilespace,
                                  /* Mgmt. class query type
  qtMC,
  qtReserved1,
                                  /* future use
  qtReserved2,
                                  /* future use
  gtReserved3.
                                  /* future use
  qtReserved4,
                                  /* future use
  qtBackupGroups,
                                  /* group leaders in a specific fs
  qtOpenGroups,
                                  /* Open groups in a specific fs
  qtReserved5,
                                  /* future use
  qtProxyNodeAuth,
                                  /* nodes that his node can proxy to
  qtProxyNodePeer,
                                  /* Peer nodes with the same target
                                  /* future use
  qtReserved6,
  qtReserved7,
                                  /* future use
                                   /* future use
  qtReserved8
}dsmQueryType ;
 Type definition sendType parameter on dsmBindMC() and dsmSendObj()
typedef enum
  stBackup = 0x00,
                                         /* Backup processing type
                                         /* Archive processing type */
  stArchive,
  stBackupMountWait,
                           /* Backup processing with mountwait on */
  stArchiveMountWait
                             /* Archive processing with mountwait on */
}dsmSendType ;
 Type definition for delType parameter on dsmDeleteObj()
typedef enum
  dtArchive = 0x00,
                                              /* Archive delete type */
                                    /* Backup delete (deactivate) type */
  dtBackup,
                                   /* Backup delete (remove) type */
  dtBackupID
}dsmDelType ;
  Type definition sendType parameter on dsmSetAccess()
typedef enum
  atBackup = 0x00,
                                         /* Backup processing type
  atArchive
                                        /* Archive processing type
}dsmAccessType;
```

```
Type definition for API Version on dsmInit() and dsmQueryApiVersion()
typedef struct
   dsUint16_t version; /* API version
dsUint16_t release; /* API release
dsUint16_t level; /* API level
                                                                                        */
}dsmApiVersion;
   Type definition for API Version on dsmInit() and dsmQueryApiVersion()
typedef struct
   dsUint16_t stVersion; /* Structure version
dsUint16_t version; /* API version
dsUint16_t release; /* API release
dsUint16_t level; /* API level
dsmBool_t unicode; /* API unicode?
smApiVersionEx:
}dsmApiVersionEx;
#define apiVersionExVer 2
 Type definition for Application Version on dsmInit()
typedef struct
   dsUint16_t stVersion; /* Structure version */
dsUint16_t applicationVersion; /* application version number */
dsUint16_t applicationRelease; /* application release number */
dsUint16_t applicationLevel; /* application level number */
dsUint16_t applicationSubLevel; /* application sub level number */
} dsmAppVersion;
#define appVersionVer
/*----
Type definition for object name used on BindMC, Send, Delete, Query
typedef struct S_dsmObjName
   char fs[DSM_MAX_FSNAME_LENGTH + 1]; /* Filespace name */
char h1[DSM_MAX_HL_LENGTH + 1]; /* High level name */
char 11[DSM_MAX_LL_LENGTH + 1]; /* Low level name */
   dsUint8_t objType; /* for object type values, see defines above */
}dsmObjName;
Type definition for Backup delete info on dsmDeleteObj()
+-----*/
typedef struct
   dsUint16_t stVersion;
dsmObjName *objNameP;
dsUint32_t copyGroup;
                                                                /* structure version
/* object name
                                                                   /* copy group
}delBack ;
#define delBackVersion 1
  Type definition for Archive delete info on dsmDeleteObj()
typedef struct
   \begin{array}{ll} \text{dsUint16\_t} & \text{stVersion ;} \\ \text{dsStruct64\_t} & \text{objId ;} \end{array}
                                                                     /* structure version
                                                                        /* object ID
```

```
}delArch ;
#define delArchVersion 1
 Type definition for Backup ID delete info on dsmDeleteObj()
typedef struct
                stVersion ;
  dsUint16 t
                                               /* structure version
  dsStruct64_t
                  objId ;
                                                 /* object ID
}delBackID;
#define delBackIDVersion 1
/*------
 Type definition for delete info on dsmDeleteObi()
typedef union
  delBack backInfo;
  delArch archInfo;
  delBackID backIDInfo ;
}dsmDelInfo;
 Type definition for Object Attribute parameter on dsmSendObj()
typedef struct
  dsUint16_t stVersion;
                                             /* Structure version */
            owner[DSM_MAX_OWNER_LENGTH + 1]; /* object owner */
  dsStruct64_t sizeEstimate;
                                             /* Size estimate in bytes of the object */
  dsmBool_t objCompressed;
dsUint16_t objInfoLength;
                                             /* Is object already compressed? */
                                             /* length of object-dependent info */
              *objInfo;
                                             /* object-dependent info */
  char
  char
              *mcNameP;
                                             /* mgmnt class name for override */
  dsmBool_t
              disableDeduplication;
                                             /* force no dedup for this object */
              useExtObjInfo;
  dsmBool t
                                             /* use ext obj info up to 1536 */
}ObjAttr;
#define ObjAttrVersion 4
 Type definition for mcBindKey returned on dsmBindMC()
typedef struct
  dsUint16 t stVersion;
                                         /* structure version
             mcName[DSM_MAX_MC_NAME_LENGTH + 1];
  char
                                      /* Name of mc bound to object. */
  dsmBool_t backup_cg_exists;
                                                       /* True/false */
  dsmBool_t
             archive cg exists;
                                                        /* True/false */
             backup_copy_dest[DSM_MAX_CG_DEST_LENGTH + 1];
  char
                                            /* Backup copy dest. name */
              archive_copy_dest[DSM_MAX_CG_DEST_LENGTH + 1];
  char
                                                /* Arch copy dest.name */
}mcBindKey;
#define mcBindKeyVersion 1
 Type definition for object list on dsmBeginGetData()
typedef struct
  dsUint16_t
                  stVersion ;
                                    /* structure version
                                                                   */
```

```
PartialObjData *partialObjData; /*list of partial obj data info */
}dsmGetList;
#define dsmGetListVersion 2 /* default if not using Partial Obj data */ #define dsmGetListPORVersion 3 /* version if using Partial Obj data */
Type definition for DataBlk used to Get or Send data
typedef struct
  dsUint16_t stVersion; /* structure version */
dsUint32_t bufferLen; /* Length of buffer passed below */
dsUint32_t numBytes; /* Actual number of bytes read from */
char *bufferPtr; /* Data buffer */
dsUint32_t numBytesCompressed; /* on send actual bytes compressed */
dsUint16_t reserved; /* for future use */
}DataBlk;
#define DataBlkVersion 3
Type definition for Mgmt Class queryBuffer on dsmBeginQuery()
typedef struct S qryMCData
   dsUint16 t stVersion;
                                                      /* structure version */
                                             /* Mgmt class name */
                       /* single name to get one or empty string to get all*/
   dsmBool t
               mcDetail;
                                 /* Want details or not? */
}qryMCData;
#define qryMCDataVersion 1
/*=== values for RETINIT ===*/
#define ARCH RETINIT CREATE 0
#define ARCH_RETINIT_EVENT 1
/*------+
 Type definition for Archive Copy Group details on Query MC response
  -----*/
typedef struct S_archDetailCG
              cgName[DSM_MAX_CG_NAME_LENGTH + 1]; /* Copy group name */
  dsUint16_t frequency; /* Copy (archive) frequency */
  dsUint16_t retainVers;
dsUint8_t copySer;
                                                   /* Retain version */
              copySer; /* for copy serialization values, see defines */
  dsUint8_t copyMode;
                              /* for copy mode values, see defines above */
              destName[DSM_MAX_CG_DEST_LENGTH + 1];  /* Copy dest name */
  dsmBool_t bLanFreeDest; /* Destination has lan free path? */
                                      /* Not currently used */
/* possible values see above */
/* if retInit is EVENT num of days */
  dsmBool_t reserved;
   dsUint8 t
              retainInit;
              retainMin;
  dsUint16_t
               bDeduplicate; /* destination has dedup enabled
  dsmBool t
}archDetailCG;
Type definition for Backup Copy Group details on Query MC response
+-----*/
typedef struct S backupDetailCG
               cgName[DSM_MAX_CG_NAME_LENGTH + 1];
                                                       /* Copy group name */
   char
  dsUint16_t frequency;
dsUint16_t verDataExst;
                                                      /* Backup frequency */
                                                   /* Versions data exists */
  dsUint16 t verDataDltd;
                                                   /* Versions data deleted */
   dsUint16 t retXtraVers;
                                                   /* Retain extra versions */
```

```
/* Retain only versions */
  dsUint16 t
              retOnlyVers;
                             /* for copy serialization values, see defines */
  dsUint8_t
              copySer;
  dsUint8_t
              copyMode:
                             /* for copy mode values, see defines above */
              destName[DSM_MAX_CG_DEST_LENGTH + 1]; /* Copy dest name */
  char
              bLanFreeDest; /* Destination has lan free path? */
  dsmBool t
                                    /* Not currently used
/* destination has dedup enabled
  dsmBool t
              reserved;
  dsmBool t
              bDeduplicate;
}backupDetailCG;
  Type definition for Query Mgmt Class detail response on dsmGetNextQObj()
  -----*/
typedef struct S_qryRespMCDetailData
  dsUint16 t
                 stVersion;
                                                /* structure version */
                 char
                 mcDesc[DSM_MAX_MC_DESCR_LENGTH + 1]; /*mc description */
  char
  archDetailCG
                                    /* Archive copy group detail */
                archDet;
  backupDetailCG backupDet;
                                         /* Backup copy group detail */
}qryRespMCDetailData;
#define qryRespMCDetailDataVersion 4
Type definition for Query Mgmt Class summary response on dsmGetNextQObj()
+-----*/
typedef struct S_qryRespMCData
  dsUint16_t stVersion;
                                                   /* structure version */
  char
              mcName[DSM MAX MC NAME LENGTH + 1];
                                                        /* mc name */
              mcDesc[DSM_MAX_MC_DESCR_LENGTH + 1];
                                                       /* mc description */
  char
}qryRespMCData;
#define qryRespMCDataVersion 1
 Type definition for Archive queryBuffer on dsmBeginQuery()
  ______
typedef struct S qryArchiveData
  dsUint16_t stVersion;
                                                /* structure version */
  dsmObjName *objName;
                                           /* Full dsm name of object */
                                                      /* owner name */
              *owner;
  char
                     /* for maximum date boundaries, see defines above */
  dsmDate
              insDateLowerBound; /* low bound archive insert date */
  dsmDate
              insDateUpperBound;
                                    /* hi bound archive insert date */
              expDateLowerBound;
                                         /* low bound expiration date */
  dsmDate
                                         /* hi bound expiration date */
  dsmDate
              expDateUpperBound;
  char
              *descr;
                                    /* archive description */
} qryArchiveData;
#define qryArchiveDataVersion 1
/*=== values for retentionInitiated field ===*/
#define DSM_ARCH_RETINIT_UNKNOWN 0 /* ret init is unknown (down-level srv)
#define DSM_ARCH_RETINIT_STARTED 1 /* retention clock is started
#define DSM_ARCH_RETINIT_PENDING 2 /* retention clock is not started
/*=== Values for objHeld ===*/
#define DSM ARCH HELD UNKNOWN 0
                                /* unknown hold status (down-level srv) */
#define DSM_ARCH_HELD_FALSE 1 /* object is NOT in a delete hold st #define DSM_ARCH_HELD_TRUE 2 /* object is in a delete hold state
                               /* object is NOT in a delete hold state */
```

```
Type definition for Query Archive response on dsmGetNextQObj()
typedef struct S_qryRespArchiveData
  dsUint16_t
                  stVersion;
                                                      /* structure version */
  dsmObjName
                                               /* Filespace name qualifier */
                  objName;
                  copyGroup;
  dsUint32 t
                                                    /* copy group number */
                  mcName[DSM MAX MC NAME LENGTH + 1];
                                                          /* mc name */
/* owner name */
  char
  char
                  owner[DSM MAX OWNER LENGTH + 1];
                                                        /* Unique copy id */
  dsStruct64 t
                  objId;
  dsStruct64_t
                  reserved;
                                                 /* backward compatability */
  dsUint8 t
                  mediaClass;
                                                     /* media access class */
                                                 /* archive insertion date */
  dsmDate
                  insDate;
  dsmDate
                  expDate;
                                             /* expiration date for object */
                  descr[DSM_MAX_DESCR_LENGTH + 1]; /* archive description */
  char
                  objInfolen; /* length of object-dependent info*/
  dsUint16_t
                 reservedObjInfo[DSM_MAX_OBJINFO_LENGTH]; /*object-dependent info */
  char
  dsUint160_t
                  restoreOrderExt;
                                                         /* restore order */
  dsStruct64_t
                  sizeEstimate;
                                           /* size estimate stored by user*/
  dsUint8 t
                  compressType;
                                                      /* Compression flag*/
                  retentionInitiated; /* object waiting on retention event*/
  dsUint8 t
                  objHeld; /*object is on retention "hold" see values above*/
  dsUint8_t
  dsUint8 t
                  encryptionType;
                                                     /* type of encryption */
                                                 /* obj deduplicated by API*/
  dsmBool t
                  clientDeduplicated;
                  objInfo[DSM_MAX_EXT_OBJINFO_LENGTH]; /*object-dependent info */
  char
                  compressAlg[DSM_MAX_COMPRESSTYPE_LENGTH + 1]; /* compression algorithm name */
  char
}qryRespArchiveData;
#define gryRespArchiveDataVersion 7
 Type definition for Archive sendBuff parameter on dsmSendObj()
typedef struct S_sndArchiveData
                                           /* structure version */
  dsUint16 t stVersion;
                                        /* archive description */
               *descr;
}sndArchiveData;
#define sndArchiveDataVersion 1
 Type definition for Backup queryBuffer on dsmBeginQuery()
typedef struct S gryBackupData
                           /* structure version */
/* full dsm name of object */
  dsUint16_t stVersion;
  dsmObjName *objName;
                              /* owner name */
             *owner;
  char
                              /* object state selector */
/* Date value for point in time restore */
  dsUint8 t objState;
  dsmDate
              pitDate;
                                /* for possible values, see defines above */
}qryBackupData;
#define qryBackupDataVersion 2
typedef struct
 dsUint8 t
            reserved1;
 dsStruct64 t reserved2;
} reservedInfo t;
                                /* for future use */
Type definition for Query Backup response on dsmGetNextQObj()
+-----
typedef struct S_qryRespBackupData
  dsUint16 t
                 stVersion;
                                                      /* structure version */
                                                /* full dsm name of object */
  dsmObjName
              objName;
  dsUint32 t
                  copyGroup;
                                                      /* copy group number */
```

```
mcName[DSM MAX MC NAME LENGTH + 1];
  char
                                                             /* mc name */
                 owner[DSM MAX OWNER LENGTH + 1];
                                                          /* owner name */
  char
                                                     /* Unique object id */
  dsStruct64_t
                 objId;
                                               /* backward compatability */
  dsStruct64 t
                 reserved;
  dsUint8 t
                 mediaClass;
                                                   /* media access class */
  dsUint8 t
                 objState;
                                               /* Obj state, active, etc. */
  dsmDate
                 insDate;
                                                /* backup insertion date */
                 expDate;
                                            /* expiration date for object */
  dsmDate
  dsUint16 t
                 objInfolen;
                                        /* length of object-dependent info*/
                 reservedObjInfo[DSM_MAX_OBJINFO_LENGTH]; /*object-dependent info */
  dsUint160 t
                 restoreOrderExt;
                                                        /* restore order */
  dsStruct64 t
                 sizeEstimate;
                                         /* size estimate stored by user */
  dsStruct64 t
                 baseObjId;
                                           /* length of base object-dependent info*/
  dsUint16 t
                 baseObjInfolen;
  dsUint8 t
                 baseObjInfo[DSM_MAX_OBJINFO_LENGTH]; /* base object-dependent info */
  dsUint160 t
                 baseRestoreOrder;
                                                         /* restore order */
  dsUint32 t
                 fsID:
  dsUint8_t
                 compressType;
  dsmBool t
                 isGroupLeader;
                 isOpenGroup;
  dsmBool t
                                       /* for future use */
  dsUint8 t
                 reserved1;
  dsmBool_t
                reserved2;
                                        /* for future use */
                                        /* for future use */
  dsUint16 t
                 reserved3;
                                        /* for future use */
  reservedInfo t *reserved4;
                                        /* type of encryption */
  dsUint8 t
                 encryptionType;
                                       /* obj deduplicated by API*/
                 clientDeduplicated;
  dsmBool_t
                 objInfo[DSM_MAX_EXT_OBJINFO_LENGTH]; /*object-dependent info */
  char
                 compressAlg[DSM_MAX_COMPRESSTYPE_LENGTH + 1]; /* compression algorithm name */
  char
}qryRespBackupData;
#define gryRespBackupDataVersion 8
  Type definition for Active Backup queryBuffer on dsmBeginQuery()
  Notes: For the active backup query, only the fs (filespace) and objType
          fields of objName need be set. objType can only be set to
          DSM_OBJ_FILE or DSM_OBJ_DIRECTORY. DSM_OBJ_ANY_TYPE will not
          find a match on the query.
typedef struct S_qryABackupData
  dsUint16 t
                 stVersion;
                                                    /* structure version */
                 *objName;
  dsmOb.iName
                                             /* Only fs and objtype used */
}qryABackupData;
#define qryABackupDataVersion 1
/*-----
Type definition for Query Active Backup response on dsmGetNextQObj()
+-----
typedef struct S_qryARespBackupData
                                                /* structure version */
  dsUint16_t stVersion;
  dsmObjName objName;
                                          /* full dsm name of object */
  dsUint32 t copyGroup;
                                           /* copy group number */
             mcName[DSM_MAX_MC_NAME_LENGTH + 1];/*management class name*/
  char
             owner[DSM_MAX_OWNER_LENGTH + 1]; /* owner name */
  char
                                            /* backup insertion date */
  dsmDate
              insDate;
                                    /* length of object-dependent info*/
  dsUint16 t objInfolen;
              reservedObjInfo[DSM MAX OBJINFO LENGTH]; /*object-dependent info */
              objInfo[DSM_MAX_EXT_OBJINFO_LENGTH]; /*object-dependent info */
  char
}gryARespBackupData;
#define qryARespBackupDataVersion 2
 Type definition for Backup queryBuffer on dsmBeginQuery()
typedef struct qryBackupGroups
```

```
dsUint16_t stVersion;
                            /* structure version */
  dsUint8 t groupType;
               *fsName;
  char
  char
               *owner;
  dsStruct64_t groupLeader0bjId;
  dsUint8 t
               objType;
  dsmBool_t
               noRestoreOrder;
  dsmBool_t
               noGroupInfo;
  char
               *h1;
}qryBackupGroups;
#define qryBackupGroupsVersion 3
/*------
 Type definition for proxynode queryBuffer on dsmBeginQuery()
typedef struct qryProxyNodeData
                                        /* structure version */
/* target node name */
  dsUint16_t stVersion;
              *targetNodeName;
  char
}qryProxyNodeData;
#define gryProxyNodeDataVersion 1
Type definition for qryRespProxyNodeData parameter used on dsmGetNextQObj()
typedef struct
  dsUint16 t
                  stVersion;
                                                        /* structure version */
  char
                   targetNodeName[DSM_MAX_ID_LENGTH+1]; /* target node name */
                  peerNodeName[DSM_MAX_ID_LENGTH+1]; /* Peer node name hlAddress[DSM_MAX_ID_LENGTH+1]; /* peer hlAddress llAddress[DSM_MAX_ID_LENGTH+1]; /* peer hlAddress
  char
                                                                             */
  char
  char
}qryRespProxyNodeData;
#define qryRespProxyNodeDataVersion 1
  Type definition for WINNT and OS/2 Filespace attributes
typedef struct
               driveLetter; /* drive letter for filespace */
fsInfolenath: /* fsInfolenath used */
  char
                                      /* fsInfo length used
  dsUint16_t fsInfoLength;
               fsInfo[DSM_MAX_FSINFO_LENGTH];/*caller-determined data */
  char
}dsmDosFSAttrib ;
 Type definition for UNIX Filespace attributes
typedef struct
                                /* fsInfo length used
  dsUint16_t fsInfoLength;
               fsInfo[DSM_MAX_FSINFO_LENGTH];/*caller-determined data */
}dsmUnixFSAttrib ;
Type definition for NetWare Filespace attributes
typedef dsmUnixFSAttrib dsmNetwareFSAttrib;
Type definition for Filespace attributes on all Filespace calls
typedef union
```

```
dsmNetwareFSAttrib netwareFSAttr;
  dsmUnixFSAttrib unixFSAttr;
  dsmDosFSAttrib dosFSAttr;
}dsmFSAttr;
Type definition for fsUpd parameter on dsmUpdateFS()
typedef struct S_dsmFSUpd
  /* structure version
/* filespace type
/* occupancy estimate
  dsStruct64_t capacity;
                                      /* capacity estimate
  dsmFSAttr
                fsAttr ;
                                       /* platform specific attributes */
}dsmFSUpd ;
#define dsmFSUpdVersion 1
      ______
  Type definition for Filespace queryBuffer on dsmBeginQuery()
typedef struct S_qryFSData
  dsUint16_t stVersion;
                                     /* structure version */
                                      /* File space name */
  char
             *fsName;
}qryFSData;
#define qryFSDataVersion 1
      ._____
Type definition for Query Filespace response on dsmGetNextQObj()
typedef struct S_qryRespFSData
  dsUint16 t stVersion;
                                                      /* structure version */
  char fsName[DSM_MAX_FSNAME_LENGTH + 1]; /* Filespace name */
char fsType[DSM_MAX_FSTYPE_LENGTH + 1]; /* Filespace type */
  dsStruct64_t occupancy;
                                                 /* Occupancy est. in bytes.*/
  dsStruct64_t capacity;
dsmFSAttr fsAttr;
                                                 /* Capacity est. in bytes. */
                                        /* platform specific attributes */
                backStartDate;
                                        /* start backup date
/* end backup Date
/* For future use
  dsmDate
              backCompleteDate;
  dsmDate
                                                                          */
          reserved1;
lastReplStartDate;
  dsmDate
                                       /* The last time replication was started */
  dsmDate
             lastReplCmpltDate;
                                        /* The last time replication completed */
  dsmDate
                                        /* (could have had a failure,
/* but it still completes)
                                              but it still completes)
  dsmDate
                lastBackOpDateFromServer; /* The last store time stamp the client */
                                         /* saved on the server
                 lastArchOpDateFromServer; /* The last store time stamp the client \*/
  dsmDate
                                         /* saved on the server
  dsmDate
                 lastSpMgOpDateFromServer; /* The last store time stamp the client */
                                         /* saved on the server
  dsmDate
                 lastBackOpDateFromLocal; /* The last store time stamp the client */
                                         /* saved on the Local
  dsmDate
                 lastArchOpDateFromLocal; /* The last store time stamp the client */
                                         /* saved on the Local
                 lastSpMgOpDateFromLocal; /* The last store time stamp the client */
  dsmDate
                                         /* saved on the Local
                 failOverWriteDelay;
                                         /* Minutes for client to wait before allowed */
  dsInt32_t
                                         /* to store to this Repl srvr, Specail codes: */
                                         /* NO ACCESS(-1), ACCESS RDONLY (-2)
}qryRespFSData;
#define gryRespFSDataVersion 4
 Type definition for regFilespace parameter on dsmRegisterFS()
```

```
typedef struct S_regFSData
                                                            /* structure version */
  dsUint16_t
                 stVersion;
          *fsName;
                                                  /* Filespace name */
  char
                  *fsType;
  char
                                                    /* Filespace type */
  dsStruct64_t occupancy;
dsStruct64_t capacity;
                                                    /* Occupancy est. in bytes. */
                                                    /* Capacity est. in bytes. */
                                                /* platform specific attributes */
  dsmFSAttr
                  fsAttr ;
}regFSData;
#define regFSDataVersion 1
Type definition for dedupType used in apisessInfo
typedef enum
  dedupServerOnly= 0x00,
                                   /* dedup only done on server */
  dedupClientOrServer
                                    /* dedup can be done on client or server */
}dsmDedupType ;
 Type definition for fail over configuration and status
   failOvrNotConfigured = 0x00,
   failOvrConfigured,
  failOvrConnectedToReplServer
}dsmFailOvrCfgType ;
  Type definition for session info response on dsmQuerySessionInfo()
  -----*/
typedef struct
   dsUint16_t stVersion; /* Structure version
      /* Server information
      /*-----
         serverHost[DSM_MAX_SERVERNAME_LENGTH+1];
  /* Network host name of DSM server */
dsUint16_t serverPort; /* Server comm port on host
dsmDate serverDate; /* Server's date/time
char serverType[DSM_MAX_SERVERTYPE_LENGTH+1];
  /* Server's execution platform

dsUint16_t serverVer; /* Server's version number

dsUint16_t serverRel; /* Server's release number

dsUint16_t serverLev; /* Server's level number

dsUint16_t serverSubLev; /* Server's sublevel number
     /* Client Defaults
     /*----*/
  char nodeType[DSM_MAX_PLATFORM_LENGTH+1]; /*node/application type*/
char fsdelim; /* File space delimiter */
char hldelim; /* Delimiter betw highlev & lowlev */
dsUint8_t compression; /* Compression flag */
dsUint8_t archDel; /* Archive delete permission */
dsUint8_t backDel; /* Backup delete permission */
dsUint3_t maxBytesPerTxn; /* for future use */
dsUint16_t maxObjPerTxn; /* The max objects allowed in a txn */

/**
     /*-----*/
      /* Session Information
            ._____
         id[DSM_MAX_ID_LENGTH+1]; /* Sign-in id node name
   char
              owner[DSM_MAX_OWNER_LENGTH+1]; /* Sign-in owner
   char
                                    /* (for multi-user platforms)
                                                                            */
              confFile[DSM PATH MAX + DSM NAME MAX +1];
   char
                                      /* len is platform dep
                                                                            */
```

```
/* dsInit name of appl config file */
  dsUint8 t opNoTrace; /* dsInit option - NoTrace = 1 */
     /* Policy Data
     /*-----/
          domainName[DSM_MAX_DOMAIN_LENGTH+1]; /* Domain name
  char
              policySetName[DSM_MAX_PS_NAME_LENGTH+1];
  /* Active policy set name */
dsmDate polActDate; /* Policy set activation date */
char dfltMCName[DSM_MAX_MC_NAME_LENGTH+1];/* Default Mgmt Class */
  dsUint16_t gpBackRetn; /* Grace-period backup retention dsUint16_t gpArchRetn; /* Grace-period archive retention
                adsmServerName[DSM_MAX_SERVERNAME_LENGTH+1]; /* adsm server name */
  char adsmServerName[DSM_MAX_SERVERNAME_LENGIH+1]; /* ausiii server inquie ^/ dsmBool_t archiveRetentionProtection; /* is server Retention protection enabled */
  char
  dsStruct64_t maxBytesPerTxn_64; /* for future use dsmBool_t lanFreeEnabled; /* lan free option is set dsmDedupType dedupType; /* server or clientOrServer
                                         /* server or clientOrServer
        accessNode[DSM_MAX_ID_LENGTH+1]; /* as node node name
  /* Replication and fail over information
  /*-----*/
  dsmFailOvrCfgType failOverCfgType; /* status of fail over */
  char replServerName[DSM_MAX_SERVERNAME_LENGTH+1]; /* repl server name */
                homeServerName[DSM_MAX_SERVERNAME_LENGTH+1]; /* home server name */
  char
                replServerHost[DSM_MAX_SERVERNAME_LENGTH+1]; /* Network host name of DSM server */
  dsInt32_t
                replServerPort;
                                                           /* Server comm port on host
}ApiSessInfo;
#define ApiSessInfoVersion 6
 Type definition for Query options response on dsmQueryCliOptions()
  and dsmQuerySessOptions()
typedef struct
             dsmiDir[DSM PATH MAX + DSM NAME MAX +1];
  char
  char
             dsmiConfig[DSM PATH MAX + DSM NAME MAX +1];
             serverName[DSM MAX SERVERNAME LENGTH+1];
  char
  dsInt16_t commMethod;
  serverAddress[DSM_MAX_SERVER_ADDRESS];
  dsmBool t compression;
  dsmBool_t compressalways;
  dsmBool_t passwordAccess;
}optStruct ;
Type definition for LogType used in logInfo
typedef enum
  logServer = 0x00,
                        /* log msg only to server */
  logLocal,
                             /* log msg only to local error log */
  logBoth,
                               /* log msg to server and to local error log */
  logNone
}dsmLogType ;
 Type definition for logInfo parameter used on dsmLogEvent()
typedef struct
  char
             *message; /* text of message to be logged */
```

```
dsmLogType logType; /* log type : local, server, both */
}logInfo;
Type definition for qryRespAccessData parameter used on dsmQueryAccess()
typedef struct
                    stVersion;
   dsUint16 t
                                                             /* structure version
                        node[DSM_MAX_ID_LENGTH+1]; /* node name
   char
   /* object name
                                                             /* archive or backup
   dsUint32 t
                        ruleNumber;
                                                             /* Access rule id
}qryRespAccessData;
#define qryRespAccessDataVersion 1
 Type definition for envSetUp parameter on dsmSetUp()
typedef struct S_envSetUp
  dsUint16_t stVersion; /* structur
char dsmiDir[DSM_PATH_MAX + DSM_NAME_MAX +1];
char dsmiConfig[DSM_PATH_MAX + DSM_NAME_MAX +1];
char dsmiLog[DSM_PATH_MAX + DSM_NAME_MAX +1];
char **argy; /* for executables name argv[0] */
char logName[DSM_NAME_MAX +1];
                                                             /* structure version */
   char
                    logName[DSM_NAME_MAX +1];
                reserved1; /* for future use */
   dsmBool t
   dsmBool t
                     reserved2;
                                                       /* for future use */
}envSetUp;
#define envSetUpVersion 4
  Type definition for dsmInitExIn_t
typedef struct dsmInitExIn_t
   dsUint16 t
                        stVersion;
                                                               /* structure version */
   dsmApiVersionEx
 *apiVersionExP;
            *clientNodeNameP;
*clientOwnerNameP;
*clientPasswordP;
*userNameP;
*userPasswordP;
*applicationType
   char
   char
                         *clientOwnerNameP;
   char
   char
   char
  char *userPasswordP;
char *applicationTypeP;
char *configfile;
char *options;
char dirDelimiter;
dsmBool_t useUnicode;
dsmBool_t bCrossPlatform;
dsmBool_t bService;
dsmBool_t bEncryptKeyEnabled;
char *encryptionPasswordP;
dsmBool_t useIsmBuffers:
                    useTsmBuffers;
numTsmBuffers;
   dsmBool t
   dsUint8 t
                         *appVersionP;
   dsmAppVersion
}dsmInitExIn t;
#define dsmInitExInVersion 5
 Type definition for dsmInitExOut t
  typedef struct dsmInitExOut_t
   dsUint16 t
                       stVersion;
                                                              /* structure version */
```

```
userNameAuthorities;
infoRC; /* error return code if encour
adsmServerName[DSM_MAX_SERVERNAME_LENGTH+1];
  dsInt16 t
  dsInt16_t
                               /* error return code if encountered */
  char
                serverVer; /* Server's version number serverRel; /* Server's release number serverLev; /* Server's level number serverSubLev; /* Server's sublevel number
  dsUint16 t
  dsUint16 t
                                                                       */
  dsUint16_t
                                                                       */
  dsUint16 t
                                                                       */
  dsmBool t
                     bIsFailOverMode; /* true if failover has occured */
                     replServerName[DSM MAX SERVERNAME LENGTH+1]; /* repl server name */
  char
                     homeServerName[DSM_MAX_SERVERNAME_LENGTH+1]; /* home server name */
  char
}dsmInitExOut_t;
#define dsmInitExOutVersion 3
Type definition for LogType used in logInfo
+-----
typedef enum
  logSevInfo = 0x00, /* information ANE4991 */
  logSevWarning,
                          /* Error ANE4993 */
/* severe ANE4994 */
  logSevError,
  logSevSevere,
  logSevLicense,
                         /* License ANE4995 */
  logSevTryBuy
                          /* try Buy ANE4996 */
}dsmLogSeverity ;
  Type definition for dsmLogExIn t
+-----*/
typedef struct dsmLogExIn t
  dsUint16 t
                     stVersion; /* structure version */
  dsmLogSeverity severity;
                     appMsgID[8];
  char
                     logType; /* log type : local, server, both */
*message; /* text of message to be logged */
  dsmLogType
  char
                    appName[DSM_MAX_PLATFORM_LENGTH];
  char
                     osPlatform[DSM MAX PLATFORM LENGTH];
  char
                     appVersion[DSM_MAX_PLATFORM_LENGTH];
  char
}dsmLogExIn_t;
#define dsmLogExInVersion 2
 Type definition for dsmlogExOut_t
typedef struct dsmLogExOut t
  dsUint16_t
                     stVersion; /* structure version */
}dsmLogExOut_t;
#define dsmLogExOutVersion 1
 Type definition for dsmRenameIn t
+-----*/
typedef struct dsmRenameIn t
  dsUint16 t
                                                  /* structure version */
                   stVersion:
                dsmHandle;
repository;
*objNameP;
  dsUint32 t
                                                  /* handle for session */
  dsUint8_t
                                                  /* Backup or Archive */
  dsmOb.jName
                                                  /* object name */
                   newHl[DSM_MAX_HL_LENGTH + 1]; /* new High level name */
  char
                   newL1[DSM_MAX_LL_LENGTH + 1]; /* new Low level name */
  char
  dsmBool t
                                                 /* merge into existing name*/
                   merge;
  ObjID
                   objId;
                                                  /* objId for Archive */
```

```
}dsmRenameIn t;
#define dsmRenameInVersion 1
/*------
 Type definition for dsmRenameOut_t
  -----*/
typedef struct dsmRenameOut_t
  dsUint16 t
                 stVersion;
                                             /* structure version */
}dsmRenameOut_t;
#define dsmRenameOutVersion 1
 Type definition for dsmEndSendObjExIn_t
+-----*/
typedef struct dsmEndSendObjExIn_t
  /* structure version */
                                         /* handle for session */
}dsmEndSendObjExIn_t;
#define dsmEndSendObjExInVersion 1
Type definition for dsmEndSendObjExOut_t
+-----*/
typedef struct dsmEndSendObjExOut t
 }dsmEndSendObjExOut t;
#define dsmEndSendObjExOutVersion 3
  Type definition for dsmGroupHandlerIn_t
+-----*/
typedef struct dsmGroupHandlerIn_t
  dsUint16_t stVersion; /* structure version */
dsUint32_t dsmHandle; /* handle for session */
dsUint8_t groupType; /* Type of group */
dsUint8_t actionType; /* Type of group operation */
dsUint8_t memberType; /* Type of member: Leader or member */
dsStruct64_t leaderObjId; /* OBJID of the groupleader when manipulating a member */
char **virigueGroupTagP: /* Unique group identifier */
               *uniqueGroupTagP; /* Unique group identifier
*objNameP; /* group leader object name */
memberObjList; /* list of objects to remove, assign
  char
  dsmObjName
  dsmGetList
}dsmGroupHandlerIn t;
#define dsmGroupHandlerInVersion 1
 Type definition for dsmGroupHandlerExOut t
 -----*/
typedef struct dsmGroupHandlerOut t
               stVersion;
                                             /* structure version */
  dsUint16_t
}dsmGroupHandlerOut_t;
#define dsmGroupHandlerOutVersion 1
```

```
Type definition for dsmEndTxnExIn t
  typedef struct dsmEndTxnExIn_t
  dsUint16 t
              stVersion;
                                        /* structure version */
  dsUint32_t dsmHandle;
                                        /* handle for session */
  dsUint8 t
               vote;
}dsmEndTxnExIn_t;
#define dsmEndTxnExInVersion 1
 Type definition for dsmEndTxnExOut t
  -----*/
typedef struct dsmEndTxnExOut t
  dsUint8_t reserved1;
dsUint16_t reserved2;
                                    /* future use
                                 /* future use
}dsmEndTxnExOut_t;
#define dsmEndTxnExOutVersion 1
Type definition for dsmEndGetDataExIn t
typedef struct dsmEndGetDataExIn_t
  }dsmEndGetDataExIn_t;
#define dsmEndGetDataExInVersion 1
Type definition for dsmEndGetDataExOut t
+-----*/
typedef struct dsmEndGetDataExOut_t
  dsUint16_t stVersion; /* structure version */
dsUint16_t reason; /* reason code */
dsStruct64_t totalLFBytesRecv; /* total lan free bytes recieved */
}dsmEndGetDataExOut_t;
#define dsmEndGetDataExOutVersion 1
Type definition for object list on dsmRetentionEvent()
typedef struct dsmObjList
  *objId;
}dsmObjList_t;
#define dsmObjlistVersion 1
| Type definition eventType used on dsmRetentionEvent
typedef enum
  eventRetentionActivate = 0x00, /* signal the server that the event has occurred */
                            /* suspend delete/expire of the object */
/* Resume normal delete/expire processing */
  eventHoldObj,
  eventReleaseObj
}dsmEventType_t;
```

```
Type definition for on dsmRetentionEvent()
typedef struct dsmRetentionEventIn t
  dsUint16_t stVersion;
dsUint32_t dsmHandle;
dsmEventType_t eventType;
dsmObjList_t objList;
                                  /* structure version */
/* session Handle */
/* Event type */
                                            /* object ID
}dsmRetentionEventIn_t;
#define dsmRetentionEventInVersion 1
 Type definition for on dsmRetentionEvent()
typedef struct dsmRetentionEventOut_t
              stVersion ;
  dsUint16_t
                                           /* structure version */
}dsmRetentionEventOut_t;
\#define dsmRetentionEventOutVersion 1
 Type definition for on dsmRequestBuffer()
typedef struct requestBufferIn t
  /* structure version */
                                            /* session Handle */
}requestBufferIn_t;
#define requestBufferInVersion 1
 Type definition for on dsmRequestBuffer()
typedef struct requestBufferOut_t
  }requestBufferOut_t;
#define requestBufferOutVersion 1
Type definition for on dsmReleaseBuffer()
  _____
typedef struct releaseBufferIn_t
  dsUint16_t stVersion; /* structure version */
dsUint32_t dsmHandle; /* session Handle */
dsUint8_t tsmBufferHandle; /* handle to tsm Data buffer */
char *dataPtr; /* Address to write data to */
}releaseBufferIn_t;
#define releaseBufferInVersion 1
Type definition for on dsmReleaseBuffer()
+-----
typedef struct releaseBufferOut_t
  dsUint16_t stVersion ; /* structure version */
}releaseBufferOut t;
```

```
#define releaseBufferOutVersion 1
Type definition for on dsmGetBufferData()
+----*/
typedef struct getBufferDataIn t
  dsUint16_t
                                                   /* structure version */
                     stVersion;
  dsUint32 t
                     dsmHandle;
                                                   /* session Handle */
}getBufferDataIn t;
#define getBufferDataInVersion 1
 Type definition for on dsmGetBufferData()
+-----*/
typedef struct getBufferDataOut t
  }getBufferDataOut t;
#define getBufferDataOutVersion 1
/*-------
Type definition for on dsmSendBufferData()
typedef struct sendBufferDataIn_t
  dsUint16_t stVersion; /* structure version */
dsUint32_t dsmHandle; /* session Handle */
dsUint8_t tsmBufferHandle; /* handle to tsm Data buffer */
char *dataPtr; /* Address of actual data to send */
dsUint32_t numBytes; /* Actual number of bytes to send from dataPtr*/
  dsUint32_t
}sendBufferDataIn t;
#define sendBufferDataInVersion 1
Type definition for on dsmSendBufferData()
+-----*/
typedef struct sendBufferDataOut t
                stVersion; /* structure version */
  dsUint16_t
}sendBufferDataOut t;
#define sendBufferDataOutVersion 1
Type definition for dsmUpdateObjExIn t
typedef struct dsmUpdateObjExIn_t
  dsUint16_t stVersion; /* structure version */
dsUint32_t dsmHandle; /* session Handle */
dsmSendType sendType; /* send type back/arch */
char *descrP; /* archive description */
dsmObjName *objNameP; /* objName */
ObjAttr *objAttrPtr; /* attribute */
dsUint32_t objUpdAct; /* update action */
/* obiId for archive */
              objUpdAct;
archObjId;
                                       /* objId for archive */
  ObjID
}dsmUpdateObjExIn t;
#define dsmUpdateObjExInVersion 1
  Type definition for dsmUpdateObjExOut t
```

```
typedef struct dsmUpdateObjExOut t
   dsUint16_t
                                /* structure version */
                  stVersion;
}dsmUpdateObjExOut_t;
#define dsmUpdateObjExOutVersion 1
#if (_OPSYS_TYPE == DS_WINNT) && !defined(_WIN64)
#pragma pack()
#endif
#ifdef MAC
#pragma options align=reset
#endif /* _H_DSMAPITD */
* Tivoli Storage Manager
* API Client Component
* (C) Copyright IBM Corporation 1993,2010
************
* Header File Name: tsmapitd.h
* Environment:
                **************
                ** This is a platform-independent source file **
* Design Notes:
                This file contains basic data types and constants
                 includable by all client source files. The constants
                 within this file should be set properly for the
                 particular machine and operating system on which the
                 client software is to be run.
                 Platform specific definitions are included in dsmapips.h
* Descriptive-name: Definitions for Tivoli Storage manager API constants
#ifndef H TSMAPITD
#define _H_TSMAPITD
/*=== set the structure alignment to pack the structures ===*/
#if _OPSYS_TYPE == DS_WINNT
#ifdef _WIN64
#pragma pack(8)
#else
#pragma pack(1)
#endif
#endif
#ifdef MAC
#pragma options align = packed
/*----
Win32 applications using the tsm interface must use the
-DUNICODE flag during compilation.
#if _OPSYS_TYPE == DS_WINNT && !defined(DSMAPILIB)
#ifndef UNICODE
#error "Win32 applications using the TSM interface MUST be compiled with the -DUNICODE flag"
```

```
#endif
#endif
/*----
Mac OS X applications using the tsm interface must use the
-DUNICODE flag during compilation.
-----*/
#if OPSYS TYPE == DS_MACOS && !defined(DSMAPILIB)
#ifndef UNICODE
#error "Mac OS X applications using the TSM interface MUST be compiled with the -DUNICODE flag"
#endif
#endif
Type definition for dsmGetType parameter on tsmBeginGetData()
typedef enum
  gtTsmBackup = 0x00,
                                    /* Backup processing type */
                                    /* Archive processing type
  gtTsmArchive
} tsmGetType ;
Type definition for dsmQueryType parameter on tsmBeginQuery()
typedef enum
                                   /* Archive query type
  qtTsmArchive = 0x00,
                                                             */
                                    /* Backup query type
  gtTsmBackup,
  qtTsmBackupActive,
                                    /* Fast query for active backup files */
                                    /* Filespace query type */
  qtTsmFilespace,
                                    /* Mgmt. class query type */
  qtTsmMC,
   qtTsmReserved1,
                                    /* future use */
                                    /* future use
   qtTsmReserved2,
   qtTsmReserved3,
                                    /* future use
   qtTsmReserved4,
                                    /* future use
                                   /* All group leaders in a specific filespace */
  qtTsmBackupGroups,
                                   /* All group members associated with a leader */
  qtTsmOpenGroups,
                                   qtTsmReserved5,
  qtTsmProxyNodeAuth,
qtTsmProxyNodePeer,
                                    /* peer nodes under this target node */
                                    /* future use */
   qtTsmReserved6,
   qtTsmReserved7,
                                    /* future use
                                     /* future use
   qtTsmReserved8
} tsmQueryType ;
/*----
Type definition sendType parameter on tsmBindMC() and tsmSendObj()
+-----*/
typedef enum
  stTsmBackup = 0x00,
                                        /* Backup processing type */
  stTsmArchive, /* Archive processing type */
stTsmBackupMountWait, /* Backup processing with mountwait on */
stTsmArchiveMountWait /* Archive processing with mountwait on */
                                       /* Archive processing type */
} tsmSendType ;
 Type definition for delType parameter on tsmDeleteObj()
typedef enum
  dtTsmArchive = 0x00,
                                             /* Archive delete type */
  dtTsmBackup,
                                   /* Backup delete (deactivate) type */
  dtTsmBackupID
                                  /* Backup delete (remove) type */
} tsmDelType ;
```

```
/*------
  Type definition sendType parameter on tsmSetAccess()
 +------
typedef enum
  atTsmBackup = 0x00,
                                              /* Backup processing type */
                                              /* Archive processing type */
  atTsmArchive
}tsmAccessType;
 Type definition for Overwrite parameter on tsmSendObj()
 +-----*/
typedef enum
  owIGNORE = 0x00,
  owYES,
  owN0
}tsmOwType;
 Type definition for API Version on tsmInit() and tsmQueryApiVersion()
typedef struct
  dsUint16_t stVersion; /* Structure version
dsUint16_t version; /* API version
dsUint16_t release; /* API release
dsUint16_t level; /* API level
dsUint16_t subLevel; /* API sub level
dsmBool_t unicode; /* API unicode?
tsmApiVersionEx;
} tsmApiVersionEx;
#define tsmApiVersionExVer 2
 Type definition for Application Version on tsmInit()
typedef struct
  dsUint16_t stVersion; /* Structure version */
dsUint16_t applicationVersion; /* application version number */
dsUint16_t applicationRelease; /* application release number */
dsUint16_t applicationLevel; /* application level number */
dsUint16_t applicationSubLevel; /* application sub level number */
} tsmAppVersion;
#define tsmAppVersionVer
 Type definition for object name used on BindMC, Send, Delete, Query
typedef struct tsmObjName
                                                       /* Filespace name */
  dsChar t fs[DSM MAX FSNAME LENGTH + 1];
  dsChar_t hl[DSM_MAX_HL_LENGTH + 1];
dsChar_t ll[DSM_MAX_LL_LENGTH + 1];
                                                          /* High level name */
                                                          /* Low level name */
  dsUint8_t objType; /* for object type values, see defines above */
  dsChar t dirDelimiter;
} tsmObjName;
/*-----
Type definition for Backup delete info on dsmDeleteObj()
 +-----
typedef struct tsmDelBack
```

```
stVersion ;
*objNameP ;
copyGroup ;
                                                    /* structure version
/* object name
/* copy group
   dsUint16 t
   tsmObjName
   dsUint32 t
                     copyGroup;
} tsmDelBack;
#define tsmDelBackVersion 1
 Type definition for Archive delete info on dsmDeleteObj()
typedef struct
   dsUint16 t
                   stVersion ;
                                                      /* structure version
   dsStruct64 t objId;
                                                       /* object ID
} tsmDelArch;
#define tsmDelArchVersion 1
 Type definition for Backup ID delete info on dsmDeleteObj()
 +-----
typedef struct
{
  dsUint16 t
                   stVersion ;
                                                       /* structure version
   dsStruct64 t
                                                         /* object ID
                     objId ;
} tsmDelBackID;
#define tsmDelBackIDVersion 1
 Type definition for delete info on dsmDeleteObj()
typedef union
  tsmDelBack backInfo ;
tsmDelArch archInfo ;
   tsmDelBackID backIDInfo;
} tsmDelInfo;
 Type definition for Object Attribute parameter on dsmSendObj()
typedef struct tsmObjAttr
   dsStruct64_t sizeEstimate; /* Size estimate in bytes of the object */
dsmBool_t objCompressed; /* Is object already compressed? */
dsUint16_t objInfoLength; /* length of object-dependent info */
char *objInfo; /* object-dependent info byte buffer */
dsChar t *mcNameP: /* moment class name for overnide */
   char *objInfo;
dsChar_t *mcNameP;
                                             /* mgmnt class name for override
  tsmOwType reserved1; /* for future use
tsmOwType reserved2; /* for future use
dsmBool_t disableDeduplication; /* force no dedup for this object */
dsmBool_t useExtObjInfo; /* use ext objinfo up to 1536
                                                                                        */
} tsmObjAttr;
#define tsmOb.jAttrVersion 5
 Type definition for mcBindKey returned on dsmBindMC()
typedef struct tsmMcBindKey
   dsUint16 t stVersion;
                                               /* structure version
```

```
dsChar t
             mcName[DSM MAX MC NAME LENGTH + 1];
  /* Name of mc bound to object. */
  dsmBool_t backup_cg_exists;
                                                      /* True/false */
  dsmBool t
            archive_cg_exists;
                                                      /* True/false */
  dsChar t
             backup_copy_dest[DSM_MAX_CG_DEST_LENGTH + 1];
  /* Backup copy dest. name */
            archive copy dest[DSM MAX CG DEST LENGTH + 1];
  /* Arch copy dest.name */
} tsmMcBindKey;
#define tsmMcBindKeyVersion 1
Type definition for Mgmt Class queryBuffer on dsmBeginQuery()
+-----
typedef struct tsmQryMCData
  dsUint16_t stVersion;
                                                  /* structure version */
  dsChar t *mcName; /* Mgmt class name */
  /* single name to get one or empty string to get all*/
  dsmBool t mcDetail;
                                               /* Want details or not? */
} tsmQryMCData;
#define tsmQryMCDataVersion 1
 Type definition for Archive Copy Group details on Query MC response
typedef struct tsmArchDetailCG
              cgName[DSM_MAX_CG_NAME_LENGTH + 1]; /* Copy group name */
  dsChar t
                          /* Copy (archive) frequency */
  dsUint16 t frequency;
  dsUint16 t retainVers;
                                                  /* Retain version */
              copySer; /* for copy serialization values, see defines */
copyMode; /* for copy mode values, see defines above */
  dsUint8 t
  dsUint8 t
  dsChar t
              destName[DSM MAX CG DEST LENGTH + 1]; /* Copy dest name */
  dsmBool t
              bLanFreeDest; /* Destination has lan free path? */
  dsmBool t
                                               /* Not currently used */
              reserved;
                                 /* possible values see dsmapitd.h */
/* if retInit is EVENT num of days */
  dsUint8 t
              retainInit:
  dsUint16 t
              retainMin;
                                  /* destination has dedup enabled
  dsmBool t
}tsmArchDetailCG;
Type definition for Backup Copy Group details on Query MC response
+-----*/
typedef struct tsmBackupDetailCG
  dsChar t
              cgName[DSM MAX CG NAME LENGTH + 1];
                                                   /* Copy group name */
  dsUint16 t frequency;
                                                   /* Backup frequency */
                                               /* Versions data exists */
  dsUint16 t verDataExst;
                                               /* Versions data deleted */
  dsUint16 t verDataDltd;
  dsUint16 t
              retXtraVers;
                                              /* Retain extra versions */
                                               /* Retain only versions */
  dsUint16 t
              retOnlyVers;
              copySer;
copyMode;
  dsUint8 t
                           /* for copy serialization values, see defines */
  dsUint8 t
                           /* for copy mode values, see defines above */
  dsChar t
              destName[DSM_MAX_CG_DEST_LENGTH + 1]; /* Copy dest name */
              bLanFreeDest; \overline{\phantom{a}} /* Destination has lan free path? */
  dsmBool t
              reserved;
  dsmBool t
                                                 /* Not currently used */
  dsmBool t
              bDeduplicate;
                                    /* destination has dedup enabled */
}tsmBackupDetailCG;
/*-----+
 Type definition for Query Mgmt Class detail response on dsmGetNextQObj()
```

```
typedef struct tsmQryRespMCDetailData
                                              /* structure version */
  dsUint16 t
                 stVersion;
  dsChar t
                mcName[DSM MAX MC NAME LENGTH + 1]; /* mc name */
  dsChar t
                mcDesc[DSM_MAX_MC_DESCR_LENGTH + 1]; /*mc description */
  archDetailCG
                archDet;
                                      /* Archive copy group detail */
  backupDetailCG backupDet;
                                       /* Backup copy group detail */
} tsmQryRespMCDetailData;
#define tsmQryRespMCDetailDataVersion 4
 Type definition for Query Mgmt Class summary response on dsmGetNextQObj()
typedef struct tsmQryRespMCData
  dsUint16 t stVersion;
                                                  /* structure version */
  dsChar_t
              mcName[DSM MAX MC NAME LENGTH + 1];
              dsChar t
}tsmQryRespMCData;
#define tsmQryRespMCDataVersion 1
 Type definition for Archive queryBuffer on tsmBeginQuery()
typedef struct tsmQryArchiveData
  dsUint16_t stVersion;
                                              /* structure version */
  tsmObjName *objName;
                                         /* Full dsm name of object */
  dsChar t
              *owner;
                                                     /* owner name */
  /st for maximum date boundaries, see defines above st/
  dsmDate insDateLowerBound; /* low bound archive insert date */
                                    /* hi bound archive insert date */
  dsmDate
              insDateUpperBound;
              expDateLowerBound;
                                       /* low bound expiration date */
  dsmDate
                                       /* hi bound expiration date */
  dsmDate
              expDateUpperBound;
  dsChar t
              *descr;
                                  /* archive description */
} tsmQryArchiveData;
#define tsmQryArchiveDataVersion 1
/*----
Type definition for Query Archive response on dsmGetNextQObj()
+-----
typedef struct tsmQryRespArchiveData
   dsUint16 t
                  stVersion;
                                                  /* structure version */
                                             /* Filespace name qualifier */
   tsmObjName
                  objName;
                                                 /* copy group number */
   dsUint32 t
                 copyGroup;
                  mcName[DSM MAX MC NAME LENGTH + 1];
                                                           /* mc name */
   dsChar t
   dsChar t
                  owner[DSM MAX OWNER LENGTH + 1];
                                                          /* owner name */
                                                      /* Unique copy id */
   dsStruct64 t
                  objId;
                                               /* backward compatability */
   dsStruct64 t
                 reserved;
   dsUint8 t
                 mediaClass:
                                                  /* media access class */
   dsmDate
                 insDate;
                                               /* archive insertion date */
   dsmDate
                  expDate;
                                           /* expiration date for object */
                  descr[DSM_MAX_DESCR_LENGTH + 1]; /* archive description */
   dsChar t
   dsUint16 t
                 objInfolen;
                                 /* length of object-dependent info*/
                 reservedObjInfo[DSM_MAX_OBJINFO_LENGTH]; /*object-dependent info */
   dsUint8 t
                 restoreOrderExt;
   dsUint160 t
                                                       /* restore order */
   dsStruct64 t
                  sizeEstimate;
                                         /* size estimate stored by user*/
                  compressType;
                                                   /* Compression flag */
   dsUint8 t
   dsUint8 t
                  retentionInitiated; /* object waiting on retention event */
   dsUint8 t
                  objHeld; /* object is on "hold" see dsmapitd.h for values */
   dsUint8 t
                  encryptionType;
                                                 /* type of encryption */
                  clientDeduplicated;
                                             /* obj deduplicated by API*/
   dsmBool t
```

```
objInfo[DSM MAX EXT OBJINFO LENGTH]; /*object-dependent info */
    dsUint8 t
    dsChar t
                     compressAlg[DSM MAX COMPRESSTYPE LENGTH + 1]; /* compression algorithm name */
} tsmQryRespArchiveData;
#define tsmQryRespArchiveDataVersion 7
/*-----+
 Type definition for Archive sendBuff parameter on dsmSendObj()
typedef struct tsmSndArchiveData
   dsUint16_t stVersion; /* structure version */
dsChar_t *descr; /* archive description */
  dsChar t *descr;
} tsmSndArchiveData;
#define tsmSndArchiveDataVersion 1
/*------
 Type definition for Backup queryBuffer on dsmBeginQuery()
 .
+-----
typedef struct tsmQryBackupData
  dsUint16_t stVersion;  /* structure version */
tsm0bjName *objName;  /* full dsm name of object */
dsChar_t *owner;  /* owner name */
dsUint8_t objState;  /* object state selector */
dsmDate pitDate;  /* Date value for point in time restore */
   /st for possible values, see defines above st/
    dsUint32_t reserved1;
    dsUint32_t reserved2;
} tsmQryBackupData;
#define tsmQryBackupDataVersion 3
/*------+
 Type definition for Query Backup response on dsmGetNextQObj()
 +-----
typedef struct tsmQryRespBackupData
  dsUint16_t stVersion; /* structure version */
tsmObjName objName; /* full dsm name of object */
dsUint32_t copyGroup; /* copy group number */
dsChar_t mcName[DSM_MAX_MC_NAME_LENGTH + 1]; /* mc name */
dsChar_t owner[DSM_MAX_OWNER_LENGTH + 1]; /* owner name */
   dsStruct64_t objId;
                                                              /* Unique object id */
                                                       /* backward compatability */
   dsStruct64_t reserved;
  dsUint8_t
                    mediaClass;
                                                           /* media access class */
  dsUint8_t objState;
dsmDate insDate;
dsmDate expDate;
                    objState;
                                                       /* Obj state, active, etc. */
                                                        /* backup insertion date */
  dsmDate insUate; /* Dackup insertion date ^/
dsmDate expDate; /* expiration date for object */
dsUint16_t objInfolen; /* length of object-dependent info*/
dsUint8_t reservedObjInfo[DSM_MAX_OBJINFO_LENGTH]; /*object-dependent info */
   dsUint160_t restoreOrderExt;
                                                                  /* restore order */
   dsStruct64_t sizeEstimate;
                                              /* size estimate stored by user */
                    baseObjId;
   dsStruct64 t
                    baseObjInfolen;  /* length of base object-dependent info*/
   dsUint16 t
                    baseObjInfo[DSM MAX OBJINFO LENGTH]; /* base object-dependent info */
   dsUint8 t
   dsUint160 t
                                                                 /* restore order */
                    baseRestoreOrder;
   dsUint32 t
                    fsID:
   dsUint8 t
                    compressType;
   dsmBool t
                   isGroupLeader;
  dsmBool_t isOpenGroup;
dsUint8_t reserved1; /* for future use */
dsmBool_t reserved2; /* for future use */
dsUint16_t reserved3; /* for future use */
reservedInfo_t *reserved4; /* for future use */
dsUint8_t encryptionType; /* type of encryption
                                              /* type of encryption */
```

```
dsmBool t
                 clientDeduplicated;
                                      /* obj deduplicated by API*/
                 objInfo[DSM MAX EXT OBJINFO LENGTH]; /*object-dependent info */
  dsUint8 t
  dsChar t
                 compressAlg[DSM MAX COMPRESSTYPE LENGTH + 1]; /* compression algorithm name */
} tsmQryRespBackupData;
#define tsmQryRespBackupDataVersion 8
   Type definition for Active Backup queryBuffer on dsmBeginQuery()
   Notes: For the active backup query, only the fs (filespace) and objType
           fields of objName need be set. objType can only be set to
           DSM OBJ FILE or DSM OBJ DIRECTORY. DSM OBJ ANY TYPE will not
          find a match on the query.
typedef struct tsmQryABackupData
  /* structure version */
                                             /* Only fs and objtype used */
} tsmQryABackupData;
#define tsmQryABackupDataVersion 1
 Type definition for Query Active Backup response on dsmGetNextQObj()
typedef struct tsmQryARespBackupData
  dsUint16_t stVersion;
                                               /* structure version */
  tsmObjName objName;
                                        /* full dsm name of object */
                                          /* copy group number */
  dsUint32 t copyGroup;
  dsChar_t mcName[DSM_MAX_MC_NAME_LENGTH + 1];/*management class name*/
  dsChar_t owner[DSM_MAX_OWNER_LENGTH + 1]; /* owner name */
dsmDate insDate; /* backup insertion date */
  dsmDate insDate;  /* backup insertion date */
dsUint16 t objInfolen;  /* length of object-dependent info*/
  dsUint8 t reservedObjInfo[DSM MAX OBJINFO LENGTH]; /*object-dependent info */
  dsUint8_t objInfo[DSM_MAX_EXT_OBJINFO_LENGTH]; /*object-dependent info */
} tsmQryARespBackupData;
#define tsmQryARespBackupDataVersion 2
 Type definition for Backup queryBuffer on dsmBeginQuery()
+-----
typedef struct tsmQryBackupGroups
                         /* structure version */
  dsUint16_t stVersion;
  dsUint8_t groupType;
  dsChar t
             *fsName;
            *owner;
  dsChar_t
  dsStruct64_t groupLeaderObjId;
  dsUint8 t objType;
  dsUint32 t reserved1;
  dsUint32_t reserverd2;
  dsmBool_t noRestoreOrder;
  dsmBool_t
              noGroupInfo;
  dsChar t
              *h1;
} tsmQryBackupGroups;
#define tsmQryBackupGroupsVersion 4
/*-----
Type definition for proxynode queryBuffer on tsmBeginQuery()
typedef struct tsmQryProxyNodeData
  dsUint16_t stVersion;
                                      /* structure version */
/* target node name
  dsChar t *targetNodeName;
```

```
}tsmQryProxyNodeData;
#define tsmQryProxyNodeDataVersion 1
/*-----+
 | Type definition for qryRespProxyNodeData parameter used on tsmGetNextQObj()|
 +-----*/
typedef struct tsmQryRespProxyNodeData
  dsUint16_t stVersion; /* structure version */
dsChar_t targetNodeName[DSM_MAX_ID_LENGTH+1]; /* target node name */
dsChar_t peerNodeName[DSM_MAX_ID_LENGTH+1]; /* peer node name */
dsChar_t h1Address[DSM_MAX_ID_LENGTH+1]; /* peer h1Address */
dsChar_t 11Address[DSM_MAX_ID_LENGTH+1]; /* peer l1Address */
}tsmQryRespProxyNodeData;
#define tsmQryRespProxyNodeDataVersion 1
 Type definition for WINNT and OS/2 Filespace attributes
typedef struct tsmDosFSAttrib
  osChar_t driveLetter; /* drive letter for filespace */
dsUint16_t fsInfoLength; /* fsInfo length used */
  osChar_t fsInfo[DSM_MAX_FSINFO_LENGTH];/*caller-determined data */
} tsmDosFSAttrib ;
Type definition for UNIX Filespace attributes
÷----
typedef struct tsmUnixFSAttrib
  dsUint16_t fsInfoLength; /* fsInfo length used */
osChar_t fsInfo[DSM_MAX_FSINFO_LENGTH];/*caller-determined data */
} tsmUnixFSAttrib;
 Type definition for NetWare Filespace attributes
+-----*/
typedef tsmUnixFSAttrib tsmNetwareFSAttrib;
/*-----+
Type definition for Filespace attributes on all Filespace calls
typedef union
  tsmNetwareFSAttrib netwareFSAttr;
  tsmUnixFSAttrib unixFSAttr;
tsmDosFSAttrib dosFSAttr;
} tsmFSAttr;
/*-----+
 Type definition for fsUpd parameter on dsmUpdateFS()
typedef struct tsmFSUpd
  dsUint16_t stVersion;
dsChar_t *fsType;
dsStruct64_t occupancy;
dsStruct64_t capacity;
                                  /* structure version
/* filespace type
                                  /* occupancy estimate */
/* capacity estimate */
/* platform specific attributes */
                                       /* platform specific attributes */
  tsmFSAttr fsAttr;
} tsmFSUpd ;
#define tsmFSUpdVersion 1
```

```
/*-----+
 Type definition for Filespace queryBuffer on dsmBeginQuery()
 +-----
typedef struct tsmQryFSData
                                       /* structure version */
   dsUint16 t stVersion;
   dsChar t *fsName;
                                          /* File space name */
} tsmQryFSData;
#define tsmQryFSDataVersion 1
 Type definition for Query Filespace response on dsmGetNextQObj()
 +-----
typedef struct tsmQryRespFSData
   dsUint16 t
               stVersion;
                                                      /* structure version
  dsUnt16_t stVersion; /* structure version dsChar_t fsName[DSM_MAX_FSNAME_LENGTH + 1]; /* Filespace name dsChar_t fsType[DSM_MAX_FSTYPE_LENGTH + 1]; /* Filespace type dsStruct64_t dsStruct64_t capacity; /* Occupancy est. in bytes. dsStruct64_t capacity; /* Capacity est. in bytes. dsmDate backStartDate; /* platform specific attributes dsmDate backCompleteDate; /* start backup date dsmDate dsmDate reserved1; /* For future use
   dsmBool t
                 bIsUnicode;
                 fsID;
   dsUint32_t
   dsmDate
                  lastReplStartDate;
                                            /* The last time replication was started */
   dsmDate
                                             /* The last time replication completed */
                  lastReplCmpltDate;
                                             /* (could have had a failure,
/* but it still completes)
   dsmDate
                  lastBackOpDateFromServer; /* The last store time stamp the client */
                                             /* saved on the server
   dsmDate
                  lastArchOpDateFromServer; /* The last store time stamp the client */
                                             /* saved on the server
   dsmDate
                  lastSpMgOpDateFromServer; /* The last store time stamp the client */
                                             /* saved on the server
   dsmDate
                  lastBackOpDateFromLocal; /* The last store time stamp the client */
                                             /* saved on the Local
   dsmDate
                  lastArchOpDateFromLocal; /* The last store time stamp the client */
                                             /* saved on the Local
   dsmDate
                  lastSpMgOpDateFromLocal; /* The last store time stamp the client */
                                             /* saved on the Local
                                            /* Minutes for client to wait before allowed */
   dsInt32 t
                  failOverWriteDelay;
                                             /* to store to this Repl srvr, Specail codes: */
                                             /* NO ACCESS(-1), ACCESS RDONLY (-2)
} tsmQryRespFSData;
#define tsmQryRespFSDataVersion 5
 Type definition for regFilespace parameter on dsmRegisterFS()
 +-----*/
typedef struct tsmRegFSData
  dsUint16_t stVersion;
dsChar_t *fsName;
dsChar_t *fsType;
                                                    /* structure version */
                                                    /* Filespace name */
                                                  /* Filespace type */
                                           /* Occupancy est. in bytes. */
/* Capacity est. in bytes. */
   dsStruct64_t occupancy;
                  capacity;
   dsStruct64 t
                                           /* platform specific attributes */
  tsmFSAttr
                   fsAttr;
} tsmRegFSData;
#define tsmRegFSDataVersion 1
 Type definition for session info response on dsmQuerySessionInfo()
```

```
dsUint16_t stVersion; /* Structure version
  /*----*/
  /* Server information */
  /*-----/
  dsChar t serverHost[DSM_MAX_SERVERNAME_LENGTH+1];
  /* Network host name of DSM server */
 /*----*/
  /* Client Defaults */
  /*-----
 /*----*/
  /* Session Information */
  /*----*/
 dsChar_t id[DSM_MAX_ID_LENGTH+1]; /* Sign-in id node name dsChar_t owner[DSM_MAX_OWNER_LENGTH+1]; /* Sign-in owner
  /* (for multi-user platforms) */
  dsChar t confFile[DSM PATH MAX + DSM NAME MAX +1];
  /* dsInit name of appl config file */
dsUint8_t opNoTrace; /* dsInit option - NoTrace = 1
/*-----*/
/* Policy Data */
 dsChar_t domainName[DSM_MAX_DOMAIN_LENGTH+1]; /* Domain name dsChar_t policySetName[DSM_MAX_PS_NAME_LENGTH+1];
 dsUint64_t maxBytesPerTxn_64; /* for future use *
dsmBool_t lanFreeEnabled; /* lan free option is set */
dsmDedupType dedupType; /* server or clientOrServer */
  dsChar t accessNode[DSM MAX ID LENGTH+1]; /* as node node name
  /* Replication and fail over information */
  /*-----*/
  dsmFailOvrCfgType failOverCfgType; /* status of fail over */
 dsChar_t replServerName[DSM_MAX_SERVERNAME_LENGTH+1]; /* repl server name */
dsChar_t homeServerName[DSM_MAX_SERVERNAME_LENGTH+1]; /* home server name */
dsChar_t replServerHost[DSM_MAX_SERVERNAME_LENGTH+1]; /* Network host name of DSM server */
dsInt32_t replServerPort; /* Server comm port on host */
} tsmApiSessInfo;
```

#define tsmApiSessInfoVersion 6

```
Type definition for Query options response on dsmQueryCliOptions()
                    and dsmQuerySessOptions()
typedef struct
          dsUint16_t stVersion;
          \label{eq:dschar_t} \mbox{dsmiDir[DSM_PATH_MAX + DSM_NAME\_MAX +1];}
          dsChar_t
dsChar_
          dsInt16_t commMethod;
          dsChar_{\overline{t}} serverAddress[DSM MAX SERVER ADDRESS];
          dsChar t     nodeName[DSM MAX NODE LENGTH+1];
           dsmBool t compression;
           dsmBool t compressalways;
           dsmBool_t passwordAccess;
}tsmOptStruct;
#define tsmOptStructVersion 1
    Type definition for gryRespAccessData parameter used on dsmQueryAccess()
typedef struct
          dsUint16_t
dsChar_t
dsCha
                                                                                                                                                                                                      /* structure version
                                                                                                                                                                                                     /* node name
                                                                                                                                                                                                     /* object name
          dsmAccessType accessType;
                                                                                                                                                                                                   /* archive or backup
                                                                                                                                                                                                    /* Access rule id
           dsUint32 t
                                                                         ruleNumber ;
}tsmQryRespAccessData;
#define tsmQryRespAccessDataVersion 1
    Type definition for envSetUp parameter on dsmSetUp()
typedef struct tsmEnvSetUp
         dsUint16_t stVersion; /* structure dsChar_t dsmiDir[DSM_PATH_MAX + DSM_NAME_MAX +1]; dsChar_t dsmiConfig[DSM_PATH_MAX + DSM_NAME_MAX +1]; dsmiLog[DSM_PATH_MAX + DSM_NAME_MAX +1]; char **argv /* for executables name argv[0] */ dsChar_t logName[DSM_NAME_MAX +1]; reserved1; /* for future use */ dsmBool_t reserved2; /* for future use */
                                                                                                                                                                                                  /* structure version */
          dsmBool t
                                                                       reserved2;
                                                                                                                                                                                  /* for future use */
} tsmEnvSetUp;
#define tsmEnvSetUpVersion 4
    Type definition for dsmInitExIn t
   +-----*/
typedef struct tsmInitExIn t
           dsUint16 t stVersion;
                                                                                                                                                                                                         /* structure version */
           tsmApiVersionEx
  *apiVersionExP;
          dsChar t
                                                                                 *userNameP;
```

```
dsChar t
                                                  *userPasswordP:
   dsChar_t dirDelimiter;
dsChar_t dirDelimiter;
dsmBool_t useUnicode;
dsmBool_t bCrossPlatform;
dsmBool_t bService;
dsmBool_t bEncryptKeyEnabled;
dsChar_t *encryptionPasswordP;
dsmBool_t useTsmBuffers;
numTsmRuff
tsmAppVersion
      dsChar t
                                                  *applicationTypeP;
      tsmAppVersion
                                                  appVersionP;
} tsmInitExIn_t;
#define tsmInitExInVersion 5
/*-----
  Type definition for dsmInitExOut t
typedef struct tsmInitExOut t
     /* structure version */
                                                                                         */
       /* adsm server name
     /* ausm server name
dsChar_t
dsUint16_t
dsChar_t
dsChar
      dsChar t
                                                   homeServerName[DSM MAX SERVERNAME LENGTH+1]; /* home server name */
} tsmInitExOut t;
#define tsmInitExOutVersion 3
  Type definition for dsmLogExIn t
 +-----*/
typedef struct tsmLogExIn t
     appVersion[DSM_MAX_PLATFORM_LENGTH];
      dsChar t
} tsmLogExIn_t;
#define tsmLogExInVersion 2
  Type definition for dsmlogExOut t
 +-----*/
typedef struct tsmLogExOut t
       dsUint16 t
                                              stVersion; /* structure version */
} tsmLogExOut_t;
#define tsmLogExOutVersion 1
/*------
```

```
Type definition for dsmRenameIn t
 +-----*/
typedef struct tsmRenameIn t
  dsUint16_t stVersion; /* structure version */
dsUint32_t tsmHandle; /* handle for session */
dsUint8_t repository; /* Backup or Archive */
tsmObjName *objNameP; /* object name */
dsChar_t newH1[DSM_MAX_HL_LENGTH + 1]; /* new High level name */
dsmBool_t merge; /* merge into existing name
ObjID objId; /* objId for Archive */
                                               /* merge into existing name*/
  ObjID
                    objId;
                                                   /* objId for Archive */
} tsmRenameIn t;
#define tsmRenameInVersion 1
/*------
 Type definition for dsmRenameOut t
+-----*/
typedef struct tsmRenameOut t
                                                     /* structure version */
  dsUint16 t
                      stVersion;
} tsmRenameOut t;
#define tsmRenameOutVersion 1
/*-----+
 Type definition for tsmEndSendObjExIn t
typedef struct tsmEndSendObjExIn_t
  /* structure version */
/* handle for session */
} tsmEndSendObjExIn t;
#define tsmEndSendObjExInVersion 1
 Type definition for dsmEndSendObjExOut t
 +-----*/
typedef struct tsmEndSendObjExOut t
  dsUint16_t stVersion; /* structure version */
dsStruct64_t totalBytesSent; /* total bytes read from app */
dsmBool_t objCompressed; /* was object compressed */
dsStruct64_t totalCompressSize; /* total size after compress */
dsStruct64_t totalLFBytesSent; /* total bytes sent Lan Free */
dsUint8_t encryptionType; /* type of encryption used */
dsmBool_t objDeduplicated; /* was object processed for dist. data dedup */
dsStruct64_t totalDedupSize; /* total size after de-dup */
}tsmEndSendObjExOut t;
#define tsmEndSendObjExOutVersion 3
/*------
 Type definition for tsmGroupHandlerIn t
 +-----*/
typedef struct tsmGroupHandlerIn t
  */
```

```
*/
} tsmGroupHandlerIn t;
#define tsmGroupHandlerInVersion 1
Type definition for tsmGroupHandlerExOut_t
+-----*/
typedef struct tsmGroupHandlerOut_t
           stVersion;
  dsUint16 t
                                          /* structure version */
} tsmGroupHandlerOut t;
#define tsmGroupHandlerOutVersion 1
/*-----+
Type definition for tsmEndTxnExIn t
+-----*/
typedef struct tsmEndTxnExIn t
 usuint16_t stVersion;
dsUint32_t tsmHandle;
dsUint8_t vote:
                                      /* structure version */
/* handle for session */
} tsmEndTxnExIn t;
#define tsmEndTxnExInVersion 1
Type definition for tsmEndTxnExOut t
typedef struct tsmEndTxnExOut_t
 dsUint16_t stVersion; /* structure version */
dsUint16_t reason; /* reason code */
dsStruct64_t groupLeader0bjId; /* groupLeader obj id returned on */
/* DSM_ACTION_OPEN */
dsUint8_t reserved1; /* future use */
dsUint16_t reserved2; /* future use */
} tsmEndTxnExOut t;
#define tsmEndTxnExOutVersion 1
/*------
Type definition for tsmEndGetDataExIn t
+-----*/
typedef struct tsmEndGetDataExIn t
  dsUint16_t stVersion; /* structure version */ dsUint32_t tsmHandle; /* handle for session */
}tsmEndGetDataExIn_t;
#define tsmEndGetDataExInVersion 1
/*------
Type definition for tsmEndGetDataExOut t
+-----*/
typedef struct tsmEndGetDataExOut t
  dsUint16_t stVersion; /* structure version
dsUint16_t reason; /* reason code
  dsStruct64 t totalLFBytesRecv; /* total lan free bytes recieved */
}tsmEndGetDataExOut t;
#define tsmEndGetDataExOutVersion 1
Type definition for on tsmRetentionEvent()
```

```
typedef struct tsmRetentionEventIn t
  /* structure version */
                                       /* session Handle */
  dsmEventType_t eventType;
dsmObjList_t objList;
                                       /* Event type
                                        /* object ID
}tsmRetentionEventIn t;
#define tsmRetentionEventInVersion 1
Type definition for on tsmRetentionEvent()
+-----
typedef struct tsmRetentionEventOut t
  dsUint16 t stVersion;
                             /* structure version */
}tsmRetentionEventOut t;
#define tsmRetentionEventOutVersion 1
/*------
Type definition for tsmUpdateObjExIn_t
+-----*/
typedef struct tsmUpdateObjExIn t
 dsUint16_t stVersion; /* structure version */
dsUint32_t tsmHandle; /* session Handle */
tsmSendType sendType; /* send type back/arch */
dsChar_t *descrP; /* archive description */
tsmObjName *objNameP; /* objName */
tsmObjAttr *objAttrPtr; /* attribute */
dsUint32_t objUpdAct; /* update action */
ObjID archObjId; /* objId for archive */
}tsmUpdateObjExIn t;
#define tsmUpdateObjExInVersion 1
Type definition for tsmUpdateObjExOut t
+-----*/
typedef struct tsmUpdateObjExOut t
                 stVersion; /* structure version */
  dsUint16 t
}tsmUpdateObjExOut t;
#define tsmUpdateObjExOutVersion 1
#if OPSYS TYPE == DS WINNT
#pragma pack()
#endif
#ifdef _MAC
#pragma options align = reset
#endif
#endif /* H TSMAPITD */
* Tivoli Storage Manager
* API Client Component
* (C) Copyright IBM Corporation 1993,2010
* Header File Name: dsmapips.h
```

```
* Environment:
                **********
                ** This is a platform-specific source file **
                ** versioned for Windows NT **
* Design Notes:
                This file includes platform dependent definitions
* Descriptive-name: Definitions for Tivoli Storage Manager typedefs and LINKAGE
#ifndef _H_DSMAPIPS
#define _H_DSMAPIPS
#ifndef _WIN64
#pragma pack(1)
#endif
/* TYPEDEFS
                                                            */
/*<><><><><><><>
/* new typedef file for Version 3 */
#if !defined(DSMAPILIB) || defined (XOPEN BUILD)
/* support for linkage */
#include <windows.h>
#define DSMLINKAGE WINAPI
#define DS_WINNT 22
#define _OPSYS_TYPE DS_WINNT
  typedef signed char dsInt8_t;
typedef unsigned char dsUint8_t;
  typedef signed short dsInt16_t;
  typedef unsigned short dsUint16 t;
  typedef signed long dsInt32 \bar{t};
  typedef unsigned long dsUint32 t;
/*=== Character and string types ===*/
#ifdef UNICODE
 typedef wchar_t dsChar_t;
 #define dsTEXT(x)
                    L##x
#else
 typedef char dsChar_t;
 #define dsTEXT(x)
#endif /* !UNICODE */
/*=== Common typedefs and defines derived from dsChar t ===*/
/* added for the extended restore order */
  typedef struct
    dsUint32 t top;
    dsUint32 t hi hi;
    dsUint32 t hi lo;
    dsUint32_t lo_hi;
    dsUint32_t lo_lo;
  } dsUint160 t;
#if defined( LONG LONG)
```

```
typedef __int64
                            dsInt64 t;
  typedef unsigned int64 dsUint64 t;
  /*=== A "true" unsigned 64-bit integer ===*/
  typedef __int64
                            dsLongLong_t;
#else
typedef struct tagUINT64 t
  {
                     /* Most significant 32 bits. */
     dsUint32 t hi;
                        /* Least significant 32 bits. */
     dsUint32_t lo;
  } dsUint64 t;
#endif
Type definition for bool_t
/*
* Had to create a Boolean type that didn't clash with any other predefined
* version in any operating system or windowing system.
*/
typedef enum
  dsmFalse = 0x00,
  dsmTrue = 0x01
}dsmBool t;
/*=== for backward compatability ===*/
#define uint8 dsUint8 t
#define int8
              dsInt8_t
#define uint16 dsUint16_t
#define int16 dsInt16_t
#define uint32 dsUint3\overline{2} t
#define int32 dsInt32 t
#define uint64 dsStruct64 t
#define bool t dsBool t
#define dsBool_t dsmBool_t
#define bTrue dsmTrue
#define bFalse dsmFalse
typedef struct
  dsUint32 t hi;
                    /* Most significant 32 bits. */
  dsUint32 t lo;
                    /* Least significant 32 bits. */
}dsStruct64 t ;
#endif /* DSMAPILIB */
#ifndef WIN64
#pragma pack()
#endif
#endif /* _H_DSMAPIPS */
* IBM Spectrum Protect
* Common Source Component
* (C) Copyright IBM Corporation 1993,2016
/************************************
* Header File Name: release.h
 Environment:
                 ***************
                ** This is a platform-independent source file **
                 ***********
```

```
* Design Notes:
                This file contains the common information about
                the actual version.release.level.sublevel
* Descriptive-name: Definitions for Tivoli Storage manager version
* Note: This file should contain no LOG or CMVC information. It is
       shipped with the API code.
*-----*/
#ifndef _H_RELEASE
#define _H_RELEASE
#define COMMON VERSION
#define COMMON RELEASE
#define COMMON LEVEL
#define COMMON SUBLEVEL
                          0
#define COMMON DRIVER
                          dsTEXT("")
#define COMMON VERSIONTXT "8.1.2.0"
#define SHIPYEARTXT "2017"
#define SHIPYEARTXTW dsTEXT("2017")
#define TSMPRODTXT "IBM Spectrum Protect"
The following string definitions are used for VERSION information
  and should not be converted to dsTEXT or osTEXT. They are used
  only at link time.
  These are also used when the Jar file is built on Unix. See the
  the perl script tools/unx/mzbuild/createReleaseJava
"8"
#define COMMON VERSION STR
                         "1"
#define COMMON RELEASE STR
#define COMMON_LEVEL_STR
                         "2"
#define COMMON_SUBLEVEL_STR
                         "0"
#define COMMON DRIVER STR
/*=== product names definitions ===*/
#define COMMON NAME DFDSM
                          1
#define COMMON NAME ADSM
#define COMMON NAME TSM
                          3
#define COMMON NAME ITSM
                          4
                          COMMON_NAME_ITSM
#define COMMON NAME
/*-----
  Internal version, release, and level (build) version. This
  should be unique for every version+release+ptf of a product.
  This information is recorded in the file attributes and data
  stream for diagnostic purposes.
  NOTE: DO NOT MODIFY THESE VALUES. YOU CAN ONLY ADD NEW ENTRIES!
#define COMMON BUILD TSM 510
                         1
#define COMMON_BUILD_TSM_511
                          2
#define COMMON_BUILD_TSM_515
#define COMMON BUILD TSM 516
                          4
#define COMMON_BUILD_TSM_520
                          5
#define COMMON BUILD TSM 522
#define COMMON BUILD TSM 517
#define COMMON BUILD TSM 523
#define COMMON_BUILD_TSM_530
#define COMMON_BUILD_TSM_524
                          10
#define COMMON_BUILD_TSM_532
                          11
#define COMMON_BUILD_TSM_533
                          12
#define COMMON BUILD TSM 525
                          13
#define COMMON BUILD TSM 534
```

```
#define COMMON BUILD TSM 540
                                15
#define COMMON BUILD TSM 535
                                16
#define COMMON_BUILD_TSM 541
                                17
#define COMMON_BUILD_TSM_550
                                18
#define COMMON BUILD TSM 542
                                19
#define COMMON BUILD TSM 551
                                20
#define COMMON BUILD TSM 610
                                21
#define COMMON BUILD TSM 552
                                22
#define COMMON_BUILD_TSM_611
                                23
#define COMMON_BUILD_TSM_543
                                24
#define COMMON BUILD TSM 620
                                25
#define COMMON BUILD TSM 612
                                26
#define COMMON BUILD TSM 553
                                27
#define COMMON BUILD TSM 613
                                28
#define COMMON BUILD TSM 621
#define COMMON BUILD TSM 622
                                30
#define COMMON BUILD TSM 614
                                31
#define COMMON BUILD TSM 623
                                32
#define COMMON_BUILD_TSM_630
                                33
#define COMMON_BUILD_TSM_615
                                34
#define COMMON_BUILD_TSM 624
                                35
#define COMMON BUILD TSM 631
                                36
#define COMMON BUILD TSM 640
                                37
#define COMMON BUILD TSM 710
                                38
#define COMMON BUILD TSM 625
                                39
#define COMMON_BUILD_TSM_641
                                40
#define COMMON_BUILD_TSM_711
                                41
#define COMMON BUILD TSM 712
                                42
#define COMMON_BUILD_TSM_713
#define COMMON_BUILD_TSM_714
                                43
                                44
#define COMMON BUILD TSM 720
                                45
#define COMMON BUILD TSM 721
                                46
#define COMMON BUILD TSM 642
                                47
#define COMMON BUILD TSM 643
                                48
#define COMMON BUILD TSM 715
                                49
#define COMMON_BUILD_TSM_716
                                50
#define COMMON_BUILD_TSM_810
                                51
#define COMMON BUILD TSM 811
                                52
#define COMMON BUILD TSM 812
#define COMMON BUILD
                                COMMON BUILD TSM 812
/*=== define VRL as an Int for bitmap version compares ====*/
static const int VRL 712 = 712;
static const int VRL_713 = 713;
static const int VRL_714 = 714;
static const int VRL_715 = 715;
static const int
                   VRL_716 = 716;
static const int
                   VRL 810 = 810;
                   VRL 811 = 811;
static const int
static const int VRL_812 = 812;
                                           "TDP VMware"
#define
          TDP4VE PLATFORM STRING MBCS
#define
          TDP4VE PLATFORM STRING
                                           dsTEXT("TDP VMware")
#define
          TDP4HYPERV PLATFORM STRING MBCS "TDP HyperV"
#define
          TDP4HYPERV PLATFORM STRING
                                           dsTEXT("TDP HyperV")
#endif /* _H_RELEASE */
```

Appendix C. API function definitions source file

This appendix contains the dsmapifp.h header file, so you can see the function definitions for the API.

Note: DSMLINKAGE is defined differently for each operating system. See the definitions in the dsmapips.h file for your specific operating system.

The information that is provided here contains a point-in-time copy of the files that are distributed with the API. View the files in the API distribution package for the latest version.

```
* Tivoli Storage Manager
* API Client Component
* (C) Copyright IBM Corporation 1993,2002
/* Header File Name: dsmapifp.h
/*
/* Descriptive-name: Tivoli Storage Manager API function prototypes
#ifndef H DSMAPIFP
#define _H_DSMAPIFP
#if defined(__cplusplus)
extern "C" {
#endif
#ifdef DYNALOAD DSMAPI
/* function will be dynamically loaded */
#include "dsmapidl.h"
/* functions will be implicitly loaded from library */
    PUBLIC FUNCTIONS */
extern dsInt16_t DSMLINKAGE dsmBeginGetData(
    dsUint32_t dsmHandle,
dsBool_t mountWait,
dsmGetType getType,
dsmGetList *dsmGetObjListP
);
extern dsInt16 t DSMLINKAGE dsmBeginQuery(
    dsUint32_t dsmHandle,
               queryType,
    dsmQueryType
    dsmQueryBuff
                    *queryBuffer
);
extern dsInt16 t DSMLINKAGE dsmBeginTxn(
    dsUint32 t
                    dsmHandle
);
```

```
extern dsInt16_t DSMLINKAGE dsmBindMC(
       dsUint32 t
                             dsmHandle,
       dsmObjName
                             *objNameP,
       dsmSendType
                             sendType,
      mcBindKey
                             *mcBindKeyP
);
extern dsInt16_t DSMLINKAGE dsmChangePW(
       dsUint32_t
                             dsmHandle,
                             *oldPW,
       char
       char
                             *newPW
);
extern dsInt16_t DSMLINKAGE dsmCleanUp(
       dsBool_t
                             mtFlag
);
extern dsInt16_t DSMLINKAGE dsmDeleteAccess(
       dsUint32_t
                             dsmHandle,
                             ruleNum
       dsUint32 t
);
extern dsInt16 t DSMLINKAGE dsmDeleteObj(
       dsUint32 t
                             dsmHandle,
       dsmDelType
                             delType,
       dsmDelInfo
                             delInfo
);
extern dsInt16 t DSMLINKAGE dsmDeleteFS(
       dsUint32_t
                             dsmHandle,
       char
                             *fsName,
                             repository
       dsUint8 t
);
extern dsInt16_t DSMLINKAGE dsmEndGetData(
       dsUint32_t
                             dsmHandle
);
extern dsInt16\_t DSMLINKAGE dsmEndGetDataEx(
       dsmEndGetDataExIn t *dsmEndGetDataExInP,
       dsmEndGetDataExOut t *dsmEndGetDataExOutP
);
extern dsInt16_t DSMLINKAGE dsmEndGetObj(
       dsUint32 t
                             dsmHandle
);
extern dsInt16_t DSMLINKAGE dsmEndQuery(
       dsUint32_t
                             dsmHandle
);
extern dsInt16_t DSMLINKAGE dsmEndSendObj(
       dsUint32 t
                             dsmHandle
);
extern dsInt16 t DSMLINKAGE dsmEndSendObjEx(
       dsmEndSendObjExIn_t
                             *dsmEndSendObjExInP,
       dsmEndSendObjExOut\_t \quad *dsmEndSendObjExOutP
);
extern dsInt16 t DSMLINKAGE dsmEndTxnEx(
                            *dsmEndTxnExInP,
       dsmEndTxnExIn_t
       dsmEndTxnExOut t
                            *dsmEndTxnExOutP
);
extern dsInt16 t DSMLINKAGE dsmEndTxn(
```

```
dsUint32 t
                             dsmHandle,
       dsUint8 t
                             vote,
       dsUint16 t
                             *reason
);
extern dsInt16 t DSMLINKAGE dsmGetData(
                             dsmHandle,
       dsUint32 t
                             *dataB1kPtr
       DataB1k
);
extern dsInt16 t DSMLINKAGE
                             dsmGetBufferData(
       getBufferDataIn t
                             *dsmGetBufferDataInP,
                             *dsmGetBufferDataOutP
       getBufferDataOut_t
);
extern dsInt16 t DSMLINKAGE
                             dsmGetNextQObj(
                             dsmHandle,
       dsUint32_t
       DataB1k
                             *dataB1kPtr
);
extern dsInt16 t DSMLINKAGE dsmGetObj(
       dsUint32 t
                             dsmHandle,
       Ob.jID
                             *objIdP,
       DataB1k
                             *dataB1kPtr
);
extern dsInt16_t DSMLINKAGE dsmGroupHandler(
                             *dsmGroupHandlerInP,
       dsmGroupHandlerIn t
       dsmGroupHandlerOut t *dsmGroupHandlerOutP
);
extern dsInt16 t DSMLINKAGE dsmInit(
       dsUint32 t
                             *dsmHandle,
       dsmApiVersion
                             *dsmApiVersionP,
                             *clientNodeNameP,
       char
                             *clientOwnerNameP,
       char
                             *clientPasswordP,
       char
       char
                             *applicationType,
       char
                             *configfile,
       char
                             *options
);
extern dsInt16 t DSMLINKAGE dsmInitEx(
       dsUint32 t
                             *dsmHandleP,
                             *dsmInitExInP,
       dsmInitExIn t
                             *dsmInitExOutP
       dsmInitExOut t
);
extern dsInt16 t DSMLINKAGE dsmLogEvent(
       dsUint32 t
                             dsmHandle,
       logInfo
                             *lopInfoP
);
extern dsInt16 t DSMLINKAGE dsmLogEventEx(
       dsUint32 t
                             dsmHandle,
                             *dsmLogExInP,
       dsmLogExIn t
       dsmLogExOut_t
                             *dsmLogExOutP
);
extern dsInt16 t DSMLINKAGE dsmQueryAccess(
       dsUint32 t
                             dsmHandle,
                             **accessListP,
       qryRespAccessData
                             *numberOfRules
       dsUint16_t
);
extern void DSMLINKAGE
                             dsmQueryApiVersion(
```

```
dsmApiVersion
                             *apiVersionP
);
extern void DSMLINKAGE
                             dsmQueryApiVersionEx(
       dsmApiVersionEx
                             *apiVersionP
);
extern dsInt16 t DSMLINKAGE dsmQueryCliOptions(
                             *optstructP
       optStruct
);
extern dsInt16 t DSMLINKAGE dsmQuerySessInfo(
       dsUint32 t
                             dsmHandle,
       ApiSessInfo
                             *SessInfoP
);
extern dsInt16 t DSMLINKAGE dsmQuerySessOptions(
       dsUint32 t
                             dsmHandle,
       optStruct
                             *optstructP
);
extern dsInt16 t DSMLINKAGE dsmRCMsg(
       dsUint32 t
                             dsmHandle,
                             dsmRC,
       dsInt16 t
                             *msg
);
extern dsInt16_t DSMLINKAGE dsmRegisterFS(
       dsUint32 t
                             dsmHandle,
       regFSData
                             *regFilespaceP
);
extern dsInt16 t DSMLINKAGE
                              dsmReleaseBuffer(
       releaseBufferIn t
                              *dsmReleaseBufferInP,
       releaseBufferOut t
                              *dsmReleaseBufferOutP
);
extern dsInt16 t DSMLINKAGE
                              dsmRenameObj(
       dsmRenameIn t
                              *dsmRenameInP,
                              *dsmRenameOutP
       dsmRenameOut t
);
extern dsInt16 t DSMLINKAGE
                             dsmRequestBuffer(
                             *dsmRequestBufferInP,
       requestBufferIn t
       requestBufferOut t
                             *dsmRequestBufferOutP
);
extern dsInt16 t DSMLINKAGE
                              dsmRetentionEvent(
       dsmRetentionEventIn_t *dsmRetentionEventInP,
       dsmRetentionEventOut_t *dsmRetentionEventOutP
);
extern dsInt16_t DSMLINKAGE
                              dsmSendBufferData(
                              *dsmSendBufferDataInP,
       sendBufferDataIn t
                              *dsmSendBufferDataOutP
       sendBufferDataOut t
);
extern dsInt16 t DSMLINKAGE
                              dsmSendData(
       dsUint32_t
                              dsmHandle,
                              *dataB1kPtr
       DataB1k
);
                              dsmSendObj(
extern dsInt16\_t DSMLINKAGE
       dsUint32_t
                              dsmHandle,
       dsmSendType
                              sendType,
       void
                              *sendBuff,
       dsmObjName
                              *objNameP,
```

```
*objAttrPtr,
       ObjAttr
       DataB1k
                              *dataB1kPtr
);
extern dsInt16 t DSMLINKAGE dsmSetAccess(
       dsUint32 t
                             dsmHandle,
       dsmAccessType
                             accessType,
       dsmObjName
                             *objNameP,
                              *node,
       char
       char
                              *owner
);
extern dsInt16 t DSMLINKAGE
                             dsmSetUp(
       dsBool t
                             mtFlag,
       envSetUp
                              *envSetUpP
);
extern dsInt16 t DSMLINKAGE
                              dsmTerminate(
       dsUint32_t
                              dsmHandle
);
extern dsInt16 t DSMLINKAGE
                             dsmUpdateFS(
       dsUint32 t
                              dsmHandle,
       char
                              *fs,
                              *fsUpdP,
       dsmFSUpd
                              fsUpdAct
       dsUint32 t
);
extern dsInt16 t DSMLINKAGE
                             dsmUpdateObj(
       dsUint32_t
                              dsmHandle,
       dsmSendType
                              sendType,
                             *sendBuff,
       void
       dsmOb.jName
                           *objNameP,
       ObjAttr
                             *objAttrPtr,
       dsUint32_t
                             objUpdAct
);
extern dsInt16 t DSMLINKAGE dsmUpdateObjEx(
                            *dsmUpdateObjExInP,
       dsmUpdateObjExIn t
       dsmUpdateObjExOut t *dsmUpdateObjExOutP
);
#endif /* ifdef DYNALOAD */
#if defined(__cplusplus)
#endif
#endif /* H DSMAPIFP */
```

This section contains the function definitions for the API. It is a copy of the tsmapifp.h header file.

Note: DSMLINKAGE is defined differently for each operating system. See the definitions in the tsmapips.h file for your specific operating system.

```
* Tivoli Storage Manager
* API Client Component
* (C) Copyright IBM Corporation 1993,2002
/* Header File Name: tsmapifp.h
```

```
*/
/* Descriptive-name: Tivoli Storage Manager API function prototypes
#ifndef _H_TSMAPIFP
#define _H_TSMAPIFP
#if defined( cplusplus)
extern "C" {
#endif
#ifdef DYNALOAD DSMAPI
/* function will be dynamically loaded */
#include "dsmapidl.h"
#else
/* functions will be implicitly loaded from library */
/*PUBLIC FUNCTIONS
typedef void tsmQueryBuff;
extern dsInt16_t DSMLINKAGE tsmBeginGetData(
      dsUint32_t tsmHandle,
                      mountWait,
getType,
*dsmGetObjListP
      dsBool t
      tsmGetType
      dsmGetList
);
extern dsInt16 t DSMLINKAGE tsmBeginQuery(
     dsUint32_t tsmHandle,
                 queryType,
*queryBuffer
      tsmQueryType
      tsmQueryBuff
);
extern dsInt16 t DSMLINKAGE tsmBeginTxn(
      dsUint32 t
                         tsmHandle
);
extern dsInt16 t DSMLINKAGE tsmBindMC(
     dsUint32_t tsmHandle,
     tsmObjName *objNameP,
tsmSendType sendType,
tsmMcBindKey *mcBindKeyP
);
extern dsInt16 t DSMLINKAGE tsmChangePW(
                 tsmHandle,
      dsUint32_t
      dsChar_t
                        *oldPW,
                        *newPW
      dsChar t
);
extern dsInt16 t DSMLINKAGE tsmCleanUp(
      dsBool_t
                        mtFlag
);
extern dsInt16 t DSMLINKAGE tsmDeleteAccess(
      dsUint32_t
                tsmHandle,
      dsUint32 t
                        ruleNum
);
extern dsInt16 t DSMLINKAGE tsmDeleteObj(
```

```
dsUint32 t
                             tsmHandle,
       tsmDelType
                             delType,
       tsmDelInfo
                             delInfo
);
extern dsInt16 t DSMLINKAGE tsmDeleteFS(
       dsUint32 t
                             tsmHandle,
       dsChar t
                            *fsName,
       dsUint8_t
                             repository
);
extern dsInt16 t DSMLINKAGE tsmEndGetData(
       dsUint32_t
                             tsmHandle
);
extern dsInt16 t DSMLINKAGE tsmEndGetDataEx(
       tsmEndGetDataExIn_t
                               *tsmEndGetDataExInP,
                               *tsmEndGetDataExOutP
       tsmEndGetDataExOut t
);
extern dsInt16 t DSMLINKAGE tsmEndGetObj(
                             tsmHandle
       dsUint32 t
);
extern dsInt16 t DSMLINKAGE tsmEndQuery(
                             tsmHandle
       dsUint32_t
);
extern dsInt16 t DSMLINKAGE tsmEndSendOb.j(
       dsUint32_t
                             tsmHandle
);
extern dsInt16 t DSMLINKAGE tsmEndSendObjEx(
       tsmEndSendObjExIn t
                                *tsmEndSendObjExInP,
                                *tsmEndSendObjExOutP
       tsmEndSendObjExOut t
);
extern dsInt16 t DSMLINKAGE tsmEndTxn(
       dsUint32 t
                             tsmHandle,
       dsUint8 t
                             vote,
       dsUint16 t
                            *reason
);
extern dsInt16 t DSMLINKAGE tsmEndTxnEx(
       tsmEndTxnExIn_t *tsmEndTxnExInP,
       tsmEndTxnExOut t
                            *tsmEndTxnExOutP
);
extern dsInt16 t DSMLINKAGE tsmGetData(
       dsUint32 t
                             tsmHandle,
       DataBlk*dataBlkPtr
);
extern dsInt16 t DSMLINKAGE tsmGetBufferData(
       getBufferDataIn t
                            *tsmGetBufferDataInP,
       getBufferDataOut t
                             *tsmGetBufferDataOutP
);
extern dsInt16_t DSMLINKAGE tsmGetNextQObj(
       dsUint32 t
                             tsmHandle,
       DataBlk*dataBlkPtr
);
extern dsInt16_t DSMLINKAGE tsmGetObj(
       dsUint32 t
                             tsmHandle,
       ObjID
                             *objIdP,
       DataB1k
                             *dataB1kPtr
```

```
);
extern dsInt16 t DSMLINKAGE tsmGroupHandler(
       tsmGroupHandlerIn_t
                             *tsmGroupHandlerInP,
       tsmGroupHandlerOut_t *tsmGroupHandlerOutP
);
extern dsInt16 t DSMLINKAGE tsmInitEx(
       dsUint32_t
                             *tsmHandleP,
                             *tsmInitExInP.
       tsmInitExIn t
       tsmInitExOut t
                             *tsmInitExOutP
);
extern dsInt16 t DSMLINKAGE tsmLogEventEx(
       dsUint32 t
                             tsmHandle,
       tsmLogExIn\_t
                             *tsmLogExInP,
                             *tsmLogExOutP
       tsmLogExOut t
);
extern dsInt16 t DSMLINKAGE tsmQueryAccess(
       dsUint32 t
                             tsmHandle,
       tsmQryRespAccessData **accessListP,
                             *numberOfRules
       dsUint16 t
);
extern void DSMLINKAGE
                             tsmQueryApiVersionEx(
       tsmApiVersionEx
                             *apiVersionP
);
extern dsInt16_t DSMLINKAGE tsmQueryCliOptions(
       tsmOptStruct
                             *optstructP
);
extern dsInt16_t DSMLINKAGE tsmQuerySessInfo(
                             tsmHandle.
       dsUint32_t
       tsmApiSessInfo
                             *SessInfoP
);
extern dsInt16 t DSMLINKAGE tsmQuerySessOptions(
       dsUint32 t
                             tsmHandle,
       tsmOptStruct
                             *optstructP
);
extern dsInt16_t DSMLINKAGE tsmRCMsg(
       dsUint32_t
                             tsmHandle,
       dsInt16 t
                             tsmRC,
       dsChar_t
                             *msg
);
extern dsInt16_t DSMLINKAGE tsmRegisterFS(
       dsUint32 t
                             tsmHandle,
       tsmRegFSData
                             *regFilespaceP
);
extern dsInt16 t DSMLINKAGE tsmReleaseBuffer(
       releaseBufferIn_t
                             *tsmReleaseBufferInP,
       releaseBufferOut_t
                             *tsmReleaseBufferOutP
);
extern dsInt16 t DSMLINKAGE
                             tsmRenameObj(
                             *tsmRenameInP,
       tsmRenameIn_t
       tsmRenameOut t
                             *tsmRenameOutP
);
extern dsInt16 t DSMLINKAGE tsmRequestBuffer(
```

```
*tsmRequestBufferInP.
       requestBufferIn t
       requestBufferOut t
                             *tsmRequestBufferOutP
);
extern dsInt16_t DSMLINKAGE tsmRetentionEvent(
       tsmRetentionEventIn t *tsmRetentionEventInP,
       tsmRetentionEventOut t *tsmRetentionEventOutP
);
extern dsInt16_t DSMLINKAGE
                              tsmSendBufferData(
       sendBufferDataIn t
                              *tsmSendBufferDataInP,
       sendBufferDataOut t
                              *tsmSendBufferDataOutP
);
extern dsInt16 t DSMLINKAGE tsmSendData(
       dsUint32 t
                             tsmHandle,
                             *dataB1kPtr
       DataB1k
);
extern dsInt16_t DSMLINKAGE tsmSendObj(
       dsUint32 t
                             tsmHandle,
       tsmSendType
                             sendType,
       void
                             *sendBuff,
       tsmObjName
                             *objNameP,
       tsmObjAttr
                             *objAttrPtr,
       DataB1k
                             *dataB1kPtr
);
extern dsInt16 t DSMLINKAGE tsmSetAccess(
       dsUint32_t
                             tsmHandle,
       tsmAccessType
                             accessType,
       tsmObjName
                             *objNameP,
                             *node,
       dsChar t
       dsChar t
                             *owner
);
extern dsInt16_t DSMLINKAGE tsmSetUp(
       dsBool t
                            mtFlag,
       tsmEnvSetUp
                            *envSetUpP
);
extern dsInt16 t DSMLINKAGE tsmTerminate(
       dsUint32 t
                             tsmHandle
);
extern dsInt16_t DSMLINKAGE tsmUpdateFS(
       dsUint32_t
                             tsmHandle,
       dsChar t
                             *fs,
                             *fsUpdP,
       tsmFSUpd
       dsUint32_t
                             fsUpdAct
);
extern dsInt16_t DSMLINKAGE tsmUpdateObj(
                             tsmHandle,
       dsUint32 t
                             sendType,
       tsmSendType
       void
                             *sendBuff,
       tsmObjName
                             *objNameP,
       tsmObjAttr
                             *objAttrPtr,
       dsUint32_t
                             objUpdAct
);
extern dsInt16_t DSMLINKAGE tsmUpdateObjEx(
       tsmUpdateObjExIn t
                                  *tsmUpdateObjExInP,
       tsmUpdateObjExOut t
                                  *tsmUpdateObjExOutP
);
```

```
#endif /* ifdef DYNALOAD */
#if defined(__cplusplus)
}
#endif
#endif /* _H_TSMAPIFP */
```

Appendix D. Accessibility features for the IBM Spectrum Protect product family

Accessibility features assist users who have a disability, such as restricted mobility or limited vision, to use information technology content successfully.

Overview

The IBM Spectrum Protect family of products includes the following major accessibility features:

- Keyboard-only operation
- · Operations that use a screen reader

The IBM Spectrum Protect family of products uses the latest W3C Standard, WAI-ARIA 1.0 (www.w3.org/TR/wai-aria/), to ensure compliance with US Section 508 (www.access-board.gov/guidelines-and-standards/communications-and-it/about-the-section-508-standards/section-508-standards) and Web Content Accessibility Guidelines (WCAG) 2.0 (www.w3.org/TR/WCAG20/). To take advantage of accessibility features, use the latest release of your screen reader and the latest web browser that is supported by the product.

The product documentation in IBM Knowledge Center is enabled for accessibility. The accessibility features of IBM Knowledge Center are described in the Accessibility section of the IBM Knowledge Center help (www.ibm.com/support/knowledgecenter/about/releasenotes.html?view=kc#accessibility).

Keyboard navigation

This product uses standard navigation keys.

Interface information

User interfaces do not have content that flashes 2 - 55 times per second.

Web user interfaces rely on cascading style sheets to render content properly and to provide a usable experience. The application provides an equivalent way for low-vision users to use system display settings, including high-contrast mode. You can control font size by using the device or web browser settings.

Web user interfaces include WAI-ARIA navigational landmarks that you can use to quickly navigate to functional areas in the application.

Vendor software

The IBM Spectrum Protect product family includes certain vendor software that is not covered under the IBM license agreement. IBM makes no representation about the accessibility features of these products. Contact the vendor for accessibility information about its products.

Related accessibility information

In addition to standard IBM help desk and support websites, IBM has a TTY telephone service for use by deaf or hard of hearing customers to access sales and support services:

TTY service 800-IBM-3383 (800-426-3383) (within North America)

For more information about the commitment that IBM has to accessibility, see IBM Accessibility (www.ibm.com/able).

Notices

This information was developed for products and services offered in the US. This material might be available from IBM in other languages. However, you may be required to own a copy of the product or product version in that language in order to access it.

IBM may not offer the products, services, or features discussed in this document in other countries. Consult your local IBM representative for information on the products and services currently available in your area. Any reference to an IBM product, program, or service is not intended to state or imply that only that IBM product, program, or service may be used. Any functionally equivalent product, program, or service that does not infringe any IBM intellectual property right may be used instead. However, it is the user's responsibility to evaluate and verify the operation of any non-IBM product, program, or service.

IBM may have patents or pending patent applications covering subject matter described in this document. The furnishing of this document does not grant you any license to these patents. You can send license inquiries, in writing, to:

IBM Director of Licensing
IBM Corporation
North Castle Drive, MD-NC119
Armonk, NY 10504-1785
US

For license inquiries regarding double-byte character set (DBCS) information, contact the IBM Intellectual Property Department in your country or send inquiries, in writing, to:

Intellectual Property Licensing Legal and Intellectual Property Law IBM Japan Ltd. 19-21, Nihonbashi-Hakozakicho, Chuo-ku Tokyo 103-8510, Japan

INTERNATIONAL BUSINESS MACHINES CORPORATION PROVIDES THIS PUBLICATION "AS IS" WITHOUT WARRANTY OF ANY KIND, EITHER EXPRESS OR IMPLIED, INCLUDING, BUT NOT LIMITED TO, THE IMPLIED WARRANTIES OF NON-INFRINGEMENT, MERCHANTABILITY OR FITNESS FOR A PARTICULAR PURPOSE. Some jurisdictions do not allow disclaimer of express or implied warranties in certain transactions, therefore, this statement may not apply to you.

This information could include technical inaccuracies or typographical errors. Changes are periodically made to the information herein; these changes will be incorporated in new editions of the publication. IBM may make improvements and/or changes in the product(s) and/or the program(s) described in this publication at any time without notice.

Any references in this information to non-IBM websites are provided for convenience only and do not in any manner serve as an endorsement of those

websites. The materials at those websites are not part of the materials for this IBM product and use of those websites is at your own risk.

IBM may use or distribute any of the information you supply in any way it believes appropriate without incurring any obligation to you.

Licensees of this program who wish to have information about it for the purpose of enabling: (i) the exchange of information between independently created programs and other programs (including this one) and (ii) the mutual use of the information which has been exchanged, should contact:

IBM Director of Licensing
IBM Corporation
North Castle Drive, MD-NC119
Armonk, NY 10504-1785
US

Such information may be available, subject to appropriate terms and conditions, including in some cases, payment of a fee.

The licensed program described in this document and all licensed material available for it are provided by IBM under terms of the IBM Customer Agreement, IBM International Program License Agreement or any equivalent agreement between us.

The performance data discussed herein is presented as derived under specific operating conditions. Actual results may vary.

Information concerning non-IBM products was obtained from the suppliers of those products, their published announcements or other publicly available sources. IBM has not tested those products and cannot confirm the accuracy of performance, compatibility or any other claims related to non-IBM products. Questions on the capabilities of non-IBM products should be addressed to the suppliers of those products.

This information contains examples of data and reports used in daily business operations. To illustrate them as completely as possible, the examples include the names of individuals, companies, brands, and products. All of these names are fictitious and any similarity to the names and addresses used by an actual business enterprise is entirely coincidental.

COPYRIGHT LICENSE:

This information contains sample application programs in source language, which illustrate programming techniques on various operating platforms. You may copy, modify, and distribute these sample programs in any form without payment to IBM, for the purposes of developing, using, marketing or distributing application programs conforming to the application programming interface for the operating platform for which the sample programs are written. These examples have not been thoroughly tested under all conditions. IBM, therefore, cannot guarantee or imply reliability, serviceability, or function of these programs. The sample programs are provided "AS IS", without warranty of any kind. IBM shall not be liable for any damages arising out of your use of the sample programs.

Each copy or any portion of these sample programs or any derivative work must include a copyright notice as follows: © (your company name) (year). Portions of this code are derived from IBM Corp. Sample Programs. © Copyright IBM Corp. _enter the year or years_.

Trademarks

IBM, the IBM logo, and ibm.com® are trademarks or registered trademarks of International Business Machines Corp., registered in many jurisdictions worldwide. Other product and service names might be trademarks of IBM or other companies. A current list of IBM trademarks is available on the Web at "Copyright and trademark information" at www.ibm.com/legal/copytrade.shtml.

Adobe is a registered trademark of Adobe Systems Incorporated in the United States, and/or other countries.

Linear Tape-Open, LTO, and Ultrium are trademarks of HP, IBM Corp. and Quantum in the U.S. and other countries.

Intel and Itanium are trademarks or registered trademarks of Intel Corporation or its subsidiaries in the United States and other countries.

Linux is a registered trademark of Linus Torvalds in the United States, other countries, or both.

Microsoft, Windows, and Windows NT are trademarks of Microsoft Corporation in the United States, other countries, or both.

Java™ and all Java-based trademarks and logos are trademarks or registered trademarks of Oracle and/or its affiliates.

SoftLayer® is a registered trademark of SoftLayer, Inc., an IBM Company.

UNIX is a registered trademark of The Open Group in the United States and other countries.

Terms and conditions for product documentation

Permissions for the use of these publications are granted subject to the following terms and conditions.

Applicability

These terms and conditions are in addition to any terms of use for the IBM

Personal use

You may reproduce these publications for your personal, noncommercial use provided that all proprietary notices are preserved. You may not distribute, display or make derivative work of these publications, or any portion thereof, without the express consent of IBM.

Commercial use

You may reproduce, distribute and display these publications solely within your enterprise provided that all proprietary notices are preserved. You may not make derivative works of these publications, or reproduce, distribute or display these publications or any portion thereof outside your enterprise, without the express consent of IBM.

Rights Except as expressly granted in this permission, no other permissions, licenses or rights are granted, either express or implied, to the publications or any information, data, software or other intellectual property contained therein.

IBM reserves the right to withdraw the permissions granted herein whenever, in its discretion, the use of the publications is detrimental to its interest or, as determined by IBM, the above instructions are not being properly followed.

You may not download, export or re-export this information except in full compliance with all applicable laws and regulations, including all United States export laws and regulations.

IBM MAKES NO GUARANTEE ABOUT THE CONTENT OF THESE PUBLICATIONS. THE PUBLICATIONS ARE PROVIDED "AS-IS" AND WITHOUT WARRANTY OF ANY KIND, EITHER EXPRESSED OR IMPLIED, INCLUDING BUT NOT LIMITED TO IMPLIED WARRANTIES OF MERCHANTABILITY, NON-INFRINGEMENT, AND FITNESS FOR A PARTICULAR PURPOSE.

Privacy policy considerations

IBM Software products, including software as a service solutions, ("Software Offerings") may use cookies or other technologies to collect product usage information, to help improve the end user experience, to tailor interactions with the end user, or for other purposes. In many cases no personally identifiable information is collected by the Software Offerings. Some of our Software Offerings can help enable you to collect personally identifiable information. If this Software Offering uses cookies to collect personally identifiable information, specific information about this offering's use of cookies is set forth below.

This Software Offering does not use cookies or other technologies to collect personally identifiable information.

If the configurations deployed for this Software Offering provide you as customer the ability to collect personally identifiable information from end users via cookies and other technologies, you should seek your own legal advice about any laws applicable to such data collection, including any requirements for notice and consent.

For more information about the use of various technologies, including cookies, for these purposes, see IBM's Privacy Policy at http://www.ibm.com/privacy and IBM's Online Privacy Statement at http://www.ibm.com/privacy/details in the section entitled "Cookies, Web Beacons and Other Technologies," and the "IBM Software Products and Software-as-a-Service Privacy Statement" at http://www.ibm.com/software/info/product-privacy.

Glossary

A glossary is available with terms and definitions for the IBM Spectrum Protect family of products.

See the IBM Spectrum Protect glossary.

To view glossaries for other IBM products, see IBM Terminology.

Index

Numerics	buffer copy elimination (continued) restore and retrieve 43	data deduplication files (continued) include 53	
128–bit AES encryption support 44		data protection 30	
256-bit AES encryption support 44		data retention 30	
64-bit	C	data structures	
compiling 1	callbuff	size limits 12, 33	
requirements 1	IBM Spectrum Protect data buffer	version control 13	
	sample API applications 5	data transfer	
٨	callevnt	LAN-free 35	
A	event-based retention 5	DB Chg operation 9	
access to objects	callhold	DBCS 81	
by user 23	detention hold sample API	delete archive 77 delete filespace 77	
accessibility features 205	applications 5	design recommendations 9	
accessing to objects across nodes 23	callmt*	dir	
active copies of objects 39	multithreaded sample API	object type 22	
active version	applications 5	disability 205	
deleting 71	callmt1.c	double-byte character set 81	
administrative user	sample 14 callret	dscenu.txt 3	
creating 20	data retention protection sample API	dsierror.log 3	
administrator options 2	applications 5	DSM_MAX_PLATFORM_LENGTH 15	
API	capacity	dsm.opt 1	
dsmInitEx	file space 24	asnodename option 78	
configuration file used by 2	character sets 81	enablearchiveretentionprotection 30	
environment setup 3	client node proxy support 78	encryptkey 45 dsm.sys 1, 3, 17	
option string used by dsmInitEx 2	client owner authority 20	asnodename option 78	
overview 1	client performance monitor 36	enablearchiveretentionprotection 30	
sample applications 5 using Unicode 81	client performance monitor options	encryptkey 45	
API configuration file	PERFCOMMTIMEOUT 38	dsmapifp.h	
used by dsmInitEx 15	PERFMONTCPPORT 38 PERFMONTCPSERVERADDRESS 37	header file 83, 195	
API options list	client-side data deduplication 50	dsmapips.h header file 153	
used by dsmInitEx 15	code pages 81	dsmapitd.h 12, 110, 113	
application type 15, 111, 114	commands	header file 120	
application version vii	makemtu 81	dsmapitd.h header file 153	
archive copy group 26	compatibility	dsmApiVersion function	
archive files	between versions of API 12	session 15 dsmBeginGetData function 63, 64, 67	
how long retained 26	compiling	buffer management 43	
archive objects expiration 28	Unicode 81	code example 69	
release 28	compressalways 2	dsmEndGetData function 97	
suspend 28	option 6	dsmTerminate function 97	
archiveretentionprotection 29	compression 40, 63	in flowchart 68	
archiving objects 39	compression type LZ4 41	overview 85	
asnodename 78	LZW 41	return codes 86	
authorization rule	configuration file	state diagram 68, 72	
dsmDeleteAccess function 95	API 2	syntax 86	
authorized user 19, 23	configuration sources	dsmBeginQuery function dsmEndQuery function 99	
automated client failover 53	priority sequence 2	dsmGetNextQObj function 105	
	copy group 26	flowchart 31	
В	CTRL+C 14	management class 27	
backing up objects 39	_	overview 87 querying 31	
backup	D	querying 31 querying example 32	
multiple nodes 78	dapi*	receiving data 64	
using client node proxy 78	single-threaded, interactive sample	return codes 91	
backup copy group 26	API applications 5	sending data example 34	
backup-archive client	data deduplication 48	state diagram 31, 72	
interoperability 75	data deduplication files	syntax 87	
buffer copy elimination overview 42	exclude 52	dsmBeginTxn 23	

1 D : T ():	1 D 1 (Ol () () () () ()	1 F F F C C
dsmBeginTxn function	dsmDeleteObj function (continued)	dsmEndTxnEx function
buffer copy elimination 42	syntax 96	file grouping 61
code example 59	dsmEndGetData	overview 102
deleting objects 71	stopping process 68	return codes 103
deletion 28	dsmEndGetData function 64	syntax 102
dsmEndTxn function 100	buffer management 43	dsmEventType function
	9	
dsmRenameObj function 126	code example 69	retention policy 30
dsmRetentionEvent function 129	in flowchart 68	dsmGetBufferData function 43
expiration 28	LAN-free 35	overview 104
overview 91	overview 97	return codes 104
retention policy 30	state diagram 68, 72	syntax 104
return codes 92	syntax 98	dsmGetData 68
state diagram 72	dsmEndGetDataEx function	dsmGetData function
O .		
syntax 92	overview 98	code example 69
transaction model 34	syntax 98	in flowchart 68
dsmBindMC	dsmEndGetObj function 64	in state diagram 68
example 28	buffer management 43	overview 103
dsmBindMC function	code example 69	return codes 103
buffer copy elimination 42	dsmBeginGetData function 85	state diagram 72
code example 59	in flowchart 68	syntax 103
	overview 98	•
dsmSendObj function 132		dsmGetDataEx function
general description 58	return codes 99	dsmReleaseBuffer function 126
include-exclude list 27	state diagram 68, 72	dsmRequestBuffer function 128
information returned by 27	syntax 98	dsmGetList function
management classes 28	dsmEndQuery 31	dsmGetObj function 108
object names 22	general description 31	dsmGetNextObj
overview 92		
	dsmEndQuery function 32	dsmDeleteObj function 96
return codes 93	dsmGetNextQObj function 105	dsmGetNextQObj 31
state diagram 72	flowchart 31	dsmEndQuery function 99
syntax 92	overview 99	dsmGetNextQObj function 29, 31, 54
dsmChangePW	querying the server 64	dsmRetentionEvent function 129
general description 72	state diagram 31, 72	flowchart 31
dsmChangePW function	syntax 99	overview 105
overview 93	,	
	dsmEndSendObj function	querying example 32
return codes 94	code example 59	return codes 107
session security 16	dsmEndTxn function 100	state diagram 31, 72
state diagram 72	dsmSendData function 131	syntax 105
syntax 94	dsmSendObj function 132	dsmGetObj
dsmCleanUp function	flowchart 57	receiving objects 68
dsmSetUp function 136	overview 99	dsmGetObj function 64
	return codes 99	code example 69
multithreading 14		-
overview 94	sending objects 39	dsmBeginGetData function 85
signals 14	state diagram 56, 72	dsmEndGetObj function 98
syntax 94	syntax 99	dsmGetData function 103
dsmclientV3.cat 3	dsmEndSendObjEx function 42	in flowchart 68
dsmDeleteAccess function	compression 40	overview 108
accessing objects 23	encryption 45	return codes 109
overview 95	LAN-free 35	state diagram 68, 72
		9
syntax 95	overview 100	syntax 108
dsmDeleteFS function	return codes 100	dsmGroupHandler function
example code 24	syntax 100	dsmEndTxnEx function 102
file spaces 24	dsmEndTxn function 28, 129	file grouping 61
file system management 25	buffer copy elimination 42	overview 109
overview 95	code example 59	return codes 110
return codes 96	deleting objects 71	syntax 109
	9 ,	•
state diagram 72	dsmEndTxnEx function 102	dsmgrp.c 63
syntax 95	dsmRenameObj function 126	dsmgrp*
dsmDeleteObj function	dsmRetentionEvent function 129	logical object grouping sample API
deleting objects 71	dsmSendObj function 132	applications 5
dsmEndTxn function 100	file grouping 61	dsmHandle 122, 123
dsmSendObj function	flowchart 57	dsmHandle function
	overview 100	
management class 9		session 15
object naming 9	return codes 101	DSMI_CONFIG environment variable 3
objects 39	simultaneous-write operations 35	DSMI_DIR
overview 96	state diagram 56, 72	environment variable 6
return codes 97	syntax 101	DSMI_DIR environment variable 3
state diagram 72	transaction model 34	DSMI_LOG environment variable 3

dsmInit function	dsmQuerySessInfo function (continued)	dsmSendObj function 30
overview 110	overview 122	accessing objects 23
retention protection 29	return codes 122	backup copy group 27
return codes 112	state diagram 72	code example 59
syntax 110	syntax 122	compression 40
dsmInitEx function 23, 42	transaction model 34	copy groups 27
administrative user 20	dsmQuerySessOptions function	dsmEndTxn function 100
asnodename option 78	overview 123	flowchart 57
dsmChangePW function 93	syntax 123	in state diagram 56
dsmEndGetData function 97	dsmrc.h	object naming 9
dsmGetBufferData function 104	header file 143	overview 132
dsmGetNextQObj function 105	dsmRCMsg function	retention policy 30
dsmLogEvent function 117	overview 124	sending objects 39
dsmQueryCliOptions function 121	return codes 124	state diagram 72
dsmQuerySessOptions 123	syntax 124	syntax 133
dsmReleaseBuffer function 126	dsmRegisterFS function	dsmSendObjfunction
dsmSetUp function 136	example code 24	deleting objects 71
encryption 45	file spaces 24	dsmSendType function
expired password 16	overview 125	updating objects 70
interoperability 78	return codes 125	dsmSetAccess function
multithreading 14	state diagram 72	accessing objects 23
option string 2	syntax 125	overview 135
overview 113	dsmReleaseBuffer function 42, 43	return codes 135
retention protection 29	dsmGetBufferData function 104	syntax 135
return codes 116	dsmReleaseBuffer function 126	dsmSetUp function
session 15	dsmRequestBuffer function 128	LAN-free 9, 35
session owner, set 23	dsmSendBufferData function 130	multithread 14
session security 16	overview 126	multithreading 14, 35
specifying options 2	return codes 126	overview 136
starting session 15	syntax 126	passwordaccess 19
state diagram 72	dsmRenameObj function	syntax 137
syntax 113	overview 126	dsmTerminate 68
dsmIntitEx function	return codes 127	dsmTerminate function
dsmQuerySessInfo function 122	syntax 127	buffer 42
dsmLogEvent function	dsmRequestBuffer function	buffer copy elimination 42
overview 117	buffer copy elimination 42	dsmInit function 110
return codes 118	overview 128	dsmReleaseBuffer function 126
syntax 117	return codes 128	dsmRequestBuffer function 128
dsmLogEventEx function 71	syntax 128	dsmSetUp function 136
overview 118	dsmRetentionEvent function	general description 15
return codes 119	deletion 28	overview 138
syntax 118	expiration 28	session 15
dsmQuery function	overview 129	signals 14
multiple nodes 78	retention policy 30	state diagram 72
dsmQueryAccess function 23	return codes 130	syntax 138
dsmDeleteAccess function 95	syntax 129	dsmUpdateFS function
overview 119	dsmSendBufferData function	example code 24
dsmQueryApiVersion function	buffer copy elimination 42	file space management 24
overview 120	overview 130	file spaces 24
state diagram 72	return codes 130	overview 138
syntax 120	syntax 130	return codes 139
dsmQueryApiVersionEx function	dsmSendData function	state diagram 72
overview 120	code example 59	syntax 138
syntax 120	compression 40	dsmUpdateObj function
version control 12	dsmEndSendObj function 99	change management class 26
dsmQueryAPIVersionEx function	dsmEndTxn function 100	overview 139
multithreading 14	dsmSendObj function 132	return codes 140
dsmQueryCliOptions function	flowchart 57	syntax 139
dsmQuerySessOptions 123	multithreading 14	dsmUpdateObject(Ex) function
overview 121	overview 131	updating objects 70
session 15	performance 36	dsmUpdateObjEx function
syntax 121	return codes 131	change management class 26
dsmQuerySessInfo	sending objects 39	overview 141
dsmDeleteFS function 95	state diagram 56, 72	return codes 142
dsmQuerySessInfo function	syntax 131	syntax 141
dsmRetentionEvent function 129	dsmSendObj	y
general description 15	retention policy 30	
_ 1	1 /	

E	function definitions, API 195, 199	management class (continued)
enablearchiveretentionprotection 30		binding and rebinding to files 27
dsm.opt 30		dsmBindMC, assigned by 27
dsm.sys 30	G	querying 28
encryption	group leader 61	mbcs 81
application managed 45		messages dsmRCMsg function 124
authentication setting 44		metadata
interoperability 77	Н	object naming 21
transparent 47	header file dsmapips.h 153	multithreading
encryption and compression using buffer	header file dsmapitd.h 153	flag 9
copy elimination 44	header file release.h 153	mtflag value 14
encryptkey 45 ending a session 15	header file tsmapitd.h 153	multithread option 14
with dsmTerminate 15	header files	overview 14
environment	dsmapifp.h 195 dsmrc.h 143	restrictions 14
setting up API 3	tsmapifp.h 199	
environment variables	high-level names	N
by operating system 3	dsmRenameObj function 126	
DSMI_CONFIG 3	high-level qualifier 75	node replication 53
DSMI_DIR 3	HP thread stack 14	nodes accessing across owners 23
DSMI_LOG 3		authorization 71
envSetUp 137 errorlogretention	•	names 9
when to use 71		querying management classes 28
event	IBM Knowledge Center v	with client proxy support 78
eventRetentionActivate 30	inactive copies of objects 39	NULL
event logging 71	include data deduplication files 53	backup or archive group 26
event-based	include objects 22	
retention policy 30	include-exclude file 138	0
eventRetentionActivate event 30	include-exclude list 27, 82	O
exclude data deduplication files 52	InSession state 117, 118	object
exclude objects 22	interoperability	version control 39
	access to API objects 75	object ids, overview 21
F	backup-archive client 75	object naming dsmBindMC 22
failover	commands 77	examples by OS 22
overview 53	conventions	file space name 21
status information 54	UNIX or Linux 75 Windows 75	high-level
fast path 31	naming API objects 75	object name 22
fast path queries 87	operating system 78	interoperability 75
file aggregation 35	1 0 3	low-level
file grouping 61		object name 22
file space	K	object type 22 overview 21
capacity 24 deleting 24	keyboard 205	object types 22
managing 24	Knowledge Center v	objectID values 9
registering 24		objects
file space management		access rules 23
dsmUpdateFS 24	L	active copies 39
file space name	LAN-free	deleting 70
file aggregation 35	data transfer 35	deleting from server 71 expiration cycle 71
overview 21	dsmEndGetDataEX function 98	inactive copies 39
file spaces non-Unicode 81	dsmSetUp function 9	turning off 71
file system management	logging events 71	updating 70
dsmDeleteFS 25	low-level names	operating system interoperability 78
files	dsmRenameObj function 126 low-level qualifier 75	option list
configuration 1	LZ4 compression 41	format 112, 115
object type 22	LZW compression 41	option string
option 1	•	API 2 fromowner 24
flowchart		fromowner 24 options
backup and archive example 56	M	compressalways 2
restore and retrieve 68 fromowner option 24	makemtu 81	enablearchiveretentionprotection 30
function calls	management class	errorlogretention 71
short descriptions 83	associating objects 26	fromnode 23
1		

options (continued) fromowner 23 not supported on API 1 passwordaccess 14, 110 servername 2 set by administrator 2 tcpbuffsize 36 tcpnodelay 36 tcpserveraddr 2 options files user 3 owner authority 20 owner name 9, 23 NULL 23	receiving data from a server general description 63 partial object restore or retrieve 63 procedure 64 recommendations dsmGetObject large amounts of data 108 setting HP thread stack 14 registering file spaces 24 release.h header file 153 replication status 54 restore 77 objects from a server 63 restrictions	sign-on process 16 signal handlers 14 signals, using 14 simultaneous-write operations storage pools 35 size estimates 39 size limits API data structures 12, 33 sizing objects 39 sorting objects by restore order 65 starting a session 15 state InSession 118
Р	encryption and compression using buffer copy elimination 44 multithreading 14	state diagram backup and archive example 56 restore and retrieve 68
partial object restore or retrieve 63 passwordaccess generate 138 option 9, 45 passwordaccess option dsmInit function 110 generate 16	retention protection 29 retrieve 77 objects from a server 63 return codes obtaining through dsmRCMsg 124 source header file 143	stopping a session 15 storage pools simultaneous-write operations 35 structure qryRespBackupData 31 qryRespFSData function 24 structures qMCData 32
multithreading 14 userNamePswd value 20 passwordaccess prompt 16 passworddir option	S sample API applications callbuff 5	size limits 12, 33 system queries 31
in dsm.sys 19 path examples	callbuff - data buffer 5 callevnt 5	T
by OS 22 path information interoperability 75 PERFMONCOMMTIMEOUT 38 PERFMONTCPPORT 38	callevnt - event-based retention 5 callhold 5 callhold - detention hold 5 callmt* 5 callmt* - multithreaded sample API	target nodes and traditional nodes 78 TCPport 17 TCPserver address 17 tcpserveraddr 2 transaction model
PERFMONTCPSERVERADDRESS 37 performance considerations 36 dsmSendData function 36	applications 5 callmtu1.c 81 callmtu2.c 81	dsmBeginTxn function 91 Trusted Communication Agent session security 16
performance monitor client 36 policies to store data 26 policy	callret 5 callret - data retention protection sample API applications 5 dapi* 5	tsmapifp.h 81 tsmapifp.h header file 199 tsmapitd.h 81 tsmapitd.h header file 153
retention policy 30 proxynode 79 publications v	dapi* - interactive, single-threaded 5 dsmgrp 5 dsmgrp* - object grouping sample 5 UNIX or Linux 5 Windows 64-bit 7	turning off objects 71
Q qMCData structure 32 qryRespArchiveData 29	sample application callmt1.c 14 sample code dsmgrp.c 63	Unicode mbcs 81 non-Unicode file spaces 81 setting up 81
qryRespBackupData dsmDeleteObj function 96 qryRespBackupData structure 31 queries, system 31	security 16 selecting objects to restore 65 sending data	Windows 81 UNIX or Linux sample API application 5 user
query actlog 117 command 77 nodes with client proxy node authority 78	to non-Unicode file spaces 81 sending data to a server 34 server deleting objects from 71 server-side data deduplication 53	intervention 14 V version control
R	servername 2 session password	API data structures 13 dsmQueryApiVersionEx, using 12 managing backed-up copies 39
rcApiOut example, details 16 rcApiOut function session 15	session 16 security 16 starting with dsmInitEx 15 set access 77	versions files retained 26

W

Windows 64-bit sample application 7

IBM.

Product Number: 5725-W98

5725-W99 5725-X15

Printed in USA