IBM Storage Protect 8.1.19

Client Messages and Application Programming Interface Return Codes



Note:

Before you use this information and the product it supports, read the information in <u>"Notices" on page</u> 529.

Edition notice

This edition applies to version 8, release 1, modification 19 of IBM[®] Storage Protect (product numbers 5725-W98, 5725-W99, 5725-X15, 5725-X18, 5725-X04) and to all subsequent releases and modifications until otherwise indicated in new editions.

[©] Copyright International Business Machines Corporation 1993, 2023.

US Government Users Restricted Rights – Use, duplication or disclosure restricted by GSA ADP Schedule Contract with IBM Corp.

Contents

About this publication	v
Who should read this guide	v
Publications	V
Chapter 1. Introduction to messages	1
IBM Storage Protect server and client messages format	
Interpreting return code messages	
Example one for QUERY EVENT command	
Example two for DEFINE VOLUME command	
	_
Chapter 2. ANS 0000-9999 messages	5
ANS messages list	
5	
Chapter 3. API return codes	
API return code format	473 ^ل
API return codes	
Appendix A. Accessibility	527
Notices	529
Glossary	

About this publication

IBM Storage Protect is an enterprise-wide storage management application for the network. It provides automated storage management services to multi-vendor workstations, personal computers, and local area network (LAN) file servers.

This publication contains explanations and suggested actions for messages issued by the IBM Storage Protect client components:

- Administrative client
- Backup-archive client
- IBM Storage Protect for Space Management (HSM client for IBM AIX[®] and Linux[®] systems).
- Application programming interface (API)

Who should read this guide

The target audience for this publication is system administrators who service the IBM Storage Protect components. In this publication, it is assumed that you have a working knowledge of the IBM Storage Protect backup-archive client.

Publications

The IBM Storage Protect product family includes IBM Storage Protect Plus, IBM Storage Protect for Virtual Environments, IBM Storage Protect for Databases, and several other storage management products from IBM.

To view IBM product documentation, see IBM Documentation.

 ${\bf vi}\,$ IBM Storage Protect: Client Messages and Application Programming Interface Return Codes

Chapter 1. Introduction to messages

Messages, error codes, and return codes are issued by the IBM Storage Protect server and clients.

Messages and codes can appear on the server console, the administrative client, an operator terminal, the administrative graphical user interface, the backup-archive client, or the hierarchical storage managment client (HSM client).

IBM Storage Protect provides an activity log to help the administrator track server activity and monitor the system. The activity log contains messages generated by the server, and is stored in the database. The server automatically deletes messages from the activity log after they have passed the specified retention period. Any messages sent to the server console are stored in the activity log. Examples of the types of messages stored in the activity log include:

- When client sessions start or end
- · When migration starts or ends
- · When backed up files are expired from server storage
- · Any output generated from background processes

Some messages have no explanations and are not published. The client can send statistics to the server providing information about a backup or restore. These statistics are informational messages that can be enabled or disabled to the various event logging receivers. These messages are not published.

IBM Storage Protect server and client messages format

IBM Storage Protect server and client messages consist of the following elements:

• A three-letter prefix. Messages have different prefixes to help you identify the IBM Storage Protect component that issues the message. Typically, all messages for a component have the same prefix. Sometimes a component issues messages with two or three different prefixes.

For example, backup-archive clients issue messages with the ANS prefix. Backup-archive client events that are logged to the server have the ANE prefix. Server common and server platform-specific messages have the ANR prefix.

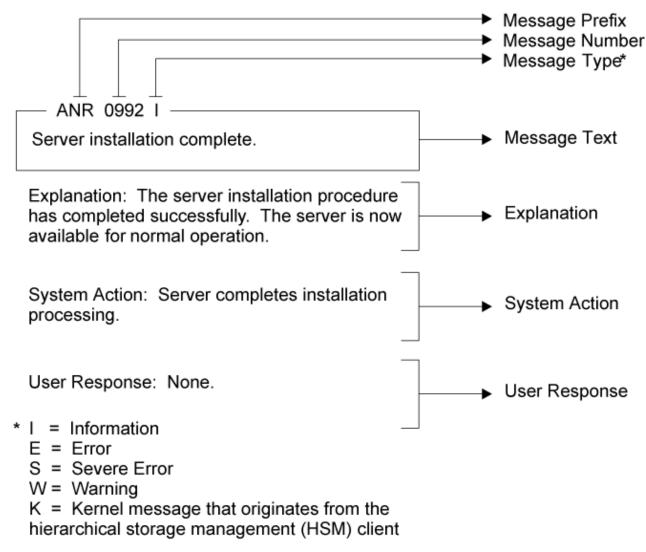
- A numeric message identifier.
- A one-letter severity code. The following codes indicate the severity of the action that generated the message:

Code	Severity	Meaning
S	Severe	The product or a product function cannot continue. User response is required.
E	Error	An error is encountered during processing. Processing might stop. User response might be required.
W	Warning	Processing continues, but problems might occur later as a result of the warning.
I	Information	Processing continues. User response is not necessary.

- Message text that is displayed on screen and written to message logs.
- Explanation, System Action, and User Response texts. These texts elaborate on the message text, and are available in the product messages publications and in the command line help.

The following image presents a typical IBM Storage Protect server message.

The callouts identify each element of the message.



Message variables in the message text appear in italics.

Interpreting return code messages

Many different commands can generate the same *return code*. The following examples are illustrations of two different commands issued that result in the same return code; therefore, you must read the *descriptive message* for the command.

In these examples, two different commands yield the same return code, but they also return descriptive messages that are unique to each command. The two commands are q event standard dddd and def vol cstg05 primary. Both yield a generic message with return code:

ANS5102I: Return Code 11.

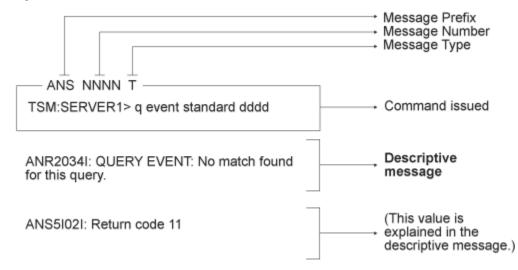
But the first command also yields a descriptive message:

ANR2034I: QUERY EVENT: No match found for this query.

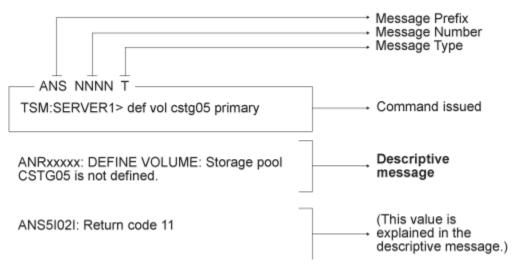
And the second command also yields a unique, descriptive message:

ANRxxxx: DEFINE VOLUME: Storage pool CSTG05 is not defined.

Example one for QUERY EVENT command



Example two for DEFINE VOLUME command



4 IBM Storage Protect: Client Messages and Application Programming Interface Return Codes

Chapter 2. ANS 0000-9999 messages

ANS messages with message numbers in the range 0000-9999 are issued by the following IBM Storage Protect clients:

- Administrative clients
- Application programming interface clients
- Backup-archive clients
- IBM Storage Protect for Space Management (HSM) clients

A list of new and changed messages since the previous product modification level is available in the client_message.chg file in the product installation directory.

ANS messages list

IBM Storage Protect 8.1.19 client messages are listed in ascending numeric order. The complete message is documented, including message ID, message text, explanation, system action, and user response.

ANSO101E Unable to open English message repository *file name*.

Explanation

The default English message repository file cannot be opened. Either the file access permissions prevent reading the file or the file is not present in the expected location.

System action

IBM Storage Protect is unable to complete the requested operation. Processing is terminated.

User response

Make sure the file in your DSM_DIR is set up properly. If the problem continues, see your system administrator for further help.

ANS0102W Unable to open the message repository *file name*. The American English repository will be used instead.

Explanation

The default message repository file for the current locale cannot be opened. Either the file access permissions prevent reading the file, the file is not present in the expected location, or the language specified in the option file is not supported on this workstation.

System action

IBM Storage Protect continues processing using the English language message repository.

User response

Make sure the file in your DSM_DIR is set up properly. If the problem continues, see your system administrator for further help.

ANS0103E	Error trying to read header record
	from message repository file
	name.

Explanation

The message repository file header record cannot be obtained.

System action

IBM Storage Protect is unable to complete the requested operation.

User response

Make sure the file has not been altered from the installation. If the problem continues, see your system administrator for further help.

ANS0104I	A message repository is not
	available for your system's
	configured language 'language'.
	The US English message repository
	is used instead.

Explanation

IBM Spectrum Protect does not have language support for the specified language. Therefore, it uses the US English message repository by default.

System action

The US English message repository is used.

User response

No action is necessary if you want to continue to use US English. If you want to use a different language that is supported by IBM Spectrum Protect, then: * (Windows) Add the LANGUAGE option to the client option file and specify a supported language. For example, to configure the client to use the French language repository, add the option LANGUAGE FRA to the client option file. Refer to the reference information for the LANGUAGE option in the backuparchive client product manual. * (UNIX and Linux) Set the LANG environment variable to a supported language and region code. For example, to configure the client to use the French language repository, set LANG to fr_FR. Refer to the backup-archive client manual for the supported language codes.

ANS0105E Error trying to read index for message *number* from repository *file name*.

Explanation

The message text for the specified message number cannot be read.

System action

IBM Storage Protect is unable to complete the requested operation.

User response

Make sure the file has not been altered from the installation. If the problem continues, see your system administrator for further help.

ANS0106E Message index not found for message *number*.

Explanation

The message repository file does not contain the message text for the message number.

System action

IBM Storage Protect is unable to complete the requested operation.

User response

Make sure the DSM_DIR is set up properly and it does not point to an old copy. If the problem continues, see your system administrator for further help.

ANS0107E Error trying to read header for message *number* from repository *file name*.

Explanation

The message header information cannot be obtained for the message number in the message file.

System action

IBM Storage Protect is unable to complete the requested operation.

User response

Make sure the file has not been altered from the installation. If the problem continues, see your system administrator for further help.

ANS0108E	Error trying to read text for	
	message <i>number</i> from repository	
	file name.	

Explanation

The message text cannot be obtained for the message number in the message file.

System action

IBM Storage Protect is unable to complete the requested operation.

User response

Make sure the file has not been altered from the installation. If the problem continues, see your system administrator for further help.

ANS0109E Insufficient memory for allocation of message structure.

Explanation

There is not enough memory in your system to allocate the storage needed for the message text.

IBM Storage Protect is unable to complete the requested operation.

User response

Stop IBM Storage Protect and restart IBM Storage Protect. Then retry the operation. If unsuccessful, close all unneeded applications and retry the operation.

ANS0110E	Unable to open error log file <i>file</i>
	<i>name</i> for output.

Explanation

The error log cannot be opened for output.

System action

IBM Storage Protect is unable to complete the requested operation. File permissions may be set such that writing is not allowed.

User response

Stop and restart IBM Storage Protect. Then retry the operation. If unsuccessful, make sure the file is not being locked by another application and that file permissions allow write access.

ANS0113E Message repository *file name* has an invalid control record.

Explanation

The message repository file contains an incorrect control information.

System action

IBM Storage Protect is unable to complete the requested operation.

User response

Make sure the message file was not altered from the installation. Check DSM_DIR to make sure it is set up properly.

ANS0118E Unable to open schedule log file 'file name' for output.

Explanation

The schedule log file cannot be opened for output.

System action

IBM Storage Protect is unable to complete the requested operation.

User response

Stop IBM Storage Protect and restart IBM Storage Protect. Then retry the operation. If unsuccessful, make sure the file has not been locked by another application.

```
ANS0119E Error trying to read response
string for message number from
repository file name.
```

Explanation

The response string information for the message number cannot be obtained from the message repository file. It is possible the message repository has been corrupted.

System action

IBM Storage Protect is unable to complete the requested operation.

User response

Make sure the message file was not altered from the installation. Check DSM_DIR to make sure it is set up properly.

ANS0120E Message number *number* contains an invalid multibyte sequence for the current locale.

Explanation

An illegal multibyte sequence for the current locale was found in the message. Either the message repository has been corrupted or is coded in a language other than that of the current locale.

System action

IBM Storage Protect is unable to complete the requested operation.

User response

If the message repository is not corrupted, process the operation in the supported locale.

ANS0121W	Unable to open the iconv converter
	for the message repository <i>file</i>
	name. The American English
	repository will be used instead.

Explanation

The iconv converter for the default message repository for the current locale cannot be opened. The iconv converter used to convert from UTF-8 to the current locale is not installed on this work station.

System action

IBM Storage Protect continues processing using the English language message repository.

User response

Make sure the required iconv converter is installed properly. If the problem continues, see your system administrator for further help.

ANS0200E The virtual machine '*VM-name*' was backed up with a later version of the backup-archive client.

Explanation

The virtual machine was backed up with a later version of the backup-archive client. The objects of the virtual machine backup that were retrieved cannnot be correctly displayed.

System action

The backup information for the virtual machine will not be displayed.

User response

Query the virtual machine on a later version of the backup-archive client to view backup details. If a query of all virtual machines does not display virtual machines that were backed up at the same client version, issue the Query VM command for individual virtual machines.

```
ANS0201E Invalid parameter was found.
```

Explanation

The system encountered an internal program error due to an invalid parameter.

System action

The system returns to the calling procedure.

User response

Ask your service representative to check the error log.

ANS0202E	Not authorized to restore the other
	node's data.

Explanation

The client is not authorized to restore the other node's data.

System action

The system returns to the calling procedure.

User response

Get authorization from the other node.

```
ANS0203E The objName field has no leading directory separator.
```

Explanation

The objName field does not have a leading directory separator.

System action

The system returns to the calling procedure.

User response

Correct the value for the objName.

ANS0204E Wildcards are not allowed in the objName directory path.

Explanation

Wildcards are not allowed in the objName directory path.

System action

The system returns to the calling procedure.

User response

Correct the value for the objName.

ANS0205E Unable to open error log file.

Explanation

The system is unable to open the error log file.

System action

The system returns to the calling procedure.

User response

Verify the DSMI_LOG value and access permission. On the AS/400 platform, verify the value specified for ERRORLOGNAME in the API options file.

ANS0206E The log file cannot be written to.

Explanation

There was an error writing to the log file.

System action

The system returns to the calling procedure.

User response

Verify the DSMI_LOG value and access permission. on the AS/400 platform, verify the value specified for ERRORLOGNAME in the API options file.

ANS0207E

The log file name was not specified.

Explanation

The system is unable to open the error log file.

System action

The system returns to the calling procedure.

User response

Verify the DSMI_LOG value and access permission. On the AS/400 platform, verify the value specified for ERRORLOGNAME in the API options file.

ANS0208E The TCP/IP WINSOCK.DLL file cannot be found.

Explanation

The TCP/IP WINSOCK.DLL file cannot be found.

System action

Processing stopped.

User response

Verify your TCP/IP installation.

ANS0209E An error occurred while loading a library.

Explanation

An error occurred while loading a library. The TCP/IP DLL load failed.

System action

Processing stopped.

User response

Verify your TCP/IP installation.

```
ANS0210E The TCP/IP load function failed.
```

Explanation

An error occurred while locating a function. The TCP/IP load function failed.

System action

Processing stopped.

User response

Verify your TCP/IP installation.

ANS0211E The object name pointer is NULL.

Explanation

There is no value provided for the object name pointer.

System action

The system returns to the calling procedure.

User response

Provide an address for the dsmObjName structure.

ANS0212E The data block pointer is NULL.

Explanation

There is no value provided for the data block pointer.

System action

The system returns to the calling procedure.

User response

Provide an address for the DataBlk structure.

ANS0213E The object attribute pointer is NULL.

Explanation

There is no value provided for the object attribute pointer.

System action

The system returns to the calling procedure.

User response

Provide an address for the ObjAttr structure.

ANS0214E There is no server session information.

Explanation

The server did not respond with the session information.

System action

The system returns to the calling procedure.

User response

Verify the server status.

ANS0215E There is no server policy information.

Explanation

The server did not respond with the policy information.

System action

The system returns to the calling procedure.

User response

Verify the server policy definitions.

ANS0216E The dataBlk bufferLen value is zero.

Explanation

The value for the dataBlk bufferLen is zero.

System action

The system returns to the calling procedure.

User response

Provide a non-zero value for the bufferLen.

ANS0217E The dataBlk bufferPtr is NULL.

Explanation

There is no value provided for the dataBlk bufferPtr.

System action

The system returns to the calling procedure.

User response

Provide an address for the bufferPtr.

ANS0218E The objType is invalid.

Explanation

The value for the objType is invalid.

System action

The system returns to the calling procedure.

User response

The value for dsmObjName.objType must be:

DSM_OBJ_FILE or DSM_OBJ_DIRECTORY for Backup, or DSM_OBJ_FILE for Archive.

ANS0219E The dsmEndTxn vote is invalid.

Explanation

The dsmEndTxn vote is invalid.

System action

The system returns to the calling procedure.

User response

The vote must be DSM_VOTE_COMMIT or DSM_VOTE_ABORT.

ANSO220E An invalid option was found during option parsing.

Explanation

An invalid option was found.

System action

The system returns to the calling procedure.

User response

Verify the options in dsm.opt, dsm.sys, and the options string. Check the error log for more details about the

10 IBM Storage Protect: Client Messages and Application Programming Interface Return Codes

error. on the AS/400 platform, verify the options in *LIB/QOPTIBM Storage Protect(APIOPT).

ANS0221E There was an error in the IBM Storage Protect API internals.

Explanation

The system encountered an error in the API internals.

System action

The system returns to the calling procedure.

User response

Shut down the process and retry the operation. Verify that any previous dsmInit calls were cleaned up and terminated by a dsmTerminate call. If the problem continues, contact your system administrator or service representative.

ANS0222E The repository type is invalid.

Explanation

The repository type is invalid.

System action

The system returns to the calling procedure.

User response

For dsmDeleteFS the repository must be one of the following:

- DSM_ARCHIVE_REP
- DSM_BACKUP_REP
- DSM_REPOS_ALL.

ANS0223E Filespace name should start with the directory delimiter.

Explanation

The filespace name is invalid.

System action

The system returns to the calling procedure.

User response

Filespace name should start with the directory delimiter.

ANS0224E	The object name is either an
	empty string or has no leading
	delimiter.

Explanation

The object name is invalid because of an empty string or there is no leading delimiter.

System action

The system returns to the calling procedure.

User response

Verify the format of the dsmObjName full path.

ANS0225E	Low level qualifier of the object
	name should start with the
	directory delimiter.

Explanation

The low level qualifier for the object name is invalid.

System action

The system returns to the calling procedure.

User response

Start the low level qualifier of the object name with the directory delimiter.

ANS0226E The object owner is invalid.

Explanation

The object owner must be either the root user, or the object owner must be the same as the session owner.

System action

The system returns to the calling procedure.

User response

Verify the session owner and object owner.

ANS0227E The dsmBindMC sendType is invalid.

Explanation

The dsmBindMC sendType is invalid.

System action

The system returns to the calling procedure.

User response

The sendType must be one of the following:

stBackup stArchive stBackupMountWait stArchiveMountWait

ANS0228E

The dsmSendObj sendType is invalid.

Explanation

The dsmSendObj sendType is invalid.

System action

The system returns to the calling procedure.

User response

The sendType must be one of the following:

stBackup stArchive stBackupMountWait stArchiveMountWait

ANS0229E The dsmDeleteObj delType is invalid.

Explanation

The dsmDeleteObj delType is invalid.

System action

The system returns to the calling procedure.

User response

The delType must be dtBackup or dtArchive.

ANS0230E The query Backup objState is invalid.

Explanation

The query Backup objState is invalid.

System action

The system returns to the calling procedure.

User response

The qryBackupData.objState must be one of the following:

DSM_ACTIVE DSM_INACTIVE DSM_ANY_MATCH

ANS0231E The management class name was not found.

Explanation

A query or send operation is unable to find the management class name.

System action

The system returns to the calling procedure.

User response

Verify the management class name.

ANS0232E	The drive letter is not an
	alphabetic character.

Explanation

The drive letter is not an alphabetic character. This return code is valid on Microsoft Windows only.

System action

The system returns to the calling procedure.

User response

Verify that the drive designation is an alphabetic character. The referenced field is dsmDosFSAttrib.driveLetter.

ANS0233E The Register Filespace name is NULL.

Explanation

There is no value provided for the Register Filespace name.

System action

The system returns to the calling procedure.

User response

Provide a filespace name on dsmRegisterFS.

ANS0234E	The new password value is NULL
	or blank.

Explanation

There is no value provided for new password.

System action

The system returns to the calling procedure.

User response

Provide a new password on dsmChangePW.

ANS0235E The old password value is NULL or blank.

Explanation

There is no value provided for old password.

System action

The system returns to the calling procedure.

User response

Provide an old password on dsmChangePW.

ANS0236E On dsmInit, the owner is not allowed to establish a session when PASSWORDACCESS=generate.

Explanation

PASSWORDACCESS=GENERATE establishes a session with the current login user as the owner. The application should set clientOwnerNameP to NULL when PASSWORDACCESS=GENERATE is in effect.

System action

The system returns to the calling procedure. Whether the application can continue processing depends on how the application handles the error.

User response

This message applies to applications that utilize the IBM Storage Protect API, and is intended primarily for the vendor of the application for which the message is issued. Depending on the application, this could be a configuration issue.

Consult the documentation for the application and verify that the application is configured correctly. If the problem persists, contact the application vendor for further assistance.

ANS0237E On dsmInit, the node is not allowed when PASSWORDACCESS=generate.

Explanation

PASSWORDACCESS=generate establishes a session with the current hostname as the node.

System action

The system returns to the calling procedure.

User response

When using PASSWORDACCESS=generate, set clientNodeNameP to NULL.

ANS0238E The sequence of calls is invalid.

Explanation

Then API requires function calls to be made in a specific sequence. The function calls were not made in the expected sequence. The error can be triggered by the following issues:

- An error in the network.
- A bug in the IBM Storage Protect API.
- A bug in the IBM Storage Protect server.
- A bug in the application (IBM or third party) that uses the IBM Storage Protect API.

System action

The system returns to the calling procedure.

User response

An end user can respond in the following ways:

- · Check the network for errors.
- Look for clues in the IBM Storage Protect server activity log file, client side dsierror.log log file, and log files that are specific to the problem application.
- Search the IBM support pages for APARs that match the problem. The support site is at IBM Storage Protect <u>Support Portal (https://www.ibm.com/mysupport/s/</u> topic/0T05000000IQWvGAO/spectrum-protect)
- If the API application is developed by a third party (not IBM), search that third party's support pages for known issues that match the problem.

If none of the above actions resolve the problem, report the problem to the vendor of the application that uses the IBM Storage Protect API. A developer of an application that uses the IBM Storage Protect API must investigate the reason for the problem, including reviewing the IBM Storage Protect API state diagram. The IBM Storage Protect API state diagram is in the product documentation at IBM Storage Protect product documentation (https:// www.ibm.com/docs/en/spectrum-protect/8.1.19)

ANS0239E On dsmSendObj, wildcards are not allowed for the objName.

Explanation

On dsmSendObj, wildcards are not allowed for the objName.

System action

The system returns to the calling procedure.

User response

Provide a fs, hl, and ll on the dsmObjName.

ANS0240E The filespace to delete/set access cannot be found.

Explanation

The filespace to delete cannot be found.

System action

The system returns to the calling procedure.

User response

Verify the filespace name.

ANS0241E On dsmSendObj, dsmDeleteObj, or dsmUpdateFS the filespace is not registered.

Explanation

On dsmSendObj, dsmDeleteObj, or dsmUpdateFS, the filespace is not registered.

System action

The system returns to the calling procedure.

User response

Verify the filespace name.

ANS0242W On dsmRegisterFS the filespace is already registered.

Explanation

On dsmRegisterFS the filespace is already registered.

System action

The system returns to the calling procedure.

User response

Verify the filespace name.

ANS0243E On dsmBeginGetData the objID is NULL.

Explanation

On dsmBeginGetData, the objID is NULL.

System action

The system returns to the calling procedure.

User response

Verify the following:

The dsmGetList is not NULL. Each objID is not NULL. The dsmGetList numObjId is not zero.

```
ANS0244E On dsmInit, the caller API version
is different than the IBM Storage
Protect library version.
```

Explanation

On dsmInit, the caller API version is later than the IBM Storage Protect library version.

System action

The system returns to the calling procedure.

User response

Install the latest IBM Storage Protect API library.

ANS0245E The caller's structure version is different than the IBM Storage Protect library version.

Explanation

The caller's structure version is different than the IBM Storage Protect library version.

System action

The system returns to the calling procedure.

User response

Ensure that the stVersion field is set with the value in the header file. Recompile the application with the latest header files.

ANS0246E Issue dsmEndTxn and then begin a new transaction session.

Explanation

This transaction must be ended and a new one must be started due to one of the following reasons:

The destination changed.

The byte limit is exceeded

The maximum number of objects is exceeded.

System action

The system returns to the calling procedure.

User response

Issue dsmEndTxn and start a new transaction session.

ANS0247E The backup or archive object is excluded from processing.

Explanation

The backup or archive object is excluded from processing.

System action

The system returns to the calling procedure.

User response

Verify the objName and Exclude lists.

ANS0248E The backup object does not have a copy group.

Explanation

The backup object does not have a copy group.

System action

The system returns to the calling procedure.

User response

Verify server policy definitions.

ANS0249E

The archive object does not have a copy group.

Explanation

The archive object does not have a copy group.

System action

The system returns to the calling procedure.

User response

Verify server policy definitions.

ANS0250E	Memory used by the IBM Storage
	Protect API has been corrupted.

Explanation

Memory used by the IBM Storage Protect API has been corrupted.

System action

The system returns to the calling procedure.

User response

Retry the operation. If the problem continues, contact your system administrator or service representative.

ANS0251E	The sendObj Archive description is
	too long.

Explanation

The sendObj Archive description is too long.

System action

The system returns to the calling procedure.

User response

The sndArchiveData.descr string must be less than or equal to DSM_MAX_DESCR_LENGTH.

ANS0252E The sendObj ObjAttr.objInfo is too long.

Explanation

The sendObj ObjAttr.objInfo is too long.

System action

The system returns to the calling procedure.

User response

The objInfo field must be less than or equal to DSM_MAX_OBJINFO_LENGTH.

ANS0253E The sendObj dsmObjName.hl is too long.

Explanation

The sendObj dsmObjName.hl is too long.

System action

The system returns to the calling procedure.

User response

The hl field must be less than or equal to DSM_MAX_HL_LENGTH.

ANS0254E The password, or encryptionPassword string provided is too long.

Explanation

The value provided for password or encryptionPassword is too long.

System action

The system returns to the calling procedure.

User response

The password or encrypionPassword field must be less than DSM_MAX_VERIFIER_LENGTH.

ANS0255E The sendObj dsmObjName.fs is too long.

Explanation

The sendObj dsmObjName.fs is too long.

System action

The system returns to the calling procedure.

User response

The fs field must be less than or equal to DSM_MAX_FS_LENGTH.

ANS0256E The sendObj dsmObjName.ll is too long.

Explanation

The sendObj dsmObjName.ll is too long.

System action

The system returns to the calling procedure.

User response

The ll field must be less than or equal to DSM_MAX_LL_LENGTH.

ANS0257E	On RegisterFS or UpdateFS the
	fsAttr's fsInfo is too long.

Explanation

On RegisterFS or UpdateFS the fsAttr's fsInfo is too long.

System action

The system returns to the calling procedure.

User response

The fsInfo field must be less than or equal to DSM_MAX_FSINFO_LENGTH.

ANS0258I On dsmGetNextQObj or dsmGetData there is more available data.

Explanation

On dsmGetNextQObj or dsmGetData there is more available data.

System action

The system returns to the calling procedure.

User response

Call the function again.

ANS0259E The dataBlk buffer is too small for the query response.

Explanation

The dataBlk buffer is too small for the query response.

System action

The system returns to the calling procedure.

User response

On dsmGetNextQObj ensure that the dataBlk buffer is at least as big as the query response structure.

ANS0260E

An invalid option keyword was found during option parsing.

Explanation

An invalid option keyword was found in the dsmInit configuration file, the option string, dsm.sys, or dsm.opt.

System action

The system returns to the calling procedure.

User response

Correct the spelling of the option keywords. Verify that the dsmInit configuration file only has a subset of the dsm.sys options. Check the error log for more details about the error.

ANS0261E The configuration file specified on dsmInit cannot be opened.

Explanation

The configuration file specified on dsmInit cannot be opened.

System action

The system returns to the calling procedure.

User response

Verify the file name.

ANS0262E The Include/Exclude definition file was not found.

Explanation

The Include/Exclude definition file was not found.

System action

The system returns to the calling procedure.

User response

Verify the file name on the Inclexcl option.

ANS0263E Either the dsm.sys file was not found, or the Inclexcl file specified in dsm.sys was not found.

Explanation

Either the dsm.sys file was not found, or the Inclexcl file specified in dsm.sys was not found.

System action

The system returns to the calling procedure.

User response

The dsm.sys file must be in the directory referenced by the environment variable DSMI_DIR. Verify the file name on the Inclexcl option in the dsm.sys file.

```
ANS0264EOnly a UNIX root user can execute<br/>dsmChangePW or dsmDeleteFS.
```

Explanation

Only a UNIX root user can execute dsmChangePW or dsmDeleteFS.

System action

The system returns to the calling procedure.

User response

Run this program as a root user.

ANS0265E You must issue dsmBindMC before dsmSendObj.

Explanation

You must issue dsmBindMC before dsmSendObj.

System action

The system returns to the calling procedure.

User response

Modify your program.

ANS0266I The dsmEndTxn vote is ABORT, so check the reason field.

Explanation

After a dsmEndTxn call, the transaction is aborted by either the server or client with a DSM_VOTE_ABORT and the reason is returned.

System action

The system returns to the calling procedure.

User response

Check the reason field for the code which explains why the transaction has been aborted.

ANS0267E

Invalid command line option/ value: 'option'

Explanation

The *option* is not valid on this command line.

System action

Processing stops

User response

Verify that the option and value are not misspelled and are valid with the current command.

ANS0268E Server problem: Destination not defined.

Explanation

Server problem: Destination not defined.

System action

Processing stopped.

User response

Have your service representative check the error log.

ANS0270S The data buffer overflowed.

Explanation

The data buffer overflowed. This is a programming failure and the client program ends.

System action

Processing stopped.

User response

Retry the operation. If the problem continues, contact your system administrator.

ANS0271E No more files can be restored or retrieved since the destination directory is full.

Explanation

No more files can be restored or retrieved since the destination directory is full.

System action

Processing stopped.

User response

Free up disk space, or restore or retrieve the file to another disk.

ANS0272I The operation is finished.

Explanation

The operation is finished.

System action

The system returns to the calling procedure.

User response

Proceed with next function call.

ANS0273E	The dsmtca execution/owner
	permissions are invalid.

Explanation

The dsmtca execution/owner permissions are invalid.

System action

Processing stopped.

User response

Have your system administrator check the installation instructions for the client to ensure that the dsmtca permissions are set correctly.

ANS0274S Process killed.

Explanation

Processing stopped. This is a programming failure and the client program ends.

System action

Processing stopped.

User response

Retry the operation. If the problem continues, contact your system administrator.

ANS0275S The dsmtca would block the operation.

Explanation

The dsmtca blocks the operation. This is a programming failure and the client program ends.

Processing stopped.

User response

Retry the operation. If the problem continues, contact your system administrator.

ANS0276S The area for the include/exclude pattern is too small.

Explanation

The area for the include/exclude pattern is too small. This is a programming failure and the client program ends.

System action

Processing stopped.

User response

Retry the operation. If the problem continues, contact your system administrator.

ANS0277S There is no closing bracket in the pattern.

Explanation

There is no closing bracket in the pattern. This is a programming failure and the client program ends.

System action

Processing stopped.

User response

Retry the operation. If the problem continues, contact your system administrator.

ANS0278S The transaction will be aborted.

Explanation

The server encountered an error and will abort the transaction.

System action

The transaction will be aborted. The reason code is passed on the dsmEndTxn call.

User response

Issue the dsmEndTxn with a vote of DSM_VOTE_COMMIT and examine the reason code.

ANS0279I	A file was skipped during a
	restore operation because the file
	is off line and the application has
	chosen not to wait for a tape
	mount.

Explanation

A file was skipped during a restore operation because the file is off line and the application has chosen not to wait for a tape mount.

System action

File skipped.

User response

Verify the application sets the mountWait value correctly on dsmBeginGetData.

ANS0280E Unable to find the dsmtca module.

Explanation

IBM Storage Protect was unable to find the dsmtca module in the specified directory.

System action

Processing ends.

User response

Make sure the dsmtca module is in the directory specified by DSMI_DIR.

ANS0282E Password file is not available.

Explanation

The file containing the stored password for the specified *server-name* is unavailable.

System action

Processing ends.

User response

The root user must set and store a new password.

ANS0283E High level qualifier of the object name should start with the directory delimiter.

Explanation

The high level qualifier for the object name is invalid.

The system returns to the calling procedure.

User response

High level qualifier of the object name should start with the directory delimiter.

ANS0284E The number of objects on dsmBeginGetData exceeds DSM_MAX_GET_OBJ | DSM_MAX_PARTIAL_GET_OBJ.

Explanation

The number of objects (numObjId) specified on the dsmBeginGetData call exceeds DSM_MAX_GET_OBJ | DSM_MAX_PARTIAL_GET_OBJ.

System action

The system returns to the calling procedure.

User response

Check the number of objects before calling dsmBeginGetData. If it is greater than DSM_MAX_GET_OBJ | DSM_MAX_PARTIAL_GET_OBJ, then issue multiple Get call sequences.

ANS0285E The update action is invalid.

Explanation

The dsmUpdateFS or dsmUpdateObj action is invalid.

System action

The system returns to the calling procedure.

User response

Correct the action value. Valid values are defined in dsmapitd.h and documented in our Using the API book.

ANS0286E The key file is missing.

Explanation

The key file for Data Protection for Oracle cannot be found.

System action

The system returns to the calling procedure.

User response

Ensure that you have ordered the Data Protection for Oracle, and install the key file.

ANS0287E The key file content is invalid.

Explanation

The key file content for Data Protection for Oracle is invalid.

System action

The system returns to the calling procedure.

User response

Ensure that you have ordered the Data Protection for Oracle, and install the key file.

ANS0296I Encryption key passwords are not the same. Please try again...

Explanation

Encryption key passwords do not match.

System action

You are prompted for the encryption key password.

User response

Enter the correct encryption key password.

ANS0297E Error opening specified file.

Explanation

The specified file could not be located or opened.

System action

Attempts to open file failed.

User response

Make sure the file exists.

ANS0298E Session Rejected: The specified user id is currently locked

Explanation

The user id you specified is currently locked on the server.

Session was not started.

User response

Check with your system administrator to find out why your user id is locked.

ANS0299E Scheduler cannot be started manually because the value of MANAGEDSERVICES option is SCHEDULE.

Explanation

if MANAGEDSERVICES SCHEDULE is indicated in the option file, the IBM Storage Protect scheduler cannot be started in the traditional manner.

System action

Scheduler stopped.

User response

If you are not going to use dsmcad to manage the schedule anymore, stop dsmcad and remove MANAGEDSERVICES option from the option file.

ANS0302I Successfully done.

Explanation

The operation successfully completed.

System action

None.

User response

None.

ANS0304E The password is too short.

Explanation

The new password does not have enough characters.

System action

The password is not updated on the server.

User response

Choose a different password. Contact your IBM Storage Protect administrator to lean the password requirements.

ANS0305E It is too soon after the previous update to change the password.

Explanation

The password cannot be changed since not enough time has elapsed since the last password update.

System action

The password is not updated on the server.

User response

Try to change your password again later.

ANS0306E	The password was previously
	used.

Explanation

The new password that you entered was previously used.

System action

The password is not updated on the server.

User response

Choose a different password.

ANS0307E The password does not meet the requirements.

Explanation

The new password that you entered does not meet the requirements, such as the number of special characters or digits.

System action

The password is not updated on the server.

User response

Choose a different password. Contact your IBM Storage Protect administrator to learn the password requirements.

ANS0308E Remote operation failed to start on obj-name. Status: status reason: reason

Explanation

The request to start a remote operation has failed for the indicated node and file space. The status and the reason for the failure are shown.

System action

Processing ends.

User response

Contact your system administrator for more information.

ANS0309E Remote operation failed to start on obj-name. Status: status

Explanation

The request to start a remote operation has failed for the indicated node and file space. The status of the failure is shown.

System action

Current operation has ended.

User response

Contact your system administrator for more information.

ANS0311E	The tsmBuffHandle is invalid, or
	the value of dataPtr is invalid.

Explanation

An invalid value for a handle or dataPtr has been passed into the API.

System action

The system returns to the calling procedure.

User response

There is a problem with the calling application. Verify the values of the tsmBuffHandle and dataptr passed to the API.

ANS0312E The number of bytes copied into the tsmBuffer is larger than the allowed value.

Explanation

An invalid number of bytes was copied to a tsmBuffer.

System action

The system returns to the calling procedure.

User response

There is a problem with the calling application. Verify the number of bytes copied into the tsmBuffer.

ANS0313E	dsmTerminate cannot finish
	because the application is holding
	on to 1 or more tsmBuffers.

Explanation

An application is trying to terminate a session, but is still holding some tsmBuffers.

System action

The system returns to the calling procedure.

User response

The application must return all buffers for this session by calling tsmReleaseBuffer, and then issue dsmTerminate.

ANS0314E An internal error occurred in the tsmBuffer array.

Explanation

An internal API buffer array error occurred.

System action

The system returns to the calling procedure.

User response

Try the operation again. If the problem continues, contact your system administrator or service representative.

ANS0315E Unable to open message text file.

Explanation

The system is unable to open the message txt file (dscenu.txt or dsmclientV3.cat for AIX). On the AS/400 platform this file is QANSAPI/QAANSENU(TXT).

System action

The system returns to the calling procedure.

User response

Verify that the dscenu.txt file is in the directory pointed to by DSMI_DIR. For AIX, verify that the dsmclientV3.cat file has a symbolic link to /usr/lib/nls/msg/<locale>/dsmclientV3.cat .

ANS0316E Unable to use message text file.

Explanation

The system is unable to use the message text file (dscenu.txt or dsmclientV3.cat for AIX) because of an invalid header. On the AS/400 platform this file is QANSAPI/QAANSENU(TXT).

System action

The system returns to the calling procedure.

User response

Install the message text file again.

ANS0317E Unable to use message text file.

Explanation

The system is unable to use the message txt file (dscenu.txt or dsmclientV3.cat for AIX) because of an invalid control record. On the AS/400 platform this file is QANSAPI/QAANSENU(TXT).

System action

The system returns to the calling procedure.

User response

Install the message text file again.

ANS0318E

Invalid value for DATEFORMAT specified.

Explanation

An invalid value is specified for DATEFORMAT.

System action

The system returns to the calling procedure.

User response

Specify a valid value.

ANS0319E

Invalid value for TIMEFORMAT specified.

Explanation

An invalid value is specified for TIMEFORMAT.

System action

The system returns to the calling procedure.

User response

Specify a valid value.

ANS0320E Invalid value for NUMBERFORMAT specified.

Explanation

An invalid value is specified for NUMBERFORMAT.

System action

The system returns to the calling procedure.

User response

Specify a valid value.

```
ANS0321E msg parameter for dsmRCMsg is a NULL pointer.
```

Explanation

The message parameter for dsmRCMsg is a NULL pointer.

System action

The system returns to the calling procedure.

User response

Allocate enough space for the message parameter.

```
ANSO322E no text available for this return code.
```

Explanation

The dsmRC parameter for dsmRCMsg is an unsupported return code.

System action

The system returns to the calling procedure.

User response

Specify a valid value.

ANS0323E partialObjOffset value for partial object retrieve is invalid.

Explanation

The partialObjOffset value for partial object retrieve is invalid.

System action

The system returns to the calling procedure.

User response

Specify a valid value.

ANS0324E partialObjLength value for partial object retrieve is invalid.

Explanation

partialObjLength value for partial object retrieve is invalid.

System action

The system returns to the calling procedure.

User response

Specify a valid value.

ANS0325E Partial Object Retrieve is not supported on this server.

Explanation

The IBM Storage Protect server specified by the user does not support partial object retrieve.

System action

The system returns to the calling procedure.

User response

Specify a IBM Storage Protect server which supports the partial object retrieve function.

ANS0326E This node has exceeded its maximum number of mount points.

Explanation

Either no tape or sequential disk mount points are permitted for this operation, or the maximum number of mount points allowed are already in use. The operation can not be completed. The IBM Storage Protect administrator defines the maximum number of mount points with the **MAXNUMMP** property of your node definition.

System action

The object is skipped

User response

If you are performing any other operations that might be using mount points, wait until those operations are complete, then try the failed operation again. Otherwise contact your IBM Storage Protect administrator for further assistance

```
ANS0327E A duplicate object was found,
operation cannot complete.
```

Explanation

A duplicate object was found, operation cannot complete.

System action

The requested operation failed.

User response

Try the operation with a different file specification.

ANS0328E The specified objects failed the merge test.

Explanation

The specified objects failed the merge test, operation cannot complete.

System action

The requested operation failed.

User response

See documentation for the merge test parameters.

ANS0330E The dsmSetAccess access Type is invalid.

Explanation

The dsmSetAccess accessType is invalid.

System action

The system returns to the calling procedure.

User response

The accessType must be one of the following:

atBackup atArchive

ANS0331E No files backed u

No files have been previously backed up for this filename/ filespace.

Explanation

You tried to set access to files when no files for the specified filename, drive or file system were previously backed up.

System action

Processing stopped.

User response

Ensure that the correct drive or file system was specified and that files are backed up for you to set access.

ANS0332E No files have been previously archived for this filename/ filespace.

Explanation

You tried to set access to files when no files for the specified filename, drive or file system were previously archived.

System action

Processing stopped.

User response

Ensure that the correct drive or file system was specified and that files are archived for you to set access.

ANS0333E Unknown Remote Mover type

Explanation

The specified Remote Mover type is unknown.

System action

Current operation has ended.

User response

Contact your system administrator for more information.

ANS0334E	An Operation for the requested
	node and file space is already in
	progress.

Explanation

A request has been made to use a data mover to perform an operation for the indicated node and file space. Since an operation for this node and file space is already in progress, the new operation cannot be performed.

System action

Current operation has ended.

User response

Retry the operation at a later time.

ANS0335E System resource in use

Explanation

A required resource is in use by another command or process.

System action

Current operation has ended.

User response

Retry the operation at a later time.

ANS0336E Server plugin communication error

Explanation

Communication between a server plugin module and a NAS filer failed.

System action

Current operation has ended.

User response

Contact your system administrator for more information.

ANS0337E Server plugin detected unsupported NAS filer operating system.

Explanation

A plugin module detected that a NAS filer is running an unsupported operating system or operating system level.

System action

Current operation has ended.

User response

Contact your system administrator for more information.

ANS0338E An invalid operation was attempted on a node

Explanation

The operation is not valid.

System action

Current operation has ended.

User response

Contact your system administrator for more information.

ANS0339E The specified target storage pool is not defined.

Explanation

The storage pool is not defined.

System action

Current operation has ended.

User response

Contact your system administrator for more information.

ANS0340E A target storage pool does not have the correct data format for the given node type.

Explanation

none

System action

Current operation has ended.

User response

Contact your system administrator for more information.

ANS0341E No associated data mover is defined for the given node.

Explanation

none

System action

Current operation has ended.

User response

Contact your system administrator for more information.

ANS0342E The CRC received from the Server does not match the CRC calculated by the client.

Explanation

The server sent a CRC for a buffer. The client calculated a CRC for the same buffer. These did not match. The mismatch indicates a communication failure.

System action

In some cases, the client can indicate the failure to the server and retry the operation.

User response

Check the trace log for additional information and retry the operation. If the problem persists, contact your system administrator.

ANS0343E An invalid operation was attempted on a group leader or group member.

Explanation

An invalid operation was attempted on a logical group.

System action

The current operation stops.

User response

Retry a valid operation.

ANS0344E C

Cannot Send data with a zero byte sizeEstimate.

Explanation

You cannot send data for an object with size estimate = 0.

System action

The system returns to the calling procedure.

User response

Set size estimate greater than 0 in dsmSendObj.

ANS0345E Remote disk not defined.

Explanation

An operation was attempted on a remote disk that is not defined.

System action

The current operation stops.

User response

Define the proper remote disk.

ANS0346E Input destination does not match expected destination.

Explanation

Input destination does not match expected destination.

System action

The current operation stops.

User response

Retry operation with proper destination.

ANS0347E Data mover is not available.

Explanation

Data mover is not available.

System action

The current operation stops.

User response

Retry operation with a proper Data mover.

ANS0348E Operation failed because the copy continue option was set to NO.

Explanation

Operation failed because the copy continue option was set to NO.

System action

The current operation stops.

User response

This abort code indicates that a store operation, like backup or archive failed because the copy continue option was set to NO. The sysadmin will need to resolve the problem on the server end.

ANS0349E Transaction failed because of a problem during a store operation.

Explanation

Transaction failed because of a problem during a store operation. This error is typical when the next storage pool has a different copy storage pool list and we switch to this pool in the middle of a transaction.

System action

Transaction is aborted.

User response

Resend objects in separate transactions.

ANS0350E	The current client configuration
	does not comply with the
	value of the DATAWRITEPATH or
	DATAREADPATH server option for
	this node.

Explanation

The values of the DATAWRITEPATH and DATAREADPATH server options specify where the client is allowed to send data, and where data is read from. The values for the specified node name should correspond with the client configuration. For example, you will get this error message if DATAWRITEPATH contains a LAN value and the client is configured to use LAN-free protocol, or vice versa.

Processing stopped.

User response

Check the client, server, and storage agent logs to determine why the client was not able to send data LAN-free. Make sure the client configuration and server options are compatible.

ANS0351E The node or user does not have proper authority to perform this operation

Explanation

The node or user does not have proper authority to perform this operation.

System action

The transaction is ended.

User response

Check the authority for the specified object.

ANS0352E The operation is not permitted due to server licenses values.

Explanation

The node or user is trying to perform an operation that either exceeds license values, or is not licensed.

System action

The session is rejected or the transaction is cancelled, ending the current operation.

User response

See your system administrator.

ANS0353E When using useTsmBuffers, dataBlk must be NULL in calls to dsmSendObj and dsmGetObj.

Explanation

The value for dataBlk must be NULL when using useTsmBuffers.

System action

The system returns to the calling procedure.

User response

There is a problem with the calling application. Contact your application provider

ANS0354E Encryption is not allowed when using useTsmBuffers.

Explanation

useTsmBuffers does not support encryption.

System action

The system returns to the calling procedure.

User response

Try the operation again, without using useTsmBuffers, or disable encryption for this operation.

ANS0355E This object cannot be restored/ retrieved using useTsmBuffers, because it is compressed.

Explanation

useTsmBuffers does not support compression.

System action

The system returns to the calling procedure.

User response

Try the operation again, without using useTsmBuffers.

ANS0356E This object cannot be restored/ retrieved using useTsmBuffers, because it is encrypted.

Explanation

useTsmBuffers does not support encryption.

System action

The system returns to the calling procedure.

User response

Try the operation again, without using useTsmBuffers.

ANS0357E When using useTsmBuffers, a restore/retrieve with partial object restore is not allowed.

Explanation

useTsmBuffers does not support partial object restore.

The system returns to the calling procedure.

User response

Make sure the calling application is either using Partial object restore or useTsmBuffers.

ANS0358E No encryption key was found. If you are using -encryptkey=prompt make sure there is a value in the encryptionPasswordP field and that bEncryptKeyEnabled is set to true.

Explanation

There was no encryption key found in the password file, or no key was provided by the application.

System action

The system returns to the calling procedure.

User response

If you are using -encryptkey=prompt, make sure there is a value in encryptionPasswordP and that bEncryptKeyEnabled is set to true.

ANS0359E	Conflicting encryption key options
	have been specified.

Explanation

When using the ENABLEENCRYPTKEY option, the parameter bEncryptKeyEnabled for the IBM Storage Protect API dsmInitExIn_t and tsmInitExIn_t structures cannot be set to bTrue.

System action

The system returns to the calling procedure.

User response

Either remove the ENABLEENCRYPTKEY option from the options file, or set the parameter bEncryptKeyEnabled to bFalse in the program using the IBM Storage Protect API.

ANS0360E The client acceptor cannot start because the value of the MANAGEDSERVICES option is NONE.

Explanation

The client acceptor will not start if MANAGEDSERVICES NONE is set in the option file. The client acceptor is designed to manage the web client or IBM Storage Protect schedules. By specifying NONE, the client acceptor will not manage any services.

System action

The client acceptor will stop processing.

User response

Specify either WEBCLIENT or SCHEDULER for the MANAGEDSERVICES option in the option file then restart the client acceptor.

ANS0361I DIAG:

Explanation

The message text is provided for diagnostic purposes and is meant to provide information to IBM support in problem determination.

System action

None.

User response

None.

ANS0362E The syst

There are insufficient Windows system resources to process this command.

Explanation

This problem can occur during backup of a shared directory. The most likely reason is the 'IRPStackSize' setting on the computer that hosts the shared directory is too small.

System action

The file is skipped.

User response

Check the Windows event viewer for event ID 2011 on the computer that hosts the shared directory. This event indicates that the configuration parameter IRPStackSize is too small. IRPStackSize is a setting of type DWORD located in Windows registry key HKEY_LOCAL_MACHINE\SYSTEM\CurrentControlSet\s ervices\LanmanServer\Parameters. If the IRPStackSize value is less than 20, or IRPStackSize is not specified, then set the value to 20, restart the system, and try the operation again. The default IRPStackSize value is 15. Attention: Consult with your Windows system administrator before making changes to the Windows registry or the problem persists after changing the IRPStackSize value to 20.

ANS0363E The signature check of the content.spsig file failed. The retrieved files will be removed.

Explanation

The IBM Storage Protect signature file, content.spsig, was not retrieved correctly. The file was manipulated or damaged.

System action

Processing stops.

User response

The content.spsig file was not found. Make sure that the data in the Operations Center, such as the client package or Update Manager package, is correct or download the correct version in the Operations Center.

ANS0364W	The signature check of the
	content.spsig file failed.

Explanation

The IBM Storage Protect signature file, content.spsig, was not retrieved correctly. The file was changed or damaged.

System action

Processing continues.

User response

The content.spsig file is damaged or changed. Ensure that the data that was retrieved is not corrupted. The data was probably damaged or changed.

ANS0365E The signature check of one or more files failed. The retrieved files will be removed.

Explanation

One or more files were not retrieved correctly. The files might be changed or damaged.

System action

Processing stops.

User response

One or more files were changed or damaged. Make sure that the data in the Operations Center, such as the client package or Update Manager package, is correct or download the correct version in the Operations Center.

```
ANS0366W The signature check of one or more files failed.
```

Explanation

One or more files were not retrieved correctly. The files might be changed or damaged.

System action

Processing continues.

User response

One or more files were changed or damaged. Ensure that the files that were retrieved are not corrupted.

```
ANS0367E One or more files were not found
during the signature check. The
retrieved files will be removed.
```

Explanation

One or more files were not retrieved.

System action

Processing stops.

User response

One or more files were not retrieved. Make sure that the data in the Operations Center, such as the client package or Update Manager package, is correct or download the correct version in the Operations Center.

```
ANS0368W One or more files were not found 
during the signature check.
```

Explanation

One or more files were not retrieved. Important files might be missing.

System action

Processing continues.

One or more files were damaged or changed. Ensure that the files that were retrieved are not corrupted. The missing files could be important or not retrieved on purpose. For example, a file might not be retrieved because it was removed on the server.

ANS0369E The content.spsig file is not a IBM Storage Protect signature file. The retrieved files will be removed.

Explanation

A content.spsig file was found, but it is not a IBM Storage Protect signature file. The content of the retrieve could not be verified.

System action

Processing stops.

User response

If a content.spsig file is found during retrieve, the client will try to identify this file as a signature file. If the file is not a IBM Storage Protect signature file, the client is not able to verify the files. Make sure that the data in the Operations Center, such as the client package or Update Manager package, is correct or download the correct version in the Operations Center.

ANS0370W The content.spsig file is not a IBM Storage Protect signature file.

Explanation

A content.spsig file was found, but it is not a IBM Storage Protect signature file. The content of the retrieve could not be verified. If a content.spsig file is found during retrieve the client will try to identify this file as signature file. If the file is not a IBM Storage Protect signature file, the client is not able to verify the data.

System action

Processing continues.

User response

No user action is required.

ANS0371E

The content.spsig file was not found. A signature check cannot be completed. All retrieved files will be removed.

Explanation

The IBM Storage Protect signature file, content.spsig, was not found. A signature check is not possible. It is not possible to check whether the files that were retrieved are damaged or changed.

System action

Processing stops.

User response

The content.spsig file was not found. Make sure that the data in the Operations Center, such as the client package or Update Manager package, is correct or download the correct version in the Operations Center.

ANS0372E More than one content.spsig file was found. A signature check cannot be completed. All retrieved files will be removed.

Explanation

More than one IBM Storage Protect signature file, content.spsig, was found. A signature check is not possible. It is not possible to check whether the files that were retrieved are damaged or changed.

System action

Processing stops.

User response

More than one content.spsig file was found. Make sure that the data in the Operations Center, such as the client package or Update Manager package, is correct or download the correct version in the Operations Center.

ANS373I The SAN Policy of the system is set to 'san_policy_value'.

Explanation

The VMware Virtual Disk Development Kit used to open, close, read, and write VMware VMDKs requires the specified Windows SAN Policy setting for the datamover hardware and transport type in use.

System action

The Windows SAN Policy of the system is configured and the current operation continues.

When a system is set to Offline All, you need to manually set new disks to Online.

ANS0374E The CAD service is not running on the local node.

Explanation

The CAD service is not running.

System action

The operation cannot continue without a connection to the CAD service.

User response

Make sure that the CAD service is running and configured correctly.

ANS0375E The fileSpace parameter is either not defined or too long.

Explanation

The fileSpace parameter cannot be empty and cannot be longer than 1024 characters.

System action

The operation cannot continue.

User response

Make sure that the fileSpace parameter is used correctly.

ANS0376E The value for the codePage parameter is incorrect.

Explanation

The codePage parameter can only be "MBCS" or "UCS2".

System action

The operation cannot continue.

User response

Make sure that the codePage parameter is used correctly.

ANS0377E The value for the path parameter is incorrect.

Explanation

The path parameter cannot be longer than 6000 characters.

System action

The operation cannot continue.

User response

Make sure that the path parameter is used correctly.

ANS0378E The value for the name parameter is incorrect.

Explanation

The name parameter cannot be longer than 512 characters and cannot start with the directory delimiter.

System action

The operation cannot continue.

User response

Make sure that the name parameter is used correctly.

ANS0379E The value for the status parameter is incorrect.

Explanation

The status parameter can only be "ALL", "ACTIVE" or "INACTIVE".

System action

The operation cannot continue.

User response

Make sure that the status parameter is used correctly.

Explanation

The type parameter can only be "FILE" or "DIR".

System action

The operation cannot continue.

User response

Make sure that the type parameter is used correctly.

ANS0381E The value for either the startDateTime or endDateTime parameter is incorrect.

Explanation

The startDateTime and endDateTime parameters can only be a valid JSON date time format.

System action

The operation cannot continue.

User response

Make sure that the startDateTime and endDateTime parameters are used correctly.

ANS0382E The rest call JSON data is missing values.

Explanation

The JSON data for the rest call are incorrect and cannot be processed.

System action

The operation cannot continue.

User response

Make sure that the JSON for the rest call is correct and has all needed values.

ANS0400E License file could not be opened.

Explanation

The license file was not found, or could not be opened because of permissions or the file is corrupted.

System action

The system returns to the calling procedure.

User response

Check permissions on file. See if the license file is in the correct place.

ANS0401E Read failure on the license file.

Explanation

The license file was not found, or could not be opened because of permissions, or the file is corrupted.

System action

The system returns to the calling procedure.

User response

Check permissions on file. See if the license file is in the correct place.

ANS0402E Write failure on the license file.

Explanation

The license file was not found, or could not be opened because of permissions or the file is corrupted.

System action

The system returns to the calling procedure.

User response

Check permissions on file. See if license file is in the correct place.

ANSO403E Data in the license file is not in a valid format.

Explanation

The license file is not valid.

System action

The system returns to the calling procedure.

User response

User needs to obtain a new license.

ANS0404E The checksum in the license file does not match the licenseregistration string.

Explanation

The registration string is not valid.

System action

The system returns to the calling procedure.

User response

User needs to obtain a new license.

ANS0405E This is an expired try and buy license.

The registration string is not valid.

System action

The system returns to the calling procedure.

User response

User needs to obtain a new license.

ANS0420W Warning! Restoring inactive system state objects is not recommended. Do you wish to continue?

Explanation

Restoring inactive system state objects may cause system instability. Examples of possible problems include:

- Applications that were installed after the time the system state was backed up cannot function properly after restoring the inactive system state
- Critical operating system updates installed after the inactive system state backup was made can no longer be available, or may not function correctly.

Restoring inactive system state objects is not recommended unless you are certain that this is what you need to do.

System action

If user responds with yes, the client will restore the object. If user responds with no, the client will cancel the operation.

User response

Reply to the prompt. If you are unsure, reply no, and consult your system administrator or operating system vendor before proceeding further.

ANS0421W Unable to synchronize the node password with the user id password provided.

Explanation

The node password was not updated due to the reason described in the error message preceding this one.

System action

The node password is not updated on the server. Next time you run the client you will be prompted for the password again.

User response

See the preceding error message.

ANS0422W The selected journal location is a network drive and might not be accessible from the journal service. Select a location on a local drive.

Explanation

It is not recommended to use a network device as the location where journal databases are stored. Placing journal databases on a network device can prevent the journal service from running.

System action

Processing continues.

User response

Choose a local drive where journal databases will be stored.

ANS0423E	Directory 'filespace namepath-
	namefile-name' cannot be created.
	Path does not exist.

Explanation

The operating system returned a "path not found" status when IBM Storage Protect attempted to create the directory needed for Automated System Recovery (ASR). One possible reason is that a multi disk system is restored to a single disk system.

System action

Processing stopped.

User response

Please verify that you are restoring to identical hardware and try again.

ANS0649E Disk provider for volume *volumename* does not support the snap of a snap feature.

Explanation

You can use the snap of a snap feature only on SVC, XIV and Storwize systems.

System action

Processing ends.

Reset the USESNAPOFASNAPTOMOUNT option to No in the Data Protection configuration file and set MOUNTRW=Yes to mount the read/write backup.

ANS0990W Options file '*file-name*' could not be found. Default option values will be used.

Explanation

Common reasons for this warning include:

- The default options file does not exist, and
- You did not specify the -OPTFILE option when starting the IBM Storage Protect client, and
- the environment variable DSM_CONFIG was not set.

System action

IBM Storage Protect client assumes default values for all client options and continues processing, using the default server name and associated options found in the dsm.sys file.

User response

If the default system action is acceptable, you can eliminate this message by creating an empty dsm.opt file in the installation directory.

If you have a client user options file (dsm.opt), either place it in the installation directory or set the DSM_CONFIG environment variable to the fullyqualified path and file name of your options file.

Review the information on configuring IBM Storage Protect in the IBM Storage Protect client manual specific to your operating system. If the problem persists, ask your IBM Storage Protect administrator for further assistance.

ANS0991I IBM Storage Protect scheduler is listening for server requests on port *port number*

Explanation

This message indicates the port number on which the clients is listens for server requests. If the port number in the message differs from the default value or what you specified with the **TCPCLIENTPORT** option, it is because the port was in use by a different process.

System action

Processing continues.

User response

Normally no further action is required. If you require the use a specific port number, you need to configure your system or applications so the number is avaible. Restart the IBM Storage Protect client and confirm it uses the desired port.

ANS0992E The destination filespace or drive letter is unavailable. For more details please see dsmerror.log.

Explanation

The system is trying to restore or retrieve to a destination that cannot be reached. The specified filespace name or drive letter is not valid, or does not exist, or you are specifying a local share name that cannot be resolved.

System action

Objects which are part of this filespace are not processed.

User response

Try the command again, and specify a different destination for the object that was not processed.

ANS0993E	The source specification "source"
	has invalid format.

Explanation

The file system must be enclosed in curly braces and wildcards cannot be used except at the lower level.

System action

The command processing is terminated.

User response

Correct the specification and try the command again.

```
ANS0994E Invalid string 'string' for virtual file space name or group name specification.
```

Explanation

You entered a virtual file space name or a group name specification that contains wildcard characters.

System action

Processing stopped.

Enter a correct virtual file space name and a group name and try again. Use the pick option to display a list of groups from which you can select one group.

ANS0995E Volume '*volume-name*' could not be locked.

Explanation

The system call to lock the volume failed.

System action

Processing stopped.

User response

Please verify that no other application is accessing the volume. During restore of an image IBM Storage Protect must have exclusive use of the volume.

ANS1000E An unsupported communications method was specified.

Explanation

None.

System action

processing stops.

User response

Specify a communications interface that is supported by the IBM Storage Protect client on your operating system. See the IBM Storage Protect client manual for your operating system for further information on configuring IBM Storage Protect client communications.

ANS1001E Volume being backed up was not a system volume. Skipped.

Explanation

User specified to back up system volume only. This volume was not backed up since this volume is not a system volume.

System action

Volume was not backed up.

User response

Use All option or use image backup command to backup this volume.

ANS1002I	MOS image is being created. It
	may take a while.

Explanation

Mini Operating System image is being created. It may take a while to create it.

System action

Processing Continues.

User response

None.

ANS1004W Node has exceeded max tape mounts allowed. Operation for '*filespace-name*' will be tried again later.

Explanation

Node has exceeded max tape mounts allowed. The operation will be tried again later.

System action

The operation will be retried.

User response

Increase the number of allowed tape mounts for this node on the server to avoid this situation again.

ANS1005I TCP/IP read error on socket = socket-id, errno = error-code, reason : 'error-reason'.

Explanation

An attempt to receive data using TCP/IP connection failed. If reason : 'Connection reset by peer', it is possible that the server control connection timed out. This can occur if the file transfer time is greater than the IDLETIMEOUT value set on the server.

System action

TCP/IP connection to server fails.

User response

If the timeout was due to a large file transfer time, you can ignore this message. The client will reconnect with the server automatically, finish transferring the data, and send statistics. You can also consider increasing the IDLETIMEOUT value in the server options file.

ANS1006I

TCP/IP write error on socket = socket-id, errno = error-code, reason : error-reason

Explanation

An attempt to send data using TCP/IP connection failed.

System action

Connection to server fails.

User response

Retry the operation. If the problem persists, contact your system administrator.

ANS1007E Sending of object 'objectnameobject-nameobject-name' failed. There is no backup copy group.

Explanation

The management class for this file (*object-name*) does not have a backup copy group. Either the default management class does not have a backup copy group, or an INCLUDE statement is attempting to bind the file to a management class that does not have a backup copy group.

System action

IBM Storage Protect did not back up the file.

User response

Run DSMC QUERY MGMTCLASS -DETAIL to view information about available management classes.

- If the file is being bound to the default management class, make sure the management class has a backup copy group.
- If the file is being bound to a management class specified in an INCLUDE statement, make sure that the management class has a backup copy group.
- If you have more than one IBM Storage Protect server, make sure you are connecting to the correct server.
- If you are unable to find a suitable management class, contact your IBM Storage Protect administrator for further assistance.

ANS1008E Sending of object 'objectnameobject-nameobject-name' failed: No Archive Copy Group

Explanation

The management class for this file (*object-name*) did not have an archive copy group specified.

System action

The file could not be backed up.

User response

See your system administrator.

ANS1009W An error occurred processing the operating system include/exclude statements. The error was detected while processing: subsystemname.

Explanation

The client encountered an error while obtaining the automatic include/exclude statements from the operating system. Possible reasons for this error include:

- The specified registry key cannot be opened for reading
- The entry under this key has incorrect data

System action

Processing continues without the full list of operating system include/exclude statements.

User response

Ensure that you have access to the specified registry key and that entries are a MULTISZ values that contain:

- Individual files
- Directories
- Wild card entries
- Environment variables
- /s switch (the /s switch is used on directory and/or wild card entries and signifies that all subdirectories of this directory should be excluded)

If the cause of this message can not be determined or resolved, contact IBM technical support for further assistance.

ANS1010E	Error processing 'filespace-name':
	Unsupported file system
	operation.

The file system does not support an operation required to process the file or directory.

System action

The file or directory is skipped. Depending on the specific error encountered, processing on Solaris clients might stop.

User response

Verify that the file system is supported by the IBM Storage Protect client. If a restore or retrieve failed, retry the operation to another location. If the problem persists, look for other indications of system problems. It may be necessary to run the operating system utility that checks and repairs file system inconsistencies. If the problem still cannot be resolved, contact your IBM Storage Protect administrator for further assistance.

ANS1015E The session is rejected. The server does not allow a signon of a client that is not archive-retention protection enabled.

Explanation

The client cannot establish a connection to the server because the server is enabled for archive-retention protection enabled and the client is not.

System action

The session is not started.

User response

See your system administrator.

ANS1016I No eligible files matching 'pathname' were found.

Explanation

The backup or archive operation completed, but no files were processed. Possible reasons for this include:

The directory that was backed up or archived contains no files The files are excluded from backup or archive

System action

None

User response

Check the path you entered.

ANS1017E Session rejected: TCP/IP connection failure.

Explanation

An attempt to connect to the server using TCP/IP communications failed. This can be a result of incorrect TCP/IP option settings in your client options file. This error can also occur if the LAN connection went down or if your system administrator canceled a backup operation.

System action

Session rejected. Processing stopped.

User response

Retry the operation, or wait until the server comes back up and retry the operation. If the problem continues, see your system administrator for further help.

ANS1018E Port *port number* is already in use

Explanation

The port specified by the TCPCLIENTPORT option is in use by a different process.

System action

Processing stopped.

User response

Contact the server administrator to set up a different port for server-initiated connections. Update the TCPCLIENTPORT with this new port number.

ANS1019E The volume could not be opened.

Explanation

An error occurred when IBM Storage Protect tried to open the volume for a backup or restore operation.

System action

The requested operation does not run.

User response

Examine the client error log for additional messages related to this error. Verify that the volume is available, and is not locked by another process. Try the operation again. If the problem persists, contact IBM technical support for further assistance.

ANS1020E System object backup failed.

Explanation

An error occurred while backing up Windows system object files. The backup did not complete.

System action

Processing stopped.

User response

Ask your system administrator to check the error log. Restart the Windows service associated with the system object indicated in the error log, and retry the backup operation

ANS1021E	System object restore failed.
----------	-------------------------------

Explanation

An error occurred while restoring Windows system object files. The restore did not complete.

System action

Processing stopped.

User response

Ask your system administrator to check the error log. Restart the machine, and then restore the system object indicated in the error log again.

ANS1022E Cancel failed for node: node-name filesystem: fs-name operation: optype error: error

Explanation

The request to cancel a remote operation has failed. The node, file space, operation and reason for the failure are shown.

System action

Operation not cancelled.

User response

Contact your system administrator for more information.

ANS1023E

Session rejected: Node type mismatch

Explanation

Your node name is associated with a different type of operating system and cannot be used on this system.

System action

Current operation has been cancelled.

User response

If you need a new node name, see your system administrator to assign a new one to you. Generally, you have a unique node name for each machine and operating system pair that requires access to the server.

ANS1024E	Failed to update backup attributes on server for ' <i>backup_type</i> ' backup
	for 'file_space_namepath_namefile_na me', object id 'object_id:object_id' return code 'return code'.

Explanation

Failed to update attributes for the named backup object on the server. The server may not reflect correct state of the backup.

System action

Processing continues.

User response

Check preceding error messages in error log for more information. Retry the operation. If problem continues, contact your IBM Storage Protect administrator.

ANS1025E Session rejected: Authentication failure

Explanation

Authentication failure. You entered an incorrect user id or password.

System action

Current operation has been cancelled.

User response

Enter your correct user id and password. If you cannot remember the correct user id or password, see your system administrator to have new credentials assigned for your node name.

ANS1026E The session is rejected: There was a communications protocol error.

Explanation

An unexpected network message was received by the client. This could be caused by network problems or a programming error.

System action

The current operation has been cancelled.

User response

Verify that your communication path is functioning properly and try the operation again. If the problem persists, contact your IBM Storage Protect administrator for further assistance.

ANS1028S An internal occurred.

An internal program error

Explanation

An unexpected condition was encountered and the operation can not continue. This might be a programming error.

System action

processing stops.

User response

Try the operation again. If the problem persists, contact your IBM Storage Protect administrator or IBM technical support for further assistance.

ANS1029E Communication with the IBM Storage Protect server is lost.

Explanation

This message is issued after the session with the IBM Storage Protect server is unexpectedly lost. The client error log might contain additional information regarding this problem.

System action

processing stops.

User response

• Restart the IBM Storage Protect client and retry the operation.

- If the problem persists, review the client error log for other messages that might be related to this problem.
- Verify that network connectivity exists between the IBM Storage Protect client machine and the IBM Storage Protect server machine.
- Contact your IBM Storage Protect administrator for further assistance. The IBM Storage Protect administrator can review the IBM Storage Protect server activity log for additional information about the problem.

ANS1030E The operating system refused a request for memory allocation.

Explanation

Access to memory is required in order to store information as processing proceeds. In this case, more memory was requested than the operating system would allocate. Possible reasons include:

The system is low on memory.

The process in which the program runs has exceeded the maximum memory that it is allowed to allocate.

Some other error condition occurred that caused the program to think it is out of memory.

System action

Requested operation cannot be completed.

User response

Close all unneeded applications and try the operation again. If the operation still fails, try dividing the task into several smaller units. For example, if a file specification contains several high level directories, run the IBM Storage Protect task serially for each directory. If the IBM Storage Protect task is an incremental backup, use the option "memoryefficientbackup=yes".

For UNIX systems that support resource limits, check to see b if the memory resource limit is too low by entering the following command: ulimit -a

Based on the resulting data, you can ask the UNIX system root user to increase resource limits so that it will override the current default. The UNIX system root user has the authority to increase resource limits.

ANS1031E The attempt to establish a TCP/IP connection timed out before the connection was made.

The Object of the connection attempt failed to respond within the the allotted wait time. In the case of the B/A client, this message is preceded in dsmerror.log by message ANS5216E that gives details of the connection that failed. The condition may be temporary.

System action

processing stops.

User response

- Restart the IBM Storage Protect client and retry the operation.
- Check the client options file and verify that TCPSERVERADDRESS and TCPPORT specify the correct TCP/IP address and port number for your IBM Storage Protect server.
- Verify that network connectivity exists between the IBM Storage Protect client machine and the IBM Storage Protect server machine.
- If the problem persists, see your IBM Storage Protect administrator for further assistance.
- ANS1032E An attempt to establish a TCP/IP connection was rejected by the host

Explanation

An attempt to establish a TCP/IP connection was rejected by the server.

System action

Processing stopped.

User response

The server was not fully initialized, is not currently running, was not enabled for TCP/IP communications, or an incorrect TCP/IP port number was specified. If the problem continues, see your system administrator.

ANS1033E An invalid TCP/IP address was specified.

Explanation

The TCP/IP address specified by the IBM Storage Protect client's TCPSERVERADDRESS setting could not be found on the network. Common reasons for this error include:

- The TCPSERVERADDRESS client option specifies the wrong TCP/IP address for the IBM Storage Protect server".
- The machine that hosts the IBM Storage Protect server is not on the network.
- A network problem is preventing the IBM Storage Protect client from reaching the machine that hosts the IBM Storage Protect server.

System action

processing stops.

User response

Verify that the TCPSERVERADDRESS and TCPPORT settings have the correct values for your IBM Storage Protect server. Use your operating system's "ping" (or similar) utility to ensure that your machine can locate the machine that hosts the IBM Storage Protect server across the network. Try the operating again. If the problem persists, ask your IBM Storage Protect administrator for further assistance.

```
ANS1034E The specified TCP/IP host name is
unreachable
```

Explanation

The TCP/IP host name specified in the TCPSERVERADDRESS statement cannot be reached.

System action

Processing stopped.

User response

Check your options file for the correct TCPSERVERADDRESS statement. See your administrator for the correct name of the server.

```
ANS1035S Options file 'file-name' could not be found, or it cannot be read.
```

Explanation

Common reasons for this error include:

- The default options file does not exist.
- You specified the -OPTFILE option when starting the IBM Storage Protect client, but the options file you provided does not exist.
- The DSM_CONFIG (or DSMI_CONFIG if you are using the IBM Storage Protect API) environment variable specifies an options file that does not exist.

- You specified the -OPTFILE option when starting the IBM Storage Protect client, but the options file that you provided is not in the standard file encoding of the system. For example, on Windows the expected file encoding is ANSI.
- You specified the -OPTFILE option when starting the IBM Storage Protect client, but the options file that you provided does not have appropriate read permissions for the user that is running the operation.

System action

IBM Storage Protect client processing stops.

User response

Make sure that the options file you want to use exists, it has the read rights set for the user that is running the operation, and it is in the standard file encoding of the system. For example, on Windows the expected file encoding is ANSI. Review the configuration information in the IBM Storage Protect client manual specific to your operating system. If the problem persists, ask your IBM Storage Protect administrator for further assistance.

ANS1036S The option 'option' or the value supplied for it is not valid. It was found in options file 'file-name' at line number: number The complete entry: 'entry'

Explanation

The specified option or option value is not valid. For options that include a date or time specification, the format of the date or time might not match the formats specified by the **DATEFORMAT** or **TIMEFORMAT** options.

System action

Processing stops.

User response

Correct the option name or value. For options that specify dates or times, ensure that the specified date or time matches the **DATEFORMAT** and **TIMEFORMAT** settings. If **-DATEFORMAT** or **-TIMEFORMAT** are specified on the command line, they must precede the option that specifies the date or time. For example, use -DATEFORMAT=3 -FROMDATE=yyyy-mm-dd, instead of -FROMDATE=yyyy-mm-dd -DATEFORMAT=3.

ANS1037S Invalid keyword specified

Explanation

An incorrect keyword was found in the options file.

System action

Processing stopped.

User response

Correct the options file with valid entries.

ANS1038S	Invalid option	specified.

Explanation

An incorrect option was specified to IBM Storage Protect.

System action

Processing stopped.

User response

Correct the options used for running IBM Storage Protect.

```
ANS1039S The include or exclude pattern cannot be parsed.
```

Explanation

The pattern is formatted incorrectly or is too complex to be interpreted.

System action

Processing stopped.

User response

Verify that the include or exclude pattern is specified correctly. If the pattern is correct, then contact IBM technical support for further assistance.

```
ANS1040S Include/Exclude pattern is
missing a closing bracket
```

Explanation

The include or exclude pattern is incorrectly constructed. The closing bracket is missing.

System action

Processing stopped.

Correct the syntax for the pattern.

ANS1041S	Include/Exclude pattern must
	start with a directory delimiter

Explanation

The include or exclude pattern must start with a directory delimiter.

System action

Processing stopped.

User response

Correct the syntax for the pattern.

ANS1042S A beginning or ending directory delimiter is missing from the Include/Exclude pattern.

Explanation

- 1. The include/exclude pattern has a '...' without a beginning or ending directory delimiter.
- 2. For Windows, the drive seperator is not immediately followed by a directory delimiter.

System action

Processing stopped.

User response

Correct the syntax for the pattern.

ANS1043S Quotes are not matched

Explanation

The quotes specified in the pattern are not the same and do not make a set.

System action

Processing stopped.

User response

Correct the pattern by using matching quotes in the syntax.

ANS1044W Image backup of disk 'optionname' with disk sector size 'blocksize' is not supported. Image backup supports only disks with 512 bytes sector.

Explanation

The image backup operation supports disks with sector size 512 bytes. Other sector sizes are not supported.

System action

Use image backup only for disks with 512 bytes sector.

User response

None.

ANS1047E	The destination file system is
	unavailable. The following object
	was skipped:
	File space:' <i>filespace-name</i> '
	Pathname:' <i>path-name</i> '
	Filename:' <i>file-name</i> '

Explanation

The client is trying to restore or retrieve the specified object to a destination that is not valid, does not exist, or cannot be reached.

System action

The object is not restored or retrieved. Processing continues with the next object.

User response

Try the command again using a different destination.

ANS1048E Device 'volname' is not local

Explanation

The selected path is not a local device and therefore is not a valid object for image operations.

System action

The requested logical volume operation is not performed.

User response

Choose another object.

 ANS1049E
 'filenαme' is not a valid destination

 file for image restore

Explanation

The filename you specified is not a valid name for a file or it is a directory.

System action

Restore processing stopped.

User response

Specify a correct filename for image restore.

ANS1050E Volume '*volume-name*' could not be locked for the VSS Instant Restore.

Explanation

The volume cannot be locked because another application is accessing the file systems on the volume.

System action

Processing stops.

User response

Stop or suspend the applications that have handles open on the volume. For a file system restore, close applications that are accessing the file systems that are used for the VSS Instant Restore.

If you cannot close the applications that are accessing the file system, unmount the file system. After the unmount process is complete, mount the file system and perform the VSS Instant Restore.

For more information, see the error log file DSMERROR.LOG.

ANS1051I Invalid user id or password

Explanation

You entered an invalid user id or password.

System action

IBM Storage Protect cannot connect to the server without the correct credentials.

User response

Contact your system administrator for the correct credentials.

ANS1052E Direct connection to the Storage Agent is not allowed.

Explanation

You cannot connect directly to the Storage Agent.

System action

Processing stopped.

User response

To perform Lanfree operations using the Storage Agent, specify the ENABLELANFREE option in your options file, and restart the process.

ANS1053I Existing file space file_space_name has been renamed to file_space_name

Explanation

If the file space is for Windows system state, this message is issued when the IBM Storage Protect backup-archive client detects multiple system state file spaces where the names differ only in case. The existence of multiple system state file spaces can occur if, at some earlier time, your IBM Storage Protect administrator renamed the system state file space to the same name but with a different case or the computer's name was changed from all upper case characters to lower case or mixed case characters. If the file space name represents a drive volume label, then this file space was created by an older IBM Storage Protect backup-archive client.

System action

If the file space is for Windows system state, IBM Storage Protect will back up system state to the file space containing the most recent backup. The older file space is renamed as specified in this message. Subsequent system state backups will continue to back up system state to the same (most recently used) file space.

If the file space name represents a drive volume label, it will be renamed to the corresponding UNC name and continues to back up the drive to this renamed file space.

User response

No further action is necessary. However, if the file space is for Windows system state, then at some future time when you have determined you no longer need the older renamed system state file space, you can ask your IBM Storage Protect administrator to delete the older file space from IBM Storage Protect storage.

ANS1054E Existing filespace filespace-name cannot be renamed to new filespace filespace-name. IBM Storage Protect return code = retcode.

The client was unable to migrate a file space name from the volume label naming convention to the UNC naming convention.

System action

Processing stopped.

User response

Check the client error log and the IBM Storage Protect server activity log for any other messages that might help identify the problem. If the problem cannot be resolved, contact IBM technical support for additional assistance.

ANS1055I	Trying to rename existing filespace
	filespace-name to new filespace
	filespace-name,
	but drive letters do not match,
	old=drive-letter, new=drive-letter.
	Ignore the old filespace and
	backup to the new filespace.

Explanation

Trying to rename the existing filespace name using the volume label to the UNC format naming convention but the drive letters do not match. Leave the existing filespace alone and create a new filespace.

System action

Processing continues.

User response

None.

ANS1056EShare/network path share cannot
be resolved. Path does not exist.

Explanation

For backup: Trying to backup share/network, which either does not exist or does not have the correct privilege to access the share. For restore : Trying to restore to a share/network path that cannot be resolved. The directory path does not exist.

System action

Processing stopped.

User response

Retry the command and specify a destination, or restore the directory tree first before trying to restore the share point.

ANS1057I File space *file_space_name* cannot be renamed to new file space *file_space_name*, because the new file space already exists.

Explanation

The client was unable to migrate a file space name from the volume label naming convention to the UNC naming convention because the new file space already exists on the IBM Storage Protect server.

System action

The operation proceeds using the new file space. The old file space is ignored.

User response

No action is necessary, but if the data in the old file space is no longer needed, it can be deleted from the IBM Storage Protect server.

ANS1058E	The restore destination cannot be
	reached.

Explanation

Either the destination file system is invalid or it cannot be reached.

System action

Processing stopped.

User response

Try the command again using a different destination.

ANS1059E Two inactive objects with the same image name were selected. Process terminates

Explanation

You selected more than one inactive version of the same image object (logical volume). The system has no way to decide which you want to restore.

System action

The requested logical volume restore is not performed.

Retry the operation, selecting an active version or only one inactive version of the volume you wish to restore.

ANS1060E The specified path is not a mounted filesystem

Explanation

You entered a file system name that does not correspond to a mounted file system for this system. It is possible the file system name is misspelled, or simply that the file system is not currently mounted.

System action

The requested logical volume operation is not performed.

User response

Retry the operation, using name of a mounted file system.

ANS1061E The specified device corresponds to a mounted file system; you must specify the file system by name.

Explanation

You entered a logical device name that is mapped to a mounted file system. This volume must only be referenced by its file system name.

System action

The requested logical volume operation is not performed.

User response

Try the operation again, using the file system name instead of the device name.

```
ANS1062E Only a single image may be selected when a destination is entered.
```

Explanation

You selected more than one image object (logical volume) to be restored. You also specified a destination. The system cannot place more than one image into a single destination volume. When more than one object is selected, each must be restored to its original location.

System action

The requested logical volume restore is not performed.

User response

Retry the operation, selecting one object to be restored to the given destination, or retry the operation without entering the destination.

```
ANS1063E The specified path is not a valid
file system or logical volume
name.
```

Explanation

None.

System action

The logical volume operation is not performed.

User response

Try the operation again using a valid path.

ANS1064E An unexpected error occurred while processing the image operation.

Explanation

None.

System action

The requested operation does not run.

User response

Examine the client error log for any additional messages that may have been issued before or after this message. Correct any problems, if possible. If the cause of this message can not be determined or resolved, contact IBM technical support for further assistance.

ANS1065E Library version of the image utility does not match that of the IBM Storage Protect API

Explanation

The current system has a mix of installed components.

System action

The requested logical volume operation is not performed.

Re-install all IBM Storage Protect components

ANS1066E The restore operation completed successfully, but the file system could not be remounted.

Explanation

None.

System action

The file system is left unmounted.

User response

Use the mount command to mount the file system. On AIX, run fsck if requested by the operating system.

ANS1067E A call to a system function returned an unexpected error.

Explanation

If you are performing a JFS2 snapshot based operation, it is possible that the snapshot was not large enough to contain all the changes made to the filesystem after the snapshot was created. This could cause the snapshot to become invalid thereby preventing IBM Storage Protect client from reading the snapshot.

System action

The requested operation does not run.

User response

Examine the client error log for additional messages related to this error. Try the operation again. If the problem persists, contact IBM technical support for further assistance.

If you are performing a JFS2 snapshot based operation, please use the default snapshotcachesize of 100% and ensure that the volume group has sufficient disk space to allocate snapshots at least as large as the file system and retry the operation.

ANS1068E The device is not local.

Explanation

The selected path is not a valid object for image operations. The selected path is either a remote device or a partition that resides on a multipath device.

System action

The requested logical volume operation is not performed.

User response

Choose another object.

ANS1069E An error occurred while reading data from the device

Explanation

An error occurred while reading data from the device. Windows Only: This could be due to bad sectors on the drive.

System action

The requested logical volume operation is not performed.

User response

Retry the operation, then check the error log for more information. Windows Only: Please run chkdsk /r and retry the operation. If the problem persists, a possible workaround is to back up the entire drive using a regular (non-image) backup. Please ensure that all your data is backed up. Then format the drive using a full format (without the /q quick format option). Then restore the data and retry the image backup operation.

ANS1070E Write error

Explanation

An error occurred while writing data to the device.

System action

The requested logical volume operation is not performed.

User response

Re-try the operation, check error log for more information.

ANS1071E Invalid domain name entered: 'domain-name'

Explanation

You entered an invalid domain name. Verify whether the domain name is a file system and the file system is mounted. A directory cannot be specified in the domain option, unless it is a virtual mount point.

System action

Processing continues if there are other file systems in the domain option to back up.

User response

Enter a valid drive or file system name (domain).

ANS1072E	Unable to continue operation;
	Drive ' <i>drive-nαme</i> ' has no volume
	label.

Explanation

The specified *drive-name* in the domain list does not have a volume label.

System action

Processing stopped.

User response

Use the system format utility to place a unique volume label on all drives on which you intend to run IBM Storage Protect.

ANS1073E The file space for domain '*domain*name' could not be found on the IBM Storage Protect server.

Explanation

The specified file space was expected to be found on the server, but it no longer exists. It is possible that a command was issued to delete the file space from the server while the current operation was in progress.

System action

IBM Storage Protect processing stops.

User response

Try the operation again. If the problem recurs, check the error log for any other messages that might indicate a reason for the failure. Try to correct any indicated problems, then try the operation again. If the problem persists, contact IBM technical support for further assistance.

ANS1074W The operation was stopped by the user.

Explanation

The operation was stopped at the request of the user. This usually occurs when the 'Q' key is pressed two times.

System action

Processing stopped.

User response

None.

ANS1075E file name(line number)The operating system refused a IBM Storage Protect request for memory allocation.

Explanation

IBM Storage Protect requires access to memory in order to store information as processing proceeds. In this case, more memory was requested than the operating system would allocate. Possible reasons include:

The system is low on memory.

The process in which the program runs has exceeded the maximum allocated memory. Some other error condition occurred. No memory is available.

System action

IBM Storage Protect cannot complete the requested operation.

User response

Close all unneeded applications and try the operation again. If the operation still fails, try dividing the task into several smaller units. For example, if a file specification contains several high-level directories, run the IBM Storage Protect task serially for each directory. If the IBM Storage Protect task is an incremental backup, use the option "memoryefficientbackup=yes".

For UNIX systems that support resource limits, you can check if the memory resource limit is too low by entering the following command: ulimit -a

Based on the resulting data, you can ask the UNIX system root user to increase the resource limit above the current default limit. The UNIX system root user has the authority to increase resource limits.

ANS1076E The specified directory path 'pathname' could not be found.

An invalid or unreachable directory path was specified.

System action

Processing stopped.

User response

Try the operation again using a valid directory path.

ANS1078S Unknown system error *error-code* occurred.

Explanation

An unknown error *error-code* occurred within the client program.

System action

The client stops.

User response

Check the error log for any other messages that might indicate a reason for the failure. Try to correct any indicated problems, then try the operation again. If the problem persists, contact IBM technical support for further assistance.

ANS1079E No file specification entered

Explanation

You did not enter a file specification as prompted.

System action

The process did not continue with the requested operation.

User response

Enter a file specification to continue.

ANS1081E Invalid search file specification 'string' entered.

Explanation

You entered a file specification or search *string* that contains incorrect characters or contains wildcard characters in the drive specification or file system name.

System action

Processing stopped.

User response

Enter a correct file specification as described in the appropriate *Using the Backup-Archive Client* book for the particular operating system.

ANS1082E	Invalid destination file
	specification ' <i>file-name</i> ' entered

Explanation

You entered a destination *file-name* specification that contains incorrect characters or has wildcard characters in the specification.

System action

Processing stopped.

User response

Enter a correct file specification as described in the appropriate *Using the Backup-Archive Client* book for the particular operating system.

```
ANS1083E No files have previously been
archived for 'filespace-name'
```

Explanation

You tried to retrieve files when no files for the specified drive or file system (*filespace-name*) were previously archived.

System action

Processing stopped.

User response

Ensure that the correct drive or file system was specified and that files are archived for you to retrieve.

ANS1084E No files have previously been backed up for '*filespace-name*' or the specified file space is invalid for the current operating system.

Explanation

You cannot restore files. Either the file space or drive is invalid, or no backup copies exist.

System action

Processing stops.

Specify a valid drive or file space. Verify that backup copies exist.

ANS1085E The VMware vStorage API reported an invalid snapshot configuration.

Explanation

A VMware vStorage API error occurred due to an invalid snapshot configuration.

System action

A VMware vStorage API error occurred, and the virtual machine backup failed.

User response

Check the VMware logs for possible causes of the error, and retry the operation.

ANS1086E File not found during Backup, Archive or Migrate processing

Explanation

The file being processed for backup, archive or migrate no longer exists on the client. Another process deleted the file before it could be backed up, archived or migrated by IBM Storage Protect.

System action

File skipped.

User response

None.

ANS1087E Access to the specified file or directory is denied

Explanation

Access to the specified file or directory is denied. You tried to read from or write to a file and you do not have access permission for either the file or the directory.

System action

Processing stopped.

User response

Ensure that you specified the correct file or directory name, correct the permissions, or specify a new location.

ANS1088E	File space ' <i>filespace-name</i> ' does
	not exist

Explanation

The specified file space (domain) is incorrect or does not exist on the machine.

System action

Processing stopped.

User response

Retry the operation specifying an existing domain (drive letter or file system name).

ANS1089E	Destination directory path length
	exceeds system maximum

Explanation

The path name specified plus the path name in the restored file name combine to create a name whose length exceeds the system maximum.

System action

Processing stopped.

User response

Specify a destination path that, when combined, is less than the system maximum.

```
ANS1090E The LVM1 device is no longer supported by this client.
```

Explanation

The selected path refers to a volume device managed by LVM version 1. LVM 1 is no longer supported by this version of client and therefore is not a valid object for image operations.

System action

The requested logical volume operation is not performed.

User response

Use earlier versions of the client that support LVM1 to perform the logical volume operation. Alternatively, you can upgrade to LVM2 and migrate the volume to LVM2. LVM2 is supported by this client for logical volume operations.

ANS1091E

Communications error with server ANS1094E during object query

Explanation

An unexpected communications error occurred during an object query to the server.

System action

Processing stopped.

User response

Verify that communications are active between the client and server machines. Server outages, processor outages, and communication controller outages can cause this error.

ANS1092W No files matching search criteria were found

Explanation

You entered a search pattern or file name that cannot be found in the server database.

System action

Processing stopped.

User response

Ensure that your search pattern is correct, or specify a new search string.

ANS1093E Your IBM Storage Protect server does not support point-in-time processing.

Explanation

The client has requested a point-in-time query or restore operation, but the IBM Storage Protect server to which the client is connected does not support point-in-time operations.

System action

Processing stopped.

User response

Make sure that you are connected to the correct IBM Storage Protect server. If you are connected to the correct server, then try the command again without specifying any point-in-time options. An error occured trying to connect to the restore location on the virtual machine. Verify that the restore location exists on the virtual machine and that your account has access to it.

Explanation

During restore processing, the system creates a share to access the restore location on the virtual machine. In this situation, the system was unable to create a share. This error typically occurs if the restore location does not exist or the user account does not have access to the location.

System action

The system was unable to create a share.

User response

Verify that the restore location exists on the virtual machine and that your account has access to it.

ANS1096S Either the node does not exist on the server or there is no active policy set for the node.

Explanation

This error occurs when you try to access another node's data. Either the node is not registered with the IBM Storage Protect server, or there is no active policy set for the node.

System action

Processing stops.

User response

Verify that the node whose data you are trying to access is registered with the IBM Storage Protect server. If you have more than one IBM Storage Protect server, make sure you are connecting to the correct server, then try the operation again. If the problem persists, contact your IBM Storage Protect administrator for further assistance.

ANS1097E The client help text cannot be read from the help file.

Explanation

The help file was opened successfully and its table of contents are available, but there is a problem reading the text from the help file.

System action

Processing stopped.

User response

If the **DSM_DIR** environment variable is set, verify that it points to the directory containing the current level of IBM Storage Protect program files, then try the operation again. If the problem recurs, re-install the client software. If the problem persists, IBM technical support for further assistance.

ANS1098E Process terminated; Program memory exhausted.

Explanation

The program used all available storage.

System action

Processing stopped.

User response

Free any unnecessary programs (TSRs) that are running, and retry the operation. Reducing the scope of queries and the amount of data returned can also solve the problem.

ANS1099E	File ' <i>filename</i> ' not previously
	archived

Explanation

You tried to give access to a file, which is not stored on the server.

System action

Processing stopped.

User response

Ensure that the correct filename is specified.

 ANS1100E
 File 'filenαme' not previously backed up

Explanation

You tried to give access to a file, which is not stored on the server.

System action

Processing stopped.

User response

Ensure that the correct filename is specified.

ANS1101E User is not authorized to encrypt file-space namedirectory_pathfile_name.

Explanation

The user is not authorized to encrypt the file. Normally, only a IBM Storage Protect authorized user or a root user can use IBM Storage Protect encryption. However, a certain combination of PASSWORDACCESS and ENCRYPTKEY options may allow encryption operations by a non-authorized user.

System action

The file is not backed up or restored.

User response

Log in as a root or IBM Storage Protect authorized user and try the operation again. See IBM Storage Protect Backup-Archive Client Installation and User's Guide for the correct usage of the ENCRYPTKEY option.

```
ANS1102E An excessive number of command
line arguments are passed to the
program.
```

Explanation

This command processing routine received more operands than it can use. The rules are:

- Query can contain only one file specification.
- Restore and Retrieve can contain two file specifications.
- Archive, Incremental, and Selective can contain a maximum of 20 file specifications. To bypass the 20-operand limit, use the -REMOVEOPERANDLIMIT option on the failing archive, incremental, or selective command.

Note: The Client operates much more efficiently if it expands wild cards internally, rather than accepting the expanded list from the shell.

System action

Processing stopped.

User response

Reduce the number of arguments and retry the operation. For UNIX-based systems, ensure that you have surrounded the specification containing pattern

matching characters with quotes. As an alternative, use the **-REMOVEOPERANDLIMIT** option on the failing **archive**, **incremental**, or **selective** command.

ANS1103E Invalid management class entered

Explanation

You entered an invalid management class.

System action

Requested operation is not possible.

User response

Retry the operation using a valid management class.

ANS1104E	The management class for this file does not have a valid archive copy
	group. This file will not be archived.

Explanation

The management class for this file does not have an archive copy group specified. This file will not be archived.

System action

Processing stopped.

User response

Add a valid archive copy group to the management class, and then retry the operation.

ANS1105E The management class for this file does not have a valid backup copy group. This file will not be backed up.

Explanation

The management class for this file does not have a backup copy group specified. This file will not be backed up.

System action

Processing stopped.

User response

Add a valid backup copy group to the management class, and then retry the operation.

ANS1106E ENCRYPTKEY SAVE not configured correctly. Encryption not used.

Explanation

This message is issued for IBM Storage Protect Authorized Users and root users when ENCRYPTKEY SAVE and PASSWORDACCESS PROMPT options are set. Please note that these are the default values. These values do not allow encryption.

System action

The file is not encrypted.

User response

To save encryption keys, you must change configuration values. Add PASSWORDACCESS GENERATE to your system option file.

ANS1107E Invalid option/value: 'option'

Explanation

You specified an incorrect IBM Storage Protect option or option value.

System action

For the command line client: Processing stops.

For the native GUI client: There is a small set of options critical to the initialization of the client. If an error is found in one of these, this message is presented and the client terminates without further processing.

User response

Specify a correct IBM Storage Protect option as defined in the appropriate *Using the Backup-Archive Client* book for the particular operating system.

ANS1108E Invalid option (*option*) for the *function* command.

Explanation

There are two possible reasons for this message:

- The *option* option was specified for a command or subcommand (*function*) that cannot make use of that option.
- The option appears on the initial command line and is not valid there.

System action

Processing stopped.

See the *Backup-Archive Client Installation and User's Guide* for correct use of the named option.

ANS1110E The client help file *file-name* could not be opened.

Explanation

This usually occurs when the help file *file-name* cannot be found.

System action

Processing stopped.

User response

If the **DSM_DIR** environment variable is set, verify that it points to the directory containing the current level of IBM Storage Protect program files, then try the operation again. If the problem recurs, re-install the client software. If the problem persists, IBM technical support for further assistance.

ANS1111E The requested operation is not possible using the management class that was entered.

Explanation

The management class is not valid because the Data Version Exists value is greater than 30. For local backups on a VVOL datastore, this value must be 1 -30.

System action

Processing stopped.

User response

Retry the operation using a valid management class.

ANS1113E The snapshot cache location is not valid.

Explanation

The snapshot cache location must point to a local volume that is formatted with NTFS. The default cache location is on the same volume where the snapshot is being performed. The operation will continue without snapshot support.

System action

The client does not execute the snapshot backup operation.

User response

Specify a different snapshot cache location using the SNAPSHOTCACHELOCATION option.

ANS1114I Waiting for mount of offline media.

Explanation

The server is waiting for the requested media to become available before the operation can continue.

System action

Waiting for requested data.

User response

None.

```
ANS1115W File 'file-namefile-namefile-name'
excluded by Include/Exclude list
```

Explanation

You can not back up, archive, or migrate files that are excluded.

System action

The file can not be processed.

User response

If the file is intentionally excluded, then this message can be ignored. Otherwise modify the include/exclude list, restart the client, and try the operation again. Contact your IBM Storage Protect administrator for further assistance.

```
ANS1116E The process is running in a non-
interactive mode, but requires
user input.
```

Explanation

This process requires keyboard input, but noninteractive processes are unable to read input from keyboard.

System action

processing stops.

Perform the following actions to resolve this error:

- Run the product in interactive mode.
- Ensure your password is set correctly.

ANS1117E The PICK and LATEST options are not valid together

Explanation

During a restore, PICK and LATEST options cannot be used together.

System action

Processing stopped.

User response

Try again using either the PICK **or** the LATEST option.

ANS1118I	Invalid file space number entered.
	Try again.

Explanation

The number that represents a file space was incorrect while you were using the **PICK** option.

System action

The process waits for your specification.

User response

Enter a correct file space number.

ANS1119I Initiating the removal of '*filespace-name*' file space.

Explanation

Indicates that file space deletion has started on the specified *filespace-name*.

System action

None.

User response

None.

ANS1120E

Removal of file space 'filespacename' failed

Explanation

An attempt was made to delete a filespace (either NAS or normal) and it was unsuccessful.

- Your client registration may not be authorized to delete filspaces on the server. Look for message ANS1126E.
- The named filespace does not exist on the server. Look for message ANS1122W.
- Other causes which will be made known in messages following this one

System action

processing stops.

User response

Take action as recommended by other messages that accompanies this one. If so indicated, try to remove the file space again. If the problem continues, your IBM Storage Protect administrator has the authority to delete the file space for you.

```
ANS1121I A request for removal of file
space 'filespace-name' has been
successfully sent to the server.
```

Explanation

IBM Storage Protect has requested deletion of the specified *filespace-name*. The deletion process may not have actually been completed when this message is displayed. To verify successful deletion, consult the server logs.

It is possible for errors to occur on the server during the deletion process, or the file space might contain archive objects in deletion-hold status. In either case, the file space will not be deleted.

System action

None.

User response

None.

ANS1122W	File space ' <i>filespace-name</i> ' does
	not exist on the server. The file
	space might
	have been deleted by another
	client using your client's node
	name or
	an administrator.

The specified *filespace-name* does not exist on the server. Your system administrator deleted the file space or another client using your client's node name might have deleted it.

System action

None.

User response

None.

ANS1123E The vertical screen dimension is too small to display the Help directory. Increase your window height.

Explanation

Execution of the HELP command requires space for both the user prompts and at least one line of the HELP directory.

System action

The help directory is not displayed, and the help command cannot complete.

User response

Increase the size of your display window to allow more rows of text to be displayed.

ANS1125E Unmatched Quotes: 'string'

Explanation

The quotes specified in the pattern are not the same and do not make a set.

System action

Processing stopped.

User response

Correct the pattern using matching quotes in the syntax.

ANS1126E The file space cannot be deleted because this node does not have permission to delete archived or backed up data.

Explanation

You cannot delete the file space data unless your IBM Storage Protect administrator has authorized your node to do so. Authorization permits you to delete backup data, archive data, or both.

System action

Delete processing fails.

User response

Use the DSMC QUERY SESSION command to verify your authorization. Ask your IBM Storage Protect administrator to provide the necessary authorization or to delete the file space for you.

```
ANS1127E Your node does not have
permission to delete archived
files.
```

Explanation

You cannot delete archived files unless your IBM Storage Protect administrator has authorized your node to do so.

System action

IBM Storage Protect does not delete the archived files.

User response

Use the DSMC QUERY SESSION command to verify your authorization. Ask your IBM Storage Protect administrator to provide the necessary authorization.

ANS1128S The management class assigned to directories does not exist.

Explanation

The management class named on the DIRMC option does not exist in your assigned policy set on the server. The error log contains an entry showing the invalid management class name.

System action

processing stops.

User response

Remove the current DIRMC option from the client options file, then run DSMC QUERY MGMTCLASS -DETAIL to view information about available management classes. Make sure the management class you select has a backup copy group. If you have more than one IBM Storage Protect server, make sure you are connecting to the correct server. If you are unable to find a suitable management class, contact your IBM Storage Protect administrator for further assistance.

ANS1129S There is no backup copy group in the management class used for directories.

Explanation

The DIRMC option names a management class that contains no backup copy group.

System action

processing stops.

User response

Remove the current DIRMC option from the client options file, then run DSMC QUERY MGMTCLASS -DETAIL to view information about available management classes. Make sure the management class you select has a backup copy group. If you have more than one IBM Storage Protect server, make sure you are connecting to the correct server. If you are unable to find a suitable management class, contact your IBM Storage Protect administrator for further assistance.

ANS1130E The drive has no label. The operation cannot continue.

Explanation

Backup or archive of removable media requires that the media have a volume label. An attempt was made to back up or archive data on a removable volume that has no label.

System action

The requested operation does not run.

User response

Create a volume label on the removable media, then try the operation again.

ANS1131E A duplicate volume label exists. The operation cannot continue.

Explanation

For removable media, IBM Storage Protect uses the volume label as the file space name. To prevent data from different volumes being stored in the same file

space on the IBM Storage Protect server, backup or archive of removable media volumes having duplicate volume labels is not allowed.

System action

The requested operation does not run.

User response

Change the volume labels on the removable media volumes so that there are no duplicate labels. Then restart IBM Storage Protect and try the operation again.

ANS1132E 'Access rule' Access Rule already defined for node '*node*'. Old rule must be deleted before new one can be defined.

Explanation

You are trying to define authorization for the specified node, which already has authorization defined.

System action

IBM Storage Protect did not redefine authorization for the specified node.

User response

Update the authorization, or delete the old rule and define a new one, or use the current authorization.

ANS1133W An expression might contain a wildcard not enclosed in quotes.

Explanation

The command cannot be processed because a UNIX shell expands a wildcard expression, such as an asterisk (*) or a question mark (?), that has no quotes.

If the expression contains no wildcard characters and you wish to place more than the stated limit of operands on the Archive, Selective, or Incremental command, add the -REMOVEOPERANDLIMIT option to the command, and try it again.

System action

Command dependent.

User response

Enclose the wildcard expression in quotes, or add the -REMOVEOPERANDLIMIT option and enter the command again.

ANS1134E

Drive *drive-name* is an invalid drive specification

Explanation

The specified drive name is not valid; the drive probably has not been defined.

System action

Process skips the invalid drive and continues to the next drive.

User response

Check the invalid drive.

ANS1135E Drive *drive-name1* is a virtual drive of *drive-name2*. It cannot be backed up or archived.

Explanation

One drive is a substitute (SUBST) of the other drive. The SUBST drive cannot be backed up or archived.

System action

The SUBST drive is skipped. Processing continues with the next drive.

User response

Do not specify any file specifications for a drive that is a substitute of another drive. Remove any explicit substitute drives from the DOMAIN statement or use the -<drive:> notation to remove a substitute drive if ALL-LOCAL is specified.

ANS1136E Not file owner

Explanation

The file cannot be backed up because the client is not the file owner.

System action

The file is skipped.

User response

None.

ANS1137W Invalid Index '*number*' skipped.

Explanation

An incorrect number was entered for the Index.

System action

Processing stopped.

User response

Correct the Index entry and retry the operation.

ANS1138E The '*command-name*' command must be followed by a subcommand

Explanation

You entered an incomplete command-name.

System action

Processing stopped.

User response

Enter the correct syntax of the command and continue.

ANS1139W 'object-nameobject-nameobjectname' was restored as 'tempname'. A reboot is required to complete the restore.

Explanation

The file being restored was in use by another application, so it could not be immediately replaced. The file will be replaced during the next reboot of the operating system. It is important to note that until the reboot occurs, the system or its applications might be unstable. The degree of instability depends on the criticality of the file to the operating system or applications.

System action

The file was restored with a temporary name, and instructed the operating system to replace the original file with the restored file during the next boot of the operating system.

User response

Reboot the machine as soon as possible after the restore operation ends.

ANS1140E Invalid format for Set Access command.

Explanation

The SET ACCESS command must have at least three operands, the first of which must be either BACKUP

58 IBM Storage Protect: Client Messages and Application Programming Interface Return Codes

or ARCHIVE. A validly formed file specification must follow.

System action

Processing stopped, the command is not executed.

User response

Use the HELP SET ACCESS command for complete details of usage, then enter the SET ACCESS command using the correct syntax.

ANS1141W Unknown command - commandname

Explanation

You entered an incorrect *command-name*.

System action

None.

User response

Enter the correct command.

ANS1143E The DIRSONLY and FILESONLY options are not valid together

Explanation

The DIRSONLY and FILESONLY options cannot be used together.

System action

Processing stopped.

User response

Try again using either the DIRSONLY **or** the FILESONLY option.

ANS1144W Password authentication not active on server

Explanation

None.

System action

Processing stopped.

User response

Because password authentication is turned off on the server, you do not need to update the password.

ANS1145E The maximum macro nesting level has been exceeded. Macros may be nested up to 10 levels.

Explanation

IBM Storage Protect allows macros to invoke other macros, for example, macro 'A' invokes macro 'B' which, in turn, invokes macro 'C'. This is nesting to 3 levels. The limit is 10 levels (the inital macro plus nine levels of calls within macros currently executng). There is no limit to the number of different macro calls that may be made within a macro as long as the calls are not nested.

System action

The macro is ignored and an error is returned.

User response

Reduce the level of macro nesting.

ANS1146E	Macro file ' <i>file spec</i> ' cannot be
	opened.

Explanation

A macro command has been entered that specifies the macro file name shown. However, that file cannot be opened for reading.

System action

The macro is ignored and an error is returned.

User response

Enter the command with the proper macro name.

ANS1147E File is temporarily unavailable.

Explanation

File is temporarily unavailable.

System action

File skipped.

User response

Check and see if file is locked by other process. If not, retry the command.

'Command-name' command successfully completed

Explanation

The specified *command-name* was successfully completed.

System action

Command completed.

User response

Continue with normal operations.

ANS1149E No domain is available for incremental backup. The domain may be empty or all file systems in the domain are excluded.

Explanation

An incremental backup was started, but no domain was selected. Possible reasons for this message include:

- An attempt was made to back up a file system that is excluded with the EXCLUDE.FS option.
- The DOMAIN is empty. That is, a DOMAIN statement excludes one or more file systems, but no DOMAIN statements include any file systems.
- DOMAIN ALL-LOCAL is in effect but the system has no local file systems.

System action

processing stops.

User response

Verify that the DOMAIN statements are properly configured and try the backup again. DOMAIN statements can be in client option files (dsm.opt, dsm.sys), client option sets, schedule definitions, and scripted IBM Storage Protect commands. Corrective actions include:

- Make sure the DOMAIN option settings specify the file systems you want to back up.
- If a file system that should be backed up is excluded by an EXCLUDE.FS statement, remove the EXCLUDE.FS statement.
- If a file system that should not be backed up is listed in a DOMAIN statement, remove the file system from the DOMAIN statement.

• Make sure the DOMAIN is not empty. That is, if any DOMAIN statements exclude file systems from backup, make sure the DOMAIN statements include the file systems that should be backed up.

ANS1150E Unable to restore current user profile because you are running as a local system account.

Explanation

The local system account does not have a profile. Therefore you cannot restore its profile.

System action

Processing stops.

User response

Log on to the user whose profile you want to restore.

ANS1151E	'drive-name1' is not a	cluster disk.

Explanation

The indicated file system is not a cluster disk. Because the **CLUSTERNODE** option is set to YES, the file system cannot be backed up or archived.

System action

Processing stops.

User response

If the **CLUSTERNODE** option is incorrectly set to YES, then change the option to NO and try the operation again. Otherwise see the client manual for further information about configuring the client to run in a cluster environment.

```
ANS1152E The VMware vStorage API
reported a failure to quiesce the
virtual machine.
```

Explanation

A VDDK error occurred while quiescing the virtual machine.

System action

A VMware vStorage API error occurred, and the virtual machine backup failed.

This error can occur if there is a lot of activity on the virtual machine at the time the snapshot is occurring. Try setting the INCLUDE.VMSNAPSHOTATTEMPTS option to resolve this issue. Also, check the VMware logs for possible causes of the error, and try the operation again.

ANS1153E 'drive-name1' is a cluster disk.

Explanation

The indicated file system is a cluster disk. Because the **CLUSTERNODE** option is set to NO, the file system cannot be backed up or archived.

System action

Processing stops.

User response

If the **CLUSTERNODE** option is incorrectly set to NO, then change the option to YES and try the operation again. Otherwise see the client manual for further information about configuring the client to run in a cluster environment.

ANS1154E Object name 'filespace namepathnamefile-name' contains an invalid multibyte sequence for the current locale.

Explanation

An illegal multibyte sequence for the current locale was found in the object name. Either the path or file name has been corrupted or is coded in a language other than that of the current locale.

System action

Object skipped.

User response

If the file name and path are not corrupted, process the file in the locale for which it is valid. In case of snapdiff backup, please contact administrator to check environment and run full incremental backup after the error is fixed.

ANS1155E No domain is available for image backup.

Explanation

An image backup was started, but no domain was specified.

System action

Processing stopped.

User response

Choose a domain and restart the image backup. Set the image domain using the domain.image option in your dsm.opt file, either manually, or by using the GUI preferences editor.

ANS1156E NODENAME cannot be the local machine name when CLUSTERNODE is set to YES

Explanation

When IBM Storage Protect is running as a cluster node, the node name cannot be the local machine name.

System action

Processing stops.

User response

Change the node name either to the cluster name or to any other name, and restart IBM Storage Protect.

ANS1157E The registry cannot be backed up or restored when the client is running as a cluster node.

Explanation

When the **CLUSTERNODE** option is set to YES, the registry cannot be backed up or restored.

System action

The registry is not backed up or restored.

User response

If the **CLUSTERNODE** option is incorrectly set to YES, then change the option to NO and try the operation again. Otherwise see the client manual for further information about configuring the client to run in a cluster environment.

ANS1158E The event logs cannot be backed up or restored when the client is running as a cluster node.

When the **CLUSTERNODE** option is set to YES, the event logs cannot be backed up or restored.

System action

The event logs are not backed up or restored.

User response

If the **CLUSTERNODE** option is incorrectly set to YES, then change the option to NO and try the operation again. Otherwise see the client manual for further information about configuring the client to run in a cluster environment.

ANS1159E The specified file is being used by another process

Explanation

The specified file is being used by another process. You tried to read from or write to a file that is currently being used by another process.

System action

Processing stopped.

User response

Ensure that you specified the correct file or directory name, correct the permissions, or specify a new location.

ANS1162E Filesystem could not be mounted

Explanation

The system call to mount the file system failed.

System action

The file system remains unmounted.

User response

Use the mount command to mount the file system. On AIX, run fsck if requested by the operating system.

ANS1163E Filesystem could not be unmounted.

Explanation

The system call to unmount the file system failed.

System action

The logical volume operation is not performed.

User response

Make sure the device or file system is not being accessed, then retry the operation.

ANS1164E Filesystem is not mounted

Explanation

The named file system is not currently mounted. It must be mounted for IBM Storage Protect to perform an image backup.

System action

The logical volume operation is not performed.

User response

Mount the file system.

ANS1165E Destination is smaller than source

Explanation

The space allocation for the selected destination is smaller than the source.

System action

The restore operation is not performed.

User response

Choose a different, bigger destination or increase the size of the destination file space.

ANS1166E Source and destination are not the same file system type.

Explanation

The source and destination file system types do not match.

System action

The requested logical volume operation is not performed.

User response

Choose a destination that has the same file system type as the source.

ANS1168E ERROR: could not create image object.

Explanation

Creation of the image object failed for one of the following reasons:

- The image command was executed by a non-root user
- The image plugin library was not found.

System action

The requested logical volume function is not performed.

User response

Retry the operation after correcting the cause for failure.

ANS1169W There is no table of contents for image-name.

Explanation

The image item for which a table of contents was requested is either a RAW logical volume or it was backed up without the -TOC option.

System action

No table of contents is displayed.

User response

Select another image object for TOC display.

ANS1170I Invalid selection number entered. Try again.

Explanation

A number not shown in the list of images was selected. It is either less than one or greater than the highest item number displayed.

System action

Client prompts for you to enter a valid selection.

User response

Enter a number from the list or '**Q**' to quit.

ANS1177E Must specify a path for this operation.

Explanation

A path must be specified for this operation to execute successfully.

System action

Processing stops.

User response

Specify a valid path and execute the command again.

ANS1181E There was a communication failure with the journal service.

Explanation

An error occurred using named pipe communication with the journal service.

System action

Processing stops.

User response

Restart the journal service, then try the operation again. If the problem persists, contact IBM technical support for further assistance.

ANS1183E	An unknown error occurred while processing system object 'sys-obj- name':
	MS API function ' <i>func-name</i> ' failed with error <i>error</i> (<i>error</i>)

Explanation

An unknown error occurred while processing a system object. The error information captured indicates the reason for the failure. This information can be used to diagnose the problem.

System action

IBM Storage Protect ended the current operation.

User response

Contact your system administrator for more information.

ANS1184W The *command subcommand* command is not supported on this client.

The *command subcommand* command is not supported for the client running on this operating system on this computer.

System action

The command is not processed.

User response

None.

ANS1185E The help search argument you supplied "string" is either too long or contains unmatched quotes.

Explanation

Valid arguments are the names of things like section numbers, command names, option names and message numbers. All of these search arguments are short and none requires quoting.

System action

The help request is not executed and you are given another chance to enter a valid argument, display the table of contents, or exit help.

User response

Respond to the subsequent prompt as directed.

ANS1186I The named file does not have the content to support the help section. Requests for message help will all result in topic not found. Enter a section number, option name, command name, or a command and subcommand. Otherwise press enter or 't' to display the table of contents or 'q' to exit help:

Explanation

Reinstall the product to correct the help file.

System action

The help command pauses and allows you to make another selection.

User response

During installation a proper help file was created. Your system administrator can assist you with retrieving the original help file to replace the named invalid file.

ANS1187E The named helpfile "*filename*" has invalid content.

Explanation

Reinstall the product to correct the help file.

System action

The help command is terminated.

User response

During installation a proper help file was created. Your system administrator can assist you with retrieving the original help file to replace the named invalid file.

ANS1188E The selected filesystem is managed by HSM, and therefore is not a valid object for image operations

Explanation

Due to the nature of HSM, image backup is not allowed on managed filesystems.

System action

The requested logical volume operation is not performed.

User response

None.

ANS1189E The DIRSONLY and V2ARCHIVE options are not valid together

Explanation

The DIRSONLY and V2ARCHIVE options cannot be used together.

System action

Processing stopped.

User response

Try again using either the DIRSONLY **or** the V2ARCHIVE option.

ANS1190E

Symbolic link '*linkname*' to '*target*' was successfully deleted.

Explanation

Log '*linkname*' cannot be a symbolic link.

System action

The symbolic link '*linkname*' is deleted, the log is recreated, and processing stops.

User response

Check the location of the new file. To specify the location of log files, refer to the user's manual for the 'errorlogname' option, the 'schedlogname' option, and the 'DSM_LOG' environmental variable.

ANS1191E Unable to delete symbolic link '*link*'.

Explanation

Log '*linkname*' cannot be a symbolic link.

System action

Processing stops.

User response

Delete the symbolic link 'linkname'.

ANS1192E Specifying the error log '*link*' as a symbolic link is not allowed.

Explanation

Error log '*linkname*' cannot be a symbolic link.

System action

The symbolic link '*linkname*' is deleted, the error log is recreated, and processing stops.

User response

Check the location of the new error log. To specify the location of the error logs, refer to the user's manual for the 'errorlogname' option and 'DSM_LOG' environmental variable.

ANS1193E Specifying the trace file '*link*' as a symbolic link is not allowed.

Explanation

For reasons of security and system integrity, the trace file '*linkname*' cannot be a symbolic link.

System action

The symbolic link '*linkname*' is deleted, the trace file is recreated, and processing stops.

User response

Use the TRACEFILE option to specify the actual trace file location without the use of symbolic links.

ANS1194E	The VMware vStorage API
	reported another task was in
	progress for the virtual machine.

Explanation

A VMware vStorage API error occurred due to another task in progress for the virtual machine.

System action

A VMware vStorage API error occurred, and the virtual machine backup failed.

User response

Wait for the other task to complete and try the operation again.

ANS1197E A VMware Virtual Disk Kit (VDDK) API read failure occurred while reading data for backup.

Explanation

There was a VMware Virtual Disk Kit (VDDK) API read error while reading data to backup.

System action

A VMware Virtual Disk Kit (VDDK) API read error occurred, and the virtual machine backup failed.

User response

Check the VMware logs for possible causes of the read error, and try the operation again.

ANS1198E The VMware Virtual Disk Kit (VDDK) API reported an out-ofmemory condition while reading data for backup.

A VMware Virtual Disk Kit (VDDK) API read error occurred due to out-of-memory condition while reading data to backup.

System action

A VMware Virtual Disk Kit (VDDK) API read error occurred. The virtual machine backup failed.

User response

Check the VMware logs for possible causes of the read error, and try the operation again.

ANS1199E The PRESNAPSHOTCMD command failed. The image snapshot backup will not be executed.

Explanation

The command specified by the PRESNAPSHOTCMD option must complete successfully in order to execute the image snapshot backup. If the command completed with a return code of 0 (zero), it is considered to have completed successfully. If the command completed with any other return code, it is considered to have failed. If the command failed then the image snapshot backup is not executed.

System action

The client does not execute the image snapshot backup operation.

User response

Identify and repair the problem that caused the command to fail. If a non-zero return code is normal for this command, then consider wrapping the command in a script that always exits with a return code of zero.

```
ANS1200W The POSTSNAPSHOTCMD
command completed with a non-
zero return code.
```

Explanation

If the command specified by the POSTSNAPSHOTCMD option completed with a non-zero return code, then the image snapshot backup operation will continue, but with a warning-level result. Note that the result of the POSTSNAPSHOTCMD command will not supercede a higher result from the image snapshot backup command. For example, if the image snapshot backup command completed with a return code of 12, the image snapshot backup will be considered to have completed with a return code of 12, regardless of the outcome of the POSTSNAPSHOTCMD command.

System action

The image snapshot backup continues, but with a warning return code of at least 8.

User response

Identify and repair the problem that caused the command to fail. If a non-zero return code is normal for this command, then consider wrapping the command in a script that always exits with a return code of zero.

ANS1201E IBM Storage Protect cannot build a directory path because a file exists with the same name as the directory.

Explanation

None

System action

Processing stopped.

User response

Remove or rename the file that has the same name as the directory. Alternatively, you can restore the directory to a different location.

```
ANS1202E TOC backup for the image failed.
Check log files.
```

Explanation

An error occurred during backup of the table of contents. Check the error log for more information.

System action

The requested logical volume operation is not performed.

User response

Check error log.

ANS1203E Table of Contents not available for selected backup set. Please contact server administrator.

Explanation

There is no TOC for selected backup set

System action

Expansion of selected backup set will not be possible. Will only be able to restore the whole backup set.

User response

Please contact server administrator to regenerate TOC for backup set before backup set can be expanded.

ANS1204E This client is not supported by the IBM Storage Protect express server

Explanation

This client is not supported by the IBM Storage Protect express server. This can occur if:

- 1. the client is configured as an IBM Storage Protect express client using the CLIENTVIEW option
- 2. the client is trying to connect to an IBM Storage Protect express server.

System action

Processing stops.

User response

Log in using a supported IBM Storage Protect express client.

ANS1205E This is not a supported IBM Storage Protect express platform

Explanation

This is not a supported IBM Storage Protect express platform.

System action

Processing stops.

User response

Log in using a supported IBM Storage Protect express client.

ANS1206E TOC backup of a raw device is not supported. But the raw device is backed up.

Explanation

TOC backup of a raw device is not supported. But the raw device is backed up.

System action

Raw device is backed up with no TOC object.

User response

NONE.

```
ANS1207E No TOC has been previously backed up for this file system.
```

Explanation

The user is trying to query the TOC of a file system. TOC backup for that file system has not been previously done.

System action

Query stopped.

User response

Backup the file system again with -TOC option.

ANS1209E The option_name option is not supported with the command_name command using the -FILELIST option.

Explanation

The specified option is not supported with the specified command when the -FILELIST option is also specified.

System action

The command is not processed.

User response

>Do not specify the offending option when the -FILELIST option is specified with this command.

```
ANS1212I Invalid Process number entered.
Try again.
```

Explanation

A number not shown in the list of processes was selected. It is either less than one or greater than the highest item number displayed.

System action

Client prompts for a valid selection.

Enter a number from the list or 'Q' to quit.

ANS1213W Snapshot image backup is not possible for device *device-name*. starting static image backup.

Explanation

On Linux platforms, snapshot image backup is only possible for logical volumes created by the Linux logical volume manager (LVM). Since the default image backup type is snapshot, backing up a partition which is not created using LVM automatically leads to a static image backup.

System action

Snapshot image backup will failover to static image backup

User response

To avoid this message, use the imagetype option to specify static or dynamic image backup.

ANS1214E The logical volume group does not have enough free space to contain the volume snapshot.

Explanation

The snapshot is created in the volume group that contains the logical volume being backed up. There is insufficient free space in the volume group to contain the snapshot.

System action

The operation ends.

User response

Decrease the SNAPSHOTCACHESIZE value or make additional space available in the logical volume group. Then try the operation again.

ANS1215E On volumes that are RAW or formatted FAT32 the snapshot cache location cannot be located on the same volume that is being backed up.

Explanation

When the snapshot cache location is located on the same volume that is being backed up the volume must be formatted with NTFS. The default cache location

is on the same volume where the snapshot is being performed.

System action

The client does not execute the image snapshot backup operation.

User response

Specify a different snapshot cache location using the SNAPSHOTCACHELOCATION option.

ANS1216E Not authorized to run IBM Storage Protect. See the administrator for your system.

Explanation

The system options file for the server that you are attempting to connect to contains a user entry, a group entry, or both a user and group entry. Your user ID, or group ID, was not found in any of the entries. You are currently not authorized to run IBM Storage Protect to this server.

System action

IBM Storage Protect initialization fails and the program ends.

User response

See the IBM Storage Protect administrator for your system, and ask to be added to the user or group list for this server.

ANS1217E Server name not found in System Options File

Explanation

The system options file does not contain the SERVERNAME option.

System action

IBM Storage Protect initialization fails and the program ends.

User response

See the IBM Storage Protect administrator for your system, and make sure that the system options file contains the server name.

ANS1218E TCPSERVERADDRESS not defined for this server in the System Options File

The TCPSERVERADDRESS for this server is not defined in the server name stanza in the system options file.

System action

IBM Storage Protect initialization fails and the program ends.

User response

See the IBM Storage Protect administrator for your system, and make sure that the server to which you are trying to connect, has a valid TCPSERVERADDRESS defined in the system options file.

ANS1219E A virtual node name must not equal either a node name or the system host name.

Explanation

A VIRTUALNODENAME option was entered with a name the same as either a NODENAME option or the system host name.

System action

Initialization fails and the program ends.

User response

If the virtual node name entered was the same as the host name, remove the virtual node name option. If it was the same as the node name option, you can remove either one, depending upon the intended usage. Node name is used to assign an alternate name to your system. Virtual node name is used to access another system's server data.

ANS1220E The IBM Storage Protect server is out of resources.

Explanation

A lack of a storage resource or a maximum value condition does not allow any new activity.

System action

Current operation has been cancelled.

User response

Try the operation again at a later time. If the problem continues, contact your IBM Storage Protect administrator to isolate what resource is unavailable. The IBM Storage Protect administrator can check the IBM Storage Protect server activity log for messages that might explain the problem.

ANS1221E Transaction aborted

Explanation

The current transaction between the server and the client stopped. A server, client, or communication failure cannot be recovered.

System action

Current operation has been cancelled.

User response

Retry the operation. If the problem continues, see your system administrator to isolate the problem.

ANS1222E Disk space limit for this process reached

Explanation

The disk space allocated for the client owner is full.

System action

Processing stopped.

User response

Free up disk space and retry the restore or retrieve operation.

ANS1223E File is not compressed; System failure.

Explanation

A file that was flagged as compressed was not compressed, and the system failed.

System action

Processing stopped.

User response

See your system administrator to report this problem. This error is a system failure.

ANS1224E File compressed on a different client machine that has more memory

You are trying to restore a file that was backed up and compressed on another client workstation that had more memory than your client workstation. You cannot restore this file. When the file is restored, it is expanded and your workstation does not have enough memory.

System action

Current operation has been cancelled.

User response

Obtain a machine with more memory and retry the operation.

ANS1225E Insufficient memory for file compression/expansion

Explanation

Not enough memory is available to do data compression or expansion. For a restore or retrieve, the file cannot be recalled from the server until more storage is made available. For a backup or archive, try running without compression if storage cannot be made available.

System action

Processing stopped.

User response

Free up extra storage for the operation to continue, or run the backup or archive process without compression enabled.

ANS1226E Destination file or directory is write locked

Explanation

The file or directory being restored or retrieved from the server cannot be written to because the destination is write locked. Another operation might have the file open and will not allow it to be updated.

System action

File skipped.

User response

Either determine which operation has the file write locked, or restore the file to another name or location.

ANS1227E Processing stopped; Disk full condition

Explanation

No more files can be restored or retrieved because the destination disk is full.

System action

Processing stopped.

User response

Free up disk space, or restore or retrieve the file to another disk.

ANS1228E	Sending of object 'object-
	nameobject-nameobject-name'
	failed.

Explanation

The specified file (*object-name*) cannot be sent to the server. This message is accompanied by at least one other message that has more specific information about why the file could not be processed.

System action

File skipped.

User response

Check previous messages pertaining to this file that indicate the reason for the failure. Where applicable, correct the conditions that prevented the file from being sent to the server. The specific corrective actions will depend on the reason for the failure.

ANS1229E MODE=INCREMENTAL is not valid on *file-space*. Image backup not processed.

Explanation

Because the file space has been the subject of at least one progressive incremental backup, the MODE=INCREMENTAL option (incremental by image date) cannot be used with the backup image command.

System action

File system skipped.

If an image backup of the named file space is desired, retry the command without the MODE=INCREMENTAL option. To prevent this behavior in the future, delete the file space from the server and do only BACKUP IMAGE -mode=selective and BACKUP IMAGE -mode=incremental from that point on.

ANS1230E Stale NFS File Handle

Explanation

An NFS file system becomes stale.

System action

File system skipped.

User response

Check the NFS mounted filesystem.

ANS1231E No file handles available

Explanation

All file handles for your system are currently in use. No more are available.

System action

Processing stopped.

User response

Either free some file handles by ending other processes, or modify your system setup to allow for more files to be open at the same time.

ANS1232E The file exists and cannot be overwritten.

Explanation

The file being restored or retrieved exists and cannot be overwritten due to lack of authority or access permissions.

System action

The file is skipped.

User response

Verify that you have sufficient access permissions to overwrite the file, then try the operation again. If the problem persists, contact your system administrator or IBM Storage Protect administrator for further assistance.

ANS1233E An invalid file handle was passed; system error.

Explanation

An internal system error occurred: A file operation failed because of an invalid file handle.

System action

processing stops.

User response

Try the operation again. If the failure persists, obtain a service trace that captures the problem and contact IBM technical support for additional assistance. Your IBM Storage Protect administrator can help you configure the trace.

ANS1234E Protocol violation

Explanation

A communications protocol error occurred. The communication subsystem is not properly defined or is itself in error.

System action

Processing Ends.

User response

Verify that the communication processes are operating properly, and then retry the operation.

ANS1235E An unknown system error has occurred from which IBM Storage Protect cannot recover.

Explanation

An unknown error occurred. This might be a lowlevel system or communication error from which IBM Storage Protect cannot recover.

System action

Processing stops.

User response

Try the operation again. If the problem persists, review the IBM Storage Protect error log for any related messages. Obtain a service trace that captures the problem and contact IBM technical support for additional assistance. Your IBM Storage Protect administrator can help you configure the trace.

ANS1236E An unexpected error occurred.

Explanation

This is usually caused by a low-level system error or communication error from which IBM Storage Protect cannot recover.

System action

Processing stopped.

User response

Examine the client error log for any additional messages that might be related to this problem. Try the operation again. If the problem persists, contact IBM Storage Protect technical support for further assistance.

ANS1237E A problem has occurred on the IBM Storage Protect server.

Explanation

The client error log and the IBM Storage Protect server activity log might contain additional information about this error.

System action

Processing stops.

User response

Try the operation again. If the problem persists, examine the client error log and IBM Storage Protect server activity log for additional information about this error. If the problem cannot be resolved, then obtain a **SERVICE** trace that captures the problem and contact IBM technical support for additional assistance. Your IBM Storage Protect administrator can help you configure the trace.

ANS1238S A policy management problem has occurred on the IBM Storage Protect server.

Explanation

The client error log and IBM Storage Protect server activity log may contain additional information about this error.

System action

Processing is stops.

User response

Try the operation again. If the problem persists, examine the client error log and IBM Storage Protect server activity log for additional information about this error. If the problem cannot be resolved, then obtain a SERVICE trace that captures the problem and contact IBM technical support for additional assistance. Your IBM Storage Protect administrator can help you configure the trace.

ANS1241E File is in use; Write permission denied.

Explanation

The current file cannot be opened to write to because it is currently being run by another operation.

System action

File skipped.

User response

Stop the operation that is running the file and retry the operation, or restore or retrieve the file to a different name or directory.

ANS1242E	Too many symbolic links were
	detected while resolving name

Explanation

While trying to resolve the file name, too many symbolic links were found.

System action

File skipped.

User response

Ensure that you do not have a looping symbolic link for the file.

ANS1243E The file name is too long and can not be processed by IBM Storage Protect

Explanation

The size limit for file names may vary by operating system. The most common limit is 256 characters. The file name being processed exceeds the limit supported by IBM Storage Protect on this system.

System action

The file is skipped.

User response

Enter HELP FILE SPEC or see the client manual for the operating system on which you are receiving this error. The "File specification syntax" section of the manual explains file name lengths supported by IBM Storage Protect.

ANS1244E File system is locked by system

Explanation

File system cannot be accessed because it is locked by the system.

System action

The operation cannot be completed.

User response

See your system administrator.

ANS1245E The file has an unknown format.

Explanation

The process tried to restore or retrieve a file, but it had an unknown format.

System action

The file is skipped.

User response

The file was either backed up by another application, or the data is invalid. If the file belongs to this system, try the operation again. If the problem persists, contact IBM technical support for further assistance.

ANS1246E A command-line argument exceeded the maximum length (*maximum length*) for a single token.

Explanation

Command-line arguments may not exceed *maximum length* characters.

System action

The command is not processed.

User response

Correct the command and retry the operation.

ANS1247I Waiting for files from the server...

Explanation

Restore request has been sent to the server. The wait time depends on how many files you are restoring.

System action

IBM Storage Protect waits for files to restore from the server.

User response

None.

ANS1248E	An active restore for the same source file specification exists.
	Unable to continue with this request.

Explanation

Currently, there is an active restore for the same source file specification. Another restore of the same source file specification cannot be started.

System action

The requested restore fails.

User response

Start another restore with a different source file specification.

ANS1249W Server cannot restart the last restore request. Do you want to restore without restart or abort the request?

Explanation

The restart restore token has expired. The server cannot restart the restore from where it last ended.

System action

Processing stopped; waiting for user intervention.

User response

Retry the request without restart or abort the request.

ANS1251E File system/drive not ready

The file system/drive was not ready for access.

System action

Processing stopped.

User response

Ensure that the drive is available , and then retry the operation.

ANS1252W The server that you are connected to does not support this function.

Explanation

You attempted to run a backup-archive client operation when connected to the virtual server. Backup-archive client operations are not supported when connected to the virtual server.

System action

The operation fails.

User response

Connect to a valid server before attempting this function.

ANS1253E	File input/output error

Explanation

An error was found while reading from or writing to the file.

System action

File or file system is skipped.

User response

Check your system to ensure that it is operating properly.

ANS1254E File write error

Explanation

An error was found while writing to the file.

System action

File skipped.

User response

Check your system to ensure that it is operating properly.

ANS1255E File exceeds system/user file limits

Explanation

A file being restored or retrieved exceeds system set limits for this user.

System action

File skipped.

User response

Ensure that the system limits are set properly.

ANS1256E	Cannot make file/directory

Explanation

The directory path for files being restored or retrieved cannot be created.

System action

File skipped.

User response

Ensure that you have the proper authorization to create the directory for file being restored or retrieved. Make sure that you have write access.

ANS1257E An error occurred while preparing the system object for restore.

Explanation

This message is typically issued when the client is unable to delete the ADSM.SYS staging directory in preparation for restoring the system object.

System action

The system object is not restored.

User response

Check the error log for any other messages that might indicate a reason for the failure, correct any indicated problems, then try the operation again. If the problem occurs again, manually delete the ADSM.SYS directory, then try the operation again. If the problem cannot be resolved, contact IBM technical support for further assistance.

ANS1258E The image snapshot operation failed.

Explanation

The process was not able to take a snapshot of the specified volume.

System action

Processing stopped.

User response

Check the error log for any other messages that might indicate a reason for the failure. Try to correct any indicated problems, then try the operation again. If the problem persists, contact IBM technical support for further assistance.

ANS1259E The image snapshot operation failed. Diagnostic text: diag_text.

Explanation

An error was encountered during image backup snapshot processing. The diagnostic text can vary, depending on the error.

System action

The operation ends.

User response

Examine the client error log for additional messages that might indicate the reason for the problem. Take any corrective action suggested by the messages, then try the operation again. If the problem persists, contact IBM technical support for further assistance.

ANS1260E File is being recalled or has been recalled.

Explanation

The file is being recalled by another process or has been recalled.

System action

File skipped.

User response

None

ANS1261W

The process will use the default description (Archive Date: current date).

Explanation

The description option on the archive command may not specify a null string.

System action

Processing continues, and the description option is ignored.

User response

None. Specify at least one character in the description

ANS1262E	The password is not updated.
	Either an invalid current password
	was supplied or the new password
	does not fulfill the server
	password requirements.

Explanation

The password is not updated because of one of the following reasons:

- You entered an incorrect current password or
- You entered a new password that does not fulfill the password length requirements. The length requirements are set on the server.

System action

The password is not updated on the server.

User response

Enter another password.

ANS1263E	The active policy set does not contain any backup copy groups.
	The backup operation can not continue.

Explanation

In order to back up files, the policy set must contain at last one backup copy group.

System action

IBM Storage Protect did not backup the file.

The archive description you specified is the empty string.

The IBM Storage Protect administrator needs to update or define at least one management class in your policy set that contains a backup copy group, or else assign you to a different policy domain that contains at least one backup copy group. Contact your IBM Storage Protect administrator for further assistance.

ANS1264E The active policy set does not contain any archive copy group. The archive operation cannot continue.

Explanation

In order to archive files, the policy set must contain at least one archive copy group.

System action

IBM Storage Protect did not archive the file.

User response

The IBM Storage Protect administrator needs to update or define at least one management class in your policy set that contains an archive copy group, or else assign you to a different policy domain that contains at least one archive copy group. Contact your IBM Storage Protect administrator for further assistance.

ANS1265E Encountered bad mount or filesystem, processing stopped.

Explanation

The getmnt system call returned an error indication. Error was encountered trying to determine what the mounted file systems are.

System action

Processing stopped. Cannot recover.

User response

There is a bad file system or mount point on your system. Look at file systems and mounts, and correct any errors. If unsuccessful, see your system administrator for more information.

ANS1266E Encountered bad mount or filesystem, processing stopped.

Explanation

An error was encountered trying to determine what the mounted file systems are.

System action

Processing stopped. Cannot recover.

User response

Please, see your system administrator for more information.

ANS1267E The management class for file *file-name* does not allow migration. This file will not be migrated.

Explanation

The management class for this file does not allow migration

System action

File is skipped.

User response

Either have the IBM Storage Protect administrator change the Space Management Technique within the management class to a value other than NONE or change the include/exclude list to specify a management class with the appropriate Space Management Technique value.

ANS1268E This file has been migrated.

Explanation

The error can result from migrating a file with hard links. After a file with hard links is migrated, attempts to migrate the alias files yield an error.

System action

The file is skipped.

User response

If this error is not a result of a hard linked file migration, then this error might be due to the previous cancelled migration or recall operation. In this case, restart the dsmrecalld daemon and try the operation again.

ANS1269I File is implicitly excluded.

You tried to back up or migrate a file that is implicitly excluded.

System action

IBM Storage Protect will not back up or migrate an implicitly excluded file.

User response

None.

ANS1270E Running this command requires a valid NetApp Snapshot Differential c-mode license file.

Explanation

A NetApp Snapshot Differential c-mode license file either does not exist or is not valid.

System action

Processing stops.

User response

Contact IBM support.

ANS1271E The compressed file is corrupted and cannot be expanded correctly.

Explanation

The compressed file cannot be expanded correctly due to one of the following reasons:

There is a problem on the tape.

There is a communications problem.

The compressed file was corrupted on the IBM Storage Protect Server.

System action

File skipped.

User response

1) The compressed file is corrupted because there is a problem on the tape. To know if this is the problem, please issue the following command on the IBM Storage Protect Server: audit volume <volume_name> fix=no If there is any problem reported, you could move the data from that volume to a new one (see command MOVE DATA) and try again the restore. 2) There are communications problems between the IBM Storage Protect Server and the IBM Storage Protect Client and the results is that the file is corrupted during the transmission. If you use a gigabit Ethernet adapter on the Server please upgrade the card driver (AIX platform) or add provided by SUN suggested changes to some system network options which have resolved this problem (SUN platform). 3) Please verify with your network support if during the restore there are no any problems between the IBM Storage Protect Client/ Server that is originating the file corruption.

ANS1272W Adaptive subfile backup has been configured on the client but the server doesn't allow this type of backup. Adaptive subfile backup will not be used for this operation.

Explanation

Adaptive subfile backup forced off by the server.

System action

Processing continues.

User response

Set up the server to allow clients to back up subfiles.

ANS1273I	Microsoft Windows hotfix 'hotfix-
	number' is not installed.

Explanation

This message is issued On Windows 7, Windows Server 2008 R2, Windows Vista, and Windows Server 2008. This hotfix is known to release new API enhancements for Windows to help correctly and securely load external libraries. Visit the Microsoft support page http://support.microsoft.com for more information about the hotfix.

System action

Processing continues.

User response

On Windows 7, Windows Server 2008 R2, Windows Vista, and Windows Server 2008 you must apply the package KB2533623 prior to performing the Snapshot dirrerential backup. If backup-archive client operations that use OpenSSL do not complete successfully due to OpenSSL related errors, install the hotfix, then try the operation again.

ANS1274E Error Loading WINSOCK.DLL

Error loading the Windows socket support file into memory. This error only applies when using TCP/IP communications.

System action

Connection to server fails.

User response

Because this error is caused by insufficient memory, shut down running applications and retry. If the problem persists, see your system administrator.

ANS1275E Error Loading Function(s) from WINSOCK.DLL

Explanation

Error loading one or more functions from the Windows socket support file.

System action

Connection to server fails.

User response

Since this might possibly be caused by insufficient memory, shut down running applications and retry. If the problem persists, see your system administrator.

ANS1276E Virtual Machine backup corruption detected. The filespace on the IBM Storage Protect server must be deleted.

Explanation

Due to APAR IT22660, the backup on the IBM Storage Protect server is corrupt.

System action

The backup of the virtual machine is skipped.

User response

Request the IBM Storage Protect administrator delete or rename the virtual machine on the IBM Storage Protect server.

ANS1277E The VMware vStorage API reported that a file was not found for the virtual machine.

Explanation

A VMware vStorage API error occurred due to a file not found on the virtual machine.

System action

A VMware vStorage API error occurred, and the virtual machine backup failed.

User response

Check the VMware logs for possible causes of the error, and try the operation again.

ANS1278W Virtual mount point '*filespacename*' is a file system. It will be backed up as a file system.

Explanation

A virtual mount point that is a file system is invalid and should be deleted.

System action

The virtual mount point is ignored.

User response

Delete the virtual mount point.

ANS1279W	Virtual mount point ' <i>filespace-</i> name' cannot be used in a file
	system handled by automounter and is ignored.

Explanation

Virtual mount points cannot be used in a file system handled by automounter. If virtual mount points reside in a file system that is processed from an automounter, the backed up files underneath the virtual mount points will be expired when the file system is unmounted.

System action

The virtual mount point is ignored.

User response

Delete the virtual mount point.

ANS1286E	-nasnodename option required for
	this operation.

User issued a NAS related command and NASNodename option is missing.

System action

Operation aborted.

User response

Use -nasnodename option with the command or place nasnodename option in the option file.

ANS1287E Volume could not be locked.

Explanation

The system call to lock the volume failed.

System action

Processing stopped.

User response

Please verify that no other application is accessing the volume. If this volume is being accessed by applications that can not be shutdown during backup then perform an online image backup (snapshot) instead. During restore of an image IBM Storage Protect must have exclusive use of the volume.

ANS1288E The (-TYPE) option is required with the SET EVENT command.

Explanation

There is no default value for the -TYPE option. It must be explicitly entered with the command.

System action

The current command ends.

User response

Enter the SET EVENT command again with the TYPE option and a value of HOLD, RELEASE, or ACTIVATERETENTION.

ANS1289W Bad areas on 'volume' between sectors hi:lo and hi:lo

Explanation

Some bad sectors within the specified range were detected on the volume during image operation.

System action

Processing continues.

User response

Make sure the volume data is not corrupt by using system tools like chkdsk (Windows) or fsck (UNIX).

ANS1299E Unable to generate an encryption key for storing password

Explanation

You tried to start an operation that led to storing password on the IBM Storage Protect client side but the client was unable to generate an encryption key very likely due to a configured FIPS-enabled operating system environment.

System action

Processing stops.

User response

The IBM Storage Protect client doesn't support the Federal Information Processing Standard (FIPS) enabled operating system environmnet for locally stored passwords. See your system administrator for assistance in reconfiguring the FIPS-enabled operating system environment. For more details on FIPS support, see the following techdoc: http://www-01.ibm.com/support/ docview.wss?uid=swg22007756

```
ANS1300E File 'file_name' cannot be
reconstructed because a
necessary component was not
restored.
```

Explanation

The subfile backup technique was used to back up this file. During the restore, a portion of the file was not be obtained from the server.

System action

The file indicated in the message is not restored. Restore for all other files continues.

User response

Try to restore the file again by selecting the file for restore from the user interface. You can also check the client error log and the server activity log for any messages related to the file indicated in the message.

ANS1301E

This operation cannot continue due to an error on the IBM Storage Protect server. See your IBM Storage Protect server administrator for assistance.

Explanation

The IBM Storage Protect server encountered an error condition that prevents the IBM Storage Protect client operation from continuing. Your IBM Storage Protect server administrator can review the IBM Storage Protect server activity log for more details about the error.

System action

Processing stopped.

User response

Contact your IBM Storage Protect server administrator for assistance. The administrator can review the IBM Storage Protect server activity log for further information about the conditions that lead to this error.

ANS1302E No objects on server match query

Explanation

No objects on the server match the query operation being performed. If this object is part of a backupset generated on a node, and the node name is changed on the server, any backup set objects that were generated prior to the name change will not match the new node name.

System action

Processing stopped.

User response

Ensure the names are properly entered. If the object is part of a backupset generated prior to a node name change, ensure that the node name is the same as the node for which the backup set was generated.

ANS1303E Client ended transaction

Explanation

The client system ended the operation with the server and ended the current transaction.

System action

Processing stopped.

User response

Restart the session.

ANS1304W An active backup version could not be found.

Explanation

An attempt was made to expire an object, but the IBM Storage Protect server was unable to find an active backup version of the object. This message is preceded by message ANS1228E which specifies the object name.

For instance, this message could be issued if two separate client processes are backing up the same file system at the same time. If one of the processes expires a file, then the IBM Storage Protect server will make that file inactive. If the second process subsequently attempts to expire that same file, the IBM Storage Protect server will not find an active version of the file, so the second process will issue this message for that file.

System action

The object is not expired. Processing continues with the next object.

User response

- Review the console output, schedule log, or error log and locate the ANS1228E message that immediately precedes this message. ANS1228E will identify the object that could not be expired.
- Examine the conditions under which the problem occurred and assess whether those conditions explain the occurrence of this message. For example, this message could appear if multiple instances of the client were attempting to back up the file system concurrently.
- If the reason this message occurred can not be determined and the message occurs when the operation is tried again, then contact IBM support for further assistance. Also try searching for this message number on http://www.ibm.com for possible solutions.

```
ANS1305E The IBM Storage Protect server
has no data for the object.
```

Explanation

IBM Storage Protect tried to do a restore or retrieve on an object that has no data associated with it. If a corrective action is possible, it is with the IBM Storage Protect server.

System action

IBM Storage Protect ends the current operation.

User response

Ask the IBM Storage Protect administrator to check the IBM Storage Protect activity log for any messages related to this error that might help identify the problem.

ANS1306E	You entered an incorrect
	password.

Explanation

You entered an incorrect current password or you entered a new password that does not fulfill the password length requirements set on the server.

System action

Processing stops.

User response

Retry the session with the correct password. If this fails or you have forgotten your password, ask the IBM Storage Protect administrator to assign a new password.

ANS1307E Node in use

Explanation

The node you are running on is in use by another operation on the server. This might be from another client or from some activity on the server.

System action

Processing stopped.

User response

Retry the operation, or see your system administrator to see what other operations are running for your node.

ANS1308E Expiration date must be greater than today's date

Explanation

Archive expiration date is too low, the date must be greater than today's date.

System action

IBM Storage Protect canceled the current operation.

User response

Retry archiving the file with an expiration date that is higher than today's date.

ANS1309I The requested data is offline.

Explanation

For the restore or retrieve operation, one or more of the requested files must be recalled from offline storage media (generally tape). The wait time depends on your site's offline storage management policies.

System action

IBM Storage Protect waits for offline storage media to become available and then continues.

User response

None.

ANS1310E Object too large for server limits

Explanation

The object is too large. The configuration of the server does not have any data storage space that accepts the object.

System action

File skipped.

User response

See your system administrator to determine the maximum file (object) size for which your site's server is configured.

ANS1311E Server out of data storage space

Explanation

The server does not have any space available to store the object.

System action

Processing Ends.

User response

You can take any of the following actions:

- Request the system administrator to add space to the storage pool.
- For IBM Storage Protect client, set COMPRESSALWAYS=NO and COMPRESSIon=YES in

the options file (DSM.OPT), then the file will be resent uncompressed if it grows during compression.

- For API Applications, consult the application's documentation for recommendations regarding compression.
- Turn off disk caching in the disk storage pool, and issue MOVE DATA commands to each disk pool volume to clear out the cached bitfiles.

ANS1312E Server media mount not possible

Explanation

Server media mount not possible. The server timed out waiting for a mount of an offline volume.

System action

File skipped.

User response

Retry later when server volumes can be mounted. Ensure that the MAXNUMMP (maximum number of mount points) defined on the server for this node is greater than 0.

ANS1313E Size estimate exceeded

Explanation

The total amount of data for a backup or archive operation exceeds the estimated size originally sent to the server for allocating data storage space. This happens when many files are growing by large amounts while the backup or archive operation is in session.

System action

Processing stopped.

User response

Retry the operation. If the problem continues, check what other processes are running on the client machine that are generating large amounts of data. Disable those operations while the backup or archive operation is taking place.

ANS1314E File data currently unavailable on server

Explanation

The file data is currently unavailable on the server. A retrieve or restore operation was attempted. Possible causes are:

- Data was corrupted at the server
- · Server found a read error
- File is temporarily involved in a reclaim operation at the server
- Server requested a tape volume that was marked unavailable.

System action

Processing stopped.

User response

Retry the operation. If the problem continues, see your system administrator to determine the problem from the server console or the activity log. Check whether any requests were made for a tape volume that was unavailable. A tape volume may be marked unavailable if prior read errors were encountered or the volume is checked out of the tape library.

ANS1315W	Unexpected retry request. The
	IBM Storage Protect server found
	an error while writing the data.

Explanation

None.

System action

If the current operation supports another attempt, the client tries the operation again. Otherwise, processing stops.

User response

None.

```
ANS1316E The server does not have enough
recovery log space to
continue the current operation
```

Explanation

The server ran out of recovery log space.

System action

Processing ends.

User response

This error is a temporary problem. Retry later or see your system administrator.

ANS1317E The server does not have enough database space to continue

the current operation

Explanation

The server ran out of database space.

System action

Processing ends.

User response

See your system administrator.

ANS1318E The server does not have enough memory to continue the current operation.

Explanation

The server ran out of memory.

System action

Processing ends.

User response

This is a temporary problem. Retry later or see your system administrator.

ANS1319E An error occurred on the IBM Storage Protect server while trying to rename file space file_space_name

Explanation

None.

System action

Because the file space cannot be renamed, the operation stops.

User response

Check the client error log and the IBM Storage Protect server activity log for any other messages that might help identify the problem. If the problem cannot be resolved, contact IBM technical support for additional assistance.

ANS1320E The specified file space does not exist on the server. The file space might have been deleted by another client or an administrator.

Explanation

The specified file space does not exist on the server. Your system administrator deleted the file space or another client using your client's node name deleted it.

System action

Current operation has been cancelled.

User response

Check the file space name to see if it is correct, and retry the operation.

ANS1321S Open Registration failed because the specified node name is defined in the server

Explanation

Open registration failed because a node is defined in the server with the same name.

System action

Current operation has been cancelled.

User response

Retry with another node name.

ANS1322S Open Registration failed because no default domain exists

Explanation

Open registration failed because a default policy domain does not exist for you to place your node.

System action

Current operation has been cancelled.

User response

See your system administrator.

```
ANS1323S Open Registration failed because
an invalid node name was
specified
```

Explanation

Open registration failed because the specified node name contains invalid characters.

System action

Current operation has been cancelled.

Retry with another node name that does not have any invalid characters.

ANS1326S The IBM Storage Protect server does not currently have space in the storage pool for this file. This may be a temporary condition.

Explanation

This message is typically issued when the storage pool in which the data is being placed does not have sufficient space to store the data, but the space will be available soon. For example, a storage pool migration might free up sufficient space to store the data.

System action

Current operation has been cancelled.

User response

Try the operation at a later time. If this fails, contact the IBM Storage Protect administrator and request more storage pool space.

ANS1327W The snapshot operation for 'volname' failed with error code: retcode.

Explanation

A snapshot could not be taken of the specified volume.

System action

Snapshot processing stopped.

User response

Check the client error log for any other messages that might help identify the problem. If the problem cannot be resolved, contact IBM technical support for additional assistance.

ANS1328W An error occurred generating delta file for '*file-name*'. The return code is *retcode*.

Explanation

An error occurred that prevented the creation of the delta file. Possible reasons for this error include:

- The base file cannot be opened for reading
- The file being backed up cannot be opened for reading

- The delta file cannot be opened for writing
- The file being backed up has grown to a size larger than 2 GB
- A memory file mapping of the file cannot be created

System action

A full backup of the file is made, and a new version of the reference file is stored in the subfile cache.

User response

If the message indicates return code 4504, check the delta subfile cache directory for any residual delta files. The delta subfile cache directory is specified by the client option SUBFILECACHEPATH. Search the directory for files named \".dXXXXXXX\" where \"XXXXXXXX"\ is an eight-digit number. If there are no backup operations in progress, there should not be any files in the SUBFILECACHEPATH with this name. If there are no backup operations in progress and these files exist, they can safely be removed. If you continue to receive this message but there are no residual delta files in the subfile cache directory

no residual delta files in the subfile cache directory and the file has not grown to a size larger than 2 GB, then contact IBM technical support for further assistance.

```
ANS1329S Server out of data storage space
```

Explanation

The server does not have space available to store the object.

System action

Processing Ends.

User response

Report to your system administrator that a storage pool on the server is full.

ANS1330SThis node currently has a pending
restartable restore session.
The requested operation cannot
complete until this session either
completes or is canceled.

Explanation

This operation can not be completed because a restartable restore session is pending. The operation is not allowed because the restartable session and the current operation affect the same file space.

System action

Processing Ends.

User response

Issue a query restore to see the conflict. Issue the cancel restore command to delete any unneeded restartable restore sessions.

ANS1331E Only a IBM Storage Protect authorized user can perform this Action.

Explanation

User must be a IBM Storage Protect authorized user to perform this action. User is not password authorized and this action requires authorization.

System action

Processing stopped.

User response

User must be root user, or user must be the owner of the executable and the set effective user id bit is set to 'on' ('s' bit).

ANS1332E	Run the ' for Administrators'
	version of the application.

Explanation

The user must be root or a system administrator and use the provided authorization tools to start IBM Storage Protect

System action

IBM Storage Protect terminates.

User response

The user must login as the root user or be a system administrator and use one of the following authorization tools to start IBM Storage Protect:

- "IBM Storage Protect Backup for Administrators"
- "IBM Storage Protect Scheduler for Administrators"
- "IBM Storage Protect Scheduler Daemon for Administrators"

```
ANS1333E The remote node is not properly
configured on the IBM Storage
Protect server.
```

Explanation

The remote node is not properly configured on the IBM Storage Protect server.

System action

Processing stopped.

User response

Ensure that the remote node is properly configured and connected to the IBM Storage Protect server by using TLS. This validates the remote node configuration and ensures that the information that is related to the remote node is sent to the server.

ANS1334W Volume mount point 'filespace namepath-namedir-name' was not restored because the target directory is not empty.

Explanation

Volume mount points can only be restored if the target directory does not already exist, or if the target directory exists but is empty. If the target directory exists and is not empty, or already is a junction point, then the volume mount point cannot be restored. On Windows Vista, it is normal to see these warnings during system drive restore as there are many junction points that point to the '%systemroot%\Users' folder.

System action

The volume mount point is not restored. Processing continues with the next object.

User response

Correct the conflict with the non-empty directory, then try the operation again. This is especially important when this message is issued for a volume mount point that resides in the SYSVOL, since an incomplete SYSVOL restore can result in system stability problems. See the reference information for the RESTORE command in the client manual for additional information about restoring volume mount points.

ANS1335E The RSM database files could not be restored.

Explanation

None.

System action

The RSM database is not restored. Otherwise, processing continues.

User response

Check the client error log for any other messages that might help identify the problem. Reboot the system, then try the RSM restore operation again. If the problem cannot be resolved, contact IBM technical support for further assistance.

ANS1336I RSM service must be restarted for changes to become effective.

Explanation

RSM database files have been restored from the server and imported. The RSM service must be restarted for the updates to become effective.

System action

Processing continues.

User response

None.

ANS1337I Restarting the RSM service...

Explanation

RSM database files have been restored from the server and imported. The process is about to stop then restart the RSM service.

System action

Processing continues.

User response

None.

ANS1338I Restart of the RSM service is completed.

Explanation

RSM database files have been restored from the server and imported. The process has restarted the RSM service on the user's behalf.

System action

Processing continues.

User response

None.

```
ANS1339E Restart of the RSM service failed.
Restart the RSM service manually.
```

Explanation

RSM database files have been restored from the IBM Storage Protect server and imported. The process has tried to restart the RSM service on the user's behalf but has run into a problem.

System action

Processing stopped.

User response

Restart the RSM service manually.

ANS1340E	An error occurred while backing
	up the RSM database.

Explanation

An error occurred while backing up the RSM database files. The database will not be backed up.

System action

Processing stopped.

User response

Check the client error log for any other messages that might help identify the problem. Try the operation again. If the problem persists, contact IBM technical support for further assistance.

ANS1341E An invalid character appears in the operand: *operand*.

Explanation

The *operand* contains a character that is not valid in the current locale and code page. It cannot be translated to its internal wide-character format.

System action

Processing stops.

User response

Change the locale of the workstation to match the language in which the operand is recorded, and try the command again.

ANS1342E Clie

Client cache is locked; unable to continue with operation.

Explanation

The client cache is currently locked by another process.

System action

Processing stopped.

User response

Report the program error to your service representative.

ANS1343E The option '*specified-option*' can only be entered when '*otheroption*' has been entered.

Explanation

The command failed because the specified option (*specified-option*) option was entered, but the other option (*other-option*) was not.

System action

The command is terminated.

User response

Run the command without the specified option. Alternatively, run the command with the other option added.

ANS1344E Job is running in the background. Cannot prompt for the Key.

Explanation

When jobs are run in the background, the client cannot prompt for the key.

System action

Processing stopped.

User response

Run the Job in the foreground.

ANS1345E No objects on the server match 'object-nameobjectnameobject-name'

Explanation

The specified file does not have a match on the server.

System action

The file is skipped.

User response

Back up the file and try the operation again. If the problem continues, see your system administrator to isolate the problem through use of the server console.

ANS1346E The image snapshot operation failed. The SNAPSHOTCACHELocation does not contain enough space for this snapshot image backup.

Explanation

IBM Storage Protect was not able to take a snapshot of the specified volume. The SNAPSHOTCACHELocation points to a location which does not contain the space necessary to manage the snapshot. This could be due to an unexpected amount of disk activity which is generating more changes than can be contained in the available space at this particular point in time, or the SNAPSHOTCACHELocation needs to be changed because the specified location is not large enough to handle the usual amount of changes to the volume. Another reason for this failure can be that the specified SNAPSHOTCACHESize is not set to a large enough value to handle the usual amount of changes to the volume during snapshot image backup.

System action

Processing stopped.

User response

If the problem persists please increase the SNAPSHOTCACHESize and/or change the value of the SNAPSHOTCACHELocation.

ANS1347E The image snapshot operation failed. The percent of space to use, specified via the SNAPSHOTCACHESize, has been exceeded.

Explanation

IBM Storage Protect was not able to take a snapshot of the specified volume. The percent of space allotted via the SNAPSHOTCACHESize option was not enough to perform this snapshot image backup. This could be due to an unexpected amount of disk activity which is generating more changes than can be contained in the allotted space at this particular point in time. Another reason for this failure can be that the specified SNAPSHOTCACHESize is not set to a large enough value to handle the usual amount of changes to the volume during snapshot image backup.

System action

Processing stopped.

User response

If the problem persists please increase the SNAPSHOTCACHESize or, for Windows, change the value of the SNAPSHOTCACHELocation.

ANS1348E Unable to satisfy the SNAPSHOTFSIDLEWait and SNAPSHOTFSIDLERetries options due to volume write activity.

Explanation

IBM Storage Protect was not able to take a snapshot of the specified volume. The Logical Volume Snapshot Agent was not able to satisfy the SNAPSHOTFSIDLEWait and SNAPSHOTFSIDLERetries options before starting the snapshot of the specified volume.

System action

Processing stopped.

User response

If the problem persists please modify the SNAPSHOTFSIDLEWait and SNAPSHOTFSIDLERetries options to better fit the normal disk write activity of the volume being backed up.

ANS1349E	An error occurred during Logical
	Volume Snapshot Agent snapshot
	processing.

Explanation

An unrecoverable error occurred during snapshot processing. This can be caused by a variety of errors, so the error and system event logs should be checked for additional messages.

System action

Processing stopped.

User response

Check the client error log and the system event log for any other messages that might help identify the problem. Try the operation again. If the problem persists, contact IBM technical support for further assistance.

ANS1350E The logical volume snapshot agent (LVSA) is currently busy performing a snapshot on this same volume.

Explanation

Another IBM Storage Protect process is already performing a snapshot of this volume.

System action

The operation is stopped.

User response

Please wait until the other IBM Storage Protect process finishes with the volume and then retry the operation.

```
ANS1351E Session rejected: All server
sessions are currently in use
```

Explanation

IBM Storage Protect has all available sessions in use and cannot accept a new one at this time.

System action

Current operation has been cancelled.

User response

Retry the operation. If the problem continues, see your system administrator to increase the number of concurrently active sessions to the server.

```
ANS1352E The session is rejected. Your password has expired.
```

Explanation

The password for IBM Storage Protect user ID has expired. It can be either IBM Storage Protect node name password or administrative user ID password or both.

System action

Current operation has been cancelled. You are not allowed to connect to the server until the password is updated.

User response

Update your password. It may require updating the node name password or the corespondent administrative ID password or both. You may use the **SET PASSWORD** command, or have the IBM Storage Protect administrator update your node or your administrative ID.

ANS1353E Session rejected: User ID is incorrect, does not have admin authority, or is not known by the server

Explanation

The user ID, which is either IBM Storage Protect node name or administrative user ID, is not known by the server. Possible reasons for this include:

Your node name is not registered with the IBM Storage Protect server

The node name is correct but does not have a corresponding administrative ID with the same name and client owner authority

you are attempting to access a file that was migrated to a different node.

System action

Current operation has been cancelled.

User response

Do the following checks:

Check that your IBM Storage Protect user ID is entered correctly.

Check the administrative ID associated with your IBM Storage Protect node and verify that the IBM Storage Protect node name has a matching administrative ID with client owner authority for the node. If it does not, your IBM Storage Protect administrator needs to create it.

Check that the server is using closed registration and that your node name is registered with the server.

If attempting to access a migrated file, your node name must be the same node that migrated the file.

ANS1354E Session rejected: Duplicate ID entered

Explanation

Another process using this node name is active with the server.

System action

IBM Storage Protect cannot connect to the server. Current operation has been cancelled.

User response

If you are running a UNIX-based system, ensure that another process is not active with IBM Storage Protect under the same name. Also, ensure that your node name is unique to the server so that it cannot be used by another person. See your system administrator to identify the owner of that node name.

ANS1355E Session rejected: Server disabled.

Explanation

The server is in a disabled state and cannot be accessed for normal activity.

System action

Current operation has been cancelled.

User response

On the IBM Storage Protect server, run the **ENABLE SESSIONS** administrative command. Try the operation again after the server returns to an enabled state. If the problem continues, see your system administrator.

ANS1356E The server is not configured to allow open registration

Explanation

No authorization. Registration is required by your system administrator. The server is not configured to allow open registration.

System action

Session not started.

User response

You must obtain a IBM Storage Protect node and password from your system administrator.

ANS1357S	Session rejected: Downlevel client
	code version

The server version and your client version do not match. The client code is downlevel.

System action

Current operation has been cancelled.

User response

See your system administrator to see what version of IBM Storage Protect to run for your location.

ANS1358S Session rejected: Downlevel server code version

Explanation

The server version and your client version do not match. The server code is downlevel.

System action

Current operation has been cancelled.

User response

See your system administrator to see what version of IBM Storage Protect to run for your location.

ANS1359E	Session Rejected: The specified
	node name is currently in use

Explanation

The node name you specified is in use on the server.

System action

Session was not started.

User response

The server is probably performing a task that prevents your node from establishing a session. Retry later or check with your system administrator.

ANS1360I Compressed Data Grew

Explanation

The size of the file after compression is greater than the size of the file before compressed.

System action

Even though the size of the file increased, the file is compressed.

User response

None.

```
ANS1361E Session Rejected: The specified node name is currently locked.
```

Explanation

The node name you specified is currently locked on the server.

System action

Session was not started.

User response

Check with your system administrator to find out why your node name is locked.

ANS1362S SLM LICENSE EXCEEDED: The client licenses for IBM Storage Protect are exceeded. See your system administrator.

Explanation

Adding a new enrollment will exceed the product license count for IBM Storage Protect.

System action

Execution of the client enrollment or connection request ends.

User response

See your system administrator.

ANS1363E	Session Rejected: The server does
	not have enough memory to
	allow a connection to be
	established.

Explanation

The server does not have enough memory to allow your client to establish a connection with the server.

System action

Session was not started.

User response

Retry later or see your system administrator.

ANS1364E	Session Rejected: The server does
	not have enough recovery log

space to allow a connection to be established.

Explanation

The server ran out of recovery log space.

System action

Session was not started.

User response

This error is a temporary problem. Retry later or see your system administrator.

ANS1365E Session Rejected: The server does not have enough database space to allow a connection to be established.

Explanation

The server ran out of database space.

System action

Session was not started.

User response

See your system administrator.

ANS1366E The session is rejected. The IBM Storage Protect server has an internal error.

Explanation

The client cannot establish a connection to the IBM Storage Protect server because of an internal server error.

System action

The session was not started.

User response

Notify your IBM Storage Protect administrator of this error.

ANS1367E The client is unable to sign on to the IBM Storage Protect server because the server does not allow sign-on of Unicode clients.

Explanation

The client is not allowed to connect to the IBM Storage Protect server.

System action

The session does not start.

User response

Contact your IBM Storage Protect administrator for assistance in configuring a working IBM Storage Protect client for your environment.

ANS1368S Session Rejected: The server is not licensed for this platform type. See your system administrator.

Explanation

The server is not licensed for the requesting client type.

System action

Execution of the client enrollment or connection request ends.

User response

See your system administrator.

ANS1369E Session Rejected: The session was canceled by the server administrator.

Explanation

The server administrator canceled the current client session.

System action

Execution of the client connection request ends.

User response

See your system administrator.

ANS1370E The user ID entered does not have the correct level of authority to access the client machine.

Explanation

The user ID entered cannot access this IBM Storage Protect client.

System action

Operation ends.

User response

Grant authority to this user ID on the IBM Storage Protect server so that it can access this IBM Storage Protect client.

ANS1371E File " cannot be reconstructed from subfile components.

Explanation

An error occurred while reconstructing this file from its subfile components.

System action

The file indicated in the message is not restored. Restore for all other files continues.

User response

Try to restore the file again by selecting the file for restore from the user interface. You can also check the client error log and the server activity log for any messages related to the file indicated in the message.

ANS1372E An inconsistency was detected between the client node and the node that is registered to the IBM Storage Protect server.

Explanation

The user has probably coded the node option incorrectly. For instance, the node that is registered to the IBM Storage Protect server might be a type of NAS, but the node is actually a non-NAS client.

System action

Operation ends.

User response

Ensure that the node name is correct in the client options file. Make sure to use a node of type NAS only with the nasnodename option.

ANS1373W The PRESNAPSHOTCMD command for volume *filespace* completed with a non-zero return code.

Explanation

The command specified by the PRESNAPSHOTCMD option must complete successfully in order to perform the snapshot backup/archive operation. If the command completed with a return code of 0 (zero), it has completed successfully. If the command completed with any other return code, it has failed. If the command failed, then the backup is still performed, but without the benefit of the snapshot technology.

System action

The client executes the backup/archive operation, but without using a snapshot.

User response

Identify and fix the problem that caused the command to fail. If a non-zero return code is normal for this command, then consider wrapping the command in a script that always exits with a return code of zero.

ANS1374W The POSTSNAPSHOTCMD command for volume *filespace* completed with a non-zero return code.

Explanation

The command specified by the POSTSNAPSHOTCMD option completed with a non-zero return code. The snapshot-based backup operation yields a return code of at least 8.

System action

The snapshot-based backup operation continues.

User response

Identify and resolve the problem that caused the postsnapshot command to fail. If a non-zero return code is normal for this command, then consider wrapping the post-snapshot command in a script that always exits with a return code of zero.

ANS1375W File *FilesystemPathFileName* skipped by user

Explanation

You requested that this file be skipped during the current operation.

System action

The file is skipped during the current operation

None.

ANS1376E Error processing 'filespace name path-namefile-name'; end-to-end digest validation failed.

Explanation

Cryptographic digest of the restored or retrieved data did not match the digest generated during the backup or archive operation. Possible causes are a transmission error, data corruption, or a hash collision.

System action

Processing stops

User response

Try the restore operation again. If the problem persists, contact IBM technical support for additional assistance.

ANS1377W The client was unable to obtain a snapshot of '*volname*'. The operation will continue without snapshot support.

Explanation

IBM Storage Protect client was unable to create a snapshot of the volume due to some reason. Instead of failing the operation, IBM Storage Protect client will perform a non-snapshot based backup.

System action

Snapshot processing stops.

User response

Check the client error log for any other messages that might help identify the problem. Try the operation again. If the problem persists, contact IBM technical support for further assistance.

ANS1378E The snapshot operation failed. The SNAPSHOTCACHELocation does not contain enough space for this snapshot operation.

Explanation

IBM Storage Protect was not able to take a snapshot of the specified volume. The SNAPSHOTCACHELocation points to a location which does not contain the space necessary to manage the snapshot. Reasons for failure include:

- An unexpected amount of disk activity which is generating more changes than can be contained in the available space at this particular point in time.
- The SNAPSHOTCACHELocation is not large enough to handle the usual amount of changes to the volume.
- The specified SNAPSHOTCACHESize is not set to a large enough value to handle the usual amount of changes to the volume during snapshot backup or archive operation.

System action

Processing stopped.

User response

If the problem persists, increase the SNAPSHOTCACHESize or change the value of the SNAPSHOTCACHELocation.

ANS1379E The snapshot operation failed. The percent of space to use for the SNAPSHOTCACHELocation, specified via the SNAPSHOTCACHESize, has been exceeded.

Explanation

IBM Storage Protect was not able to take a snapshot of the specified volume. The percent of space allotted via the SNAPSHOTCACHESize option was not enough to perform this snapshot backup/archive operation. Reasons for failure include:

- The SNAPSHOTCACHELocation is not large enough to handle the usual amount of changes to the volume.
- The specified SNAPSHOTCACHESize is not set to a large enough value to handle the usual amount of changes to the volume during snapshot backup or archive operation.

System action

Processing stopped.

User response

If the problem persists, increase the SNAPSHOTCACHESize or change the value of the SNAPSHOTCACHELocation.

ANS1380W The snapshot operation failed. The filesystem write activity prevented the Logical Volume Snapshot Agent from satisfying the SNAPSHOTFSIDLEWait and SNAPSHOTFSIDLERetries options.

Explanation

IBM Storage Protect was not able to take a snapshot of the specified volume. The Logical Volume Snapshot Agent was not able to satisfy the SNAPSHOTFSIDLEWait and SNAPSHOTFSIDLERetries options before starting the snapshot of the specified volume.

System action

Snapshot processing stops.

User response

If the problem persists, modify the SNAPSHOTFSIDLEWait and SNAPSHOTFSIDLERetries options to better fit the normal disk write activity of the volume being backed up.

ANS1381W On volumes that are RAW or formatted FAT32 the snapshot cache location cannot be located on the same volume that is being backed up.

Explanation

When the snapshot cache location is located on the same volume that is being backed up the volume must be formatted with NTFS. The default cache location is on the same volume where the snapshot is being performed. The operation will continue without snapshot support.

System action

The client does not execute the snapshot operation.

User response

Specify a different snapshot cache location, using the SNAPSHOTCACHELOCATION option.

ANS1382E Server does not allow clientinitiated connections for this node.

Explanation

The node is not allowed to initiate connections due to the configuration parameters for this node on the server. Server is able to initiate connections to the client scheduler running in prompted mode.

System action

The IBM Storage Protect operation ends.

User response

Contact your systems administrator to enable clientinitiated sessions for your node or update the SESSIONINITIATION option and run the client scheduler.

ANS1383E Wrong server port.

Explanation

You were trying to open a backup/archive client session on the server port set up for administrative sessions only.

System action

The IBM Storage Protect operation ends.

User response

Contact your systems administrator and/or use the correct values for TCP port and TCP Admin Port.

```
ANS1384E An object in the transaction
has been bound to an invalid
management class.
```

Explanation

One of the objects in the transaction is bound to a management class that is not part of this node's policy, or the management class type is not supported for this client level.

System action

The current operation ends.

User response

Make sure all objects are bound to a valid management class, or upgrade the client to the proper level.

```
ANS1385E This server does not support backup operations.
```

Explanation

This server only supports archive operations, backup is not allowed.

System action

The current operation ends.

Use only archive operations with this server.

ANS1386E	Deleting this object: "fshlll" is not
	allowed.

Explanation

The object is either under a hold and cannot be deleted, or it is on a retention-protection enabled server and has not expired.

System action

The object is skipped and processing continues.

User response

Check the status of the object through a query to see if it is held, or when it expires.

ANS1387E The number of objects in this transaction exceed TXNGROUPMAX values.

Explanation

There are too many objects in this transaction.

System action

The current operation ends.

User response

Try the operation again with fewer objects in the transaction, or increase the TXNGROUPMAX value on the server.

ANS1388E *fshlll* is already under hold.

Explanation

The specified object is already under hold, and it cannot be placed under a new hold.

System action

This object is skipped and processing continues.

User response

Issue a query to see the status of the objects, and try the operation again, without the object that is already held.

ANS1389W Invalid option (*option*) for the scheduled *function* command

Explanation

There are two possible reasons for this message:

- The *option* option was specified for a scheduled command or subcommand (*function*) that cannot make use of that option.
- The option appears on a scheduled command but is valid only on the client scheduler initial command line, not on commands in a schedule from the server.

System action

The option is ignored.

User response

See the *Backup-Archive Client Installation and User's Guide* for correct use of the named option. The system administrator should remove the invalid option from the schedule definition on the server.

```
ANS1395E The destination filespace or drive
letter is unavailable. The following
object was not processed:
Filespace:'filespace-name'
```

Explanation

The system is trying to restore or retrieve to a destination that cannot be reached. The specified filespace name or drive letter is not valid, or does not exist, or you are specifying a local share name that cannot be resolved.

System action

Objects which are part of this filespace are not processed.

User response

Try the command again, and specify a different destination for the object that was not processed.

```
ANS1396E Access to the specified log or trace file (filename) is denied.
```

Explanation

Access to the specified file is denied. You specified a log or trace file name that cannot be written by the current user.

System action

Processing stops.

Ensure that you specified the correct file or directory name, correct the permissions, or specify a new location.

ANS1397W The snapshot cannot be taken because the SNAPSHOTCACHELocation does not have enough space for this snapshot operation.

Explanation

IBM Storage Protect was not able to take a snapshot of the specified volume. The SNAPSHOTCACHELocation points to a location which does not contain the space necessary to create the snapshot; the disk is probably full. The operation continues without snapshot support.

System action

The client does not execute the snapshot operation.

User response

Change the value of the SNAPSHOTCACHELocation, or clean the disk to which the SNAPSHOTCACHELocation points.

ANS1398E Initialization functions cannot open one of the IBM Storage Protect logs or a related file: *logname*. errno = *errno-value*, *reason*

Explanation

The file "*log-name*" could not be opened during initialization. The system set the error code *errnovalue*. If the *reason* given is "access denied," the current user does not have permission to write to the log in the directory specified. It is also possible that no space is available at the given log location.

On Unix systems, the log must not be in the root directory. Attempts to do so will result in an "access denied" error.

System action

Processing terminates.

User response

Set the DSM_LOG (or DSMI_LOG) environment variable to a directory into which the current user can write. You may also use the ERRORLOGNAME option to specify a file to which the current user has write permission.

ANS1399W The logical volume snapshot agent (LVSA) is currently busy performing a snapshot on this same volume.

Explanation

IBM Storage Protect was not able to take a snapshot of the specified volume because another process is already performing a snapshot of this volume. The operation continues without snapshot support.

System action

Snapshot processing stops.

User response

Wait until the other IBM Storage Protect process finishes with the volume and then try the operation again.

```
ANS1400W The snapshot cache location is not valid.
```

Explanation

The snapshot cache location must point to a local volume that is formatted with NTFS. The default cache location is on the same volume where the snapshot is being performed. The operation will continue without snapshot support.

System action

Snapshot processing stops.

User response

Specify a different snapshot cache location using the SNAPSHOTCACHELOCATION option.

```
ANS1401W The snapshot virtual volume is not accessible.
```

Explanation

The logical volume snapshot agent (LVSA) cannot access the virtual volume during OFS-enabled backup/ archive operation because IBM Storage Protect was probably started via terminal services. The operation continues without snapshot support.

System action

Snapshot processing stops.

Do not use terminal services for the snapshot. Try the operation again on the local machine.

ANS1402W The snapshot is not supported on a remote, removable, or SAN drive.

Explanation

IBM Storage Protect was not able to take a snapshot of the specified volume because open file support is only supported on local fixed volumes, including volume mountpoints. The operation continues without snapshot support.

System action

The client does not execute the snapshot operation.

User response

To take advantage of the open file support, you may try the operation again on the local machine.

ANS1403E Error loading a required *filenαme* DLL

Explanation

An error occurred while loading a dynamic link library. The DLL load failed.

System action

Processing stopped.

User response

Verify that your system software is up to date and that all DLLs required by the IBM Storage Protect client are present.

ANS1404E Error loading one or more functions from a required *filename* DLL

Explanation

An error occurred while loading a function from a dynamic link library. The DLL load failed.

System action

Processing stopped.

User response

Verify that your system software is up to date.

ANS1405I	'service-name' service needs to be
	restarted.

Explanation

The service must be restarted for the restored changes to take effect.

System action

Changes are not effected.

User response

Restart the service.

ANS1407W The value of option DiskBuffSize is ignored since Lan-Free is enabled.

Explanation

Since Lan-Free is enabled the value of option DiskBuffSize will be reset to the default value

System action

Processing continues.

User response

None

ANS1408W	Previous changes have not been
	commited.
	The machine must be restarted
	before the snapshot can be taken

Explanation

IBM Storage Protect was not able to take a snapshot of the specified volume because a previous operation required the machine to be restarted for the changes to take effect, but the machine has not been restarted. The operation will continue without snapshot support.

System action

The client does not execute the snapshot operation.

User response

Restart the machine and then try the operation again.

ANS1409I	A full backup for the <i>vm name</i>
	virtual machine will be performed
	because an include.resetcbt
	option was specified for the virtual
	machine.

The VM was specified in an include.resetcbt statement. A full backup and a Changed Block Tracking (CBT) reset will be performed.

System action

Changed Block Tracking (CBT) will be reset and the a full backup operation will be performed for this virtual machine.

User response

No action is required.

ANS1410E Unable to access the network path.

Explanation

The network path cannot be accessed due to a possible network problem.

System action

The client terminates.

User response

Ensure that the network is up and the path can be accessed using a system command, and retry the operation.

ANS1411E	A communication session was
	dropped.

Explanation

A communication session was dropped due to a possible network problem.

System action

The client terminates.

User response

Ensure that the network is up and retry the operation.

ANS1412E Directory or file has bad EA data or inconsistent data.

Explanation

Directory or file has bad EA data or inconsistent data.

System action

The client terminates.

User response

Check failing directory or file for bad EA data. Copy the directory to a new location and retry the operation.

ANS1413W File 'filespace namepath-namefilename' is not recognized by the system as a disk file and cannot be processed. The file is skipped.

Explanation

The client is unable to process file types that are not 'disk', such as 'character' and 'pipe'. This message is typically, but not always, issued for file names that are normally reserved for the operating system. In the Windows environment, reserved names include AUX, CON, NUL, PRN, COMx or LPTx, where 'x' is any digit from 1 to 9 (for example, COM1, LPT3, etc.).

System action

The file is skipped.

User response

Either delete the file if you do not need it, or else use an EXCLUDE statement in the client options to prevent the client from trying to process the file. In the Windows environment, normal delete commands will most likely not work. You will need to prefix the file name with the characters '\\.\'. For example, "del c:\mydir\lpt4" will not work, but "del \\.\c:\mydir\lpt4" will work.

```
ANS1414W Don't have sufficient authority to delete open group on server.
```

Explanation

An open image group exists on the IBM Storage Protect server and cannot be deleted due to missing backup delete rights for this node.

System action

Processing continues.

User response

Ask your IBM Storage Protect administrator to grant backup delete rights for your node.

ANS1417W	Protected system state file
	'filename' is backed up
	to the drive file space, not system
	state file space.

Files protected by Microsoft Windows File Protection (WFP) or Microsoft Windows Resource Protection (WRP) are part of the Microsoft Volume ShadowCopy Services (VSS) System Writer which is part of the system state. These files are normally backed up as part of the system state, not the file system on which the files reside.

A problem in the operating system environment prevented the protected file named in the message text from being enumerated as a system state file and thus backed up as part of the system state. The conditions that lead to this message are not normal. In order to ensure that the file is protected, it is backed up as part of the file system on which it resides.

System action

The file is backed up as part of the file system on which it resides.

User response

It is possible to restore the system using the file system and system state backups. However the conditions that prevent the system state files from being correctly enumerated should be addressed. On Microsoft Windows 2008 and Microsoft Windows 2008 R2 you can use the DiskShadow utility subcommand LIST WRITERS DETAILED to enumerate the system state files. On other versions of Microsoft Windows you can use the vshadow utility with the -wm2 option to enumerate the system state files. Verify that the file indicated in this message is not listed.

Note: vshadow is a utility that you can obtain from Microsoft.

After confirming that the files are not enumerated, contact your operating system technical support for help to diagnose and resolve the issue that prevents the file from being correctly enumerated as part of the system state.

ANS1418E Authentication error. The Admin and/or Node password for *nodename* has expired.

Explanation

Session authentication failed with the server because either the admin or node password for the node has expired.

System action

Processing of the current operation is stopped.

User response

Update your admin and/or node password for the node identified.

```
ANS1420E Volume map document
(tsmvolmap.txt) not found.
```

Explanation

An error occurred while performing VSS Automated System Recovery (ASR). Check dsmerror.log for more information.

System action

Processing stops.

User response

Ask your system administrator to check the error log.

ANS1421E The image object '*object-type*' was not found on server.

Explanation

The specified image object of type *object-type* could not be located on the server. The operation cannot complete without this object.

System action

The operation ends.

User response

Examine the client error log for additional messages that might indicate the reason for the problem. Take any corrective action suggested by the messages, then try the operation again. If the problem persists, contact IBM technical support for further assistance.

ANS1423W '*filesystem*' is a virtual mount point. Migration is not supported on virtual mount points.

Explanation

IBM Storage Protect HSM does not support virtual mount points within managed file systems. Files in the virtual mount point folder can not be migrated.

System action

IBM Storage Protect attempts to continue the current operation.

Do not use virtual mount points within file systems that are managed by HSM. Use include/exclude rules instead.

ANS1424W Retrying failed image operation for volume *filespace-name*.

Explanation

The transaction for image operation for volume *filespace-name* failed due to reason described by earlier message(s).

System action

The requested image operation will be retried again.

User response

None.

ANS1425E The image operation for volume filespace-name cannot be retried because of a severe error.

Explanation

None.

System action

The image operation fails for the indicated volume.

User response

Check the client error log for any other messages that might help identify the problem. Try the operation again. If the problem persists, contact IBM technical support for further assistance.

ANS1426E An error occurred creating the Registry backup directory structure

Explanation

The IBM Storage Protect client uses an intermediate directory structure on the client machine as part of the Windows Registry backup process. The client was unable to create this intermediate directory structure, so the Windows Registry could not be backed up. This problem can occur if you do not have sufficient privileges to perform the backup operations, if the client is unable to allocate more memory from the system, or if a component within the directory structure already exists as a file.

System action

The Windows Registry is not backed up.

User response

Check the client error log for any other messages that might have been logged when this message was written, and take the corrective action (if any) suggested by those messages. Make sure that account under which the operation runs has sufficient privileges. Ensure that the system has sufficient memory to run the process. Remove the ADSM. SYS directory from the root of your system drive, then try the operation again. If the problem persists, contact IBM support for further assistance.

ANS1427I	Registry Backup function
	completed successfully.

Explanation

Registry backup was successful.

System action

None.

User response

Continue with normal operations.

ANS1428E	Backup of the registry failed.
	Buokap of the registry function

Explanation

None.

System action

The registry is not backed up.

User response

Check the client error log for any other messages that might help identify the problem. Try the operation again. If the problem persists, contact IBM technical support for further assistance.

ANS1429I Registry Restore function completed successfully.

Explanation

Registry Restore was successful.

System action

None.

Continue with normal operations.

ANS1430W The machine must be rebooted for the changes to take effect.

Explanation

The restore operation made changes that will not be in effect until the machine is rebooted. It is important to note that until the reboot occurs, the system or its applications might be unstable.

System action

None

User response

Reboot the machine as soon as possible after the restore operation ends.

ANS1431E Restore of the registry failed.

Explanation

None.

System action

The registry is not restored.

User response

Check the client error log for any other messages that might help identify the problem. Try the operation again. If the problem persists, contact IBM technical support for further assistance.

ANS1432E Keyword Expected after keyword 'keyword'.

Explanation

A registry command was incorrectly entered.

System action

Registry function is not invoked.

User response

Refer to the command reference for this command.

ANS1433E Extraneous argument '*input*' after keyword '*keyword*'

Explanation

A registry command was incorrectly entered.

System action

Registry function not invoked.

User response

Refer to the command reference for this command.

```
ANS1434E Invalid argument 'input' after
keyword 'keyword'
```

Explanation

A registry command was incorrectly entered.

System action

Registry function not invoked.

User response

Refer to the command reference for this command.

ANS1435E An error occurred saving a registry key.

Explanation

None.

System action

The registry is not backed up.

User response

Check the client error log for any other messages that might help identify the problem. Try the operation again. If the problem persists, contact IBM technical support for further assistance.

```
ANS1436E An error occurred replacing a registry key.
```

Explanation

None.

System action

The registry key is restored from the server, but cannot be activated in the registry. The current registry key remains active.

Check the client error log for any other messages that might help identify the problem. Try the operation again. If the problem persists, contact IBM technical support for further assistance.

ANS1437I Event Log Backup function completed successfully.

Explanation

Event Log backup was successful.

System action

None.

User response

Continue with normal operations.

ANS1438E Backup of the event logs failed.

Explanation

None.

System action

The event logs are not backed up.

User response

Check the client error log for any other messages that might help identify the problem. Try the operation again. If the problem persists, contact IBM technical support for further assistance.

ANS1439I Event Log Restore function completed successfully.

Explanation

Event Log Restore was successful.

System action

None.

User response

Continue with normal operations.

ANS1440E Restore of the event logs failed.

Explanation

None.

System action

The event logs are not restored.

User response

Check the client error log for any other messages that might help identify the problem. Try the operation again. If the problem persists, contact IBM technical support for further assistance.

ANS1441E Keyword Expected after keyword 'keyword'.

Explanation

A event log command was incorrectly entered.

System action

Event Log function is not invoked.

User response

Refer to the command reference for this command.

ANS1442E Extraneous argument '*input*' after keyword '*keyword*'

Explanation

A event log command was incorrectly entered.

System action

Event Log function not invoked.

User response

Refer to the command reference for this command.

ANS1443E Invalid argument '*input*' after keyword '*keyword*'

Explanation

A event log command was incorrectly entered.

System action

Event Log function not invoked.

User response

Refer to the command reference for this command.

ANS1444E An error occurred creating the Event Log backup directory structure

The IBM Storage Protect client uses an intermediate directory structure on the client machine as part of the Windows Event Log backup process. The client was unable to create this intermediate directory structure, so the Windows Event Logs could not be backed up. This problem can occur if you do not have sufficient privileges to perform the backup operations, if the client is unable to allocate more memory from the system, or if a component within the directory structure already exists as a file.

System action

The Windows Event Logs are not backed up.

User response

Check the client error log for any other messages that might have been logged when this message was written, and take the corrective action (if any) suggested by those messages. Make sure that account under which the operation runs has sufficient privileges. Ensure that the system has sufficient memory to run IBM Storage Protect. Remove the ADSM.SYS directory from the root of your system drive, then try the operation again. If the problem persists, contact IBM support for further assistance.

ANS1445E ERROR: could not create NAS image object.

Explanation

Creation of the NAS image object failed for one of following reasons:

- An unauthorized user invoked the NAS command
- NAS operations are not supported on the current platform
- Cannot find the NAS plugin library.

System action

The requested NAS operation is not performed.

User response

Retry the operation after correcting the cause for failure.

ANS1446E VSS ASR backup document (ASRBackupDoc.xml) not found.

Explanation

An error occurred while performing VSS Automated System Recovery (ASR). Check dsmerror.log for more

information. Possible causes for the error are the following:

- You are trying to recover a machine running a legacy operating system such as windows XP or windows 2003. VSS ASR Restore is not supported for legacy operating systems.
- You are trying to run ASR recovery from a backup created by a client earlier than version 6.2.2. Such backups do not have ASRBackupDoc.xml file.

System action

Processing stops.

User response

Ask your system administrator to check the error log.

ANS1447W	The file containing the stored
	password for the specified server-
	<i>nαme</i> stanza cannot be opened
	due to an internal error.

Explanation

An internal error occurred in the IBM Spectrum Protect for Space Management client. The file storing the IBM Spectrum Protect credentials cannot be opened.

System action

Processing continues.

User response

Retry the operation. If the problem continues, contact your system administrator or service representative.

ANS1448E The *command* command is not supported by the current server.

Explanation

The server to which the client is connected does not support the command.

- 1. If the command is "set event," the server does not support event-based policy. This command requires that the server supports event-based policy. That support is available only at IBM Storage Protect Server levels 5.2.2 and above.
- 2. If the message displays any other command, the server is configured to support archive retention protection and cannot process operations that are not associated with that facility.

System action

The command is skipped and other processing continues.

User response

Log in to an appropriate server and run the command again.

ANS1449W A non-critical, unexpected error was encountered. Deletion of a snapshot(Set/ Volume) failed. Probable cause, snapshot does not exists anymore. Continuing Process... IBM Storage Protect snapShot ID : snapshot-id **IBM Storage Protect function** name : function-name **IBM Storage Protect function :** function-desc **IBM Storage Protect return code :** TSM-rc IBM Storage Protect file : filename (line-number)

Explanation

None.

System action

Processing continues.

User response

Contact the IBM Storage Protect administrator with the information provided in this message.

ANS1450W The -FILENAME option was specified without a file name. Output will be written to *filename*.

Explanation

The -FILENAME option was specified, but the file name was omitted.

System action

The output is written to the default file.

User response

Reissue the command and specify a valid file name, or use the information that was written to the default file.

ANS1453W

The IMAGEGAPSIZE option is not supported for non-NTFS file systems. The entire volume will be backed up.

Explanation

None.

System action

The entire volume is backed up.

User response

Refer to the client manual for additional information regarding the IMAGEGAPSIZE option.

ANS1454W Used blocks information could not be obtained for *name*. The entire volume will be backed up.

Explanation

None.

System action

The entire volume is backed up.

User response

Check the client error log for any other messages that might help identify the problem. Try the operation again. If the problem persists, contact IBM technical support for further assistance.

ANS1455E	The value of the -vmname
	option ' <i>vmname-option-value</i> '
	would result in the restoration of
	multiple virtual machines with the
	same name. Use the keywords
	'*', <time>, or <timestamp> to</timestamp></time>
	differentiate the restored virtual
	machine names.

Explanation

The virtual machine restore command specified two or more virtual machines. The value of the -vmname option would result in the restored virtual machines having the same name.

System action

The restore was stopped.

Use the keywords '*', '<time>', or '<timestamp>' in the -vmname option so that each virtual machine is restored with a different name. If the -vmname option is not specified, each virtual machine is restored with the original name.

ANS1458I OBF file for volume *name* is too small for server-free data transfer.

Explanation

The OBF file for volume is very small to initiate a server-free data transfer. Hence this file will not be transferred via a server-free data path.

System action

Processing continues.

User response

None.

ANS1459E

VSS Automated System Recovery (ASR) failed.

Explanation

An error occurred while performing VSS Automated System Recovery (ASR). Check dsmerror.log for more information.

System action

Processing stops.

User response

Ask your system administrator to check the error log.

ANS1461E Error processing 'filespace namepath-namefile-name': unsupported encryption type.

Explanation

The files you are trying to restore or retrieve have been backed up or archived by a later version of the IBM Storage Protect client. The file encryption method is not supported by the current client.

System action

Object skipped.

User response

Restore or retrieve the file with the most recent version of the IBM Storage Protect client.

ANS1463E Unexpected error in cryptography library.

Explanation

There was an unexpected error in the cryptography library. See the error log for more information.

System action

processing stops.

User response

Check the error log for ANS1467E to determine the cause of failure. Verify you IBM Storage Protect client is installed properly. If needed, reinstall client and/or API. If the problem still exists, contact IBM Storage Protect technical support.

```
ANS1464S Cannot load ICC encryption library.
```

Explanation

The process is using a cryptography library which is installed automatically with the client and is being loaded at runtime. The client cannot proceed if the library is not loaded.

System action

Client exits.

User response

Check the error log for ANS1467E to determine the cause of failure. Verify your IBM Storage Protect client is installed properly. If needed, reinstall the client and/or API. If the problem still exists, contact IBM Storage Protect technical support.

```
ANS1465E Conflicting options ERRORLOGMAX
and ERRORLOGRETENTION were
specified.
```

Explanation

Values were specified for both the **ERRORLOGMAX** and the **ERRORLOGRETENTION** options. These options are mutually exclusive.

System action

Processing stops.

User response

Specify a nonzero value for the **ERRORLOGMAX** option if you want the error log to wrap when it reaches the specified maximum value. Use the **ERRORLOGRETENTION** option if you want the error log limited in size on a time-based schedule.

ANS1466E Conflicting options SCHEDLOGMAX and SCHEDLOGRETENTION were specified.

Explanation

Values were specified for both the SCHEDLOGMAX and the SCHEDLOGRETENTION options. These options are mutually exclusive.

System action

Processing stops.

User response

Specify a nonzero value for SCHEDLOGMAX if you wish to have the IBM Storage Protect scheduler log wrap when it reaches the specified maximum value. Use SCHEDLOGRETENTION if you wish you have the scheduler log limited in size on a time-based schedule.

ANS1467E ICC routine *icc-routine* returned: majRC = *majRC*, minRC = *minRC*, desc = '*desc*'.

Explanation

There was an error within an ICC cryptography library. This message reports return codes and problem description which can be used by IBM Storage Protect technical support personnel to determine the cause of the error.

System action

Client exits.

User response

Verify you IBM Storage Protect client is installed properly. If needed, reinstall client and/or API. If the problem still exists, contact IBM Storage Protect technical support.

ANS1468E

Backing up Automated System Recovery (ASR) files failed. No files will be backed up.

Explanation

An error occurred while backing up the files needed for Automated System Recovery (ASR). No files were backed up.

System action

Processing stops.

User response

Ask your system administrator to check the error log. Verify that the Windows account from which you are running this command has administrator authority and try the command again.

```
ANS1469E Error processing 'filespace
namepath-namefile-name'; invalid
encryption key.
```

Explanation

The key you entered does not match the key that was used to encrypt the file during backup. The file can not be restored unless the matching key is entered.

System action

processing stops.

User response

Try the restore operation again and provide the correct key.

```
ANS1470E Unable to load GPFS
functions needed for ACL and
extended attributes support: skip
path_name
```

Explanation

The GPFS functions that handle the GPFS ACL and extended attributes were not loaded.

System action

The object is skipped. Processing continues with the next object.

User response

Ensure that the GPFS software is installed on the system and try the operation again. On Linux, iensure

that there has been an appropriate symbolic link created in /usr/lib/ directory for the GPFS libgpfs.so shared library.

ANS1471E ASR system information file creation failed. ASR backup is unsuccessful.

Explanation

An error occurred while creating the system information file (asr.sif) needed for Automated System Recovery (ASR). The ASR backup is unsuccessful.

System action

Processing stops.

User response

Ask your system administrator to check the error log. Verify that the Windows account from which you are running this command has administrator authority and that you have access to the system object staging directory <system drive> :\adsm.sys. Try the command again.

ANS1472E Could not add entry to the ASR system information file. ASR backup is unsuccessful.

Explanation

An error occurred while adding an entry to the system information file (asr.sif) needed for Automated System Recovery (ASR). The ASR backup is unsuccessful.

System action

Processing stops.

User response

Ask your system administrator to check the error log. Verify that the Windows account from which you are running this command has administrator authority and try the command again.

ANS1473E Session rejected: TCP/IP connection failure for Shared Memory

Explanation

An attempt to connect to the local server using the Shared Memory protocol has failed during initial TCP/IP communications. This error can occur if the server is not listening on the correct port, or if the server is down.

System action

Session rejected. Processing stopped.

User response

Retry the operation, or wait until the server comes back up and retry the operation. If the problem continues, see your system administrator for further help.

```
ANS1474E An error occurred using the Shared
Memory protocol
```

Explanation

An error has occurred while reading or writing data through the Shared Memory communications protocol.

System action

IBM Storage Protect cannot complete the requested operation.

User response

Check the trace log for additional information and retry the operation. If the problem continues, see your system administrator for further help.

ANS1475E Insufficient authority to connect to the shared memory region

Explanation

The user issuing the command does not have authority to connect to the shared memory segment. When the shared memory segment is created by the server, it will be owned by the effective uid of the server process (dsmserv). Only processes running under this uid or root will be allowed to connect to the segment (and thus to the server).

System action

The session is rejected and processing stops.

User response

Run the command under the uid of the processing running dsmserv, if possible. Otherwise contact your system administrator for further help.

ANS1476E CLUSTERNODE is set to YES but the Cluster Information Daemon is not started.

The HACMP Cluster Information Daemon must be started in order to specify the CLUSTERNODE option.

System action

Processing ends.

User response

Start the HACMP Cluster Information Dameon.

ANS1477E CLUSTERNODE is set to YES but the cluster load library is not valid.

Explanation

The load library that the operating system provides to obtain the cluster name is not valid. A possible cause is an out-of-date load library which does not contain the proper routines this product expects.

System action

Processing ends.

User response

Ensure that the latest cluster software is installed on the system.

ANS1478E CLUSTERNODE is set to YES but the cluster software is not available on this system.

Explanation

The load library that the operating systems provides to obtain the cluster name is not available on this system.

System action

Processing ends.

User response

Ensure that the cluster software is installed on the system.

ANS1479E CLUSTERNODE is set to YES but this machine is not a member of a cluster.

Explanation

This machine is not a member of a cluster node. Possible causes are that the cluster service has not been configured correctly, or that the cluster is in the process of initialization.

System action

Processing ends.

User response

Ensure that the cluster software is configured properly. If the cluster is in the process of initialization, retry the operation at a later time.

ANS1480E CLUSTERNODE is set to YES but the cluster service is not enabled on this system.

Explanation

The cluster service has not been enabled on this system.

System action

Processing ends.

User response

Enable the cluster service on the system.

ANS1481E	The CLUSTERNODE option is not
	supported on this system.

Explanation

This option is not supported on this system.

System action

Processing ends.

User response

Disable the CLUSTERNODE option in the local options file.

```
ANS1482E An unexpected error (retcode)
occurred while the program was
trying to obtain the cluster name
from the system.
```

Explanation

An unknown error occurred while the program was trying to obtain the cluster name from the cluster service. The error code is the reason code provided directly from the cluster service being used in this operating system environment.

System action

Processing ends.

User response

Consult the documentation for your clustering software for an explanation of the reason code. Insure that your clustering service is operational, then try the IBM Storage Protect operation again.

ANS1483I Schedule log pruning started.

Explanation

The schedule log pruning function has begun.

System action

The schedule log is pruned.

User response

None.

ANS1484I

Schedule log pruning finished successfully.

Explanation

The schedule log pruning function completed with no errors.

System action

None.

User response

None.

ANS1487E An error occurred while backing up the WMI repository. The database will not be backed up.

Explanation

The Windows event log and error log might contain additional information related to this error.

System action

processing stops.

User response

Examine the Windows event log and error log for messages related to WMI. Ensure that the Windows Management Instrumentation service is started.

ANS1489E The WMI service failed to stop. No files will be restored.

Explanation

An error occurred while stopping the Windows Management Instrumentation (WMI) service. The database will not be restored.

System action

processing stops.

User response

Examine the Windows event log and client error log for messages related to Windows Management Instrumentation (WMI). You might need to quiesce WMI activity or reboot the machine in order to free resources which are preventing the WMI service from stopping.

```
ANS1490W File specification 'file-spec'
ignored. A file list has already
been specified.
```

Explanation

A non-option argument (file specification) was encountered after the -FILELIST has been processed.

System action

The argument is ignored.

User response

You may have either a -FILELIST or explicit file specifications on this command, but not both.

```
ANS1492S Invalid virtual mountpoint
file_space_name: File not found.
```

Explanation

The specified **VIRTUALMOUNTPOINT** option in the system options file is invalid because it could not be found in the file system.

System action

The process attempts to continue the current operation.

User response

Check the virtual mountpoint in the system options file and make sure it exists in the file system. Retry the operation.

ANS1493S Invalid virtual mountpoint file_space_name: Access denied.

Explanation

The specified VIRTUALMOUNTPOINT option in the system options file is invalid because access to it is denied.

System action

The process attempts to continue the current operation.

User response

Check the valule of the VIRTUALMOUNTPOINT option in the system options file and make sure that the virtual mount point is accessible. Retry the operation.

ANS1494S Invalid virtual mountpoint file_space_name: Symbolic link.

Explanation

The specified VIRTUALMOUNTPOINT option in the system options file is invalid because it is a symbolic link and the FOLLOWSYMBOLIC option is not set.

System action

The process attempts to continue the current operation.

User response

Set the option FOLLOWSYMBOLIC to YES in the user options file. Retry the operation.

ANS1495S **Invalid virtual mountpoint** file_space_name: Other error, rc = return code.

Explanation

The specified **VIRTUALMOUNTPOINT** option in the system options file is invalid.

System action

The process attempts to continue the current operation.

User response

Make sure the virtual mountpoint is a directory and

ANS1496W	Duplicate include/exclude option 'option file-name' found while processing the client options file. This might produce unexpected results.
	results.

Explanation

IBM Storage Protect found a duplicate statement while processing the client options file, which might produce unexpected results.

System action

Processing continues.

User response

Verify if you obtained the desired results. If not, you need to correct the client options file by removing the duplicate option statement.

ANS1497W	Duplicate include/exclude option
	<i>'option file-name'</i> found while
	processing the client options
	passed by the server.
	This might produce unexpected
	results.

Explanation

IBM Storage Protect found a duplicate statement while processing the client options by the server, which might produce unexpected results.

System action

Processing continues.

User response

Verify if you obtained the desired results. If not, you need to correct either the client options file or the client options passed by the server.

ANS1498E The IIS services failed to stop. No files will be restored.

Explanation

An error occurred while stopping the Internet Information Services (IIS) services. The metabase will not be restored.

System action

Examine the Windows event log and client error log for messages related to Internet Information Services (IIS). You might need to quiesce IIS activity or reboot the machine in order to free resources which are preventing the IIS service from stopping.

ANS1499E Creation of table of contents failed.

Explanation

A failure occurred on the server during creation of the table of contents.

System action

The table of contents was not created.

User response

This abort code indicates there was a problem creating a table of contents on the server. The sysadmin will need to consult the activity log on the server to determine the cause.

ANS1500E The dsmtca module is not found in the installation directory.

Explanation

IBM Storage Protect cannot find the dsmtca module in the appropriate directory.

System action

Processing ends.

User response

Reinstall the product.

ANS1501E The dsmtca execution/owner permissions are invalid

Explanation

The dsmtca execution/owner permissions are invalid.

System action

IBM Storage Protect ends.

User response

Have your system administrator check the installation instructions for the client to ensure that the dsmtca permissions are set correctly.

ANS1502E Access to run the the dsmtca or

dsmenc module is denied.

Explanation

The user of the backup-archive client does not have permission to run the dsmtca or dsmenc module.

System action

Processing ends.

User response

See your system administrator.

ANS1503E	Valid password not available for
	server ' <i>server-name</i> '.
	The administrator for your system
	must run the backup-archive
	client and enter the password to
	store it locally.

Explanation

The file containing the stored password for the specified server *server-name* is unavailable.

System action

Processing ends.

User response

The administrator for your system must set and store a new password.

ANS1504E Error starting the dsmtca or dsmenc process.

Explanation

An error has occurred starting the dsmtca or dsmenc process; specifically, the fork() function has failed.

System action

Processing ends.

User response

Probable system error. If the problem persists, restart the workstation.

ANS1505W Performing image backup of the entire volume for volume name. The IMAGEGAPSIZE option value of image gap size is being ignored as this level of the operating system does not support used block image backup. Please upgrade to AIX 5.3 Maintenance Level 7 or later in order to perform used block image backup.

Explanation

AIX 5.3 Maintenance Level 7 or later has some necessary fixes that are required to support used block image backup.

System action

The entire volume is backed up.

User response

Please upgrade to AIX 5.3 Maintenance Level 7 or later in order to perform used block image backup.

ANS1506E The IBM Storage Protect dsmtca received an invalid request.

Explanation

The dsmtca or dsmenc process was invoked by the backup-archive client and received an unknown request argument in the call.

System action

Processing ends.

User response

It is possible that the dsmtca or dsmenc process was mistakenly invoked by a process other than the backup-archive client. If that is not the case, then this is an internal error. If the problem recurs, contact your IBM service representative.

ANS1507E This action requires IBM Storage Protect administrative authority on this system.

Explanation

An activity has been attempted that must be performed by the IBM Storage Protect administrator (for example, open registration, file space delete or password update).

System action

Processing ends.

User response

If the activity is required, the administrator for this system must perform it.

ANS1508E Error allocating semaphores.

Explanation

An error has occurred because the semaphores you are attempting to allocate have become insufficient.

System action

Processing ends.

User response

Ask your system administrator for assistance, and possibly increase the number of semaphores in your system.

ANS1509E Error setting semaphore value or waiting on semaphore.

Explanation

An error has occurred while attempting to set or wait on a semaphore.

System action

Processing ends.

User response

Probable system error. If the problem persists, restart the workstation.

```
ANS1510W The specified backupset either
does not exist, or does not contain
file data.
```

Explanation

The specified backupset either does not exist, or does not contain file data for the node name specified. The restore backupset command is limited to backupsets that contain file data. To restore an image backup from a backupset, use the restore image command.

System action

Processing stopped.

User response

If an incorrect backupset name was specified, try the command again with the correct backupset name. If you are trying to restore an image from a backupset, refer to the restore image command for the correct syntax.

ANS1511I Invalid Restore session number entered. Try again.

Explanation

You entered a number not shown in the list of restartable restores. The number you entered is either less than one or greater than the highest item number displayed.

System action

Client prompts for a valid selection.

User response

Enter a number from the list or 'Q' to quit.

ANS1512E Scheduled event '*event*' failed. Return code = *value*.

Explanation

One or more error conditions were encountered that prevented the schedule from completing successfully. This message is preceded by other messages that indicate the specific problems encountered during the operation.

System action

Scheduled event failed.

User response

Check the schedule and error log files for the messages that specify what problems were encountered during the operation. Correct the conditions that caused those messages to be issued. The specific corrective actions will depend on the specific errors encountered.

For more information about return codes, search for "client return codes" in the product information (www.ibm.com/support/knowledgecenter/SSGSG7/).

ANS1513E The object '*object_name*' is skipped from rename. *Error_condition*.

Explanation

IBM Storage Protect skips the specified object from renaming because the object with the same long name but with different attributes exists on the server.

System action

The backup operation continues. The specified object will expire during the next incremental backup.

User response

The object is skipped if one of the following condition occurs:

The long name object(LN) has a more recent insert date than the short name object(SN).

The management classes for LN and SN do not match.

The copy groups for LN and SN do not match. LN and SN have different owners.

The creation date for LN and SN do not match.

The short name attribute for LN does not match SN.

If you are unable to determine what is wrong, report the problem to your service representative.

ANS1514W Encryption key passwords are not the same.

Explanation

The key passwords are different.

System action

The process allows you to try again.

User response

Enter the correct password.

ANS1515E Loading a table of contents failed.

Explanation

A failure occurred on the server during loading of the table of contents.

System action

The table of contents was not loaded.

User response

This abort code indicates there was a problem loading a table of contents on the server. The sysadmin will need to consult the activity log on the server to determine the cause.

ANS1519E Your node does not have permission to delete backup files

The server does not allow your node to delete backup files.

System action

The process did not delete the backup files.

User response

See your system administrator.

ANS1520E Failure writing to the IBM Storage Protect error log: errno = errnovalue,

Explanation

A failure was encountered when writing to the dsmerror log or dsierror log. The system set the error code *errno-value*. It is possible that no space is available at the given log location.

System action

Processing terminates.

User response

Set the DSM_LOG (or DSMI_LOG) environment variable to a directory with adequate space to write the log data.

ANS1521E Failure writing to a IBM Storage Protect log or log-related file: *file*name, errno = errno-value, reason

Explanation

A failure was encountered when writing to one of the log files or a related file named *file-name*. The system set the error code *errno-value*. *reason* is the system explanation of that error code. Among other things, it is possible that no space is available at the given log location.

System action

Processing terminates.

User response

Set the DSM_LOG (or DSMI_LOG) environment variable to a directory with adequate space to write the log data.

ANS1522W	The type of <i>filespace</i> file system
	is too old and only restore can be
	performed

Explanation

The file system is old only restore is supported by backup-archive client

System action

Only restore can be performed for this file system.

User response

This file system is not supported anymore by Apple, so only restore operation can be performed for this file system.

```
ANS1523E An error occurred while connecting to TSA/SMDR service.
```

Explanation

An error was encountered during a call to the TSA/ SMDR service. This message usually follows previous messages that contain more specific information about the problem.

System action

Processing stopped.

User response

Refer to previous messages in dsmerror.log for further information. If those messages are not helpful in identifying the cause of the problem, see your system administrator for further assistance.

```
ANS1528I The process is converting the
log-file from continuous (pruning)
mode to wrapping mode. This
process may take several minutes.
```

Explanation

The *log-file* was previously in continuous mode where the only size control was through the use of the **ERRORLOGRETENTION** or **SCHEDLOGRETENTION** option. This is the first occasion where the **ERRORLOGMAX** or **SCHEDLOGMAX** option is specified for this log, so its format must be changed and old data saved.

System action

Transition processing continues.

None.

ANS1529I The process is converting the log-file from wrapping mode to continuous (pruning) mode. This process may take several minutes.

Explanation

The *log-file* was previously in wrapping mode where the size control was through the use of the **ERRORLOGMAX** or **SCHEDLOGMAX** option. This is the first occasion where the **ERRORLOGMAX** or **SCHEDLOGMAX** option is not specified for this log, so its format must be changed and old data saved.

System action

Transition processing continues.

User response

None.

ANS1530I

Explanation

This is just a progress report to let you know the process is still ongoing.

count log records processed.

System action

Transition processing continues.

User response

None.

ANS1532E Proxy Rejected: Proxy authority has not been granted to this node.

Explanation

The node has not been granted proxy authority to access the node named by the ASNODENAME option. The IBM Storage Protect administrator must first grant proxy authority.

System action

The IBM Storage Protect operation ends.

User response

The IBM Storage Protect server administrator must grant proxy authority for this node. See the administrator command "Grant Proxynode".

ANS1533E Proxy Rejected: The node name you specified in the ASNODENAME option is locked.

Explanation

The IBM Storage Protect administrator has locked the node you specified as the ASNODENAME option.

System action

The IBM Storage Protect operation ends.

User response

The IBM Storage Protect server administrator must unlock the node before you can access it. Try the operation later, or check with your IBM Storage Protect administrator.

```
ANS1534E Proxy Rejected: The IBM Storage
Protect server has run out of
memory.
```

Explanation

There is not enough memory available to allow this operation to continue.

System action

Current operation has been cancelled.

User response

Try the operation again. If the problem continues, see your system administrator to increase the amount of memory of the server.

ANS1535E Proxy Rejected: The ASNODENAME and NODENAME options have the same value.

Explanation

The **ASNODENAME** and **NODENAME** options cannot have the same value.

System action

The current operation is cancelled.

User response

Use the **ASNODENAME** option only to access another node. It is not necessary to set the **ASNODENAME** option to access your own node. Remove the **ASNODENAME** option from your option file unless you are actually trying to access a node that you have been granted authority to access with the administrative command "Grant Proxynode".

ANS1536E Proxy Rejected: The server has an internal error.

Explanation

The client cannot proxy to the node named by the **ASNODENAME** option because of an internal server error.

System action

Current operation has been cancelled.

User response

See your system administrator immediately.

ANS1537E The ASNODENAME option is not valid with the FROMNODE option.

Explanation

None.

System action

Processing stops.

User response

Remove the ASNODENAME option from the options file or do not use the FROMNODE option.

ANS1538E The operation that is being attempted cannot be invoked using the ASNODENAME option.

Explanation

None.

System action

Processing stops.

User response

Remove the ASNODENAME option and retry the operation.

ANS1539E The ASNODENAME option cannot be used with the CLUSTERNODE option.

Explanation

None.

System action

Processing stops.

User response

Remove the ASNODENAME option and retry the operation.

ANS1540E The option '*option-name*' requires a tag enabled data mover.

Explanation

The client option 'VMTAGDATAMOVER' must be set to YES so that IBM categories and tags can be applied to virtual machines. The active data mover is not a tag enabled data mover.

System action

The data mover operation stops.

User response

Enable tag support on this data mover by setting the 'VMTAGDATAMOVER' option to 'YES' then retry the operation.

ANS1541E	The operation requires a tag
	enabled data mover.

Explanation

The client option 'VMTAGDATAMOVER' must be set to YES so that IBM categories and tags can be applied to virtual machines. The active data mover is not a tag enabled data mover.

System action

The data mover operation stops.

User response

Enable tag support on this data mover by setting the 'VMTAGDATAMOVER' option to 'YES' then retry the operation.

ANS1544E An error in WAS processing has occurred.

Explanation

None.

System action

None

116 IBM Storage Protect: Client Messages and Application Programming Interface Return Codes

Run the following command to see the nodes that can be backed up:

dsmc query was -wastype=local Make sure the results are correct for your environment, then try the operation again. If the problem persists, contact IBM Storage Protect technical support for further assistance.

ANS1545W IT22692: logical file sizes don't match: (migrated) migrated_file_size != (local) local_file_size for (file_path)

Explanation

The dsmreconcile command is run in APAR IT22692 issue detection mode ('testflag HSM_IT22692_DETECTION' specified in the dsm.opt). In this mode, this warning message is reported for each file that was potentially affected by APAR IT22692 issue.

System action

The reconciliation processing proceeds with next object.

User response

Wait till the reconciliation processing completes, then run the following corrective actions for each file identified by this warning: - if there is backup copy, restore the backup copy overwriting the affected file: root> dsmc restore /affected_file -repl=yes - if there is no backup copy, unlink the affected file(s) and restore appropriate stub(s) using the dsmmigundelete command: root> rm /affected_file1 /affected_file2 / affected_file_n root> dsmmigundelete /HSM_fs - to make sure the rest of the premigrated files won't eventually contain file data corrupted by IT22692, restub all existing premigrated files: root> dsmmigrate -stubpremigrated -R /HSM_fs

ANS1546W IBM Storage Protect failed to lock the WebSphere configuration repository.

Explanation

None.

System action

The lock of the WebSphere configuration repository fails.

User response

Ensure that the WebSphere server is running. If the server is already running, ensure that the repository is unlocked. Ensure that you are backing up the correct node. To see a list of available nodes that can be backed up, enter: 'dsmc q was -wastype=local'.

ANS1547W IBM Storage Protect failed to unlock the WebSphere Configuration Repository.

Explanation

None.

System action

The unlock of the WebSphere Configuration Repository fails.

User response

Make sure that the WebSphere server is running. If the repository is locked, then unlock it and try the operation again. Ensure that the correct node is being backed up. To see a list of available nodes that can be backed up, run: 'dsmc q was -wastype=local'.

ANS1548E A supported version of WebSphere is not installed on this machine.

Explanation

A supported version of WebSphere is not installed on this machine. The only version of WebSphere that is supported is 5.0.x.

System action

None

User response

Install WebSphere 5.0 on the machine.

ANS1549E	No application server instances
	were found. Unable to perform
	backup.

Explanation

The application server is not installed on this machine.

System action

Backup is not performed.

Install the application server.

ANS1550E No network deployment manager instances were found to back up.

Explanation

Deployment manager is not installed on this machine.

System action

Back up is not performed.

User response

Install the network deployment manager.

ANS1551E The maximum number of search responses was exceeded.

Explanation

The local file system search results exceeded the maximum allowed.

System action

Processing stops.

User response

Refine the search criteria to return fewer results or increase the configured maximum.

ANS1552E The local file system search timed out.

Explanation

The local file system search did not complete in the allotted amount of time.

System action

Processing stops.

User response

Refine the search criteria or increase the configured timeout.

ANS1553W The user name and password that have been provided to Data Protection for WebSphere are invalid.

Explanation

None.

System action

Data Protection for WebSphere cannot run.

User response

Run the dsmc set WASPassword command to set the WebSphere security user name and password.

ANS1556E Setting the WAS user and password failed.

Explanation

Password validation for the WAS user and password failed.

System action

WAS password validation fails.

User response

Rerun the set WASPassword command with the correct values for user and password.

ANS1557W The WAS Server was not running, and the password file was saved without validation.

Explanation

If the WAS server is down, then it is not possible to connect to the server and validate the user-entered password. The password has still been saved, but no validation has been performed.

System action

The set WAS password command did not validate the password. The password has still been saved, but no validation has been performed. The password may be incorrect.

User response

There are two options:

- Try a backup. If the backup performs a failover, and there is a incorrect password message in the error log, then the password that was entered is incorrect.
- Start the WAS server and rerun the set password command. Since the server is now up, validation will be performed as normal and the user notified if a good/bad password was entered.

ANS1560W The WebSphere server is not running.

Explanation

The WebSphere server is not running. The WAS server is running for backup operations.

System action

The WebSphere server is not running.

User response

Start the WAS server and run the backup again.

ANS1562E WAS Restore failed during EAR Expansion.

Explanation

EAR Expansion is performed for a WebSphere Application server after the files have been restored.

System action

WAS restore fails.

User response

Run the restore again.

ANS1565E No WebSphere EARExpander was found. Copy the EARExpander tool from the base WebSphere bin directory to the instance bin directory, then run the restore operation again.

Explanation

The EAR files are expanded for an instance of an Application server and the EARExpander tool does not exist in the instance bin directory.

System action

No WebSphere EARExpander found.

User response

Copy the WAS EARExpander tool from the base install's bin directory to the bin directory of the instance. Then run the WAS restore operation again, after the EARExpander tool has been copied.

ANS1566E The version of WebSphere on the machine does not match the version of WebSphere that was backed up. These versions must match for a WAS restore operation.

Explanation

The version of WebSphere on the machine does not match the version of WebSphere that was backed up. These versions must match for a WAS restore operation.

System action

The WAS restore operation fails.

User response

Install the correct version of WebSphere on the machine before performing the restore operation.

ANS1568E The client acceptor attempted to register it's tcpport and tcpip address without using the TCPCADADDRESS option.

Explanation

The client acceptor sent the port and address information to the server, however, there was a problem registering the information with the server. The problem occurred because no default value for the tcpip address was provided. The server was unable to determine a default value for the tcpip address because the communication method was not tcpip.

System action

The server cannot register the information for the client acceptor. client acceptor processing will continue, but some functions of the client acceptor may not be working properly.

User response

Use TCPCADADDRESS in the client option file to indicate the proper TCP/IP address for this client acceptor.

ANS1569E The client acceptor attempted to register it's tcpport and tcpip address but the TCP/IP address resolved to the loopback address and was rejected by the server.

Explanation

The client acceptor sent the port and address information to the server, however, there was a problem registering the information with the server. The problem occurred because the server detected that the address provided resolved to the loopback address.

System action

The server did not register the information for the client acceptor. client acceptor processing will continue, but some functions of the client acceptor may not be working properly.

User response

Use TCPCADADDRESS in the client option file to indicate the proper TCP/IP address for this client acceptor. Loopback address is not valid.

ANS1570E Registering this instance of the client acceptor with the server failed. The client acceptor process continues.

Explanation

The client acceptor failed to register address information to the server due to an error.The message immediately preceding this message should indicate the problem more precisely.

System action

The server did not register the information for the client acceptor. client acceptor processing continues, but some functions of the client acceptor might not work properly.

User response

Review the messages immediately preceding this message to help determine what error occurred.

ANS1571E The *time-option* option cannot be used without specifying the *date-option* option

Explanation

If the to/from/pit time options is specified then the corresponding to/from/pit date MUST also be specified.

System action

Processing stopped.

User response

Either remove the to/from/pit time option or add the corresponding to/from/pit date option.

ANS1572E	An unexpected error was received from the server query, RC= <i>re</i> <i>tcode</i> .

Explanation

An unexpected error was received by the client. This could be caused by network problems or a programming error.

System action

Current operation has been cancelled.

User response

Verify that your communication path is functioning properly and try the operation again. If the problem persists, contact your IBM Storage Protect administrator for further assistance.

ANS1573E FROMDATE and TODATE cannot be used with PITDATE.

Explanation

The PITDATE option specifies different and conflicting date selection criteria from the FROMDATE and TODATE options. Therefore these options cannot be combined.

System action

The restore operation is not performed.

User response

Determine whether you require the functionality of PITDATE **or** FROMDATE and TODATE, then try the operation again. If you want to restore files as of a certain date and time, use PITDATE and PITTIME. If you want to restore files from a given range of dates, use FROMDATE, TODATE, FROMTIME, and TOTIME. Refer to the IBM Storage Protect client manual for your operating system for additional information about these options.

ANS1574E Journal Query Failed.

Explanation

The journal daemon was unable to process the requested journal query.

System action

Journal backup processing is interrupted.

Retry the backup, check the journal daemon errorlog for the cause of the failure. Backup of other file systems in the domain will continue.

ANS1575E Journal Daemon Communications Error.

Explanation

An error occurred communicating with the journal daemon.

System action

Journal backup processing is interrupted.

User response

Retry the backup, check the journal daemon and client errorlogs for the cause of the failure.

ANS1577I The Windows console event handler received a '*event*' console event.

Explanation

A console event was received by one of the IBM Storage Protect processes or programs. The following events can be received:

• Ctrl-C - This indicates either the user entered the ctrl-c sequence or that one of the Windows services was stopped.

System action

None.

User response

None.

ANS1578EThe specified path '*pαth*' is not
valid for backup or archive.

Explanation

The specified path is a special file system or part of a special file system. Special file systems contain dynamic information generated by the operating system and should not be backed up or archived. Refer to the IBM Storage Protect client manual for a complete list of special file systems for your operating system.

System action

Processing continues if there are other file systems to back up.

User response

Do not specify special file systems for backup or archive.

ANS1579E	GSKit function func-name failed
	with error-code: session

Explanation

A GSKit function has failed with the specified error code.

System action

Processing stopped

User response

Make sure you have configured the key database for SSL communication as described in the documentation. Possible issues could be failure in TLS handshake due to client and server not agreeing on a protocol. If the problem persists, contact IBM Storage Protect customer support.

ANS1580W An Include.Fs statement with performance algorithm set already exists for the drive specified. Do you want to replace the statement?

Explanation

The user tried to create a duplicate Include.Fs entry on a drive that already has a performance algorithm associated with it. This is applicable to the Preference Editor on the MFC GUI

System action

The user can replace the statement with the new one or they can cancel out of this operation

User response

The user is prompted to replace the statement with the new one or they can say No to cancel out of this operation.

ANS1581W 'object-name' was restored as 'temp-name'. A reboot is required to complete the restore.

This is a system file restored and could not be immediately replaced. The file will be replaced during the next reboot of the operating system. It is important to note that until the reboot occurs, the changes will not be in effect.

System action

The client restored the file with a temporary name, and instructed the operating system to replace the original file with the restored file during the next boot of the operating system.

User response

Reboot the machine as soon as possible after the restore operation ends.

ANS1582E The web client is no longer supported when connecting to IBM Storage Protect V7.1.8 or V8.1.2 and later servers.

Explanation

The web client functionality is no longer supported and is unavailable for connecting to IBM Storage Protect V7.1.8 or V8.1.2 and later servers.

System action

Processing stopped

User response

Use one of the other supported client interfaces to perform your IBM Storage Protect operations. Refer to IBM Storage Protect documentation for information on the supported client interfaces.

ANS1583E The Hardware Utility plug-in module was not found or could not be loaded.

Explanation

Processing stops.

System action

None.

User response

Run the "**dsmc show plugins**" command at the command-line client prompt to see the available plug-ins on the system and verify the path which

is being used to load the plug-ins. If the plug-in path is available and the Hardware Utility plug-in, libPiHDW.a, is present, ensure that the **LIBPATH** variable is set to the Hardware product's library path. For example, LIBPTH=/usr/opt/db2_08_01/lib.

ANS1584E Error loading system library 'libdevmapper.so' required for image operations for LVM2 volumes.

Explanation

The system library libdevmapper.so required for LVM2 image operations could not be loaded. This error can occur when the library does not exist on the system, or the library is an earlier level than is required. This error also occurs when the library can not be opened by the IBM Storage Protect clienti process.

System action

The image operations for LVM2 volumes are not available.

User response

Check the installed packages and the library versions on the system. If correct versions are installed, check for access related issues. If the system does not have these libraries installed, contact your Linux OS distributer. Also, refer to Technote 1452629: https://www.ibm.com/support/ docview.wss?uid=swg21452629

ANS1587W Unable to read extended attributes for object object-fullname due to errno: errno-value, reason: errno-explanation

Explanation

The extended attributes of the object could not be read. The system set the error code errno-value and the reason errno-explanation. If the reason errnoexplanation is either "access denied" or "permission denied", the current user does not have permission to read the extended attributes of the object.

System action

The object is skipped. Processing continues with the next object.

User response

The error is expected if the operation tries to read extended attributes of an object that you do not own or do not have access to. If the reason indicates an input/output error, perform the file system consistency check procedure and try the operation again. If the problem persists, contact IBM technical support for further assistance.

ANS1588W I/O error reading file attribute: attr-name for: file-name. errno = errno-value,

Explanation

The attribute *attr-name* of the file *file-name* could not be retrieved. The system set the error code *errno-value*. If the reason given is "access denied," the current user does not have permission to read the file attributes.

System action

Processing continues without backing up the specified file attribute.

User response

Correct the condition causing the physical error.

ANS1589W Unable to write extended attributes for object-full-name due to errno: errno-value, reason: errno-explanation

Explanation

The extended attributes of the object could not be written. The system set the error code errno-value and the reason errno-explanation. If the reason is either "access denied" or "permission denied", the current user does not have permission to write the extended attributes of the object.

System action

Processing continues without restoring the extended attributes.

User response

The error is expected if the operation tries to write extended attributes to an object that you do not own or do not have access to. If the reason indicates an input/output error, perform the file system consistency check procedure and retry the operation. If the problem persists, contact IBM technical support for further assistance.

ANS1590W I/O error writing file attribute: attr-name for: file-name. errno = errno-value,

Explanation

The attribute *attr-name* of the file *file-name* could not be set. The system set the error code *errno-value*. If the reason given is "access denied," the current user does not have permission to set the file attributes.

System action

Processing continues without restoring the specified file attribute.

User response

Correct the condition causing the physical error.

ANS1592E Failed to initialize SSL protocol.

Explanation

The process was unable to initialize the SSL protocol. This could be because the node is in a strict 'sessionsecurity' state and the client certificate key database could not be found.

System action

Processing stopped

User response

Check for GSKit related messages in the error log. Make sure you have configured the key database for SSL communication as described in the documentation. You must manually import the client certificate by using the dsmcert utility. If the problem persists, contact IBM Storage Protect customer support.

ANS1593E Cannot open the key database.

Explanation

The process was unable to open the keyfile that is expected to contain the server certificate for SSL communications.

System action

Processing stopped

User response

Make sure you have configured the key database for SSL communication as described in the documentation. If the problem persists, contact IBM Storage Protect customer support.

ANS1594E

The key database password is incorrect or unavailable.

Explanation

The client was unable to open the certificate key database using the stored password, or the stored password could not be read.

System action

Processing stops.

User response

Make sure that you configure the key database for SSL communication as described in the Client Installation and User's Guide. Also make sure that the stash file, dsmcert.sth, is readable by the current user.

ANS1595E Bad server certificate.

Explanation

The process was unable to open SSL connection to server because of a bad certificate. This error usually occurs when the server certificate cannot be verified by the client.

System action

Processing stopped

User response

Make sure you have configured the key database for SSL communication as described in the documentation. Make sure to import the correct certificate from the IBM Storage Protect server you are trying to connect to.

ANS1596E SSL protocol is not supported.

Explanation

SSL protocol is not supported on this platform.

System action

Processing stopped

User response

Refer to IBM Storage Protect documentation for the list of supported platforms.

ANS1597E The -pick and -deltype=all options are not valid together.

Explanation

-deltype=all is used to delete an entire directory tree. You cannot use -pick to select individual objects from the tree. -pick is valid only with -deltype=active or -deltype=inactive.

System action

Processing stopped.

User response

Try the operation again with a valid combination of options.

If you want to delete an entire tree, use -deltype=all, but do not use -pick.

If you want to select which backup versions to delete, specify -deltype=active or -deltype=inactive, and use the -pick option. Also use -subdir=yes if you want the file selection to include files in subdirectories of the file specification.

See the client manual or command line help for additional information.

```
ANS1598E -deltype=all is not valid for this file
specification.
```

Explanation

-deltype=all is used to delete an entire directory tree. You must specify a fully wildcard directory when using -deltype=all.

System action

Processing stopped.

User response

Try the operation again with a valid combination of options.

If you want to delete all backup versions of an entire directory tree, use -deltype=all and a fully wildcarded file specification.

If you want to delete backup versions of partially qualified file names, use -deltype=inactive or -deltype=active. Also use -subdir=yes if you want to delete backup versions in subdirectories of the file specification.

See the client manual or command line help for additional information.

ANS1599E Cannot load SSL runtime library.

Explanation

IBM Storage Protect failed to dynamically load SSL runtime library necessary for SSL protocol

System action

Processing stopped

User response

Make sure IBM Storage Protect client is properly installed. Try to reinstall the client software. If the problem persists, contact IBM Storage Protect customer support.

ANS1600E Unable to load the Data Protection for Lotus Domino library.

Explanation

The Datt Protection for Lotus Domino library could not be loaded.

System action

Processing ends.

User response

Ensure that Domino plugin is properly configured and check the error log on the client machine for more information.

ANS1601E	The Domino plugin operation
	failed because of an internal error.

Explanation

A Domino plugin internal error has occurred.

System action

Processing ends.

User response

Check the error log on the client machine for more information.

ANS1602E The Domino plugin operation failed because the preferences file was not found.

Explanation

The Data Protection for Lotus Domino preference file could not be found.

System action

Processing ends.

User response

The Data Protection for Lotus for Domino configuration file (default name domdsm.cfg) could not be found. Check the error log on the client machine for more information.

ANS1603E The Domino plugin operation failed because of an internal TCP/IP error.

Explanation

A TCP/IP error has occurred.

System action

Processing ends.

User response

Check the error log on the client machine for more information.

ANS1604E The Domino plugin operation failed trying to start the dsmdomp address space.

Explanation

The dsmdomp address space could not be started. This is probably an installation error.

System action

Processing ends.

User response

Ensure that the lotus/bin directory has a symbolic link to the tools directory for dsmdomp and the lotus/ notes directory has a symbolic link to the dsmdomp executable. If the problem persists, contact your System Administrator for further assistance.

```
ANS1605E The Domino plugin operation
failed while initializing
communications with the
dsmdomp address space.
```

Explanation

The Domino plugin communication initialization failed.

System action

Processing ends.

The dsmdomp address space failed during its initialization. This is likely to be an installation error. Ensure that the lotus/bin directory has a symbolic link to the tools directory for dsmdomp and the lotus/ notes directory has a symbolic link to the dsmdomp executable. If the problem persists, contact your System Administrator for further assistance.

ANS1606E The Domino plugin operation failed while starting up the dsmdomp address space.

Explanation

The dsmdomp address space could not be started.

System action

Data Protection for Domino processing stops.

User response

The dsmdomp address space failed during its initialization. This is likely to be an installation error. Ensure that the lotus/bin directory has a symbolic link to the tools directory for dsmdomp and the lotus/ notes directory has a symbolic link to the dsmdomp executable. Examine the file /tmp/dsmdomp* for more information. If the problem persists, contact your System Administrator for further assistance.

ANS1607E A plugin found in the plugins library is not supported by the current level of the IBM Storage Protect client.

Explanation

The plugin is not loaded, and processing continues.

System action

The plugin is not loaded, and processing continues.

User response

This probably is an installation error. Ensure that the plugins directory contains valid plugin libraries, and that the correct level of the IBM Storage Protect client has been installed. If the problem persists, contact your System Administrator for further assistance.

ANS1608E Domino plugin operation failed with the following message: messsage

Explanation

A Domino plugin operation error occurred.

System action

Processing ends.

User response

Correct the error that caused the operation to fail.

ANS1609E Domino plugin process failed. The following messages are associated with the error. *messsage*.

Explanation

A Domino plugin operation error occurred.

System action

Processing ends.

User response

Correct the error that caused the operation to fail.

ANS1611E	A plugin operation failed because
	of an internal error.

Explanation

A plugin internal error has occurred.

System action

The plugin operation stops.

User response

If the error persists, run with tracing enabled and contact your System Administrator and IBM for further assistance.

```
ANS1612E The Domino plugin operation
failed because of a IBM Storage
Protect API error.
```

Explanation

An IBM Storage Protect API error occurred .

System action

Processing ends.

Check error log on the client machine for more information.

ANS1613E

>Could not load the IBM Storage Protect API.

Explanation

The IBM Storage Protect API could not be loaded.

System action

Processing ends.

User response

Check error log on the client machine for more information.

ANS1614E The Domino plugin 'Try and Buy' license has expired.

Explanation

The 'Try and Buy' license that was detected has expired.

System action

Processing ends.

User response

This product is no longer valid for use. A valid license must be obtained before running the product.

ANS1615E The Domino plugin operation failed due to a license error.

Explanation

Domino plugin license verification failed.

System action

Processing ends.

User response

Check the error log for further information.

ANS1616E The Domino plugin operation failed because the Lotus Domino API could not be loaded.

Explanation

The Lotus Domino API could not be loaded.

System action

Processing ends.

User response

Ensure the Lotus Domino Server is installed correctly.

ANS1617E The Domino plugin operation failed because of a Data Protection for Domino API error.

Explanation

A Data Protection for Domino API error occurred during a Domino plugin operation.

System action

Processing ends.

User response

For more details, view the following IBM Storage Protect error logs.

The API error log (dsierror.log) and the log of Data Protection for Domino activity (domdsm.log). The default location of these logs is the Data Protection for Domino installation directory.

The backup-archive client error log (dsmerror.log), the web client error log (dsmwebcl.log), and the log of scheduler activite (dsmsched.log). The default location of these logs is the backup-archive installation directory.

ANS1618E A Domino plugin operation is already in progress. Please wait for operation to complete.

Explanation

A Domino plugin operation is in progress.

System action

The Domino plugin operation stops.

User response

Please wait for the Domino plugin operation to complete before starting a new Domino plugin operation.

ANS1619E The IBM Storage Protect application client cannot work with the version of the Domino plugin you have installed.

The version of the Domino plugin currently installed on the system is older than the version used to build the IBM Storage Protect application client.

System action

Processing ends.

User response

Install a version of the Domino plugin at or later than the level of the IBM Storage Protect application client.

ANS1621E Failed to update backup attributes on server for local backup for 'file_space_namepath_namefile_na me', object id -'object_id':'object_id' return code 'return_code'.

Explanation

The process failed to update attributes for the named backup object on the server. The server may not reflect correct state of the backup.

System action

Processing continues.

User response

Check preceding error messages in error log for more information. Retry the operation. If problem continues, contact your IBM Storage Protect administrator.

ANS1622I Number of backup objects cleaned up on server: '*number*' number of local snapshot resources made available :'*number*'.

Explanation

While performing consistency check for server's database and the local repository maintained on the client system, reported inconsistencies were found. Inconsistent backups cannot be restored, therefore IBM Storage Protect deletes all inconsistent backup objects and frees the space occupied in the local repository.

System action

Processing continues.

User response

Check error log for further details on which objects on server were deleted. If numbers look unusually high check your configuration and if it continues, contact your IBM Storage Protect administrator.

ANS1623W Backup of NSF Db2 database was skipped. NSF Db2 databases not supported.

Explanation

This version of DP for Domino plugin does not support NSF Db2 databases.

System action

Backup of NSF Db2 databases is skipped.

User response

Exclude NSF Db2 databases from backup.

```
ANS1624E 'value' is an invalid value for
option 'option' for 'command'
command
```

Explanation

The specified option value is not valid in this context.

System action

The operation was stopped

User response

Specify a valid value for the option. Consult documentation for valid values.

ANS1626E	An unexpected error was
	encountered when processing a
	IBM Storage Protect operation
	using a hardware or snapshot
	function.
	IBM Storage Protect function
	name : <i>function-name</i>
	IBM Storage Protect function :
	function-desc
	IBM Storage Protect return code :
	TSM-rc
	IBM Storage Protect file : file-
	name (line-number)

Explanation

None.

System action

Processing stops.

User response

Contact the IBM Storage Protect administrator with the information provided in this message.

ANS1632I 'option name' not specified, defaults to 'deafult value'

Explanation

A value for the option is not spedified, default value wil be used.

System action

The operation continues using default value for the option

User response

To override the default, specify a valid value for the option. Consult documentation for valid values.

ANS1647E '*input spec*': Invalid input specification format.

Explanation

The specified input for this command is invalid.

System action

The operation stops.

User response

Verify that the syntax specified with the parameter is correct.

ANS1648W PREViewsize option value is greater than the specified stub size.

Explanation

The PREViewsize CLI option value specified must not be greater than the stub size for the file.

System action

Operation stopped. File skipped.

User response

Change the value of the PREViewsize accordingly.

ANS1649E

The option '*specified-option*' is inconsistent with the option '*other-option*'.

Explanation

The command failed because the the two options cannot be used at the same time.

System action

The command is stopped.

User response

Run the command and do not specify both options.

ANS1650I	Command: command-string

Explanation

The command string listed in the message was issued by the backup-archive client.

System action

This message is for auditing purposes only.

User response

This message is for auditing purposes only.

ANS1651I Backed Up: fshlll

Explanation

The backup operation for the object was successful.

System action

This message is for auditing purposes only.

User response

This message is for auditing purposes only.

ANS1652I Archived: fshlll

Explanation

The archive operation for the object was successful.

System action

This message is for auditing purposes only.

User response

This message is for auditing purposes only.

ANS1653I

Updated: fshlll

Explanation

The update operation for the object was successful.

System action

This message is for auditing purposes only.

User response

This message is for auditing purposes only.

ANS1654E Failed: fshlll

Explanation

The **backup**, **archive**, **restore** or **retrieve** operation for the object failed.

System action

This message is for auditing purposes only.

User response

This message is for auditing purposes only. For information about the failure refer to the backuparchive Client error log.

ANS1655I Restored: fshlll

Explanation

The restore operation for the object was successful.

System action

This message is for auditing purposes only.

User response

This message is for auditing purposes only.

ANS1656I Retrieved: fshlll

Explanation

The retrieve operation for the object was successful.

System action

This message is for auditing purposes only.

User response

This message is for auditing purposes only.

ANS1657I Expired: fshlll

Explanation

The active version of the object was expired in the IBM Storage Protect database.

System action

This message is for auditing purposes only.

User response

This message is for auditing purposes only.

ANS1658I Deleted: fshlll

Explanation

The object was deleted from the IBM Storage Protect database.

System action

This message is for auditing purposes only.

User response

This message is for auditing purposes only.

ANS1659I Skipped: fshlll

Explanation

The object was skipped by the user during backup or archive processing.

System action

This message is for auditing purposes only.

User response

This message is for auditing purposes only.

ANS1660I Excluded: fshlll

Explanation

The object was excluded from backup or archive processing.

System action

This message is for auditing purposes only.

User response

This message is for auditing purposes only.

ANS1661I Unchanged: fshlll

The object has not changed since the last incremental backup was performed and does not need to be resent.

System action

This message is for auditing purposes only.

User response

This message is for auditing purposes only.

ANS1662I Agent Node: 'agent_node' Target Node: 'target_node'

Explanation

Proxy nodes information.

System action

None

User response

None

ANS1663W The option fractional reserve on volume *vol_name* was reduced to less than 100 percent.

Explanation

Network Appliance strongly recommends that when the fractional reserve is set to less than 100 percent you actively monitor space consumption and the rate of change of data in the volume to ensure you do not run out of space reserved for overwrites. In that case, if you run out of overwrite reserve space, writes to the active file system fail and the host application or operating system might crash.

System action

Process continues.

User response

Ensure that you monitor the space consumption. Consult Network Appliance for tools to monitor available space in your volumes.

ANS1664E The snap restore for volume volname with snapshot name snapname would destroy later snapshots that are required for other applications or for volume clones.

Explanation

ONTAP will delete newer snapshots of a volume when a specific snapshot is used for snap restore.

System action

Process stops.

User response

Prior to a snap restore, ensure that newer snapshots are not used in other applications or in volume clones.

ANS1665W	IBM Storage Protect for ACS did
	not find any snapshots for volume
	volname on the N series filer.

Explanation

No snapshots were found for this volume on the N series filer.

System action

Process continues.

User response

None.

ANS1666W IBM Storage Protect for ACS did not find any information about the N series volume *volname*.

Explanation

The query for information about this volume did not return any data.

System action

Process continues.

User response

None.

ANS1667E The snapshot name *snapname* for volume *volname* was not found in the snapshot list on the N series filer.

Explanation

Snapshot identified by this name does not exist.

System action

Process stops.

User response

None.

ANS1668E The '*drive-name1*' is not a local disk.

Explanation

The specified file system is network disk or network share. Because the CLUSTERNODE option is set to YES, the file system cannot be backed up or archived.

System action

Processing stops.

User response

If the CLUSTERNODE option is incorrectly set to YES, then change the option to NO and try the operation again. Otherwise see the client manual for further information about configuring the IBM Storage Protect client to run in a cluster environment.

ANS1669W The *command subcommand* command can only be run in Windows WinPE mode.

Explanation

The *command subcommand* command is not supported on a currently running operating system. You must reboot to Windows WinPE mode to run this command.

System action

The command is not processed.

User response

None.

ANS1670E The file specification is not valid. Specify a valid Network Appliance or N-Series NFS (AIX, Linux) or CIFS (Windows) volume.

Explanation

The file specification is not valid. Incremental backup using snapshot difference using the -SNAPDIFF option can only be performed on Network Appliance or N-Series NFS volumes on AIX and Linux, and on CIFS volumes on Windows. Do not specify either Network Appliance or N-Series Qtrees or a path within the Network Appliance or N-Series volume. Only full volumes are supported.

System action

Processing stops.

User response

Retry the incremental backup operation using the -SNAPDIFF option. Specify a valid Network Appliance or N-Series NFS volume on AIX or Linux, or a CIFS volume on Windows.

ANS1672I Could not take the cluster resource resource name offline. MS rc retcode. Error is ignored.

Explanation

Microsoft recommends taking the cluster resources offline during an authoritative cluster database restore. However, the restore can still be done if the resources cannot be taken offline. The error is ignored.

System action

Processing continues.

User response

No action.

ANS1673W Cluster service on node *node name* could not be started. You must manually start the service.

Explanation

The cluster database has been restored. During the restore, the cluster service was taken offline. IBM Storage Protect failed to restart the cluster service.

System action

Processing continues.

User response

You can manually start the service for this node.

ANS1674I The cluster database has been restored but the cluster service on some nodes could not be started. Use the Failover Cluster Management tool to manually start the nodes.

The cluster database has been restored. During the restore, the cluster services were taken offline except for the node being restored. IBM Storage Protect failed to automatically start these cluster services. You need to start them manually. The nodes whose services failed to start are logged in the client error log.

System action

Processing continues.

User response

You can manually start the cluster services.

ANS1675WUnable to obtain a list of cluster
nodes to restart after the cluster
database is restored. The call
'cmd' returned with MS rc retcode.
You must restart the cluster
service on all the nodes after the
restore is finished.

Explanation

Due to an error, IBM Storage Protect could not retrieve a list of nodes in the cluster to restart. The cluster services on these nodes need to be started manually. The client error log might contain additional information depending on where the failure occured.

System action

Processing continues.

User response

Manually start the cluster services on all nodes.

ANS1676W

You are doing an authoritative cluster database restore. The process may seem to be hang before and after the file is restored. This is because it may need to start the cluster service if it is not up and take all the resources offline. After the cluster database is restored, the cluster service will be restarted for changes to be in effect. The cluster service on all other nodes also have been shutdown. They will be restarted. This may take a few minutes.

Explanation

The restore will seem to be paused at time because before the restore, IBM Storage Protect ensures the cluster service is up on the restoring node and all the resources are taken offline. After the cluster database is restored, the cluster service on the restoring node is in a paused state. The cluster service on other nodes were shutdown. All services need to be retarted. If some of the services cannot be started automatically, you can try to restart them.

System action

Processing continues.

User response

No action.

ANS1677W	IBM Storage Protect failed to set
	the disks for quick formatting
	because of an error. See the error
	log for more details. The disks
	will be slow formatted which will
	cause a slower restore process.

Explanation

By default, IBM Storage Protect tries to set the QuickFormat value of the HKEY_LOCAL_MACHINE\SOFTWARE\Microsoft\Windo ws NT\CurrentVersion\ASR\RestoreSession key to perform quick formatted on all the disks. Due to an error, a slow format will be performed on the recreation of the disks. This process will cause a slower restore process.

System action

None

User response

None

ANS1678E ASR path '*path*': not found.

Explanation

You have specified a directory that does not exist.

System action

Processing stops.

Recheck all spelling and punctuation, particularly the placement of directory delimiters (for example, "\"). Correct the syntax if it is incorrect, then retry the operation.

ANS1679W Updating the registry to identify which volumes have been restored has failed. This does not affect the volumes that have already been restored. See the error log for more details. The error is being ignored and processing continues.

Explanation

After restoring the critical volumes, IBM Storage Protect tries to update the RestoredVolumes value of the

HKEY_LOCAL_MACHINE\SOFTWARE\Microsoft\Windo ws NT\CurrentVersion\ASR\RestoreSession key to indicate which volumes have been restored. Due to an error accessing the registry, the error is logged but processing continues.

System action

Processing continues.

User response

None

ANS1680E Snapshot Differential Backup is only available for data protection (SnapVault or SnapMirror) volumes. Volume '*NetApp-Volume*' is not a SnapVault or SnapMirror volume.

Explanation

The NetApp License only allows using snapshot differencing for data protection (SnapVault or SnapMirror) volumes.

System action

The command is not processed.

User response

None.

ANS1681E DSM_DIR was not set and the ASRFILESPATH option was not specified.

Explanation

The ASR files can be in put in the DSM_DIR path by default or overriden with the ASRFILESPATH option. Either one is being set.

System action

Processing stops.

User response

Set the DSM_DIR environment variable or specify the ASRFILESPATH option on the "RESTORE MACHINEASR" command.

ANS1682E Volume '*NetApp-Volume*' is a read only data protection (SnapMirror or SnapVault) volume. Snapshot Differential Backup snapshots cannot be created on a read only volume, the USEEXISTINGBASE and DIFFSNAPSHOT=latest options must be specified to select existing snapshots for use by the backup.

Explanation

The specified NetApp volume is read only which prohibits snapshots used by Snapshot Differential Backup from being created. The USEEXISTINGBASE and DIFFSNAPSHOT=latest options specify using existing snapshots and may be used in conjunction with the BASESNAPSHOTNAME and DIFFSNAPSHOTNAME options.

System action

The command is not processed.

User response

Use appropriate options for specifying existing snapshots.

ANS1684W Disk Full Error Accessing Subfile Cache: *exception-name*

Explanation

A disk full error occurred attempting to access or write to the specified subfile cache file during a subfile incremental backup. See the client error log for more detailed information.

System action

Processing continues without subfile.

User response

None.

ANS1685E Incremental backup operation using snapshot difference is only available for N series/NetApp filer volumes, is not a NetApp volume.

Explanation

Cannot perform NAS NFS/CIFS incremental backup operation using snapshot difference on the mounted or mapped volume because the volume is not a N series/NetApp filer volume.

System action

Processing stops.

User response

Retry the incremental backup operation by specifying an entire NAS NFS or CIFS volume.

ANS1686I Single Instance Store link '*filename*' will be restored or retrieved as a normal file.

Explanation

IBM Storage Protect restores Single Instance Store (SIS) links as normal files. If the restored version is a duplicate of of the copy in the SIS Common Store, then the SIS Groveler will eventually recreate the SIS link.

System action

The process creates normal files instead of the reparse point.

User response

None

ANS1687E VSS Instant Restore operation failed. Please examine the IBM Storage Protect client error log file (DSMERROR.LOG), the Windows Application Event Log, the Windows System Event Log, and the VSS provider log file (if applicable) for more details. Consult the VSS provider

Explanation

VSS hardware provider failed while performing volume-level copy restore operation.

System action

Processing stopped.

User response

Attempt to determine the source of the error by examining the Application Client log file, the client error log file (DSMERROR.LOG), the Windows Application Event Log, the Windows System Event Log, and the VSS provider log file, if applicable. Additional instructions for Windows VSS operations are located in the IBM Storage Protect Problem Determination Guide. Correct the problem and retry the operation. If this error persists, contact your service representative.

ANS1688I Sparse attributes for '*file-name*' cannot be backed up correctly because the volume from which the file is backed up does not support sparse files.

Explanation

If the volume from which a file is backed up does not support sparse files, then the allocated ranges for the sparse file cannot be backed up. This is true even if a file has its sparse attribute set. One example where this can occur is if a sparse file is created on a NAS volume, but the volume is backed up over CIFS, where CIFS does not support sparse files.

System action

The sparse attribute and allocated ranges for the file are not backed up. If the file is restored, the restored file will not be sparse.

User response

No action is required if you do not need the sparse attribute and allocated ranges backed up. If you require backup of the file's sparse attribute and allocated ranges, then the volume from which IBM Storage Protect backs up the file must support sparse files.

ANS1689E The registry was not updated after VSS ASR restore.

An error occurred while updating the registry after VSS Automated System Recovery (ASR). Check dsmerror.log for more information.

System action

Processing stops.

User response

Ask your system administrator to check the error log.

ANS1690E Snapshot Differential Backup is only available for data protection (SnapVault or SnapMirror) volumes. Volume '*NetApp-Volume*' is not a SnapVault or SnapMirror volume.

Explanation

The NetApp licensing agreement for using snapshot differencing only allows backing up data protection (SnapVault or SnapMirror) volumes.

System action

Processing stopped.

User response

none

ANS1691I The option '*option*' that was found in the options file '*file-name*' at the line number: *number* is not supported and will be ignored by the client.

Explanation

The specified option is valid but not supported on the current platform and will be ignored by the client.

System action

Processing continues.

User response

You can ignore the message or remove the option from the option file.

ANS1692E The certificate is not trusted.

Explanation

The client was unable to open SSL connection to the server because the server certificate was not trusted.

System action

Processing stopped

User response

Make sure that you have configured the key database for SSL communication as described in the documentation. If the IBM Storage Protect server is using a self-signed certificate, make sure that you import the correct certificate from the server you are trying to connect to. When the server is using a certificate signed by an authority, make sure that the root certificate of the authority is imported into the client key database.

ANS1693E	The certificate validity period is
	incorrect.

Explanation

The client was unable to open an SSL connection to the server because the certificate validity period is incorrect.

System action

Processing stopped

User response

Report this to the IBM Storage Protect server administrator. The server must have the correct certificate installed.

ANS1694E The certificate identity could not be verified.

Explanation

The process was unable to open an SSL connection to the server because the certificate identity could not be verified. This happens when the certificate ownership information does not match the IBM Storage Protect domain name or IP address.

System action

Processing stopped

User response

Make sure that the server domain name or the IP address (the value of the **TCPSERVERADDRESS** option)

is correct. If the problem persists, report it to your IBM Storage Protect server administrator.

ANS1695E The certificate is not valid.

Explanation

The process was unable to open an SSL connection to the server because of an invalid certificate. The client was unable to determine the exact cause of the failure.

System action

Processing stopped

User response

Further analysis of the server certificate, the client key database, or both, is needed. Refer to IBM Storage Protect documentation for more information.

ANS1696E Only root can perform this action.

Explanation

User must be root to perform this action.

System action

Processing stopped.

User response

Log in as root and try the operation again.

ANS1698I The option '*option_name*' that was found in the command is not supported and will be ignored by the client.

Explanation

The specified option is valid but not supported on the current platform and will be ignored by the client.

System action

Processing continues.

User response

Remove the specified option from the command line, and try again.

ANS1700W Database '*database*' (save date=*date*) was successfully recovered.

Explanation

The specified database (which was saved on the specified date) was successfuly recovered.

System action

The specified database was recovered with the last saved version.

User response

none.

```
ANS1704W Option 'option-name' can not be 
supplied by application and is 
ignored.
```

Explanation

An API application supplied option. The option cannot be specified by an application. The option can be specified only in the dsm.sys options file.

System action

The supplied option is ignored. Processing continues.

User response

Correct the application configuration.

ANS1705E System Writers *writersname* do not exist.

Explanation

These writers are an essential part of the operating system. When they are not available the backup will complete successfully but the data for those writers will not get backed up to the IBM Storage Protect server. This can result in the computer not booting after a restore of the system state.

System action

System state backup stopped.

User response

Verify that these writers exist using 'vssadmin list writers' command. Try the operation again. If the problem persists, contact your system administrator or IBM Storage Protect administrator for further help.

ANS1706E Error creating directory ' directory'.

The system was unable to create the specified directory.

System action

Processing terminates.

User response

Verify that the system has the appropriate permissions to create this directory, and then restart the operation.

ANS1707E Hard link 'new-file-name' could not be created for existing file 'existfile-name'. Microsoft Windows return code: 'windows-return-code' 'windows-error-text'

Explanation

Some system state files are hard links that point to another file. During system state restore, IBM Storage Protect recreates the hard links for restored system state files. If a file with the same name as the hard link already exists at the time of the restore, IBM Storage Protect attempts to replace the file with the hard link. This message is issued when IBM Storage Protect is unable to replace an existing file with a hard link. The message includes the hard link name, the system state file name to which the hard link points and the Microsoft Windows return code information. The return code information indicates why the file could not be replaced.

It is possible for the operating system or applications to behave erratically if the hard link cannot be recreated.

System action

The hard link is skipped, system state restore continues.

User response

Use the Microsoft Windows return code information provided in the message to determine the underlying cause of the error. Based on the underlying cause of the error and the reason you are restoring the system state, you can choose to either correct the underlying cause and perform the restore again, or you can attempt to manually create the hard link. Because this error message represents an unusual and unexpected condition, you should give careful consideration to the potential consequences of either choice.

The hard link can be created manually as follows: Rename the file that has the same name as the hard link. Then use the Microsoft Windows utility fsutil.exe as follows: FSUTIL HARDLINK CREATE hardlinkname originalfilename

ANS1708E Backup operation failed. Only a root user can do this operation.

Explanation

Backups initiated by non-root users are disabled by IBM Storage Protect administrator.

System action

The operation stops.

User response

Request the IBM Storage Protect administrator to enable non-root backups.

ANS1710I Rebound: fshlll

Explanation

The active version of the object was rebound to a MC in the IBM Storage Protect database.

System action

This message is for auditing purposes only.

User response

This message is for auditing purposes only.

ANS1711E Unable to access disk '*disk name*' of VM '*vmname*' during backup.

Explanation

The client is unable to access the VM disk. In case of an offload backup, this might happen if an RDM disk exists in the VM and is not accessible on the auxilary ESX host.

System action

The virtual machine is not backed up.

User response

Ensure that the VM disk is accessible on the ESX.

ANS1712W	Operation on snapshot of a
	snapshot volume ' <i>uncVolumePath</i> '
	is not supported for the disk
	provider type 'LUN-provider-name'
	(LUN-provider-type).

Functionality is not available on this type of LUN.

System action

Operation continues.

User response

Delete manually the LUN on the storage device or subsystem.

ANS1714E A file space already exists for virtual machine (VM_name), but with a different virtual machine UUID, than the current virtual machine UUID.

Explanation

A virtual machine with this name was backed up, and it has a different virtual machine UUID than the virtual machine that is backed up now. This can occur if there are two virtual machines with the same name that are backed up to the same data center node name. In this case, the backup can not continue because the backup-archive client uses the virtual machine name to uniquely reference the virtual machine on the IBM Storage Protect server.

This can also occur if the virtual machine UUID changed after a previous backup operation. This is the case after the following events:

- 1. Virtual machine VM_1 backed up.
- 2. Virtual machine VM_1 is restored with a new name: VM_2. A new UUID is assigned to VM_2.
- 3. Virtual machine VM_1 is deleted.
- 4. Virtual machine VM_2 is renamed to VM_1.

System action

The backup of this virtual machine fails. The backup process can continue with other virtual machines.

User response

If there are two or more virtual machines with the same name in the data center inventory, you can complete either of the following actions:

- Rename the virtual machines so that all names in the data center inventory are unique.
- Backup up virtual machines with the same name to different IBM Storage Protect servers.

If the VM's UUID changed, run a **BACKUP VM** command with **VMBACKUPUPDATEGUID** option. The

VMBACKUPUPDATEGUID option updates the UUID on the IBM Storage Protect server.

ANS1715EA file space already exists for
virtual machine (VM_name), but
with a different virtual machine
UUID (VM_UUID) than the current
virtual machine UUID (VM_UUID).

Explanation

A virtual machine with this name was backed up, and it has a different virtual machine UUID than the virtual machine that is backed up now. This can occur if there are two virtual machines with the same name that are backed up to the same data center node name. In this case, the backup can not continue because the backup-archive client uses the virtual machine name to uniquely reference the virtual machine on the IBM Storage Protect server.

This can also occur if the virtual machine UUID changed after a previous backup operation. This is the case after the following events:

- 1. Virtual machine VM_1 backed up.
- 2. Virtual machine VM_1 is restored with a new name: VM_2. A new UUID is assigned to VM_2.
- 3. Virtual machine VM_1 is deleted.
- 4. Virtual machine VM_2 is renamed to VM_1.

System action

The backup of this virtual machine fails. The backup process can continue with other virtual machines.

User response

If there are two or more virtual machines with the same name in the data center inventory, you can complete either of the following actions:

- Rename the virtual machines so that all names in the data center inventory are unique.
- Backup up virtual machines with the same name to different IBM Storage Protect servers.

If the VM's UUID changed, run a **BACKUP VM** command with **VMBACKUPUPDATEGUID** option. The **VMBACKUPUPDATEGUID** option updates the UUID on the IBM Storage Protect server.

ANS1716E A VMware vStorage web service task timed-out.

Explanation

The IBM Storage Protect client timed-out waiting for VMware vCenter or ESX host to complete a requested

web service task. Resources could be low or the system could be busy.

System action

Processing stopped

User response

Please check the VMware vCenter or ESX host for errors.

ANS1717E A VMware vStorage web service task failed.

Explanation

A VMware vCenter or ESX host web service task failed.

System action

Processing stopped

User response

Please check the VMware vCenter or ESX host for errors.

ANS1729E The passed file list '*file-list*' is not a valid input file list. Pass standard file list or collection file list to the dsmrecall command.

Explanation

User has passed a invalid file list type to the dsmrecall command

System action

Processing stopped

User response

pass standard file list or collection file list to dsmrecall command.

ANS1730E The IBM Storage Protect server query for ordering information failed.

Explanation

Tape optimized recall was not able to retrieve ordering information from the IBM Storage Protect server.

System action

Processing stopped

User response

Check the connection to the IBM Storage Protect server to see if the IBM Storage Protect server is available and you have the correct access rights configured.

ANS1731E	Tape optimized recall for file list
	' <i>file-list</i> ' failed with rc = <i>code</i> .

Explanation

Tape optimized recall was not able to retrieve ordering information from the IBM Storage Protect server.

System action

Processing stops.

User response

Check all error messages above this message to get details about the problem.

ANS1732W File '*file*' is from a different file system. writing file to list of unprocessed files: '*file-list*'.

Explanation

The dsmrecall command specifies a file system to process. Files from other file systems are skipped and written into a unprocessed list.

System action

File is skipped and information is written to a list of unprocessed files

User response

Check that all files in the input file list are from the correct file system.

```
ANS1733I A collection file was specified

'file-list' The ordering process is

skipped.
```

Explanation

A collection file was passed as the input file list. Ordering is not necessary since it the file is already ordered. Only the recall is started.

System action

The ordering processed is not started, only recall started.

No further action needed.

ANS1734W The virtual machine '*VM-name*' contains one or more independent disks. Backups are not supported in this configuration. Specify the 'vmprocessvmwithindependent=ye s' option to exclude these disks from the backup.

Explanation

Independent disks are not affected by snapshots so the IBM Storage Protect client does not support backing them up.

System action

The virtual machine is not backed up.

User response

Turn off the virtual machine and change the disk independent mode or remove them from the virtual machine. Or specify the 'vmprocessvmwithindependent=yes' option to exclude these disks from the backup.

ANS1735W The virtual machine '*VM-name*' contains one or more physical Raw Device Mappings (RDMs). Backups are not supported in this configuration. Specify the '-vmprocessvmwithprdm=yes' option to exclude these disks from the backup.

Explanation

Physical RDMs are not included in snapshots so the IBM Storage Protect client does not support backing them up.

System action

The virtual machine is not backed up.

User response

Turn off the virtual machine and change the RDMs to virtual mode or remove them from the virtual machine. Or specify the '-vmprocessvmwithprdm=yes' option to exclude these disks from the backup.

ANS1736W The virtual machine '*VM-name*' cannot be backed up because it

contains one or more disks of an unsupported type.

Explanation

IBM Storage Protect does not support virtual machines with unsupported disk types.

System action

The virtual machine is not backed up.

User response

Convert unsupported disks to a supported type, or remove the unsupported disks from the virtual machine, or exclude the virtual machine from backup.

ANS1737E The PRESNAPSHOTCMD command failed.

Explanation

The command specified by the PRESNAPSHOTCMD option must complete successfully in order to perform the VSS snapshot backup. If the command completed with a return code of 0 (zero), it is considered to have completed successfully. If the command completed with any other return code, it is considered to have failed. If the command failed then the VSS snapshot backup is not performed.

System action

The client does not perform the VSS snapshot backup operation.

User response

Identify and repair the problem that caused the command to fail. If a non-zero return code is normal for this command, consider wrapping the command in a script that always exits with a return code of zero.

```
ANS1738W The POSTSNAPSHOTCMD command failed.
```

Explanation

If the command specified by the POSTSNAPSHOTCMD option completed with a non-zero return code, the VSS snapshot backup operation continues. The operation continues with a warning-level result. The result of the POSTSNAPSHOTCMD command does not supersede a higher result from the VSS snapshot backup command. For example, if the VSS snapshot backup command completed with code 12, a lower return code from the POSTSNAPSHOTCMD command does not alter the return code.

System action

The VSS snapshot backup continues, but with a warning return code of at least 8.

User response

Identify and repair the problem that caused the command to fail. Consider wrapping the command in a script that always exits with a return code of zero.

ANS1739E Restore of a system drive is not permitted.

Explanation

The drive to which you are restoring contains the operating system.

System action

Processing stops.

User response

Try the operation again without specifying a system drive.

ANS1740W Unable to read ACLs for object: file_system path name. Check dsmerror.log for more information.

Explanation

The ACLs of the object are not read.

System action

The object is skipped. Processing continues with the next object.

User response

Examine the client error log for additional messages that might indicate the reason for the problem. Try to follow the suggested corrective actions (if any) and try the operation again.

ANS1741W Unable to read extended attributes for *file_system path name*. Check dsmerror.log for more information.

Explanation

The extended attributes of the object are not read.

System action

The object is skipped. Processing continues with the next object.

User response

Examine the client error log for additional messages that might indicate the reason for the problem. Follow the suggested corrective actions (if any) and try the operation again.

ANS1742E Expose Snapshot failed for backup 'backup-name'.

Explanation

Expose snapshot failed.

System action

Processing stops

User response

See the dsmerror.log file for further details.

ANS1743E	Unexpose snapshot failed for
	backup ' <i>backup-name</i> '.

Explanation

Unexpose snapshot failed.

System action

Processing stops

User response

See the dsmerror.log file for further details.

ANS1744E One or more of the snapshots(volumes) needed for the restore operation were not found. See dsmerror.log for further details.

Explanation

One or more of the snapshots needed for restore were not found on the system.

System action

Processing stops

User response

See the dsmerror.log file for further details.

ANS1745I

The virtual machine to restore has one or more distributed port groups. Further configuration might be necessary to select a port number after the restore is complete.

Explanation

The virtual machine was saved with one or more NIC cards backed by distributed port groups. Due to conflicts on restore the port number(s) were not saved.

System action

The restore continues.

User response

Edit the virtual machine settings and select a port if needed.

ANS1746E No available LUNs were found. Confirm that the storage adapters are configured correctly on the host and that the LUNs are not mapped to another virtual machine.

Explanation

The virtual machine was stored with a Raw Device Mappings disk backed by a LUN. The required LUN is missing or still mapped to another virtual machine.

System action

The virtual machine cannot be restored.

User response

Confirm that the Storage Adapters are configured correctly on the host and that the LUNs are not mapped to another virtual machine.

ANS1747E Encryption key password is not available.

Explanation

The client is not enabled for encrypted backup/restore operations by non-authorized users or the encryption key password is not stored by the administrator.

System action

Objects that cannot be encrypted or decrypted are skipped.

User response

Contact the administrator for your system to configure encrypted operations for non-authorized users.

```
ANS1748E The virtual machine was stored
with a Raw Device Mappings disk
backed by a LUN. The required
LUN is missing or still mapped
to another virtual machine: LUN
UUID lun.
```

Explanation

The virtual machine was stored with a Raw Device Mappings disk backed by a LUN. The required LUN is missing or still mapped to another virtual machine.

System action

The virtual machine cannot be restored.

User response

Find the required LUN and make it available to the virtual machine.

```
ANS1749W Object 'filespace-namehl-namell-
name' was backed up with invalid
file system type attribute.
```

Explanation

File system type is used by the client to determine if an object name is case sensitive or not. Wrong file system type may result in incorrect sort order of the server tree for case sensitive file systems. Finally some unchanged files may expire and then re-backed up during full incremental backup.

System action

Processing continues.

User response

It is recommended to rename the correspondent filespace on IBM Storage Protect server and do the full incremental backup again.

ANS1750I Volume mount point 'volumemountpoint' is mounted to volume 'volume'. Using snapshot volume for 'volume' to backup.

The volume mount point resolved to a volume that has been snapped. The same snapshot volume will be used.

System action

Processing continues.

User response

None.

ANS1751E

Error processing '*filespace name*': The file system can not be accessed.

Explanation

The client is unable to access the file system. Two common reasons for this are the account under which the client is running does not have access to the root of the file system, or the file system does not exist.

System action

The inaccessible file system is skipped. Processing continues with the next file system.

User response

Check the error log for additional messages that might yield additional information about the problem that prevents access to the file system. Correct the problem, then retry the operation. If the account does not have access to the file system, then either the system administrator needs to grant access, or an account that has access to the file system must be used. If the file system does not exist, then remove or correct the file system specification.

ANS1752E	The file system can not be
	accessed.

Explanation

The client is unable to access the file system. Two common reasons for this are the account under which the client is running does not have access to the root of the file system, or the file system does not exist.

System action

The inaccessible file system is ignored.

User response

Check the error log for additional messages that might yield additional information about the problem that prevents access to the file system. Correct the problem, then retry the operation. If the account does not have access to the file system, then either the system administrator needs to grant access, or an account that has access to the file system must be used. If the file system does not exist, then remove or correct the file system specification.

ANS1753E File space 'filespace name' was backed up by an older client version, and cannot be restored with this client version. The file space will be skipped.

Explanation

The backup set format in earlier client versions for SYSTEM STATE and SYSTEM SERVICES is incompatible with the current client version. Those file spaces will be skipped. The restore might appear to pause while the client skips past the objects in those file spaces. Other remaining file space data will be restored.

System action

Objects in this file space are skipped. Other remaining file space data will be restored.

User response

Restore this specific file space in the backupset with a prior level client.

ANS1754E File space 'filespace name' cannot be restored when ASNODENAME option is in affect. The file space will be skipped.

Explanation

System state data of another node should not be restored to a different node. Those file spaces will be skipped. The restore might appear to pause while the client skips past the objects in those file spaces. Other remaining file space data will be restored.

System action

Objects in this file space are skipped. Other remaining file space data will be restored.

User response

Remove ASNODENAME option before restoring this specific file space in the backupset or use the node

name that was used to backup system state data to restore.

ANS1755W An error communicating with Active Directory has occurred. The USEDIRECTORY option will be ignored and processing will continue.

Explanation

The process attempted to query Active Directory for IBM Storage Protect server parameters but an error has occurred. This could be caused by Active Directory or the IBM Storage Protect server configuration.

System action

IBM Storage Protect will ignore the **USEDIRECTORY** option and continue with client processing.

User response

Make sure your computer is properly set up to the domain with Active Directory. Also, make sure your IBM Storage Protect Administrator has properly configured the IBM Storage Protect server for your node.

ANS1756W	The Journal for ' <i>backup-</i>
	specification' has been reset: The
	server filespace was deleted since
	the last backup completed.

Explanation

The client has reset the journal because the corresponding server filespace was deleted since the last backup completed.

System action

The journal is reset, the current backup won't use the journal, and the journal won't be available for backup until a full incremental backup successfully completes.

User response

None.

ANS1757W The Journal for 'backupspecification' has been reset: The server filespace was deleted since the last backup completed.

Explanation

The client has reset the journal because the corresponding server filespace was deleted since the last backup completed.

System action

The journal is reset, the current backup won't use the journal, and the journal won't be available for backup until a full incremental backup successfully completes.

User response

```
None.
```

ANS1758W	The Journal for 'backup-
	specification' has been reset: The
	server filespace was deleted since
	the last backup completed.

Explanation

The client has reset the journal because the corresponding server filespace was deleted since the last backup completed.

System action

The journal is reset, the current backup won't use the journal, and the journal won't be available for backup until a full incremental backup successfully completes.

User response

None.

```
ANS1759W The Journal for 'backup-
specification' has been reset: The
policy set was updated since the
last backup completed.
```

Explanation

The client has reset the journal for the specified file system because the node policy set was updated since the last backup completed.

System action

The journal is reset, the current backup won't use the journal, and the journal won't be available for backup until a full incremental backup successfully completes.

User response

None.

ANS1760I

Journal for 'backup-specification' enabled for node 'nodename' and server 'servername'

Explanation

The journal for the specified file system is now valid and will be used by the next full incremental backup by the specified IBM Storage Protect node and server.

System action

The next full incremental backup of the file system will use the journal.

User response

None.

ANS1761I	Journal for 'backup-specification'
	will be enabled upon successful
	completion of the backup.

Explanation

An active but invalid journal is present for the file system being backed up. Once the backup successfully completes the journal will available for use by the next full incremental backup of the file system with the same IBM Storage Protect node and server.

System action

None.

User response

None.

ANS1763W Unable to unmount snapshot mount point *snapshot mountpoint* during cleanup of snapshot '*snapshot*' of volume '*volume*'. Error is '*error*'. Operation will continue. Please manually unmount, remove the snapshot mount point directory and delete the snapshot after backup is completed.

Explanation

During the termination phase of IBM Storage Protect client operation, it was not possible to unmount the snapshot for some reason. However, IBM Storage Protect operation was completed successfully.

System action

Processing continues, and the unmount error is ignored.

User response

Please manually cleanup the snapshots as follows: Query the snapshot: snapshot -q -c: <source FS>. Snapshot name will be of the format: tsmxxxxxxxx. Check if it is mounted: df -k | grep tsmxxxxxxxxx. Unmount the snapshot: umount -f tsmxxxxxxxxx. Remove snapshot mount point: rmdir tsmxxxxxxxxx. Delete the snapshot: snapshot -d /dev/tsmxxxxxxxxx. If snapshot delete fails with "Device Busy" or some other error, unmount the snapshot source filesystem: umount -f <source FS>. Retry snapshot delete: snapshot -d /dev/ tsmxxxxxxxxx. Check if any logical volumes are remaining: ls -l /dev/ tsm*. Remove any remaining logical volumes: rmlv -f

tsmxxxxxxxxx.

Remount source file system, if previously unmounted: mount <source FS>.

Unable to remove the snapshot
mount point directory snapshot
mountpoint during cleanup of
snapshot ' <i>snαpshot</i> ' of volume
'volume'.
Error is ' <i>error</i> '.
Operation will continue. Please
manually remove the snapshot
mount directory and delete
the snapshot after backup is
completed.

Explanation

During the termination phase of IBM Storage Protect client operation, it was not possible to remove the mount point directory for the snapshot for some reason. However, IBM Storage Protect operation was completed successfully.

System action

Processing continues, and the rmdir error is ignored.

User response

Please manually cleanup the snapshots as follows: Query the snapshot: snapshot -q -c: <source FS>. Snapshot name will be of the format: tsmxxxxxxxxx. Check if it is mounted: df -k | grep tsmxxxxxxxxxx. Unmount the snapshot: umount -f tsmxxxxxxxxxx. Remove snapshot mount point: rmdir tsmxxxxxxxxx. Delete the snapshot: snapshot -d /dev/tsmxxxxxxxxx. If snapshot delete fails with "Device Busy" or some other error, unmount the snapshot source filesystem:

umount -f <source FS>. Retry snapshot delete: snapshot -d /dev/ tsmxxxxxxxxx.

Check if any logical volumes are remaining: ls -l /dev/ tsm*.

Remove any remaining logical volumes: rmlv -f tsmxxxxxxxxx.

Remount source file system, if previously unmounted: mount <source FS>.

ANS1765WUnable to delete the snapshot
during cleanup of snapshot
'snapshot' of volume 'volume'.
Error is 'error'.
Operation will continue. Manually
delete the snapshot after backup
is completed.

Explanation

During a backup-archive client operation, it was not possible to delete the snapshot for some reason. However, the operation was completed successfully. The error could be caused by an unexpected order of snapshot commands. AIX JFS2 expects the snapshot delete requests for a given filesystem to be issued in the order of oldest snapshot first, next oldest snapshot second, and so on. If there are other processes using older snapshots for the same filesystem, it fails the delete request. Also, the backup-archive client only deletes snapshots that were created by one of its processes. It will not delete older snapshots created by other applications or users. In this case, the user will have to manually delete all the older snapshots so that the next backup-archive command can complete successfully.

System action

Processing continues, and the snapshot delete error is ignored.

User response

Manually clean up the snapshots as follows: Query the snapshot: snapshot -q -c: <source_FS> The snapshot name will be of the format: tsmxxxxxxxxx. Check if the snapshot is mounted: df -k | grep tsmxxxxxxxxxxx Unmount the snapshot: umount -f tsmxxxxxxxxxx Remove the snapshot mount point: rmdir tsmxxxxxxxxxxx Delete the snapshot: snapshot -d /dev/tsmxxxxxxxxx

If the snapshot delete operation fails with "Device Busy" or some other error, unmount the snapshot source filesystem: umount -f <source_FS> Retry snapshot delete: snapshot -d /dev/ tsmxxxxxxxxx Check if any logical volumes are remaining: 1s

-1 /dev/tsm*
Remove any remaining logical volumes: rmlv -f

tsmxxxxxxxxxx

Remount source file system, if previously unmounted: mount <source_FS>

ANS1766E Failed to initialize SSH2: rc=*error*code.

Explanation

Problem occurred during SSH2 initialization.

System action

The operation stops.

User response

Check network, DNS and connection settings to the target host or if SSH is working properly.

ANS1767E	Unable to create a snapshot
	logical volume using command:
	'cmd'.
	Error is 'error'.
	Please ensure that the volume
	group has sufficient free partitions to fulfill the allocation request.

Explanation

During the initialization phase of IBM Storage Protect client operation, it was not possible to create a logical volume for the snapshot.

System action

Processing continues, and the create snapshot logical volume error is ignored. IBM Storage Protect operation will be performed without the snapshot.

User response

Please ensure that the volume group has sufficient free partitions to fulfill the mklv allocation reuest and retry the operation.

ANS1768E IBM Storage Protect was unable to find space for a new snapshot.

IBM Storage Protect function name : *function-name* IBM Storage Protect function : *function-desc* IBM Storage Protect return code : *TSM-rc* IBM Storage Protect file : *file-name* (*line-number*)

Explanation

None.

System action

Processing stops.

User response

Previous backups may still be pending. If problem persists contact the IBM Storage Protect administrator with the information provided in this message.

ANS1769E NetApp file server 'server-name' at Data ONTAP version 'version.modification.submodificati on' is not supported for performing incremental backups using snapshot difference.

Explanation

Incremental backup using Snapshot difference requires Data ONTAP V7.3 or later. However, if you are upgrading from Data ONTAP V7.3.3 or later to V8.0, you will lose snapshot difference support for unicode file names. Upgrade to Data ONTAP V8.1 or later.

System action

Processing stops.

User response

Upgrade the file server to a supported level of Data ONTAP, then retry the operation.

ANS1770E Unable to resolve address 'tcpip address'. Error = error code, 'error message'

Explanation

The system was not able to get the TCP/IP v6 address.

System action

Processing stopped

User response

Verify the address shown is a TCP/IP v6 address and can be resolved with ping or ping6.

ANS1771W The system state filespace 'filespace name' cannot be restored to a different location.

Explanation

The system state file space cannot be restored to a different location. This file space is skipped.

System action

Objects in the system state file space are skipped. Other remaining file spaces are restored. The restore might appear to pause while the client skips past the objects in this file space.

User response

Restore system state to its original location.

```
ANS1772E Error loading the snapshot plugin.
The plugin might not be installed.
```

Explanation

The snapshot plugin could not be loaded, possibly because the plugin is not installed.

System action

The snapshot backup is stopped.

User response

On Linux 86/86_64 platform, install the TIVsm-BAhdw package if it is not already installed. Try the operation again. On AIX platform, install the hdw and snphdw filesets if they are not already installed. Try the operation again.

```
ANS1773I The virtual machine 'VM-name'
contains one or more independent
disks and these disks are excluded
from the VM backup.
```

Explanation

You cannot perform a shapshot of independent disks. Specify the option 'vmprocessvmwithindependent=yes' to skip these disks.

System action

The virtual machine independent disks will not be backed up.

User response

None.

ANS1774I The virtual machine '*VM-name*' contains one or more physical Raw Device Mappings (RDM) disks and these disks are excluded from the VM backup.

Explanation

You cannot perform a shapshot of physical RDM disks. Specify the option '-vmprocessvmwithprdm=yes' to skip these disks.

System action

The virtual machine physical RDM disks are not backed up.

User response

None.

ANS1780E *writer-name* failed to initialize and subscribe to VSS.

Explanation

IBM Storage Protect encountered an error while creating *writer-name* under control of the Windows Volume Shadow Copy Service (VSS). Examine the IBM Storage Protect error log and Applications Event Log for additional information about this error.

System action

Processing ends.

User response

Try the operation again. If the error persists, examine the IBM Storage Protect error log and Windows event log for information related to this error.

Restart the Windows Volume Shadow Copy Service (VSS), and try the operation again.

In some cases, it is necessary to restart the machine to clear the VSS error state.

ANS1782E writer-name failed to be stopped.

Explanation

IBM Storage Protect encountered an error while stopping *writer-name*. Examine the IBM Storage Protect error log and Applications Event Log for additional information about this error.

System action

Processing ends.

User response

Try the operation again. If the error persists, examine the IBM Storage Protect error log and Windows event log for information related to this error.

Restart the Windows Volume Shadow Copy Service (VSS), then try the operation again.

In some cases, it is necessary to retart the machine to clear the VSS error state.

ANS1784E	Incremental by snapshot difference cannot be performed on ' <i>volume-name</i> ' as it is a vFiler volume.
	votume.

Explanation

Snapshot difference incremental backup is not supported on vFiler volumes.

System action

Processing stops.

User response

Perform snapshot difference incremental backup on normal NetApp/N-Series volumes only.

ANS1787I The virtual machine NIC is backed by a distributed virtual port group but it is missing the portgroupKey attribute, The NIC cannot be restored.

Explanation

The virtual machine NIC is missing the required portgroupKey attribute.

System action

The virtual machine can be restored but the NIC cannot be restored.

After the virtual machine has been restored a new NIC card can be added.

ANS1788I The target ESX host is missing the required distributed virtual port group, the virtual machine NIC cannot be restored. Use VMDEFAULTDVPORTGROUP option to set to specify new port group. If target ESXi server does not have any port groups, use VMDEFAULTNETWORK option.

Explanation

The virtual machine NIC was backed by a distributed virtual port group but the target ESX host is missing this port group.

System action

The virtual machine can be restored but the NIC cannot be restored.

User response

After the virtual machine has been restored a new NIC card can be added.

ANS1789I No Ddistributed virtual port group were found on the target ESX host. The virtual machine NIC cannot be restored.

Explanation

The virtual machine NIC was backed by a distributed virtual port group but the target ESX host has no port group available.

System action

The virtual machine can be restored but the NIC cannot be restored.

User response

After the virtual machine has been restored a new NIC card can be added.

ANS1790E

Volume '*volname*' cannot be backed up because 'nosnapdir=on' is set on the filer.

Explanation

This message is issued when option 'nosnapdir=on' is in set for the volume indicated in the message. When this option is set, the volume snapshots are hidden and thus cannot be backed up.

System action

The volume indicated in the message is not backed up. Processing continues with the next volume.

User response

To back up the volume, change the volume on the filer: Set option 'nosnapdir=off'. Then try the backup operation for this volume again. If the volume is not backed up, remove it from the backup-archive client DOMAIN setting.

ANS1794I	The option
	'cifs.enable_share_browsing = off'
	is set on the filer ' <i>filerName</i> '.

Explanation

This message is issued when the option 'cifs.enable_share_browsing = off' is set on the NAS filer indicated in the message.

System action

Processing continues.

User response

Set option 'cifs.enable_share_browsing = on'. Then try the snapshot difference backup operation again.

ANS1795I **Operation will continue without** using snapshot provider, because file system 'volname' does not have write permissions.

Explanation

The source file system for a snapshot should be readwrite as by definition a snapshot is a point-in-time snapshot of changing file system. Snapshot creation updates the file system superblock which requires the file system to be read-write

System action

Processing continues without using snapshot provider.

If the volume needs to be backed up via snapshot provider, change its permissions to read-write.

ANS1796I

The short name for '*fullpath-name*' could not be set to original short name '*file-name*': Windows function '*func-name*' failed with return code *return-code*, reason: '*error text*'

Explanation

The client cannot set the short name for the specified object. This is usually because the short name is already in use by another object located in the same directory. Another possible reason is that the account under which the client is running does not have the SE_RESTORE_NAME privilege.

System action

The short name for the specified object is not set. The object will retain the default short name. Otherwise processing continues.

User response

This message is informational and can be safely ignored. If you require that the object be restored with its original short name, you will need to move or delete the conflicting object. From an operating system command prompt, change to the directory that contains the object you want to restore. Then use the \"dir /x\" command to identify the conflicting object. Also make sure that you have the SE_RESTORE_NAME privilege. If you need assistance, see your system administrator. After the conflict has been resolved, try to restore the file again.

ANS1797E Function function-name received an unexpected error from the Microsoft API MS-function-name: rc=error while attempting to access the object 'object-name'. Error occurred in file file-name (line-number).

Explanation

An error occurred while processing the object. The error code indicates the reason for the failure. This information can be used to diagnose the problem.

System action

The IBM Storage Protect client may or may not fail the operation, depending on the code.

User response

Contact your system administrator for more information.

ANS1798W	An error occurred while accessing encrypted data of the object 'object-name', skipping object.
	Windows system error code error, reason 'error-reason'

Explanation

An error occurred while processing encrypted data of the object. The error information captured indicates the reason for the failure. This information can be used to diagnose the problem.

System action

Object skipped.

User response

Contact your system administrator for more information.

```
ANS1799I The last access date for 'fullpath-name' could not be reset because the file is read-only.
```

Explanation

Option PRESERVELASTACCESSDATE YES is in effect, but the IBM Storage Protect client was unable to reset the last access date for the specified file because the file's "read only" attribute is enabled. The client cannot reset the last access date for "read only" files.

System action

The last access date for the specified file is not reset. Otherwise processing continues.

User response

This message is informational and can be safely ignored. You might want to turn off the "read only" attribute for the file so that subsequent backups can reset the last access date. Before turning off the attribute, you should verify that doing so will not impact the integrity of the file or the applications that use the file. You should also make sure that turning off the attribute will not conflict with the file management policies of your organization.

ANS1800W The last access date for '*fullpath-name*' could not be reset: function

'func-name' failed with return code *return-code*

Explanation

Option PRESERVELASTACCESSDATE YES is in effect, but the IBM Storage Protect client was unable to reset the last access date for the specified file. The message includes the name of the function that failed and the return code from that function.

System action

The last access date for the specified file is not reset. Otherwise processing continues.

User response

If the problem is reproducible, obtain a SERVICE trace that captures an instance of this problem. Run the QUERY SYSTEMINFO command and collect the dsminfo.txt file. Contact IBM support and report the exact text of this error message. Be sure to provide support with the dsminfo.txt and dsmerror.log files and (if available) the SERVICE trace.

ANS1801E	Unable to register the new ID with
	server.

Explanation

The reasons of this problem can be lack of client system memory or server protocol error. The IBM Storage Protect activity log might contain a corresponding error message with further information about the cause.

System action

The new ID is not registered with the server.

User response

Please check your network connection and try again after time. If the error appears again, please contact your client machine administrator.

ANS1802E Incremental backup of 'file-name' finished with failCount failure(s)

Explanation

This message is issued after completion of an incremental backup operation for the named file specification when one or more objects in that file specification could not be backed up.

System action

Processing continues.

User response

Examine the client error log for additional messages that indicate the reasons that each failed object could not be backed up. Take any corrective action as suggested by the messages.

```
ANS1803E Archive processing of 'file-space
name' finished with failures.
```

Explanation

This message is issued after completion of an archive operation for the named file specification when one or more objects in that file specification could not be archived.

System action

Processing continues.

User response

Examine the client error log for additional messages that indicate the reasons that each failed object could not be archived. Take corrective action as suggested by the messages.

```
ANS1804E Selective Backup processing of
'file-space name' finished with
failures.
```

Explanation

This message is issued after completion of a selective backup operation for the named file specification when one or more objects in that file specification could not be backed up.

System action

Processing continues.

User response

Examine the client error log for additional messages that indicate the reasons that each failed object could not be backed up. Take any corrective action suggested by those messages.

ANS1805E	Unable to restore symbolic link
	'file-name'.

The client operating system is not able to create a symbolic link because the link points to a filename that is not given.

System action

Processing continues.

User response

Try the restore on a different operating system.

ANS1806W Size exceeded the maximum file size limit on your system for 'file_space_namepath_namefile_na me' of 'file_size'.

Explanation

You tried to restore or retrieve a file that has exceeded the maximum file size limitation on your system.

System action

The process cannot restore or retrieve the file.

User response

Restore or retrieve this file on a system that supports the file size. See your system administrator.

ANS1807E Unable to recall file from server due to error from recall daemon.

Explanation

Unable to recall file. The recall daemon reported an error while trying to recall a file. Look in the recall daemon's error log for more information. This can happen if the server is down, the connection is broken, or the file is missing on the server. It is also possible that the migration server in the system option file has been changed to a different server. The recall daemon does not check the system option file for changes once it has started.

System action

File skipped.

User response

See if the server is up, and retry. If the problem still exists, look in the error log. Also have the workstation administrator run dsmreconcile against the file system and see if the file shows up in the .SpaceMan/orphan.stubs file. If system option file has been changed, stop all recall daemons and restart the master recall daemon to pick up the changes.

ANS1808E The Logical Volume Snapshot Agent is not at the correct level. It is possible that the Client was upgraded to a newer level but the LVSA driver was not updated at the same time. Use the Setup Wizard to configure either Online Image or Open File support and choose Update the Logical Volume Snapshot Agent.

Explanation

The selected operation requires the current level of the Logical Volume Snapshot Agent. Use the Setup Wizard to update the LVSA.

System action

The selected operation is not performed.

User response

Retry the operation after updating the Logical Volume Snapshot Agent.

ANS1809W	A session with the IBM
	Storage Protect server has been
	disconnected. An attempt will
	be made to reestablish the
	connection.

Explanation

This message is issued after the session with the IBM Storage Protect server is unexpectedly lost. Some possible reasons that this message might be issued:

- There is a problem with the network.
- The IBM Storage Protect server was shut down.

- The IBM Storage Protect server administrator cancelled the client session.

System action

The client will try to reestablish a connection with the server. If the IBM Storage Protect server administrator cancelled the session, then the attempt to reestablish the connection will fail and message ANS1369E will be issued. If the attempt to reestablish the connection is successful, then processing will continue. If the attempt to reestablish the connection fails, then the client will continue to try to reestablish a connection according to the COMMRESTARTDURATION and COMMRESTARTINTERVAL client option settings.

If the session was cancelled by the IBM Storage Protect server administrator and you do not know why, or if the client is unable to reestablish a session with the IBM Storage Protect server, then contact your IBM Storage Protect server administrator for further information. Frequent occurrences of the ANS1809W message can indicate a problem with the network. If this message is repeatedly found in the dsmerror.log, investigate possible networking trouble, such as a failing network interface card or router problem. One common problem is the media speed of the network adaptors: If the network adaptors are set to "auto-negotiate", try changing them to "100% % full duplex". If the problem persists, then as a temporary measure ask your IBM Storage Protect server administrator increase the COMMTIMEOUT and **IDLETIMEOUT** option settings on the IBM Storage Protect server. This might reduce the frequency of this message.

ANS1810I A session with the IBM Storage Protect server has been reestablished.

Explanation

The session with the server has been reestablished after a connection failure. This message is usually preceded by message ANS1809W.

System action

Processing will continue.

User response

None. This message is informational only.

ANS1811S IBM Storage Protect session could not be reestablished.

Explanation

The session with the server has been lost. Attempts to reestablish the session were unsuccessful. Possible causes include, but are not limited to the following:

- The server has been halted.
- The network connection to the server is down.
- The communication program that IBM Storage Protect is interacting with has encountered some problem.

System action

Processing is stopped.

User response

Check network connection to the server. Insure that the IBM Storage Protect server is running. Insure that the communication program underlying IBM Storage Protect is working properly.

ANS1813E Image Backup processing of 'filespace-name' finished with failures.

Explanation

The image backup operation failed. This message is usually preceded by other messages indicating the nature of the failure.

System action

The failing file space is skipped and processing continues.

User response

Examine the messages preceding this message and the IBM Storage Protect Client error log for more specific indications about the problem. A common cause is that a tape could not be mounted on the IBM Storage Protect server, perhaps due to an insufficient number of mount points. If there is a problem with the server, contact your System Administrator for further assistance.

```
ANS1814E Unable to start the scheduled event 'event-name'
```

Explanation

The scheduled *event* is no longer valid on the server. Either the window has elapsed or the schedule has been deleted.

System action

The client scheduler queries the server to obtain the next scheduled event.

User response

If the problem continues, contact your system administrator to correct the problem on the server.

ANS1815E Either the window has elapsed or the schedule has been deleted

Explanation

Scheduled event was no longer valid on the server.

System action

The client scheduler queries the server to obtain the next scheduled event.

User response

If the problem continues, see your system administrator to correct the problem on the server.

ANS1816E Invalid scheduling mode

Explanation

The mode entered for the scheduled event was not correct.

System action

Event does not occur.

User response

Enter the correct scheduling mode and retry the operation.

ANS1817E Schedule function can only be run by a IBM Storage Protect authorized user.

Explanation

An attempt to use the schedule function failed because of improper authority.

System action

Processing stopped.

User response

See the IBM Storage Protect authorized user for schedule function information.

ANS1818E The SCHEDULE command is not allowed in LOOP (interactive) mode.

Explanation

The SCHEDULE command may only be given on the inital command line. Enter the HELP SCHED command for a complete description of the SCHEDULE command.

System action

The client does not execute any scheduled events.

User response

Start the scheduler from the OS prompt. For example: dsmc schedule

Windows clients can also use the client scheduler service. Read the client manual for information on how to use the SCHEDULE command and how to use the IBM Storage Protect client scheduler features.

ANS1819E The IBM Storage Protect server was unable to register the address for this node.

Explanation

This is a rare situation, and is usually an indication of a problem with the IBM Storage Protect server.

System action

Processing stopped.

User response

Check the error log for any other messages that might indicate a reason for the failure. Ask your IBM Storage Protect server administrator to check the IBM Storage Protect server activity log for any messages that might indicate a problem on the server. Try to correct any indicated problems, then try the operation again. If the problem persists, contact IBM technical support for further assistance.

```
ANS1820E Command line options must be 
preceded by a '-'
```

Explanation

An option was specified without a '-' delimiter.

System action

Processing stopped.

User response

Enter the command again with a dash preceding each option.

ANS1821E Unable to start POSTSCHEDULECMD/ PRESCHEDULECMD 'command'

Explanation

The requested action required a new process to be created. Either an option or a schedule "action" that requested an operating system command to be executed was entered.

System action

Request is ignored.

User response

Remove the request from the options file or the schedule defined on the server.

ANS1822E Too many objects were selected for restore. Please select less than max_objects objects

Explanation

The restore cannot be performed, because too many objects were selected.

System action

The restore is not performed.

User response

Retry the operation after reducing the number of objects selected.

ANS1823E The TESTFLAGS or TRACEFLAGS option specifies unknown flag name '*keyword*' or the value supplied is invalid for the named keyword.

Explanation

Either the testflag or traceflag name is incorrectly spelled, or the value supplied for that flag is not valid.

System action

If the TESTFLAGS or TRACEFLAGS option was specified in the client options file or on the command line during client initialization, the the client program does not start. If the option was specified from the command line client while running in LOOP (interactive) mode, then the operation does not run.

User response

Correct the TESTFLAGS or TRACEFLAGS flag name or correct the value specified for the TESTFLAG keyword shown in the message. These options are typically used at the direction of IBM technical support or as specified in the IBM Storage Protect Problem Determination Guide. If you are not sure which flag names to use, review the IBM Storage Protect Problem Determination Guide for additional information or contact IBM technical support for further assistance.

ANS1824E	Invalid trace file name (name too
	long).

Explanation

A TRACEFILE option in the preferences files used a file name that is too long.

System action

Client program did not initialize.

User response

Change the file name used as the TRACEFILE so that it is equal to or less than 255 characters in length.

ANS1827W Directories cannot be selected with the table of contents currently loaded on the server.

Explanation

The table of contents that is currently loaded on the server for this volume does not contain objects corresponding to the one and only point-in-time backup. It contains an incomplete point in time or multiple points in time.

System action

The directory is not selected for restore.

User response

To be able to select an entire directory for restore, select "Use Latest" or "Use Point in Time" from the Point in Time dialog.

ANS1828E Screen size is too small for using the PICK option.

Explanation

You cannot use the PICK option on a workstation that has a screen smaller than 20 characters across and 10 lines down.

System action

IBM Storage Protect did not complete the operation.

User response

Retry the operation using a workstation that has a screen with the minimum size, or do not use the PICK option.

ANS1831E

Password expired. The administrator for this system must run IBM Storage Protect to update the password.

Explanation

The password expired.

System action

IBM Storage Protect ends.

User response

The administrator for this system must update the password.

ANS1832W The option '*option*' is no longer supported and will be ignored by IBM Storage Protect client in this release.

Explanation

The specified option is in the process of being made obsolete and will be ignored by the client in this release. This option will be removed in the next release and will no longer be valid.

System action

Processing continues.

User response

Remove the option from the option file. Also check the documentation to see if this option has been replaced by a newer option.

ANS1834S Unable to write to '*file-name*' for storing password

Explanation

IBM Storage Protect cannot write to the specified *file-name*.

System action

Processing continues.

User response

Check access permissions and disk space. If unsuccessful, see your system administrator.

ANS1835E

PASSWORDACCESS is GENERATE, but password needed for server '*server-name*'. Either the password is not stored locally, or it was changed at the server.

Explanation

Either the password is not stored locally, or it was changed at the server.

System action

IBM Storage Protect prompts you for the password if IBM Storage Protect is running in the foreground.

User response

If IBM Storage Protect was running as a background process, issue any IBM Storage Protect command from the foreground. Enter the password in answer to the prompt. Then try your background IBM Storage Protect command again.

ANS1836I Unable to process Processor Value Unit hardware scan info file '*file name*', *errno*, *cause*.

Explanation

The internal-use data file was not readable.

System action

Processor Value Unit information is not sent to the IBM Storage Protect server. Processing continues.

User response

No response is necessary. This does not affect regular processing. Correct any file access permission issues and try the command again. If the file exists, delete the file and try the command again.

ANS1837S

File space *file_space_name* is ignored. Processing continues.

Explanation

The specified file space in the system options file is invalid.

System action

The process attempts to continue the current operation.

must date

Check the file space in the system options file and use a valid file space. Retry the operation.

ANS1838E An error occurred while opening user-specified options file 'file_space_name'.

Explanation

The specified options file could not be located or opened.

System action

The process attempts to open the default options file.

User response

Ensure that the specified options file exists and is valid.

ANS1839E Cannot read password.

Explanation

An error occurred in setting up the input file (for example, the terminal) to be read.

System action

Processing stopped.

User response

Check the attributes of the terminal.

ANS1852E Recall failed: offset 'offset' and read size 'size' are beyond the file size of 'filesize'.

Explanation

An attempt was made to read beyond the end of the file.

System action

Processing stopped.

User response

You must read within the file size. When determining offset and read size values, all values are processed as bytes.

ANS1853E Server could not load the Table of Contents. Status: *status*

Explanation

A failure occurred when the server attempted to load a file-level Table of contents for an NDMP volume. No file-level queries can be performed against the volume until the problem is solved.

System action

The table of contents is not loaded.

User response

Check the server Activity Log to determine the cause of failure. Retry the operation after correcting the problem.

```
ANS1862W No table of contents information
is available on the server for this
volume.
```

Explanation

No objects for the selected volume exist on the server that were backed up with table of contents information. Consequently no file-level queries can be performed against the volume.

System action

none

User response

If file-level information is desired, use TOC option during backup.

ANS1865E Session rejected: Named Pipes connection failure.

Explanation

An attempt to connect to the server using Named Pipes communications failed. This might have occurred if an incorrect NAMEDPIPENAME was specified in the options files or if your system administrator canceled a backup operation.

System action

Processing stopped.

User response

Retry the operation, or wait until the server comes back up and retry the operation. Ensure that the value specified on the NAMEDPIPENAME option is the same as the one used by the server. If the problem continues, contact your system administrator for further help.

ANS1867E The server generated a CRC for verb type *CRC verb* which does not match the *received verb* verb received.

Explanation

A cyclic redundancy check (CRC) failed between IBM Storage Protect client and server communication.

System action

The current object is skipped. Processing continues with the next object.

User response

This is an unusual condition, and could indicate a communications problem between the IBM Storage Protect client and server. Try the operation again. If the problem persists, contact IBM for further assistance.

ANS1871W The server CRC version is server CRC version which does not match the client version client CRC version.

Explanation

This is a rare situation. The server and client are using different versions of cyclic redundancy check (CRC) algorithms.

System action

Processing continues without CRC checking.

User response

Clients can be no more than one version downlevel from the IBM Storage Protect server. Make sure the client and server are at compatible levels. The command line client displays both client and server versions when the client starts and connects to the server. The QUERY SESSION command will also display the server version. From the GUI, use the \"Help/About\" menu item to identify the client version, and the \"File/Connection Information\" menu item to identify the server version. If the client and server versions are incompatible, then the IBM Storage Protect server administrator can turn off CRC checking for your node.

tor	ANS1873E	An unknown error occurred while processing system object 'sys-obj-
		name':
		utility function ' <i>func-name</i> ' failed
)		with error <i>error</i>

Explanation

An unknown error occurred while processing a system object. The error information captured indicates the reason for the failure. This information can be used to diagnose the problem.

System action

IBM Storage Protect ended the current operation.

User response

Contact your system administrator for more information.

ANS1877E The parsed string is too long for IBM Storage Protect to process and has been truncated to prevent a buffer overflow.

Explanation

This is a rare condition. A very long string would have to be entered by the user in a command line, dsm.opt file, or filelist. This string exceeds the maximum input string size of 1024 bytes.

System action

IBM Storage Protect truncated the string to the maximum possible length of 1024, then continued with the operation. The operation may fail later due to this truncation.

User response

Check the client error log for other messages that might have been logged after this message was written, and take any corrective action suggested by those messages. If the problem persists, contact IBM support for further assistance.

ANS1878E An unknown error occurred while processing system object 'sys-objname': Service 'service-name' and its dependent services could not be stopped.

An unknown error occurred while processing a system object. The service listed in the message and all of its dependent services could not be stopped. Processing cannot complete until the service is stopped.

System action

IBM Storage Protect ended the current operation.

User response

Manually stop the service and retry the operation.

ANS1882E Unable to stop service 'servicename'; error error

Explanation

The service could not be stopped by the program.

System action

IBM Storage Protect ended the current operation.

User response

Manually stop the service and retry the operation.

ANS1891W SUBDIR is not a valid option when using FILELIST, SUBDIR will be ignored.

Explanation

When Specifying FILELIST each entry is a single object and so SUBDIR will not apply.

System action

The option SUBDIR is ignored.

User response

You may have either a -FILELIST or SUBDIR on this command, but not both.

ANS1892W Expire command is not allowed on the IBM Storage Protect journaled filespace '*filespace*'.

Explanation

You cannot expire files from the server on a IBM Storage Protect journaled filespace.

System action

The expire command will not work on this filespec

User response

If you want to expire this filepec remove it from the local filesystem.

ANS1895I Highest macro return code was return code value.

Explanation

This message is issued after all commands in a client macro have completed. The return code represents the highest return code that was issued during processing of the macro. In order of increasing severity, the return code meanings are:

- 0 The command completed successfully
- 4 One or more files were skipped
- 8 One or more warning messages were issued
- 12 One or more error messages (except for skipped files) were issued

System action

None.

User response

For return codes other than 0, the user may wish to verify the results of the client operation(s) and take diagnostic and repair actions, as necessary.

ANS1898I ***** Processed count files *****

Explanation

IBM Storage Protect has processed the specified number of files.

System action

Processing continues.

User response

None.

ANS1899I ***** Examined *count* files *****

Explanation

IBM Storage Protect has examined the specified number of files.

System action

Processing continues.

None.

ANS1900I Return code is *return code value*.

Explanation

The return code has been issued for the preceding client command. In order of increasing severity, the return code meanings are:

- 0 The command completed successfully
- 4 One or more files were skipped
- 8 One or more warning messages were issued

12 - One or more error messages (except for skipped files) were issued

The return code indicates the highest severity message that was issued during execution of the client command.

For a scheduled event, the event will be considered successful if the return code is 0, 4, or 8. The event will be considered to have failed if the return code is 12.

System action

None.

User response

For return codes other than 0, the user may wish to verify the results of the client operation and take diagnostic and repair actions, as necessary.

ANS1901I Highest return code was return code value.

Explanation

This message indicates the highest return code of all the client commands that were executed. In order of increasing severity, the return code meanings are:

- 0 The command completed successfully
- 4 One or more files were skipped
- 8 One or more warning messages were issued

12 - One or more error messages (except for skipped files) were issued

System action

None.

User response

For return codes other than 0, the user may wish to verify the results of the client operation(s) and take diagnostic and repair actions, as necessary.

ANS1902E

The PRESCHEDULECMD command failed. The scheduled event will not be executed.

Explanation

The command specified by the PRESCHEDULECMD option must complete successfully in order to execute the scheduled event. If the command completed with a return code of 0 (zero), it is considered to have completed successfully. If the command completed with any other return code, it is considered to have failed. If the command failed then the scheduled event is not executed.

System action

The client does not execute the scheduled event, and the result code of the scheduled event will be 12.

User response

Identify and repair the problem that caused the command to fail. If it is not necessary for the command to complete before starting the scheduled event, then consider using the PRENSCHEDULECMD option, which does not require that the command complete successfully. If a non-zero return code is normal for this command, then consider wrapping the command in a script that always exits with a return code of zero.

ANS1903W The POSTSCHEDULECMD command failed.

Explanation

If the command specified by the POSTSCHEDULECMD option completed with a non-zero return code, then the scheduled event is considered to have completed successfully, but with a warning-level result. Note that the result of the POSTSCHEDULECMD command will not supercede a higher result from the scheduled client command. For example, if the scheduled client command completed with a return code of 12, the scheduled event will be considered to have completed with a return code of 12, regardless of the outcome of the POSTSCHEDULECMD command.

System action

At a minimum, the result code of the scheduled event is 8.

User response

Identify and repair the problem that caused the command to fail. If it is not necessary for the

command to complete before posting the result of the scheduled event, then consider using the POSTNSCHEDULECMD option. If a non-zero return code is normal for this command, then consider wrapping the command in a script that always exits with a return code of zero.

ANS1904E The archive description may not contain any wildcard characters like '?' or '*'.

Explanation

Descriptions for archive files must not contain wildcard characters.

System action

Processing stopped.

User response

Enter an archive description that does not contain wildcard characters.

ANS1906I Destination must be specified for this operation when using FROMNODE.

Explanation

You must specify a destination with a Restore/Retrieve command when using FROMNODE processing.

System action

Processing stops.

User response

Retry the Restore/Retrieve command with a destination specified.

For example, with the Windows backup-archive client:

restore -fromnode=cougar \\cougar\d\$\projx* d:\projx\

Or, with the UNIX and Linux backup-archive clients:

restore -fromn=node1 -fromo=ann "/home/proj/*" / home/gillis/

ANS1907E An error occurred while trying to perform an object merge operation on the server.

Explanation

For NetWare clients: The IBM Storage Protect server is unable to perform a NetWare long name conversion.

For Unix or Windows image backup: The group used to store associated image components could not be closed.

System action

The operation ends.

User response

For NetWare: It is possible that a more current level of the IBM Storage Protect server can perform the conversion. Contact your IBM Storage Protect server administrator for assistance.

For Unix or Windows: This error indicates an authorization problem. Contact your IBM Storage Protect server administrator for assistance. If the problem still cannot be resolved, contact IBM technical support for further assistance.

ANS1908I	The scheduled command
	completed successfully.

Explanation

The scheduled command completed with return code of zero, which is interpreted as success.

System action

The scheduled event is successful. The result code for the event is 0.

User response

None.

ANS1909E The scheduled command failed.

Explanation

The scheduled command completed with a non-zero return code, which is interpreted as failure.

System action

The scheduled event is failed. The result code for the event is 12.

User response

Identify and repair the problem that caused the command to fail. If a non-zero return code is normal for this command, then consider wrapping the command in a script that always exits with a return code of zero.

ANS1912E	An invalid registry hive was
	specified.

The specified registry hive is invalid.

System action

Processing stopped.

User response

Correct the command and retry the operation.

ANS1913E An invalid registry subkey was specified.

Explanation

The specified registry subkey is invalid.

System action

Processing stopped.

User response

Correct the command and retry the operation.

ANS1914E The specified subkey isn't valid for the specified hive.

Explanation

The specified registry subkey is invalid for the specified registry hive.

System action

Processing stopped.

User response

Correct the command and retry the operation.

ANS1915E Too many arguments specified for the BACKUP REGISTRY command.

Explanation

Too many arguments were specified for the BACKUP REGISTRY command.

System action

Processing stopped.

User response

Correct the command and retry the operation.

ANS1916E Too many arguments specified for the RESTORE REGISTRY command.

Explanation

Too many arguments were specified for the RESTORE REGISTRY command.

System action

Processing stopped.

User response

Correct the command and retry the operation.

ANS1917E Too few arguments specified for the BACKUP REGISTRY command.

Explanation

Too few arguments were specified for the BACKUP REGISTRY command.

System action

Processing stopped.

User response

Correct the command and retry the operation.

ANS1918E Too few arguments specified for the RESTORE REGISTRY command.

Explanation

Too few arguments were specified for the RESTORE REGISTRY command.

System action

Processing stopped.

User response

Correct the command and retry the operation.

ANS1919E The specified eventlog is not valid.

Explanation

The specified eventlog is not valid.

System action

Processing stopped.

Correct the command and retry the operation.

ANS1920E Too many arguments specified for the BACKUP EVENTLOG command.

Explanation

Too many arguments were specified for the BACKUP EVENTLOG command.

System action

Processing stopped.

User response

Correct the command and retry the operation.

ANS1921E Too many arguments specified for the RESTORE EVENTLOG command.

Explanation

Too many arguments were specified for the RESTORE EVENTLOG command.

System action

Processing stopped.

User response

Correct the command and retry the operation.

ANS1922E Too few arguments specified for the BACKUP EVENTLOG command.

Explanation

Too few arguments were specified for the BACKUP EVENTLOG command.

System action

Processing stopped.

User response

Correct the command and retry the operation.

ANS1923E Too few arguments specified for the RESTORE EVENTLOG command.

Explanation

Too few arguments were specified for the RESTORE EVENTLOG command.

System action

Processing stopped.

User response

Correct the command and retry the operation.

ANS1924E The specified system object is not valid.

Explanation

The specified system object is not valid.

System action

Processing stopped.

User response

Correct the command and retry the operation.

ANS1925E	The specified system object type is
	not valid.

Explanation

The specified system object type is not valid.

System action

Processing stopped.

User response

Correct the command and retry the operation.

ANS1926E The specified system object type is only valid on Windows NT.

Explanation

The specified system object type is only valid on Windows NT.

System action

Processing stopped.

User response

Correct the command and retry the operation.

ANS1928E

Server-initiated sessions are not available in the LAN-free mode.

Explanation

Conflicting options SESSIONINIT=serveronly and ENABLELANFREE=yes were specified. This combination is not allowed.

System action

Processing stops.

User response

Use client-initiated sessions or disable LAN-free.

ANS1929E An error occurred saving the registry key.

Explanation

The active registry key cannot be copied to the ADSM.SYS staging directory.

System action

The registry backup operation stops.

User response

Check the space available on the Windows boot partition to ensure there is room to contain a copy of the Windows registry. This might require several megabytes of free space. Also check the Windows permissions on the ADSM.SYS staging directory and ensure that the Windows user which you are using to run IBM Storage Protect has full access to that directory and its contents.

ANS1930W IBM Storage Protect Express client view not supported with a IBM Storage Protect Enterprise server. CLIENTVIEW option ignored.

Explanation

The IBM Storage Protect Express client view is only supported when going to a IBM Storage Protect Express server. When a IBM Storage Protect Express client connects to a IBM Storage Protect Enterprise server, the CLIENTVIEW option is ignored, and the IBM Storage Protect Standard client view is displayed instead.

System action

The CLIENTVIEW option is ignored and the IBM Storage Protect Enterprise client view is displayed.

User response

If you intend to use the IBM Storage Protect Enterprise server, then update your CLIENTVIEW option to a value of STANDARD. Otherwise, update your TCPSERVERADDRESS option to point to your IBM Storage Protect Express server.

ANS1931E An error saving one or more eventlogs.

Explanation

An error occurred saving one or more eventlogs.

System action

Processing stopped.

User response

Correct the command and retry the operation.

ANS1932E An error occurred replacing one or more registry keys.

Explanation

The registry key or keys being replaced are exclusively held by another process. The registry keys were previously restored but the system was not restarted.

System action

processing stops.

User response

This error occurs because the registry key or keys being replaced are exclusively held by another process. This can happen if the registry keys were previously restored but the system was not rebooted. Reboot the system and attempt the restore operation again.

```
ANS1933E Error accessing file or device 
'name'.
```

Explanation

An error has occurred while accessing the file or device.

System action

Backup set operation is not completed.

User response

Verify that the file or device exists and is accessible.

ANS1934E Backup set '*name*' not found.

Explanation

The backup set name was not found on the server.

System action

The backup set operation is not processed.

User response

Verify that the backup set name is correct.

ANS1935E Too many arguments specified for the BACKUP NTDS command.

Explanation

Too many arguments were specified for the BACKUP NTDS command.

System action

Processing stopped.

User response

Correct the command and retry the operation.

ANS1936E Not enough arguments specified for the BACKUP NTDS command.

Explanation

Not enough arguments were specified for the BACKUP NTDS command.

System action

Processing stopped.

User response

Correct the command and retry the operation.

ANS1937E No NTDS server name specified for the BACKUP NTDS command.

Explanation

No NTDS server name was specified for the BACKUP NTDS command.

System action

Processing stopped.

User response

Specify NTDS server name at the command and retry the operation.

ANS1938E NT Active Directory is not supported in this OS level.

Explanation

NT Active Directory is not supported in this OS level.

System action

Processing stopped.

User response

Install Active Directory before performing backup operation.

ANS1939E File Replication Service backup failed.

Explanation

IBM Storage Protect encountered an error while backing up files under control of the Windows 2000 File Replication Service

System action

Processing stopped.

User response

Examine the Windows 2000 File Replication Service Event log to insure the File Replication Service is operating properly. Restart the service and retry the backup operation.

ANS1940E File Replication Service restore failed.

Explanation

IBM Storage Protect encountered an error while restoring files under control of the Windows 2000 File Replication Service

System action

Processing stopped.

User response

Examine the Windows 2000 File Replication Service Event log to insure the File Replication Service is operating properly. Restart the service and retry the restore operation.

ANS1941E System Volume backup failed.

Explanation

IBM Storage Protect encountered an error while backing up files of the Windows 2000 System Volume

System action

Processing stopped.

User response

Examine the Windows 2000 File Replication Service Event log to insure the system volume was successfully initialized. Restart the service and retry the backup operation

ANS1942E System Volume restore failed.

Explanation

IBM Storage Protect encountered an error while restoring files under control of the Windows 2000 File Replication Service

System action

Processing stopped.

User response

Examine the Windows 2000 File Replication Service Event log to insure the system volume was successfully initialized. Restart the service and retry the restore operation.

ANS1943E The operation is not supported: Downlevel server version.

Explanation

The operation cannot be performed because server version is downlevel.

System action

Processing stopped.

User response

Use correct server version.

ANS1944E

Error accessing file or device.

Explanation

An error has occurred while accessing the file or device.

System action

Backup set operation is not completed.

User response

Verify that the file or device exists and is accessible.

ANS1945EThe long namespace has been
removed from the local file space.
If you wish to proceed with the
backup/archive operation, rename
your file space on the server.

Explanation

The process has detected that the server namespace is NTW:LONG, but the local volume does not have long name support. If you would like to back up the volume using the short names, rename the file space on the server. If you would like to back up using long names, add the long namespace support back to the volume in question.

System action

Processing stopped.

User response

Add the long namespace support to the volume or rename(remove) the corresponding server file space.

ANS1946W File exists, skipping

Explanation

The client tried to restore or retrieve the specified file, but the file already existed in the target restore location and the user chose not to replace the existing file.

System action

The file is skipped, a message is logged in dsmerror.log, and restore or retrieve processing continues with the next object.

User response

The file was skipped because either REPLACE NO was in effect, causing all existing files and directories to be skipped, or REPLACE PROMPT was in effect, and when prompted, the user chose to skip this file or all existing directories and files. No additional action is necessary if the decision to skip the file was deliberate. Otherwise the operation can be retried using either REPLACE ALL (automatically replace existing directories and files) or REPLACE PROMPT (prompt the user whether to replace the file).

ANS1947W The following directory exists and is skipped: file-space_name directory_path directory_name

Explanation

The client tried to restore or retrieve the specified directory. The directory exists in the target restore location and the user chose not to replace the existing directory.

The directory can be skipped because the option REPLACE=NO is set, which causes all existing files and directories to be skipped. The directory can be skipped because option REPLACE=PROMPT is set, and the user chooses to skip this directory when prompted.

System action

The directory is skipped, a message is logged in the dsmerror.log log file, and restore or retrieve processing continues with the next object.

User response

No additional action is necessary.

To replace the files, try the operation again and set option REPLACE=ALL. You can set REPLACE=PROMPT and when prompted, choose to replace the directory.

ANS1948E The Microsoft volume shadow copy system components could not be queried.

Explanation

IBM Storage Protect encountered an error while querying the system writers under control of the Windows volume shadow copy service. The error log and Windows event log might contain additional information about this error.

System action

Processing stops.

User response

Try the operation again. If the error persists, review the error log and Windows event log for information related to this error. You might need to restart the volume shadow copy service, then try the operation again. It might be necessary to reboot the machine to clear the volume shadow copy error state.

ANS1949E	Microsoft volume shadow copy
	snapshot initialization failed.

Explanation

IBM Storage Protect encountered an error while initializing the Microsoft Volume Shadow Copy Service for backup or restore. The error log and Windows event log can contain additional information about this error.

System action

processing stops.

User response

Try the operation again. If the error persists, review the error log and Windows event log for information related to this error. Use the Windows command '**vssadmin list writers**' to determine the status of the Volume Shadow Copy service. You can reboot the machine to clear the volume shadow copy error state. If the system is a Domain Controller and the Active Directory service is stopped, restarting the Active Directory service will resolve the issue.

```
ANS1950E Backup using Microsoft volume shadow copy failed.
```

Explanation

IBM Storage Protect encountered an error while performing a backup operation using the Microsoft volume shadow copy service. The error log and Windows event log might contain additional information about this error.

System action

processing stops.

User response

Review the error log and Windows event log for information related to this error. Restart any failing system service indicated in the Windows event log. Restart the volume shadow copy Service. You can use the Windows command '**vssadmin list writers**' to determine the status of the volume shadow copy service. It might be necessary to reboot the machine to clear the Volume Shadow Copy error state.

ANS1951E Restore using Microsoft volume shadow copy failed.

IBM Storage Protect encountered an error while restoring with the Microsoft Volume Shadow Copy Service.

System action

processing stops.

User response

Review the error log and Windows event log for information related to this error. Restart any failing system service indicated in the Windows event log. Restart the volume shadow copy Service. You can use the Windows command '**vssadmin list writers**' to determine the status of the volume shadow copy service. It might be necessary to reboot the machine to clear the Volume Shadow Copy error state.

ANS1952E Invalid symbolic link destination '*file-name*' entered

Explanation

You entered a restore/retrieve destination *file-name* specification that is a symbolic link. To restore to symbolic link, make sure you set the followsymbolic option to yes. Also, check where this symbolic link points. You can restore/retrieve to a symbolic link that points to an existing object.

System action

Processing stopped.

User response

Enter a correct file specification.

ANS1954E Backup processing of 'file-space name' finished with failures.

Explanation

This message indicates that the file system backup has completed, but encountered errors during backup processing.

System action

Processing continues.

User response

Examine the client error log for additional messages related to errors in backing up the file system. Take any corrective action as suggested by the messages.

ANS1956EToo few arguments specified for
the BACKUP GROUP command.

Explanation

Too few arguments were specified for the BACKUP GROUP command.

System action

Processing stopped.

User response

Correct the command and retry the operation.

ANS1957E Showmembers and inactive are mutually exclusive parameters on a query.

Explanation

Showmembers and inactive are mutually exclusive parameters on a query.

System action

Processing terminates.

User response

Specify one of the mutually exclusive parameters on the query

ANS1958W No base group found, attempting a full backup.

Explanation

A differential backup requires a previous full backup to have been performed.

System action

Processing continues, and a full backup is attempted.

User response

None. Perform a full backup before attempting a differential backup

ANS1959I Removing previous incomplete group '*name*' Id:*hi-lo*

Explanation

A previous group backup failed without cleaning up the temporary groups correctly.

System action

The previous incomplete groups are removed and processing continues.

User response

None.

ANS1971E The remote client agent (dsmagent) could not be started.

Explanation

The remote client agent cannot be started. This error message is usually preceded or followed by other messages.

System action

Processing is stopped.

User response

Check the error log for any other messages that might indicate a reason for the failure. Verify that the web client is installed correctly. Try to correct any indicated problems, then try the operation again. If the problem persists, contact IBM technical support for further assistance.

ANS1972E The connection to the remote client agent (dsmagent) failed. Either the port number could not be read, or the port number is invalid.

Explanation

An error occurred when trying to read the port number. A connection to the remote client agent cannot be made.

System action

Processing stopped.

User response

Check the error log for any other messages that might indicate a reason for the failure. Verify that the web client is installed correctly. Try to correct any indicated problems, then try the operation again. If the problem persists, contact IBM technical support for further assistance.

ANS1973I VSS writer for system object '*name*' does not exist. Restore skipped.

Explanation

Microsoft Volume Shadow Copy Service does not detect a writer for this system component. Either the component is not installed or is not running..

System action

Object skipped.

User response

Install or enable the affected system service and retry the operation.

ANS1974W Error removing previous incomplete group Id:*hi-lo*

Explanation

A previous group backup failed without cleaning up the temporary groups correctly, and the error still can not be cleaned up.

System action

The previous incomplete groups remain and processing continues.

User response

None.

ANS1975W IBM Storage Protect server error *reαson* occurred closing and renaming the group

Explanation

An error was encountered closing and renaming the temporary group.

System action

The backup is unsuccessful.

User response

Ensure that the user has the proper authority to update the group and try the operation again.

ANS1976E The specified system service is not valid.

Explanation

The specified system service is not valid.

System action

Processing stopped.

User response

Correct the command and retry the operation.

ANS1977E Dsmcad schedule invocation was unsuccessful. This command will be tried again in 10 minutes.

Explanation

Dsmcad was unable to get the valid scheduler information from the dsmc schedule process. This could be due to some problems during the scheduler initialization, such as incorrect option usage.

System action

Dsmcad will try to invoke the scheduler again in 10 minutes in order to get the valid information.

User response

Check the console and error logs to determine what kind of error occurred during the dsmc process and correct the problem.

ANS1978E The IBM Storage Protect server is downlevel and does not support the requested function. See error log for version information.

Explanation

The function being used requires a more current IBM Storage Protect Server.

System action

The operation fails.

User response

Upgrade your IBM Storage Protect Server to a level that supports this function. See error log for version information.

ANS1979E The IBM Storage Protect Storage Agent is downlevel and does not support the requested function. See error log for version information.

Explanation

The function being used requires a more current IBM Storage Protect Storage Agent.

System action

The operation fails.

User response

Upgrade your IBM Storage Protect Storage Agent to a level that supports this function. See error log for version information.

The IBM Storage Protect Server
and IBM Storage Protect Storage
agent are downlevel and do not
support the requested function.
See error log for version
information.

Explanation

The function being used requires a more current IBM Storage Protect Server and IBM Storage Protect Storage agent

System action

The operation fails.

User response

Upgrade your IBM Storage Protect Server and IBM Storage Protect Storage agent to a level that supports this function. See error log for version information.

ANS1981E Server :Version ver, Release rel, Level lev.subl Storage Agent:Version SAver, Release SArel, Level SAlev.SAsubl

Explanation

This message supplies extra detail to downlevel messages.

System action

The operation fails.

User response

This message supplies extra detail to downlevel messages.

ANS1986E Initialization functions cannot open the trace file specified.

The file could not be opened during initialization. The specified path might be incorrect. It is also possible that the current user does not have permission to write to the tracefile in the directory specified. It is also possible that no space is available at the tracefile location.

System action

Processing stops.

User response

Make sure the tracefile option points to a valid path and that the user has proper permissions to write to the specified file.

ANS1987E A destination file specification is not allowed with this command.

Explanation

Of all the system object restore commands only RESTORE ASR allows the entry of a destination file specification.

System action

Processing stopped.

User response

Re-issue the command without a destination file specification.

ANS1989E Initialization functions cannot open the error log file specified.

Explanation

The error log file could not be opened during initialization. The specified path may be incorrect. It is also possible that the current user does not have permission to write to the logfile in the directory specified. It is also possible that no space is available at the given logfile location.

System action

Processing terminates.

User response

Make sure the logfile option points to a valid path and that the user has proper permissions to write to the file specified.

|--|

The '*filesystem name*' volume mount point can not be accessed. The IBM Storage Protect return code is '*rc*'.

Explanation

The client is unable to access volume mount point. The common reasons for this are that the account under which the client is running does not have access to the volume mount point, or the volume is mounted onto a cluster volume which is currently not available.

System action

The inaccessible mount point is skipped and processing continues. with the next mount point or volume.

User response

Check the error log for additional messages that might yield additional information about the problem that prevents access to the volume mount point. Ensure that the IBM Storage Protect client is running under an account which as access to the volume mount point. Ensure that the mount point is not accessing a clustered volume. Please refer to Microsoft KB Article 280297 for more information about how to configure volume mount points on a clustered server.

ANS1991E An error occurred processing registry key '*key-name*', data value '*value-name*'. See the client error log for additional information about this error.

Explanation

An unexpected error occurred when the client tried to read or update the Windows registry. Additional information regarding the error is usually placed in the error log.

System action

The operation might not execute correctly, depending on the error.

User response

Check the client error log for any other messages that might have been logged when this message was written, and take any corrective action suggested by those messages. If the problem persists, contact IBM support for further assistance.

ANS1995W Objects of different types cannot be deleted at the same time.

Deleting objects of different types is not allowed. For example, deleting Backup Sets and regular file objects at the same time is not possible.

System action

No processing takes place.

User response

Select objects of the same type to perform delete operation.

ANS1996W The volume mount points enumeration on '*filesystem name*' volume failed. Windows system error code: *error*; reason: '*errorreason*'.

Explanation

The client was unable to scan the specified volume for volume mount points. The error information captured indicates the reason for the failure. A common reason is that the account under which the client is running does not have access to the volume.

System action

The processing continues with the next volume.

User response

Ensure that the client is running under an account which has access to the volume and volume mount points. Correct the condition causing the error and try the operation again. If the problem persists, contact your system administrator or IBM Storage Protect administrator for further help.

ANS1997W No files have been previously backed up for the VSS component 'component-name'.

Explanation

You tried to restore the Microsoft Volume Shadow Copy (VSS) System State component which does not contain file data. This is not necessarily a problem.

System action

Processing continues.

User response

Check the error log for any other messages that occurred during backup. The logs can indicate a reason for the failure.

ANS1998W Transaction byte limit '*name*' is not supported by the server. Value reset to *limit*

Explanation

The TXNBYTELIMIT is larger than the server supports. The value will be reset to a supported limit.

System action

TXNBYTELIMIT is reset, and processing continues.

User response

Set the option to a value supported by the server.

```
ANS1999E type of the operation processing of 
'filespace-name' stopped.
```

Explanation

The client has encountered a condition where it can not continue processing the specified file space. The IBM Storage Protect client error log or schedule log should contain additional messages related to this error.

System action

Processing stops.

User response

Check the IBM Storage Protect client error log and schedule log for any additional messages related to this error. Take any corrective action that might be suggested by the related messages, then try the operation again. If the problem persists, contact your IBM Storage Protect administrator for further assistance.

```
ANS2025W Object 'object-name' has been removed from DB (Fix IT19964).
```

Explanation

Fix of the APAR IT19964

System action

None

Nothing

ANS2026W

Bad sectors were detected on the volume 'volname'.

Explanation

Bad sectors are skipped during image backup/restore operations.

System action

Processing continues.

User response

Make sure the volume data is not corrupt by using system tools like chkdsk (Windows) or fsck (Unix).

ANS2027E GSKit function *func-name* failed with *error-code*: During the SSL/TLS handshake, the client could not agree on a supported SSL/TLS protocol version to use with server. *session*

Explanation

A GSKit function has failed with the GSK_ERROR_BAD_MESSAGE.

System action

Processing stopped

User response

Make sure you have configured the key database for SSL communication as described in the documentation. Possible issues could be during the SSL/TLS handshake, the client could not agree on a supported SSL/TLS protocol version to use with server If the problem persists, contact IBM Storage Protect customer support.

ANS2032I The client VM restore is skipping the unsupported Independent disk : *vmdk*

Explanation

The VMware vStorage APIs do not support snapshoting Independent disks, no backups were created.

System action

Processing continues.

User response

None.

```
ANS2033W 'symboliclink name': is a symbolic
link to a file or directory in a
different file system.
```

Explanation

The dsmls file specs operand or the used file list contains a symbolic link to a file or directory in another file system. Processing may lead to incorrect status of the object the symbolic link refers to.

System action

Status of objects are displayed.

User response

To display the correct status of objects use dsmls with the full qualifying path to the objects.

ANS2036W Pruning functions cannot open one of the IBM Storage Protect prune files: *log-name*. errno = *errno-value*,

Explanation

The file "*log-name* could not be opened during pruning. The system set the error code *errno-value*. If the reason given is "access denied," the current user does not have permission to write to the file in the directory specified. It is also possible that no space is available at the given file location or another IBM Storage Protect process started by different user id is performing pruning at the same time.

System action

Pruning stops, processing continues.

User response

Set the DSM_LOG (or DSMI_LOG) environment variable to a directory into which the current user can write.

ANS2037W Schedule log pruning failed.

The schedule log pruning function completed with errors.

System action

Processing continues.

User response

Check error log for possible reasons of failure.

ANS2038W Invalid option '*option-name*' received from the IBM Storage Protect server client options set.

Explanation

The client received an invalid option from the IBM Storage Protect server's client option set. Although most syntax checking for client option set options is done by the server, there are still errors that can only be detected by the client. These errors include:

- Option value is not correct.
- Options that have been retired by newer versions of the IBM Storage Protect client.
- Missing brackets or directory delimiters.
- Include and exclude patterns that are too complex.

System action

The option is ignored by the IBM Storage Protect client.

User response

Contact the IBM Storage Protect server administrator to determine if the option can be removed from the client option set.

ANS2039E Invalid destination file specification '*file-name*' entered

Explanation

The destination file specification must end with directory delimiter when performing a file list restore, or when the restore specification is for more than one file, or when the option SUBDIR YES is in effect.

System action

Processing stopped.

User response

Specify a destination that ends with directory delimiter.

ANS2040E	While attempting to communicate
	with the remote client, a version
	check reveals that the versions
	do not match. The version is
	remoteversion but the expected
	version is <i>localversion</i> .

Explanation

During initialization between the local client and the remote client, version checking reveals that the versions do not match. This is usually the result of an upgrade of one client module without upgrading other client modules that are part of product solution.

System action

The calling procedure returns and control is passed back the user.

User response

Check the versions of all IBM Storage Protect Client products that communicate with each other and ensure that they are all at the same version, release, and level.

ANS2041E Snapshot Differencing support is not available on the specified NetApp filer.

Explanation

Incremental by snapshot difference backup cannot be performed because required support on the specified NetApp filer is not availble. .

System action

Processing terminates.

User response

None.

ANS2042W 'symboliclink':is a symbolic link to a file or directory in another filesytem. ACLs or extended attributes might not be backed up.

Explanation

The backup or archive operand contains a symbolic link to a file or directory in another file system.

Processing may lead to loss of ACLs or other extended attributes because they might not be processed.

System action

The file data is backed up. Processing continues with the next object.

User response

If you need to ensure that ACLs and other extended attributes are backed up successfully, do not use symbolic links to back up files on other file systems of different file system types. Instead use IBM Storage Protect to process the other file system directly.

ANS2043I The virtual machine template '*name*' has already been backed up.

Explanation

Virtual machine templates are skipped if no change has occurred since the last backup.

System action

Processing skips this virtual machine template.

User response

To back up this virtual machine template, run an incremental forever full backup operation.

ANS2044E The template virtual machine '*name*' cannot be restored when the IBM Storage Protect data mover node on the vStorage Backup Server is connected directly to an ESX/ESXi host.

Explanation

The VMware vStorage API do not support template virtaul machine operations when connected directly to an ESX/ESXi host.

System action

Processing stops for this template virtual machine

User response

Virtual machine template operations are supported when the IBM Storage Protect data mover node connects directly to a ESX/ESXi host. Modify the VMCHOST to connect the IBM Storage Protect data mover to a vCenter Server.

ANS2045E

The VMENABLETEMPLATEBACKUPS option is not specified. The virtual machine template '*name*' can not be backed up.

Explanation

The VMENABLETEMPLATEBACKUPS template option must specify YES in order for a virtual machine template to be included in a backup operation. The default value is NO.

System action

Processing stops for this template virtual machine

User response

Use the option -vmenabletemplatebackups=yes and run the operation again.

ANS2046S	Error ' <i>errtxt</i> ' (errno= <i>errno</i>) occurred trying to write to audit
	log ' <i>file-name</i> '. The audit log function is disabled.

Explanation

There was an error encountered writing to the audit log (for example, there is not enough space on the disk).

System action

Audit logging is disabled for the rest of the operation. The return code for the operation is set to 12 to indicate that the contents of the audit log are incomplete.

User response

If this is an out of space condition either free up space on the volume or try to write the audit log to a volume with more space.

ANS2047E	An unexpected error was
	encountered processing a system
	state/services request.
	IBM Storage Protect function
	name : <i>function-nαme</i>
	IBM Storage Protect function :
	function-desc
	IBM Storage Protect return code :
	TSM-rc
	IBM Storage Protect explanation :
	TSM-msg
	IBM Storage Protect file : <i>file-</i>
	name (line-number)

None.

System action

Processing the system state stops.

User response

Contact the IBM Storage Protect administrator with the information provided in this message.

ANS2048W Named stream of object 'objectname path-name file-name' is corrupt.

Explanation

One or more of the file's named streams are corrupt.

System action

The named stream is not restored/retrieved.

User response

The backup copy of the named stream is damaged. The file is restored to as great an extent as possible, but the file should be examined to verify that it is usable.

ANS2049W Named stream of object '*objectname*' may be corrupt.

Explanation

One or more of the file's named streams may be corrupt.

System action

The named stream is restored/retrieved to as great an extent as possible.

User response

The backup copy of the named stream may be damaged. The file is restored to as great an extent as possible, but the file should be examined to verify that it is usable.

ANS2050E IBM Storage Protect needs to prompt for the password but cannot prompt because the process is running in the background.

Explanation

If PASSWORDACCESS=PROMPT or if the password that is stored locally is incorrect, IBM Storage Protect attempts to prompt the user for the password. The attempt to prompt the user fails because the process is running in the background. When a process is running in the background, prompting is not allowed.

System action

Processing stopped.

User response

If RUNASSERVICE=YES, do not set PASSWORDACCESS=PROMPT. Use PASSWORDACCESS=GENERATE.

ANS2051W The local snapshot repository was not found on *location*.

Explanation

The specified directory for the local snapshot location does not exist.

System action

Processing continues.

User response

A new local snapshot repository will be build in the specified directory.

ANS2052E Information about the disk subsystem is missing.

Explanation

The local snapshot repository could not be initialized due to missing information about the disk subsystem.

System action

Processing stops.

User response

The application ensures that the disk subsystem is initialized properly. Check for preceding error messages.

ANS2053E	A memory allocation error has
	occurred in file <i>filename</i> , line
	number <i>linenumber</i> .

Enough memory was not available to continue processing.

System action

Processing ends.

User response

Ensure that your system has sufficient real and virtual memory. Close unnecessary applications.

ANS2054E Operating system error errno: messagetext.

Explanation

The application encountered an unexpected message error during the execution of a system function. The respective operating system error and message text will be displayed.

System action

Processing stops.

User response

Check the specific error message.

ANS2055I The local snapshot manager could not be locked.

Explanation

The local repository is locked by another application. This process will proceed when the other application unlock the local repository.

System action

Processing continues.

User response

None.

ANS2056I Waiting maximal *timeout* seconds until the lock is released by the other application.

Explanation

While the local repository is locked by another application, the program will wait a specific period of time to proceed. For example, in the mySAP environment, the wait period is 1 hour.

System action

Processing continues.

User response

None.

ANS2057E	Local snapshot manager not
	initialized.

Explanation

The local snapshot repository was used without previous initialization.

System action

Processing ends.

User response

The system normally ensures that the local repository is initialized. Check for preceding error messages.

ANS2058E The data container with ID *dcID* could not be updated in the local repository.

Explanation

During a FlashCopy backup the target set record in the local repository is updated with the correspondent properties. A failure occurred during that process.

System action

Processing ends.

User response

Check for preceding error messages like memory allocation error or other system error.

ANS2059E Cannot find a target data container that match with the source data container.

Explanation

During a snapshot type backup or hardware function, the process tries to find a target data container that match to the source data container to satisfy the operation. A matching target data container could not be found.

System action

Processing ends.

See the rules for select one of multiple target data containers. For example, this message will be displayed if the user is trying to start a FlashCopy backup of type 'INCR' and all the target sets are being used for the FlashCopy type 'COPY'. Make sure also that the target volumes are available to the backup system and the syntax is correct for the following setup file parameters: 1. shark_target_volume 2. shark_copy_service_code 3. java_home_directory 4. primary_copyservices_servername 5. shark_username 6. shark_password

ANS2060W Cannot find a volume in the target data container *dcID* to match with the source *srcvol*.

Explanation

This warning message indicates that for the specific source not any target volume could be found in this target data container that matches for a FlashCopy operation. If multiple target data containers are being used, the processing will continue checking the volumes of the next target data container.

System action

Processing continues.

User response

None.

ANS2061W The target data container with ID dcid was not found in the local repository.

Explanation

An inquire of the data container with the specified ID could not be satisfied because that target set does not exists in the local repository.

System action

Processing may continue.

User response

The application that is requesting the inquire will decide whether or not the error should end the program. Check for following messages.

ANS2062W Could not find a target data container in the state *state* to fulfill the requested criteria.

Explanation

A data container in the specified state was not found in the local repository to satisfy specific criteria requested by the application.

System action

Processing may continue.

User response

Which criteria have been passed is application specific. Check for following messages. The application will decide whether or not that warning should end the program.

ANS2063W The local snapshot repository already exists on the directory *location*.

Explanation

An application tried to create the local repository in a directory that already exists.

System action

Processing may continue.

User response

The application will decide whether or not that warning should end the program. Check for following messages.

ANS2064I The local snapshot repository will be created on the directory *location*.

Explanation

The local snapshot repository containing information about the state of the data containers is being created.

System action

Processing continues.

User response

None.

ANS2065I	The local snapshot repository
	could not be created on the
	directory location.

A failure occurred creating the local snapshot repository.

System action

Processing ends.

User response

Look for a operating system error message.

ANS2066E Cannot read the .fct file *filename*.

Explanation

The .fct file containing the target data containers was not found or is not accessible.

System action

Processing ends.

User response

Check the name, the path and the right of the file.

ANS2067E The exception CLsmException was thrown. Reason: *txt*.

Explanation

An unexpected error occurred processing a function of the local snapshot repository.

System action

Processing ends.

User response

Check the specific reason.

ANS2068E No target LUNs were found for the data container *dcID* in the .fct file *filename*.

Explanation

The program will search in the .fct file for each specific data container a list of entries with the label <PREFIX>TARGET_VOLUME where the prefix depends on the hardware type. Either you have a wrong label for the target volumes of the specified data container or this data container in the .fct file does not have any target LUNs.

System action

Processing ends.

User response

This error can only occurred if the application does not have a GUI where the user provides the input of the target data containers and the format will automatically be checked. If so, please check the format of the .fct file.

ANS2069E Cannot read the file *filename* of the local snapshot repository.

Explanation

The system keeps some information about the state of the data containers locally in a file. This file was not found or is not accessible.

System action

Processing ends.

User response

Check the name, the path and the right of the file.

ANS2070E	The repository state file <i>filename</i>
	is empty or has a wrong format.

Explanation

The system keeps some information about the state of the data containers locally in a file. This file was found but the expected format of the data in not correct.

System action

Processing ends.

User response

Normally the system ensures that the format of this file is correct. Check for preceding error.

ANS2071E The data container *dcID* could not be inserted in the local snapshot repository.

Explanation

The system keeps some information about the state of the data containers locally in a file. Inserting an entry for a new data container occurred an error.

System action

Processing ends.

This is an unexpected error. Check for preceding error. If not any other error can be seen, collect the logs and traces and contact the support.

ANS2072EAn unexpected error was
encountered processing a IBM
Storage Protect operation using a
hardware or snapshot function.
IBM Storage Protect function
name : function-name
IBM Storage Protect function :
function-desc
IBM Storage Protect return code :
TSM-rc
IBM Storage Protect file : file-
name (line-number)

Explanation

None.

System action

Processing stops.

User response

Contact the IBM Storage Protect administrator with the information provided in this message.

ANS2073E The file *filename* of the local snapshot repository could not be opened for writing.

Explanation

The system keeps some information about the state of the data containers in the local snapshot repository. Opening a file of this repository occurred an error.

System action

Processing ends.

User response

Check the rights permission of that file.

ANS2074E Cannot open user input FlashCopy target file '*fct_file*'.

Explanation

The FlashCopy target file that the user provided cannot be read.

System action

The operation fails.

User response

Run the client configuration utility and provide a valid FlashCopy target user input file.

ANS2075E	There is no VTOC data available for
	the volume. The volume cannot be
	backed up.

Explanation

The volume disk label type is not VTOC. It is possible that your disk is formatted with an EFI label. The IBM Storage Protect client on Solaris currently supports only VTOC disk labels.

System action

The volume is not backed up.

User response

Do not attempt to backup volumes formatted with a non-VTOC disk label.

ANS2076E	program-name: Space Managment
	can not be added for file system
	' <i>filesystem</i> ' The length of the
	file system name exceeds the
	maximum length of ' <i>maxlength</i> '
	which can be stored in a DMAPI
	attribute.

Explanation

The DMAPI has a limitation in the size of data that can be stored in a DMAPI attribute. If the lenght of the file system name exceeds this limit the IBM Storage Protect client can not add space management to the file system.

System action

Space management cannot be added to file system.

User response

Please make sure that the length of the file system name does not exceed the DMAPI limit.

ANS2077E program-name: Reconcile for file system 'filesystem' can not be started for the selected mode in a non-scout environment.

Please use Two Way Orphan Check
Reconcile instead.

The IBM Storage Protect client reconciliation program can not be started in orphan check or stub restore mode when the HSM system is configured to run without the scout daemon.

System action

Reconcile can not run in a non scout environment.

User response

If you have configured a non scout environment you need to use the Two Way Orphan Check Reconcile.

ANS2078E System state backup is not allowed CLUSTERNODE is set to YES.

Explanation

When the CLUSTERNODE option is set to YES, the backup systemstate command is not valid.

System action

System state backup is stopped.

User response

If the CLUSTERNODE option is incorrectly set to YES, then change the option to NO and try the operation again. Otherwise see the backup-archive client manual for further information about configuring the client to run in a cluster environment.

ANS2079E Error processing 'filespace namepath-namefile-name': error scanning snapshot

Explanation

This message is issued when the IBM Storage Protect client is unable to read data from a snapshot used for the backup. If you are performing the Microsoft Volume Shadowcopy Service (VSS) snapshot backup one possible cause is that the operating system deleted a VSS snapshot because the shadow copy storage could not grow. If you are performing the snapshot difference incremental backup on normal NetApp/N-Series volumes one possible cause is that the base snapshot was accidentally removed from the NetApp file server.

System action

Backup processing for the file system stops.

User response

If you were performing VSS snapshot-based backup, examine the client error log and the Microsoft Windows system event log for any other messages that might help identify the problem. If there are no obvious reasons for the failure, try the operation again,the problem might be caused by temporary I/O conflicts between VSS and other system disk I/O activities. If you were performing snapshot difference incremental backup, contact your IBM Storage Protect administrator to verify that base snapshot was not accidentally deleted.

```
ANS2080W The value 'option' for the option
'option' is no longer supported and
will be ignored by IBM Storage
Protect client in this release.
```

Explanation

The specified option value is in the process of being made obsolete and will be ignored by the client in this release. This option value will be removed in the next release and will no longer be valid.

System action

Processing continues.

User response

Update the option value or remove the option from the option file. Also check the documentation to see if this option has been replaced by a newer option.

```
ANS2083W No vApps that match the input specification were found.
```

Explanation

A vApp that matches the specified input or the VAPP value in the DOMAIN.VCD option was not found.

System action

The operation is stopped

User response

Make sure the the VAPP value in the DOMAIN.VCD option is correct.

ANS2084I Creating a new vApp

The estore is attempting to create the destination vApp.

System action

This message is for informational purposes only.

User response

No action is required.

ANS2085E The virtual machine is configured as a fault tolerant virtual machine. As a result, it cannot be backed up.

Explanation

vSphere does not allow for the snapshot or backup of fault tolerant virtual machines with vStorage API for Data Protection.

System action

The virtual machine is not backed up.

User response

To back up a fault tolerant virtual machine with vStorage API for Data Protection, first disable fault tolerant. Then, after the backup completes, enable fault tolerant.

ANS2088E	Session rejected: The client does
	not use unicode.

Explanation

The server cannot accept the client session because the client does not use unicode and the node already contains a unicode filespace. The server records whether or not the client's data is unicode, and does not let the node change this attribute.

System action

Processing stops.

User response

Logon to the server from a client with a platform that uses unicode data. For example, the original platform that was used to create the existing filespaces for this node. Alternatively, if the client node needs to change to the platform that is currently being attempted, contact the server administrator to remove the existing filespaces that contain unicode data and try the node connection again.

ANS2089E The string *string_text* can not be converted to Unicode.

Explanation

An object contains a multibyte sequence that is invalid for the current locale.

System action

The operation stops.

User response

Verify that the locale is appropriate for the objects that are processed.

```
ANS2090I The virtual machine folder could not be found in this path: 'name'.
```

Explanation

The destination target does not have the original inventory path that was saved with the virtual machine. As a result, the virtual machine is restored to the top level of the ESX/ESXi inventory.

System action

Processing continues

User response

None

```
ANS2091I The virtual machine resource
could not be found in this path:
'name'.
```

Explanation

The destination target does not have the original resource path that was saved with the virtual machine. As a result, the virtual machine is restored to the top level of the ESX/ESXi inventory.

System action

Processing continues

User response

None

ANS2092I The restore process will override the original inventory path that

was saved with this virtual machine.

Explanation

Specifying the -datacenter or -host option will override the original inventory path that was saved with the virtual machine. As a result, the virtual machine is restored to the top level of the ESX/ESXi inventory.

System action

Processing continues

User response

None

ANS2093E The remote file system agent is downlevel and does not support this operation. NODENAME : node MULTI-NODE NAME : multi-node hostname : host TCP/IP address : tcpaddr:tcpport version : version.release.level..mod

Explanation

None.

System action

The operation fails.

User response

Upgrade the remote file system agent to a supported level.

ANS2097E Unable to establish a session with the IBM Storage Protect server as target node '*target*' using agent node '*agent*'.

Explanation

None.

System action

Processing ends.

User response

Ensure that the multi-node name exists on the server and that the agent node has the proper authority to target node listed.

ANS2100E

Backup of virtual machine '*virtual-machine-name*' cannot continue because an invalid disk area was encountered during backup.

Explanation

During a backup of the virtual machine, one or more virtual hard disks indicated an invalid disk area for backup such as a length of zero, a length greater than the size of the disk, invalid starting position, or negative values.

System action

The backup was stopped.

User response

Check that the virtual machine's storage is configured properly, working correctly, and all storage hardware is properly connected to the virtual machine. Try the command again. If the problem persists contact IBM Storage Protect customer support.

ANS2101E Compressed data grew.

Explanation

The size of data is growing after compression

System action

Processing continues.

User response

The application must abort the transaction.

Please turn off compression and try to resend the object.

ANS2102E File list processing not started

Explanation

An error occured before the file list processing was started.

System action

Processing stops.

User response

Examine the client error log for additional messages that might indicate the reason for the problem. Try to follow the suggested corrective actions (if any) and try the operation again.

ANS2104E

An error occured after processing the file list.

Explanation

An error occured after the file list processing completed.

System action

Processing stops.

User response

Examine the client error log for additional messages that might indicate the reason for the problem. Try to follow the suggested corrective actions (if any) and try the operation again.

ANS2105I File list entry not Processed: File List Entry

Explanation

A file list operation encounted an error. This entry from the file list was not processed.

System action

This message is for auditing purposes only.

User response

This message is for auditing purposes only.

ANS2106I Connection to primary IBM Storage Protect server primary server; failed

Explanation

A communication error occured while attempting to connect to the primary server. The node is configured for replication and will attempt to connect to the failover server.

System action

Processing continues.

User response

Contact the IBM Storage Protect server administrator to verify if the primary server is available. If the primary server is available, check the error log for communications failures and correct any configuration issues. If the IBM Storage Protect server is not available, allow the node to fail over to the failover server as configured by the primary IBM Storage Protect server administrator.

ANS2107I Attempting to connect to failover server failover server; at failover server; : TCP/IP Port;

Explanation

The node is configured for replication and will attempt to connect to the failover server. The failover server address and port are configured by the primary IBM Storage Protect server administrator and are saved in the options file.

System action

Processing continues.

User response

Contact the IBM Storage Protect server administrator to verify if the primary server is available. If the primary server is available, check the IBM Storage Protect error log for communications failures and correct any configuration issues. If the IBM Storage Protect server is not available, allow the node to fail over to the failover server as configured by the primary IBM Storage Protect server administrator.

ANS2108I	Connected to failover server
	failover server;.

Explanation

The node is configured for replication and has successfully connected to the failover server.

System action

Processing continues.

User response

None.

ANS2110I Connection to failover server IBM Storage Protect *failover server;* failed

Explanation

A communications error occured while attempting to connect to the failover server. The node is configured for replication and an attempt to connect to the failover server was made but failed.

System action

Processing continues.

User response

Contact the IBM Storage Protect server administrator to verify if the failover server is available. If the failover server is available, check the error log for communications failures and correct any configuration issues.

ANS2111E The REPLSERVERNAME entry for the specified MYREPLICATIONSERVER option was not found.

Explanation

The MYREPLICATIONSERVER option must have a matching REPLSERVERNAME entry in the options file. The REPLSERVERGUID, REPLTCPPORT, and REPLTCPSERVERADDRESS must also be specified. These options are normally set by the IBM Storage Protect server administrator and saved to the options file during logon to the primary server.

System action

Processing stops.

User response

Manually edit the options file to either correct or remove the options.

ANS2112I failover server is configured as 'read-only'. Backup and Archive operations are not supported when the failover server is in 'read-only' mode

Explanation

The IBM Storage Protect client has established a session with a server that is configured as 'read-only'. The IBM Storage Protect server is configured as a replication server and will not accept data from this node.

System action

Processing continues.

User response

The IBM Storage Protect may be used for Restore, Retrieve and Query operations. Backup and Archive commands will fail. The IBM Storage Protect server administrator can enable Backup and Archive operations for the node with the 'Update Node' command.

ANS2113E The command is not enabled when connected to the failover server in failover mode.

Explanation

The IBM Storage Protect client has failed over and established a session with a failover server. The IBM Storage Protect server is configured as a replication server and will not accept data from this node. Commands that store data on the server are disabled.

System action

Processing continues.

User response

You can use the IBM Storage Protect client for Restore, Retrieve, and Query operations. Backup and Archive operations will fail.

ANS2114W IBM Storage Protect application protection did not copy the VSS Manifest files from VM '*VM*'.

Explanation

The VSS Manifest files are not found on the guest machine.

System action

The VSS Manifest files cannot be copied. Verify that the VSS and SQL Writer services are running on the guest VM

User response

None

ANS2115I Replication server connection information saved: connection information;

Explanation

This node is configured for replication. The replication server connection information has been saved to the options file. The replication server options are set by the IBM Storage Protect Administator, sent to the client during logon, and are saved to the options file.

System action

Processing continues.

User response

None.

ANS2116W IBM Storage Protect application protection did not back up the VSS Manifest files from VM '*VM*'.

Explanation

A failure occurred while backing up the files that are necessary for application protection.

System action

The back up of this VM failed.

User response

Check the dsmerror.log for additional information. Then try the operation again.

ANS2117E Source volume is of subtype *devtype* and destination is of subtype *dev-type*. Destination must be larger than source.

Explanation

Logical volumes from scalable volume groups (subtype DS_LVZ) do not contain an LVCB. That is, the very first block contains user data.

AIX LVM volumes from original volume groups (subtype LVM) contain a Logical Volume Control Block (LVCB) on the first block (512 bytes) of the volume. When restoring to a volume of subtype LVM, the first block must be skipped in order to preserve the existing LVCB of the destination volume. That is, the restore operation begins writing at the second block of the volume.

This means that given two volumes of identical size, one of subtype DS_LVZ and the other is of subtype LVM, the latter has one less 512-byte block in which to store user data. Thus when you restore a volume of subtype DS_LVZ to a volume of subtype LVM, it is not sufficient for the destination volume to be the same size as the source volume. Instead, the destination volume must be at least one 512-block larger than the source volume.

System action

The restore operation is not performed.

User response

Make sure that both source and destination logical volumes are of the same type, or choose a larger destination volume, or increase the size of the destination volume.

ANS2118I A write failure occurred while attempting to save node replication failover values to the options file.

Explanation

A write failure is often a result of insufficient access permissions to the options file, but could also be caused by the lack of available disk space. The replication server connection information can not be saved and failover will not be possible.

System action

The operation failed.

User response

Check the local disk for possible causes of the write error, and check to see that sufficient access to the options file is configured.

ANS2119I An invalid replication server address return code rc value = *rc-value* was received from the server.

Explanation

An invalid replication server address return code indicates that the server was not able to aquire connection information.

System action

Possible server problem.

User response

Check the server log for more information.

ANS2120W	The last store operation date
	reported by the server replication server; of server commit date; UTC
	does not match the last store
	operation date of <i>client commit</i>
	date; UTC stored by the client for
	the filespace <i>filespace;</i> .

The last store operation date reported on the server does not match the date stored locally on the client. If connected to the replication server it is likely that the replication was done before the last store operation from the client to the primary server. Hence, the replication is out of date. If connected to the primary server it is likely that the previous backup was done from another machine.

System action

Processing continues.

User response

Contact the IBM Storage Protect server administrator. Restoring from an out of date replica may lead to loss of data. If the primary server cannot be recovered, a full backup to the replica may be appropriate. If connected to the primary server, the message can be ignored.

ANS2122E The name of virtual machine 'VMname' ends with a period. The backup/restore of such machines is not supported.

Explanation

The specified virtual machine ends with a period character that are not supported for virtual machine backup and restore operations.

System action

The backup for the specified virtual machine fails.

User response

Rename the virtual machine so that it does not ends with period.

ANS2123W Issue the dsmc SET PASSWORD -type=VCD 'vCloud Director hostname' 'userid' 'password' command to save an encrypted password.

Explanation

The VCDPW option was found either in an options file or as a command- line entry. Although both methods of entry are allowed, they present a security risk because the password is in plain text and is not encrypted.

System action

The option is accepted and the VCD password is used in the current session.

User response

To save an encrypted password, issue the following command:

dsmc SET PASSWORD -type=VCD 'VirtualCenter hostname' 'userid' 'password'

ANS2124W Client node replication table is locked by another process.

Explanation

Another process is using the client node replication table.

Only one process may use it at a time.

System action

This process does not use the client node replication table.

User response

You can serialize processes using the client node replication table. Or you can reconfigure the current process to use a different table path to avoid contention.

```
ANS2126E The Organization VDC node
that contains snapshots of
Organization VDC 'org vdc name'
of organization 'org name' was not
found.
```

Explanation

The Organization VDC node contains the backup data to be restored. The specified organization and organization VDC are not mapped to this Organization VDC node. As a result, the restore operation cannot proceed.

System action

The operation stops.

User response

Verify that the specified organization, organization VDC, and vApp are correct.

ANS2127E The snapshot data that is required to restore '*vapp name*' cannot be

retrieved from the IBM Storage Protect Server.

Explanation

The required snapshot data was unable to be retrieved from the IBM Storage Protect Server.

System action

The operation stopped.

User response

Check the dsmerror.log file for information about why the data was not retrieved. Then, try the operation again. If the problem persists, visit the IBM Support Portal for additional information at http:// www.ibm.com/support/entry/portal/.

ANS2128E Failed in creating a restored version of vApp '*vapp name*'.

Explanation

The operation to create a restored vApp on the vCloud failed. The data associated with the vApp snapshot might not be complete.

System action

The operation stops.

User response

Check the dsmerror.log file for information about why the operation failed. Then, try the operation again. If the problem persists, visit the IBM Support Portal for additional information at http://www.ibm.com/ support/entry/portal/.

ANS2129E A VM you tried to rename '*rename*' did not appear in the list of VMs to restore '*list*'.

Explanation

The VMNAME option for parallel restores requires pairing the name and rename fields together. You cannot rename a VM which you are not attempting to restore.

System action

The operation will not begin.

User response

Verify the syntax of the command and spelling of the VMs you are trying to restore.

ANS2135E The node on the IBM Storage Protect server is in read only mode.

Explanation

The server has prevented a store operation on the IBM Storage Protect server. The most likely explaination for this is the node has failed over to the failover server.

System action

Processing stops.

User response

Contact the IBM Storage Protect server administrator to verify if the primary server is available. If the primary server is available, check the error log for communications failures and correct any configuration issues.

ANS2136E Operation not permitted. The failover server reports the primary server is available. Quit and restart the IBM Storage Protect client and retry the command.

Explanation

The server has prevented a store operation on the failover IBM Storage Protect server. The failover server reports that the primary server is available. However, the IBM Storage Protect client failed over to the failover server.

System action

Processing stops.

User response

Restart the IBM Storage Protect client and verify the primary server connection is made. If the IBM Storage Protect client is unable to connect to the primary server, contact the IBM Storage Protect server administrator to verify if the primary server is available. If the primary server is available, check the error log for communications failures and correct any configuration issues.

ANS2138E Failed in restoring the vApp properties to vApp: 'vapp name'.

The vApp properties were not restored to the created vApp. This failure might be caused by a problem in the backed up vApp or in its metadata.

System action

The operation completes. However, it is possible that the restored object does not contain all of the expected content.

User response

Check the backed up vApps on the vCloud. In addition, check the dsmerror.log file for any additional messages that might be related to this problem. Try the operation again. If the problem persists, visit the IBM Support Portal for additional information at http:// www.ibm.com/support/entry/portal/.

ANS2143E vApp verification failed. Data inconsistency was found.

Explanation

During the verification of a vApp, an inconsistency was found in the backup data.

System action

The restore operation was stopped.

User response

Examine the client error log for any additional messages that might be related to this problem and contact IBM Storage Protect technical support for further assistance.

ANS2145W Warning - updating an existing virtual machine named '*nαme*'. The restore operation continues.

Explanation

The virtual machine exists and will be updated with the disks specified.

System action

The virtual machine will be updated by the restore operation.

User response

No user action is necessary.

ANS2146E

The target vCenter or ESX/ESXi host is no longer supported, for virtual machine backups, by this version of IBM Storage Protect.

Explanation

The target vCenter or ESX/ESXi host is no longer supported, for virtual machine backups, by this version of IBM Storage Protect.

System action

Processing stops for this virtual machine.

User response

Specify another target vCenter or ESX/ESXi host that is supported by this version of IBM Storage Protect.

ANS2147E The virtual machine named '*name*' already exists on the target system.

Explanation

The virtual machine cannot be restored because the name already exists on the target system.

System action

Processing stops for this virtual machine

User response

Use the -vmname option to rename the virtual machine.

ANS2148I Virtual machine templates cannot be backed up in incremental mode, switching to full mode.

Explanation

The backup of virtual machine templates are only supported as full backups.

System action

Processing continues in full mode for this template virtual machine.

User response

To back up this virtual machine template use full mode.

ANS2149E The restore operation for this virtual machine to the target

ESX/ESXi host is not supported because virtual machine hardware version is incompatible.

Explanation

The target ESX/ESXi host does not support the virtual hardware version of the virtual machine. As a result, a restore of the specified virtual machine to this host is not supported.

System action

Processing stops for this virtual machine.

Set

User response

Specify another virtual machine to restore or specify another target ESX/ESXi host that supports virtual hardware version of the virtual machine.

ANS2150E

HSMDISABLEAUTOMIGDAEMONS YES in the dsm.opt file to use HSM multi-server functionality.

Explanation

Set HSMDISABLEAUTOMIGDAEMONS YES in the dsm.opt file to use HSM multi-server functionality.

System action

HSM multi-server processing stops.

User response

Set HSMDISABLEAUTOMIGDAEMONS YES in dsm.opt.

ANS2155W Skipping file '*file-name*'. File related to '*server-name*'.

Explanation

File is already coupled to another server.

System action

HSM continues with normal operation.

User response

Use the correct server to process the file.

ANS2156E The server '*server-name*' was not added to the environment.

Explanation

The requested IBM Storage Protect server was not added to the multi-server environment. There are several causes for this error:

- The file system is not managed by HSM.
- The HSM management is not active for the file system.
- The file system is out of space.
- The default IBM Storage Protect server for the file system was not yet added to the multi-server environment.
- The IBM Storage Protect server name is not valid.

System action

HSM multi-server processing stops.

User response

Eliminate the possible causes for this issue and retry.

ANS2157E The server '*server-name*' was not removed from the environment.

Explanation

The requested IBM Storage Protect server was not added to the multi-server environment. There are several causes for this error:

- The file system is not managed by HSM.
- The HSM management is not active for the file system.
- The IBM Storage Protect server is the default server for the file system and must be removed last.
- The IBM Storage Protect server name is not valid.

System action

HSM multi-server processing stops.

User response

Eliminate the possible causes for this issue and retry.

ANS2158E The server '*server-name*' was not added to the environment. You must first add the default IBM Storage Protect server ('*default-server-name*') for this file system.

Explanation

The requested IBM Storage Protect server was not added to the multi-server environment.

The requested IBM Storage Protect server is not the default server for the file system.

System action

HSM multi-server processing stops.

User response

Add the default IBM Storage Protect server first.

ANS2159I The server '*server-name*' was added to the environment.

Explanation

The requested IBM Storage Protect server was added to the multi-server environment.

System action

HSM multi-server processing continues.

User response

None.

ANS2160I The server '*server-name*' was removed from the environment.

Explanation

The requested IBM Storage Protect server was removed from the multi-server environment.

System action

HSM multi-server processing continues.

User response

None.

ANS2161E The server 'server-name' is not a valid IBM Storage Protect server for this environment.

Explanation

The requested IBM Storage Protect server was not added to the multi-server environment.

System action

HSM multi-server processing stops.

User response

Check the dsm.sys file for the correct IBM Storage Protect server name.

ANS2162E HSM cannot be removed from the file system. The IBM Storage Protect multi-server list is not empty.

Explanation

HSM management was not removed from the file system.

System action

HSM processing continues.

User response

Remove all IBM Storage Protect servers from the multi-server list before removing HSM.

ANS2163E	The default IBM Storage Protect
	server (' <i>server-name</i> ') for the file
	system will be removed.

Explanation

The default IBM Storage Protect server will be removed.

The IBM Storage Protect server list for multi-server will be empty after this step.

System action

HSM processing continues without multi-server support.

User response

nothing.

ANS2165I The server '*server-name*' is the default server and has been removed last.

Explanation

The requested IBM Storage Protect server was removed from the multi-server environment.

System action

HSM multi-server processing continues.

User response

None

ANS2166I The IBM Storage Protect server 'server-name' is not included in the multi-server environment.

Explanation

The requested IBM Storage Protect server is not part of the multi-server environment.

System action

HSM multi-server processing continues.

User response

None.

ANS2167W Can not read SERVERNAME attribute.

Explanation

IBM Storage Protect cannot read the SERVERNAME attribute from file.

System action

HSM multi-server processing continues.

User response

None.

ANS2168W Can not write SERVERNAME attribute.

Explanation

IBM Storage Protect cannot write SERVERNAME attribute to file.

System action

HSM multi-server processing continues.

User response

None.

ANS2169E Skipping - Requested server is not included in multi-server environment for filesystem '*file*system'.

Explanation

The requested IBM Storage Protect server is not part of the multi-server environment.

System action

HSM multi-server processing continues.

User response

None.

```
ANS2170W Skipping - file linked to another server.
```

Explanation

The file is already coupled to another IBM Storage Protect server.

System action

HSM continues with normal operation.

User response

Use the correct server to process the file.

ANS2171E The DMAPI version '*dmapi-version*' is not supported.

Explanation

The DMAPI version installed on this node is not supported from the given IBM Storage Protect client.

System action

Due to this issue the affected HSM process ends.

User response

Use the documentation to identify the supported DMAPI versions. Install a supported DMAPI and retry the HSM command or process.

ANS2172E Command not supported in HSMBACKENDMODE TSMFREE.

Explanation

That command is not supported using an external HSM backend.

System action

Exit programm

User response

Do not use the command

ANS2173E Volume 'volume name' from vFiler 'vFiler name' is mounted using AIX NFS version 4. This configuration is not supported for snapshot difference incremental backups.

Explanation

Snapshot difference incremental backups are not supported for vFiler volumes mounted using AIX NFS version 4.

System action

Snapshot difference incremental backup fails.

User response

This problem is documented by NetApp BURT 630200. Apply the fix for this once it is available from NetApp. Specify "testflag snapdiffenablevfilernfs4" in dsm.opt file and retry the snapshot difference incremental backup.

ANS2174E Conflicting options HSMLOGMAX and HSMLOGRETENTION were specified.

Explanation

Values were specified for both the HSMLOGMAX and the HSMLOGRETENTION options. These options are mutually exclusive.

System action

Processing stops.

User response

Specify a nonzero value for HSMLOGMAX if you wish to have the IBM Storage Protect hsm log wrap when it reaches the specified maximum value. Use HSMLOGRETENTION if you wish you have the hsm log limited in size on a time-based schedule.

```
ANS2175I Data from server 'server-name'
should be recalled using the script
'dsmMultiServerRemove.pl'.
```

Explanation

Migrated files must be recalled before a server can be removed from the multiserver configuration.

System action

The server will not be removed.

User response

Check the documentation for detailed information about the 'dsmMultiServerRemove.pl' script.

ANS2176E The sample journal configuration file " could not be copied to ".

Explanation

The IBM Storage Protect Journal Engine setup wizard tried to create a new journal configuration file by copying the sample configuration file. However the sample configuration file could not be successfully copied.

System action

The IBM Storage Protect Journal Engine setup wizard stops.

User response

Manually copy the sample journal configuration file "config\tsmjbbd.ini.smp" to "baclient\tsmjbbd.ini", then try the IBM Storage Protect Journal Engine setup wizard. The "baclient" and "config" directories can be found in the directory where you installed the IBM Storage Protect Backup-Archive Client. For example, "C:\Program Files\Tivoli\TSM\baclient" and "C:\Program Files\Tivoli\TSM\config"

```
ANS2177E The vCloud vApp named 'vapp
name' already exists on the target
system.
```

Explanation

The restore vApp command does not support restoring a vApp with an existing name.

System action

The restore was not performed.

User response

Execute the required restore command again, considering that the given name for the restored vApp is not used.

ANS2181I Option *primary server;* saved.

Explanation

This node is configured for replication. The primary server name option is now saved to the options file. The replication server options are set by the IBM Storage Protect Administator, sent to the client during logon, and are saved to the options file.

System action

Processing continues.

User response

None.

ANS2182I Option failover server; saved.

Explanation

This node is configured for replication. The replication server option is now saved to the options file. The replication server options are set by the IBM Storage Protect Administator, sent to the client during logon, and are saved to the options file.

System action

Processing continues.

User response

None.

ANS2183E Organization '*Org name*' not found in the vCloud Director.

Explanation

The specified Organization is not recognized by the vCloud Director.

System action

The action requested for the organization is canceled.

User response

Verify that an organization by the specified name exists in the vCloud. Organization names are case-sensitive.

ANS2184E Organization VDC 'Org vDC name' not found in organization 'Org name'.

Explanation

The specified organization VDC is not part of the specified organization.

System action

The action requested for the organization VDC is canceled.

User response

Verify that an organization VDC by the specified name exists in the specified organization. Organization and organization VDC names are case-sensitive.

ANS2185E Failed to log on to the vCloud Director on 'vCD host name' with user name 'vCD user name': Authentication failed.

Explanation

The vCloud credentials specified in the VCDUser and VCDPass options were rejected by the vCloud director.

System action

vCloud operations cannot be performed.

User response

Update the VCDUser and VCDPass options with valid credentials for the vCloud Director.

ANS2187E	Failed to establish connection to
	the vCloud Director on 'vCD host
	name'.

Explanation

A connection cannot be established to the vCloud Director on the host that is specified by the VCDHost and VCDPort options.

System action

vCloud operations cannot be performed.

User response

Verify that the values of the VCDHOst and VCDPort options are valid, network connectivity to the host exists, and that the vCloud Director service is running.

ANS2188E The vCloud protection runtime library is not installed or failed to load.

Explanation

The vCloud runtime library is not installed or cannot be loaded.

System action

vCloud operations cannot be performed.

User response

Verify that the IBM Storage Protect for Virtual Environments vCloud runtime library is installed. If neccessary, reinstall IBM Storage Protect for Virtual Environments.

ANS2189E The vCloud protection runtime library cannot be initialized.

Explanation

The vCloud protection runtime library failed to initialize. This issue might be caused by the Java runtime not being installed.

System action

vCloud operations cannot be performed.

User response

Verify that Java is installed.

ANS2190E The vCloud protection runtime library encountered an internal error.

Explanation

An internal error had occured in the vCloud runtime library.

System action

vCloud operations cannot be performed.

User response

Check the dsmerror.log file for any additional messages that might be related to this problem. Try the operation again. If the problem persists, visit the IBM Support Portal for additional information at http:// www.ibm.com/support/entry/portal/.

ANS2191E An error occurred creating the default VSS staging directory 'path'.

Explanation

The IBM Storage Protect client uses an VSS staging directory to store files related to to VSS snapshot operations. The IBM Storage Protect client was unable to create this directory structure.

System action

The IBM Storage Protect client stopped.

User response

If the problem persists, contact IBM technicalsupport for further assistance.

ANS2192E	Failed to read the node
	configuration information from
	node ' <i>node name</i> '.

Explanation

Node mapping information is required for this vCloud operation. However, the mapping information either does not exist or cannot be read from the specified node.

System action

The operation is canceled.

User response

Make sure that you are accessing the correct node. The node mapping information is stored in the Provider VDC node. If necessary, go to the Configuration page and click 'Run the Configuration Wizard' to make corrections to the node mapping.

```
ANS2193E The required filespace for the vApp 'vapp name' backup does not exist.
```

Explanation

No filespace exists for the specified vApp backup.

System action

The restore was not performed.

User response

Make sure that the specified vApp is correct. Then, try the restore operation again.

ANS2194E The snapshot data is incomplete for vApp '*vapp name*'.

Explanation

Inconsistent data was found in the backed up vApp. It is not possible to restore the specified vApp.

System action

The restore was not performed.

Check the dsmerror.log file for any additional messages that might be related to this problem. If the problem persists, visit the IBM Support Portal for additional information at http://www.ibm.com/ support/entry/portal/.

ANS2195E The number of VMs that are available for restore is different from expected according to the vApp 'vapp name' metadata.

Explanation

Inconsistent data was found in the vApp metadata. It is not possible to restore the specified vApp. More VMs have been backed up than are now available for restore. This may happen due to incomplete node replication or if a file space was deleted.

System action

The restore was not performed.

User response

Check the dsmerror.log file for any messages that may indicate the problem. Run a detailed query for this vApp to verify that all VMs backups exist. If node replication is used, ensure it is working correctly. If the problem persists, visit the IBM Support Portal for additional information at http://www.ibm.com/ support/entry/portal/. Contact IBM Storage Protect administrator for more information.

ANS2196W An incompatible disk configuration is detected for the following disk: '*disk name*'. The individual database restore for the following database is not supported:'*database name*'.

Explanation

One or more database files in this operation are located on the dynamic or GUID Partition Table (GPT) disks. In this configuration, individual database restore is not supported.

System action

Backup of the full VM continues.

User response

To restore the environment to the previous statue, issue a full VM restore.

ANS2197E

The verification test of vApp 'vapp name' indicates that VM data is incomplete in the vApp. The vApp cannot be restored.

Explanation

Inconsistent data was found in the VM for the specified vApp. It is not possible to restore the specified vApp. This may happen due to incomplete node replication or if a file space was deleted.

System action

Operation continues.

User response

Check the dsmerror.log file for any additional messages that might be related to this problem. Run a detailed query for this vApp to verify that all VMs backups exist. If node replication is used, ensure it is working correctly. If the problem persists, perform a FULL new backup of the vApp and visit the IBM Support Portal for additional information at http:// www.ibm.com/support/entry/portal/. Contact IBM Storage Protect administrator for more information.

ANS2198I	Backup of VMware vCloud
	Director vApp 'vApp name' in
	Organization VDC 'Org VDC
	name' of organization 'Org name'
	completed successfully. VMs:
	number of VM backed up out of
	number of VMs in vApp VMs backed
	up successfully.

Explanation

The backup operation completed. The number of VMs backed up and the total number of VMs in the vApp are displayed.

System action

This message is for informational purposes only.

User response

If the number of VMs backed up is less than the total in the vApp please check the error logs for more information.

ANS2200I	***** Filling Cache count files

IBM Storage Protect the specified number of files have been added to the disk cache.

System action

Processing continues.

User response

None.

ANS2201I

***** Inspecting Cache *count* files *****

Explanation

IBM Storage Protect the specified number of files have been examined in the disk cache.

System action

Processing continues.

User response

None.

ANS2202E Disk Full Error Accessing Disk Cache.

Explanation

A disk full error occurred attempting to access or write to the specified disk cache file during a disk cache incremental backup. See the client error log for more detailed information.

System action

Processing stops.

User response

This error can be resolved by freeing up space in the file system containing the cache file, or specifying a different location for the cache file. Use the diskcachelocation option to specify the location of the cache file.

ANS2203E Error Accessing Disk Cache.

Explanation

An error occurred attempting to access the specified disk cache file during a disk cache incremental backup. See the client error log for more detailed information. IBM Storage Protect.

System action

Processing stops.

User response

None.

ANS2204E Disk cache restarted.

Explanation

The length of an object name exceeded the configured disk cache key length during a disk cache incremental backup. The backup must be restarted.. IBM Storage Protect.

System action

Backup is restarted with a larger key length to accommodate the object name.

User response

None required. The name of the object that caused the failure can be found in the dsmerror.log file.

ANS2206W	The user must have root authority
	to use the memory efficient
	backup disk cache method. The
	operation will continue using
	memory efficient backup method
	without disk caching.

Explanation

None.

System action

The operation continues without using disk caching.

User response

None.

ANS2213W The virtual machine '*vm-name*' is configured with an invalid number of snapshot attempts specified by the tag '*tag*' for category '*cat*'.

Explanation

An invalid number of snapshot attempts is specified for the quiescing or nonquiescing snapshot attempts in the tag value. The maximum value that you can specify is 10 for either type of snapshot attempts. The minimum value that you can specify is 0, but both numbers cannot be 0.

System action

The operation continues with the default number of quiescing and nonquiescing attempts (2,0).

User response

Change the pair of numbers in the tag so that the number of quiescing and nonquiescing attempts is between 0-10, and that both numbers cannot be 0.

ANS2218I The encryption key password for node *node name* and server *server name* has been migrated.

Explanation

The format of the IBM Storage Protect password file has recently changed. The option MIGRATEENCRYPTKEY is set and the stored encryption key password was automatically migrated to the new format. This message confirms that the migration was successful.

System action

The encryption key password has been migrated.

User response

No response.

ANS2219E	Cannot backup or archive files
	into filespace because it is owned
	by a IBM Storage Protect API
	application.

Explanation

IBM Storage Protect Client cannot archive or backup files into a file space that is used a IBM Storage Protect API application.

System action

Processing stops.

User response

Use separate node names for IBM Storage Protect Client and IBM Storage Protect API application(s).

ANS2220E The cluster disk could not be put in maintenance mode.

Explanation

The system call to put the cluster disk in maintenance mode failed.

System action

Processing stopped.

User response

Try the operation again. If the problem continues, check the client error log for any other messages that might have been logged when this message was written, and take the corrective action (if any) suggested by those messages. Examine the Windows event log which may contain additional information. See your system administrator or IBM Storage Protect administrator for further help.

ANS2221W	Java was not able to resolve the IP
	address of your local machine
	due to network misconfiguration problems!
	Please verify your network and
	DNS configuration are setup
	correctly.
	Note that on UNIX machines
	the hostname must be reported
	correctly (the same)
	for IPv4 and IPv6 communication
	methods in the /etc/hosts
	configuration file.
	•
	IBM Storage Protect processing
	continues.

Explanation

Java was not able to get the local host address due to network misconfiguration problems.

System action

Processing continues.

User response

Please verify your network and DNS configuration are setup correctly. Note that on UNIX machines the hostname must be reported correctly (the same) for IPv4 and IPv6 communication methods in the /etc/ hosts configuration file. See your system administrator or IBM Storage Protect administrator for further help.

ANS2223W Rejected unauthenticated serverinitiated session from *peer name*.

Explanation

For security, the client will not accept server-initiated sessions from servers that have authentication turned off.

System action

The client-server session is not opened, and the schedule is not executed. The scheduler continues to wait for contact by a server that has authentication turned on.

User response

If the client system is supposed to accept scheduled events from the prompting IBM Storage Protect server, either ask the IBM Storage Protect server administrator to turn authentication on, or do not use server-initiated sessions.

If the client system is not supposed to accept scheduled events from the prompting server, ask the IBM Storage Protect server administrator to remove the client node name from the schedule on the prompting server.

ANS2225W User has specified 'SNAPSHOTROOT' option. snapshot provider snapshot backup is not valid in conjunction with this option. "SNAPSHOTROOT option will take precedence and processing will continue without the use of a snapshot taken internally by IBM Storage Protect.

Explanation

The (-SNAPSHOTROOT) option is incompatible with IBM Storage Protect snapshot providers such as Logical Volume Snapshot Agent, VSS snapshot provider, JFS2 snapshot provider etc. which provide a comprehensive snapshot solution withot having to use the (-SNAPSHOTROOT) option. It is strongly recommended that the snapshot capabilities provided by the IBM Storage Protect snapshot providers be used instead of using the (-SNAPSHOTROOT) option. Processing will continue without the use of the IBM Storage Protect snapshot providers.

System action

Processing continues without the use of the IBM Storage Protect snapshot providers.

User response

See the appropriate *Using the Backup-Archive Client* book for your operating system for correct use of the named option.

ANS2226W The virtual machine '*vm-nαme*' is configured with an invalid hard

Explanation

An invalid hard disk number is specified in the disk backup list tag value. The minimum hard disk number that you can specify is 1 and the maximum hard disk number that you can specify is 999. Also, the hard disk numbers must be comma separated positive integer values.

System action

Processing stopped.

User response

Change the hard disk list tag so that the hard disk numbers are between 1-999, and are listed as comma separated values.

ANS2227W	Server option 'option-name'
	'option-value' has not been applied
	on the client due to the client
	option
	SRVOPTSETENCRYPTIONDISABLE
	D.

Explanation

When the client option

SRVOPTSETENCRYPTIONDISABLED is set to YES on the client it prevents the IBM Storage Protect administrator from setting one of the following client options ENCRYPTIONTYPE, EXCLUDE.ENCRYPT, INCLUDE.ENCRYPT. The client option setting ENCRYPTKEY GENERATE is also prevented, but the client option settings ENCRYPTKEY PROMPT and ENCRYPTKEY SAVE are not prevented.

System action

The option is ignored.

User response

None.

ANS2228W Backup of VMware vCloud Director vApp 'vApp name' in Organization VDC 'Org VDC name' of organization 'Org name' completed. Some VMs were not backed up. VMs: number of VM backed up out of number of VMs in vApp VMs backed up successfully.

The vApp backup operation completed successfully. However, one or more VMs for the specified vApp were not backed up. These VMs will not be created during the restore operation.

System action

Processing continues to the next vApp.

User response

Check the log file for this vApp for more information about this message. Resolve the problem, then try the operation again.

ANS2229E Failed to initialize the vCloud protection environment. See the local client error log for detailed error message information.

Explanation

The vCloud protection package could not be initialized.

System action

The operation is stopped

User response

Make sure all options that are related to the vCloud environment are specified correctly. Check the dsmerror.log file for detailed information.

ANS2230E Failed to create vApp list according to spec 'vApp specification'

Explanation

The vApp list was unable to be retrieved from the vCloud Director.

System action

The operation is stopped

User response

Make sure the values specified in the VCDHost, VCDUser, VCDPW, and DOMAIN.VCD options are correct. Make sure the vCloud Director is alive.

ANS2231I The IBM category '*cat*' was not found.

Explanation

The IBM Storage Protect option 'VMTAGDATAMOVER' is enabled so that IBM categories and tags can be applied to virtual machines, but the IBM category was not found.

System action

The backup operation continues without tagging support.

User response

Create the required IBM categories in the VMware vSphere web client or disable the data mover option 'VMTAGDATAMOVER' in the client options file.

ANS2232E Failed to retrieve the list of VMs for vApp 'vApp name' from the vCloud Director.

Explanation

The VM information for the specified vApp was not retrieved from the vCloud Director. This failure might be caused by the vCloud Director not being alive or accessible.

System action

The VMs that compose the specified vApp are not backed up. Processing continues to the next vApp.

User response

Make sure that the vCloud Director is alive and accessible. Check the dsmerror.log file for specific errors that are related to this issue.

ANS2233I The IBM tag '*tag*' for category '*cat*' was not found.

Explanation

The IBM Storage Protect option 'VMTAGDATAMOVER' is enabled so that IBM categories and tags can be applied to virtual machines, but the IBM tag was not found.

System action

The operation continues without tagging support.

User response

Create the required IBM tags in the VMware vSphere web client or disable the data mover option 'VMTAGDATAMOVER' in the client options file.

ANS2234W

Restore from virtual machine backup 'vm-name' is not available for database 'db-name'. reason

Explanation

Restore from virtual machine backup is not supported for in-guest application databases for one of the following reasons:

- Database files are located on the dynamic disks, GUID Partition Table (GPT) disks, iSCSI disks or other Network Attached Storage devices.
- Microsoft Exchange Server databases are in the dismounted state during virtual machine backup.
- Microsoft Exchange Server databases are in the unhealthy state or with unhealthy database copies.
- Microsoft Exchange Server databases are being backed up by a different server at the same time.
- When vmPreferDagPassive option is set to YES, Microsoft Exchange Server databases are active copies on the current server and have a healthy passive copy on another server.
- Microsoft Exchange Server Exchange databases are in the unknown state because IBM Storage Protect is not able to determine the database health status during virtual machine backup.

System action

The backup operation of the full virtual machine continues.

User response

Take one or more of the following actions to resolve the issue:

- Move the database files to disks that are supported by in-guest application protection.
- Mount the dismounted Microsoft Exchange Server databases before the virtual machine backup.
- Repair the Microsoft Exchange Server databases in the unhealthy states.
- Use the VMTSMVSS trace flag on the data mover to trace database health status processing during virtual machine backup operations.
- ANS2236I The virtual machine '*VM-name*' contains one or more disks that exceed the maximum size set by the VMMAXVIRTUALDISKS option. These disks will be excluded from the backup.

Explanation

The IBM Storage Protect client does not back up VMDKs that are larger than the maximum size.

System action

The virtual machine is backed up; however, the disks that exceed the limit are excluded from the backup.

ANS2238E	VCDHOST option must be set
	before running this operation.

Explanation

VCDHOST option is missing.

System action

Operation cannot continue without this option being set.

User response

Add the option to the client options file, either via the preferences editor or by manually editing the file, or specify the option on the command line.

ANS2242E	No nodes were found that
	matched the input specification:
	node specification

Explanation

An invalid node specification was entered.

System action

The operation was stopped.

User response

Check documentation how to specify nodes.

ANS2244W	The virtual machine contains
	one or more disks that
	exceed the maximum size set
	by the VMMAXVIRTUALDISKS
	option. You can use the
	VMMAXVIRTUALDISKS option
	to change the maximum
	size or specify the '-
	VMSKIPMAXVIRTUALDISKS=yes'
	option to exclude these disks from
	the backup.

The IBM Storage Protect client does not back up VMDKs or VHDXs that are larger than the maximum size.

System action

The virtual machine is not backed up.

User response

Use the VMMAXVIRTUALDISKS option to change the maximum size or specify the '-VMSKIPMAXVIRTUALDISKS=yes' option to exclude these disks from the backup.

ANS2245E Virtual machine backups and restores are not supported on 32 bit data movers.

Explanation

Virtual machine operations such as backups and restores are not supported on 32 bit Data Movers.

System action

The operation is not performed.

User response

Update to a 64 bit Data Mover and retry the operation.

ANS2246W Failed to disable maintenance mode for vApp *vApp name*.

Explanation

The client has tried to disable the maintenance mode of this vApp. This operation failed.

System action

Operation continues.

User response

Check whether the vApp is still in maintenance mode. If yes, disable it manually.

ANS2247E ASNODENAME option must be specified when running this command.

Explanation

When running vCloud-related commands, ASNODENAME option must specify the Provider vDC node.

System action

Operation cannot continue.

User response

Specify the Provider vDC node as ASNODENAME to the command.

ANS2248E Failed to load or initialize the Java runtime library.

Explanation

The Java runtime library (libjvm), required by the vCloud Protection environment, cannot be loaded, or initialization of Java runtime environment failed

System action

Operation is stopped

User response

For Linux operating system, verify that a link named 'jre', referencing the 'jre' directory under your Java installation path, exists in the backuparchive client installation directory. If a link does not exist, create the link (e.g. ln -s /opt/ibm/ java-x86_64-70/jre /opt/tivoli/tsm/client/ba/bin/jre). Alternatively, modify LD_LIBRARY_PATH to include the path to libjvm.so (e.g. export LD_LIBRARY_PATH=\$LD_LIBRARY_PATH:/opt/ tivoli/tsm/client/ba/bin:/opt/ibm/javax86_64-70/jre/bin/classic). For Windows operating system, verify that the JRE directory exists under the client installation directory. Reinstall the backup-archive client if necessary.

ANS2249W A virtual machine named 'vmname' exists on this system. Do you want to replace the existing virtual machine?

Explanation

Restoring this virtual machine will stop and delete the existing virtual machine and all of its files. To protect application data, stop any applications that are running, and then shut down the virtual machine before you restore it.

System action

If the user chooses to continue, the system will stop and delete the existing virtual machine and all of its files.

Choose whether to replace the existing virtual machine.

ANS2250W A IBM Storage Protect core file or crash report was found: *filename*

Explanation

The presence of a core dump or crash report indicates a process has abnormally terminated.

System action

The core file or crash report name is reported in the message. Processing continues.

User response

Review the error log for any other error messages that may help diagnose the cause of the core dump. If possible, correct any issues found. As a core dump is generally caused by a programming error, save the file noted in this message and contact IBM technical support.

ANS2253W The version of the message catalog, *cαtαlogversion*, in use by IBM Storage Protect does not match the version of IBM Storage Protect, *clientversion*

Explanation

A check of the catalog version indicates the catalog and IBM Storage Protect are not the same version. This may lead to missing or incorrect messages being used.

System action

Processing continues.

User response

Review the installation of IBM Storage Protect, verify the message catalog files match the installed version of IBM Storage Protect. Re-installation of IBM Storage Protect may be required, or a system reboot may be required to complete the installtion.

ANS2254E program-name with session id sessid aborted recall for token token. ERRNO errno : errno-text was set. See message explanation.

Explanation

A recall was aborted from HSM. The ERRNO set from HSM explains why the recall was aborted.

System action

The recall request was aborted from the HSM service.

User response

Transient errors:

Solve problem indicated from the errno. On GPFS platforms: Use command dsmmigfs q -d -n=all to verify HSM and GPFS are running properly. Retry the recall operation if failed file can be identified. Enable HSM Logging if failed failed file cannot be identified and wait for new occurrence. (HSM Logging allows you to map between the token displayed from the ANS message and the recalled file) Static errors:

Restore the file from backup.

```
ANS2260E Failed to lock IBM Storage Protect 
password file.
```

Explanation

In multi-process environment IBM Storage Protect client locks the password file during authentication to avoid conflicts on updating password in case the currect password is expired.

System action

processing stops

User response

Try to use MAXRETRIESLOCK test flag to increase number of attempts to lock the file. The default value is 1500.

ANS2261E IBM Storage Protect client failed to lock options file.

Explanation

In multi-process environment IBM Storage Protect client locks the options file during initialization to avoid conflicts on reading or adding an option.

System action

processing continue

Try to decrease a number of IBM Storage Protect client processes

ANS2262I The service is starting.

Explanation

The file restore service is starting.

System action

Processing continues.

User response

No action is required.

ANS2263I The service started.

Explanation

The file restore service started.

System action

Processing continues.

User response

No action is required.

ANS2264I The shutdown is in progress.

Explanation

The shutdown is in progress.

System action

Processing continues.

User response

No action is required.

ANS2265I The service is shutting down.

Explanation

The file restore service is shutting down.

System action

Processing continues.

User response

No action is required.

ANS2266I	The option 'option-name' is set to
	the default value of 'default-value'.

Explanation

An error was detected with the option value.

System action

The default setting is used.

User response

To use a non-default value, correct the option value in the frConfig.props file.

ANS2267W The '*option-name*' option value '*invalid-value*' is invalid.

Explanation

An error was detected with the option value.

System action

The default setting is used.

User response

To use a non-default value, correct the option value in the frConfig.props file. Then, restart the web server that is hosting the file restore interface.

```
ANS2268W The TCP/IP port address on the
mount proxy node cannot be
located or is invalid.
```

Explanation

The mount proxy node requires a TCP/IP port address. This address is used for communication by the client acceptor on the mount proxy node.

- If a local mount proxy node is used, the TCP/IP port address that was specified with the configuration wizard or notebook is invalid.
- If a remote mount proxy node is used, the default_mp_httpport option in the frConfig.props file is either not specified or is invalid.

Communication with the client acceptor cannot start.

System action

Processing stops.

If a local mount proxy node is used, use the Mount Proxy Node Pairs page in the configuration wizard or notebook to remove the mount proxy node. Then, add the mount proxy node again to resolve this issue.

If a remote mount proxy node is used, ensure that the default_mp_httpport option is specified in the frConfig.props file with a valid TCP/IP port address.

ANS2269E

The maximum number of backups were loaded. If a restore is running, wait for it to complete and load the backup again. If the backup is loaded in another browser window, close that browser.

Explanation

To mount another backup, one of the mounted backups must be dismounted.

System action

Processing stops.

User response

Dismount one of the mounted backups and try the operation again.

ANS2271W Unsuccessful deletion of archived file *fshlll*

Explanation

An attempt to delete the archived file was unsuccessful.

System action

Processing continues.

User response

Check the console or schedule log for additional information. Retry the operation at a later time.

ANS2272E The Comma Separated Values (CSV) file specified '*CSV_file*' could not be found or opened.

Explanation

The CSV option uses a Comma Separated Values (CSV) file as input for this operation. The specified CSV file could not be found or opened.

System action

The operation has stopped.

User response

Check that the file path is correct and that the file permissions allow read access. Try the operation again.

ANS2273E The Comma Separated Values (CSV) file has two or more columns 'column_title' with the same title. Duplicate column names are not allowed.

Explanation

The specified operation, started from a Comma Separated Values (CSV) file, requires unique columns. For example, if you specify the column "New Host" twice, the operation cannot determine which value to use.

System action

The operation has stopped.

User response

Remove any duplicat ecolumns. Try the operation again.

ANS2274I The column '*column_title*' in the Comma Separated Values (CSV) file is not recognized for the current operation and will be ignored.

Explanation

Each operation type recognizes a different set of column names in a Comma Separated Values (CSV) file. The specified column is not used by the current operation.

System action

The column that the operation could not recognize is ignored. The operation continues.

User response

Change the name if it the column is misspelled. Otherwise, no action is needed. You can also simply remove the column.

ANS2275W The element '*element_name*' in the column labeled '*column_title*'

in the Comma Separated Values (CSV) file can not be used in this operation. Row elements must be unique for each column.

Explanation

The operation requires that each element in the Comma Separated Values (CSV) file is unique for that column. For example, if two rows contained the same value for "Virtual Machine Name", inconsistent instructions could be applied to that VM.

System action

The operation has stopped.

User response

Remove the row that contains the duplicate element. Try the operation again.

ANS2276E The Comma Separated Values (CSV) file '*file_name*' has a row count of *row_count*. The current operation requires a minimum of *required_row_count* to execute.

Explanation

The current operation requires a certain number of rows in the Comma Seperated Values (CSV) file in order to execute. The row count in the CSV file is below this value.

System action

The operation has been stopped.

User response

Add the input rows required for this operation to the CSV file. Try the operation again.

ANS2277E The element in the Comma Separated Values (CSV) file on row row under column 'column_name' with the value of 'element_value' is invalid or missing.

Explanation

The current operation encountered an invalid or missing value in the Comma Separated Values (CSV) file.

System action

The operation has been stopped.

User response

Correct the identified element. Try the operation again.

ANS2278E The *time_option* option cannot be used without specifying the *date_option* option on row *row* of the Comma Separated Values (CSV) file.

Explanation

If the PITTIME option cell exists thens the corresponding PITDATE cell must exist.

System action

Processing has stopped.

User response

Either remove the PITTIME option cell or add the corresponding PITDATE option cell.

```
ANS2279E The Comma Separated Values
(CSV) file is missing the required
column 'column_name' for the
current operation.
```

Explanation

To perform the task, the current operation requires a specific column in the CSV file. This column is missing from the CSV file.

System action

Processing has stopped.

User response

Add the required column and the required elements for that column to the CSV file.

ANS2280E	The Comma Separated Values
	(CSV) file ' <i>csv_file</i> ' is invalid. The
	CSV file must have the same
	number of columns per row. The
	first row of the CSV file contains
	first_row_column_count columns.

Explanation

The CSV file submitted is invalid because the number of columns on each row is not identical.

System action

Processing has stopped.

Edit the CSV file so that the number of columns per row is identical. Try the command again.

ANS2281E The current operation encountered a blank element in the Comma Separated Values (CSV) file 'csv_file' on row row_number, column column_number.

Explanation

The current operation found a blank element in the CSV file where a value is required for the operation to continue. CSV files used for this operation must contain values in all fields. All required columns must be present.

System action

Processing has stopped.

User response

Edit the CSV file and provide data where a cell is blank or an entire column is missing. Try the operation again.

ANS2282E An element in the Comma Separated Values (CSV) file csv_file is not a valid element: 'string_value'

Explanation

The current operation encountered a invalid or missing value that is required for the operation in the Comma Separated Values (CSV) file.

System action

The operation is stopped.

User response

Correct the identified element.

ANS2284E The Microsoft Hyper-V backup cannot be deleted.

Explanation

Deleting the Hyper-V backup will cause data integrity issues because the next incremental backup operation will not back up all required data. For this reason, do not delete Hyper-V backups.

System action

The backup is not deleted, but system operation continues.

User response

No action is required.

ANS2307I	IBM Spectrum Protect category or
	tag can not be found on vCeter.
	Category: category-name, tags:
	tag-names

Explanation

Spectrum Protect category are not present on the vCenter. Setup might be incomplete. Please run 'dsmc set vmtags' to add the necessary tags. This message can safely be ignored if the tag-based schedule is not being used.

System action

Processing continues.

User response

Check the vcsplugin.log file for additional information and contact the IBM Storage Protect administrator if you require further assistance.

```
ANS2308E The VMware vCloud Suite API
reported the following error
message: 'api-message'.
```

Explanation

The VMware vCloud Suite API reported an error with the specified message.

System action

Processing stops.

User response

Check the vcsplugin.log file for additional information and contact the IBM Storage Protect administrator if you require further assistance.

ANS2309I Single Sign On login to the vSphere Server failed in function *function*. *API message* A credential login is now attempted.

The Single Sign On (SSO) login to the vSphere Server failed. Possible reasons for this failure include the following situations:

- A time difference exists between the vSphere Server clock and the client clock that exceeds 10 minutes.
- The SSO server accesses a non-default port. This issue can occur when the SSO server is installed on the same system as the VMware vCenter.

System action

The system attempts a credential login as a result of the SSO login failure.

User response

Check the dsmerror.log file for details about why the SSO login attempt failed. Then, take any corrective action, if needed.

ANS2310E The create snapshot task is disabled on the virtual machine 'VM-name'. As a result, the virtual machine cannot be backed up.

Explanation

Virtual machines that are managed or replicated by another application disable the create snapshot task. The vSphere client or another application disabled the create snapshot task on this virtual machine. As a result, this virtual machine cannot be backed up.

System action

The backup operation skips the virtual machine with the disabled create snapshot task and continues processing the remaining virtual machines.

User response

None.

ANS2311E The create snapshot task is disabled on the virtual machine. As a result, the virtual machine cannot be backed up.

Explanation

Virtual machines that are managed or replicated by another application disable the create snapshot task. The vSphere client or another application disabled the create snapshot task on this virtual machine. As a result, this virtual machine cannot be backed up.

System action

The backup operation skips the virtual machine with the disabled create snapshot task and continues processing the remaining virtual machines.

User response

None.

ANS2312E -DELTYPE=ALL is not allowed for DELETE BACKUP -OBJTYPE=VM.

Explanation

DELTYPE=ALL is not a valid option value when deleting VM backup objects.

System action

The command is not executed.

User response

If you wish to delete all backups for a VM node, use the DELETE FILESPACE command.

ANS2313E -FILELIST is not allowed for DELETE BACKUP or EXPIRE when -OBJTYPE=VM.

Explanation

-filelist is not a valid option value when deleting or expiring VM backup objects.

System action

The command is not executed.

User response

If you wish to delete or expire all backups for a VM node, use the DELETE FILESPACE command.

ANS2314E No VM backup exists for VM-Name.

Explanation

The IBM Storage Protect server has no record of a VM backup for the VM name provided. The backup might have been deleted, or the VM name spelled incorrectly.

System action

The command is not executed.

If spelling is the problem, correct it and resubmit the command.

ANS2315E

-PICK is not allowed for EXPIRE when -OBJTYPE=VM.

Explanation

-pick is not a valid option value when expiring VM backup objects.

System action

The command is not executed.

User response

If you wish to expire all VM nodes, use the DELETE FILESPACE command.

ANS2316E Wildcards are not allowed in the VM name argument.

Explanation

When expiring or deleting a VM backup, the VM name must be specified exactly. The EXPIRE -OBJTYPE=VM command processes only one backup on each invocation. When -INACTIVE is present the DELETE BACKUP -OBJTYPE=VM command displays all versions of a single VM backup in a list from which to choose. If -INACTIVE is not present, this command expires the current active VM backup.

System action

The command is not executed.

User response

Specify only one VM name without wild cards. It may be in upper or lower case.

ANS2317E Deletion of VM object VMname failed. Reason:

Explanation

The transaction which deletes the named VM object failed at the server. The reason code?????

System action

The deletion is skipped and processing continues with the next selection, if any.

User response

Consult the error log for specific reasons for this failure.

ANS2318E Command with -OBJTYPE=VM requires exactly one non-option argument

Explanation

This command accepts only a single VM name as an argument. Either no arguments were entered or more than one appeared on the command line.

System action

The command is not executed.

User response

Specify only one VM name without wild cards. It may be in upper or lower case.

```
ANS2319W DELETE BACKUP -OBJTYPE=VM finished with failures.
```

Explanation

One or more deletions failed.

System action

The VM backups which failed have been reported in previous messages. Processing continues with the next selection, if any.

User response

Consult the previous error messages for the cause of each failure.

ANS2320I DELETE BACKUP -OBJTYPE=VM finished without failures.

Explanation

All VM backups selected for deletion were deleted.

System action

Control returns to the command line.

User response

No action is required, this message is informational.

ANS2321W EXPIRE with -OBJTYPE=VM finished with failures.

The command did not complete, no objects were expired.

System action

The VM expire which failed has been reported in previous messages.

User response

Consult the previous error messages for the cause of the failure.

ANS2322I EXPIRE with -OBJTYPE=VM finished without failures.

Explanation

The EXPIRE command executed successfully.

System action

Control returns to the command line.

User response

No action is required, this message is informational.

ANS2323E The user ID and password for VMware vCloud Director 'vCD host name' are not set.

Explanation

The user ID and password for VMware vCloud Director could not be read from encrypted password file.

System action

Processing stops.

User response

Issue the dsmc SET PASSWORD -type=VCD 'vCloud Director hostname' 'userid' 'password' command to save an encrypted password.

ANS2324W WARNING: The VMware vCloud Director user ID <hostuserid> read from the password file is different from the VCDUser option value <vmcuserid>. Using stored value.

Explanation

All user IDs that are specified in the TSM.PWD file and in the VCDUSER option must be the same.

System action

Processing stops.

User response

Contact the IBM Storage Protect administrator with the information that is provided in this message.

ANS2325E	Error Accessing Snapshot
	Differential Change Log for filer "
	volume '', see client error log for
	more information.

Explanation

The Snapshot Differential Change Log needed needed to backup the specified filer volume could not be accessed

System action

The backup of the specified volume fails.

User response

Ensure that the client staging directory where change logs are located is accessible.

ANS2326W Corrupt Snapshot Differential Change Log detected, change log will be reset and a full progressive incremental will be performed.

Explanation

A corrupt snapshot differential change log for the filer volume being backed up was detected.

System action

The change log will be reset and a full progressive incremental with a new base snapshot will be performed.

User response

none.

Explanation

A new snapshot differential change log was created.

System action

This message is for informational purposes only.

No action is required.

ANS2328I Using Snapshot Differential Change Log.

Explanation

A snapshot differential change log is being used for the backup.

System action

This message is for informational purposes only.

User response

No action is required.

ANS2329W Down level Snapshot Differential Change Log detected, Change Log will be reset and a full progressive incremental will be performed.

Explanation

none.

System action

none.

User response

none.

ANS2330E Failed to unfreeze the VSS writers because the snapshot time exceeded the 10 second timeout limitation.

Explanation

Microsoft VSS has a 10 second timeout limitation between freeze and thaw events for VSS writers on a VM. When the snapshot time exceeds the 10 second timeout limit, the VSS writers return to a 'failed' state. This failed state occurs because the VSS provider did not thaw the VSS writers within the allowed time.

System action

Processing stops.

User response

Check the event log. Ensure that the writers on the guest VM are in 'stable' state before trying an application protection VM backup operation again. A snapshot operation must be completed within 10 seconds.

ANS2331W No match found on the server for the Hyper-V VM name or VMList 'string' entered

Explanation

No match found on the server for the Hyper-V VM name or VMList parameter entered.

System action

None.

User response

Specify another Hyper-V VM name or VMList parameter that exists on the server.

ANS2332E Failed to log on to the vCloud Director. Authentication failed.

Explanation

The vCloud credentials were rejected by the vCloud Director.

System action

The operation is stopped

User response

Update username and password for the vCloud Director.

ANS2333E Failed to establish connection to the vCloud Director.

Explanation

A connection cannot be established to the vCloud Director on the host that is specified by the VCDHost and VCDPort options.

System action

The operation is stopped

User response

Verify that the values of the VCDHOst and VCDPort options are valid, network connectivity to the host exists, and that the vCloud Director service is running.

ANS2334E	An operation requiring
	the Windows Management
	Instrumentation (WMI) service

has failed with the error 'errorstring'. Unable to connect to the Hyper-V namespace. Confirm that Hyper-V is installed on the backup node.

Explanation

The Windows Management Instrumentation (WMI) namespace "root\virtualization\v2" for Hyper-V could not be found. This namespace is installed with Hyper-V. If Hyper-V is installed, Hyper-V is not in a good state.

System action

Creating a connection to the Hyper-V WMI provider.

User response

Check that Hyper-V is installed. If Hyper-V is not installed, install Hyper-V before attempting this operation again.

ANS2335E An operation requiring the Windows Management Instrumentation (WMI) service has failed with the error '*errorstring*'. The WMI service is in the shutting down or shutdown state. Restart the service and try again.

Explanation

The Windows Management Instrumentation (WMI) service has received a request to shutdown or has been shutdown due to an external error. An internal operation which requires WMI has been attempted and failed. The requested operation is unavailable while WMI is shutdown.

All Hyper-V operations require the Windows Management Instrumentation service.

System action

An internal IBM Storage Protect operation involving Windows Management Instrumentation has occurred.

User response

Restart the Windows Management Instrumentation service.

ANS2336W IBM Storage Protect has detected that the following Hyper-V virtual machine "virtual_machines" has an interrupted incremental backup chain. Performing a full backup on the specified Hyper-V virtual machine.

Explanation

The last operation of the virtual machine was a restore; or an unknown party has performed incremental backup operations on the listed virtual machine. To prevent backup corruption a full backup will be performed instead.

System action

IBM Storage Protect has detected that a virtual machine has an interrupted incremental backup chains.

User response

A full backup is performed instead of an incremental.

ANS2337E The process was unable to take cluster resource '*resourcename*' offline. The current operation requires the resource to be offline. Turning the cluster resource off failed with rc=*rc*.

Explanation

The cluster resource was not taken offline within the time limit or an attempt was made to take offline a failed cluster resource.

System action

The current operation stops.

User response

Check that the cluster resource is not in a failed state. Verify that the cluster resource can be taken offline.

ANS2338W The process has detected a request to backup a virtual machine replica. The state of the replica 'vmreplicaname', ID='vmid' may differ from the original virtual machine. If the names of the original virtual machine and the replica are identical the same file space will be used. The data may become unrecoverable because the state of the original virtual machine and the replica may differ.

Backups of an original virtual machine and their replica overwrite each other as their name and ID are usually identical. Virtual machine replicas are taken in definite time intervals. Between these intervals the data on the original and the replica may differ. In some occasions the difference may cause data corruption if a backup of the original is followed by a backup of the replica.

System action

A backup request of a virtual machine replica is being processed.

User response

Configure IBM Storage Protect to back up only the original virtual machine or the replica. Alternatively, one can change the name of the replica compared to the original virtual machine; and the replica will back up to a separate file space.

ANS2339W The Hyper-V VM '*vmname*' is in a "branch" state compared to the last backup. Incremental Forever - Incremental backup cannot be performed. An Incremental Forever - Full backup will be performed instead.

Explanation

The VM state is in a "branch" compared to the last backup. This causes a fallback to Incremental Forever - Full as backup consistency in this state is not guaranteed.

System action

An Incremental Forever - Full backup will be performed.

User response

None.

ANS2340W The target virtual machine '*VM-name*' exists, use the REPLACE option to overwrite.

Explanation

The specified target VM exists and the user specified not to allow restore to replace existing machines.

System action

The virtual machine is not restored.

User response

Specify a different virtual machine as a restore target or specify that existing virtual machines can be replaced.

ANS2341E The target virtual machine 'VMname' cannot be restored: The guid differs from the backup copy.

Explanation

The specified target VM exists and has a different guid than the virtual machine was backed up with..

System action

The virtual machine is not restored.

User response

Specify a different virtual machine as a restore target or delete the specified target virtual machine.

```
ANS2342E The specified restore target 'VM-
name' is ambiguous: Multiple
virtual machines with the same
name exist.
```

Explanation

The specifed restore target is ambiguous, multiple virtual machine with the same name exist.

System action

The virtual machine is not restored.

User response

Specify a different virtual machine as a restore target.

```
ANS2343E A snapshot of Virtual machine
'vmname' cannot be taken
because a physical disk attached.
```

Explanation

The Volume Snapshot Service (VSS) is unable to snapshot a virtual machine with a physical disk.

System action

The full backup of the the virtual machine finished with failures. The next virtual machine in the backup will be processed.

Do not include this virtual machine in domain.vmfull for backup. A snapshot of this virtual machine cannot be taken.

ANS2344E 'drive-name1' is a disk witness.

Explanation

The indicated volume is a disk witness. Because the CLUSTERNODE option is set to YES, the volume cannot be backed up or archived.

System action

Processing stops.

User response

If the CLUSTERNODE option is incorrectly set to YES, then change the option to NO and try the operation again. Otherwise see the client manual for further information about configuring the IBM Storage Protect client to run in a cluster environment.

ANS2345W The virtual machine named " was found to have an old snapshot ". A command was sent to the vCenter to remove it.

Explanation

During the snapshot clean-up process the backuparchive client found old snapshots on the virtual machine. A remove snapshot command was sent to the VMware vCenter to remove the old snapshots.

System action

Processing continues

User response

Confirm that the the virtual machine is free of all snapshots before the next scheduled backup.

ANS2346E Expiration of VM object VMname failed. Reason:

Explanation

The transaction which expires the named VM object failed at the server. The reason code?????

System action

The expiration is not completed.

User response

Consult the error log for specific reasons for this failure.

ANS2347E	IBM Storage Protect application
	protection cannot be used. The
	correct Java Runtime Environment
	version has not been detected
	on <i>machine</i> . A Java Runtime
	Environment <i>version</i> or higher is
	required to run this program. If
	you have already installed this
	level of Java version on this
	machine, please ensure that the
	correct Java executable is on your
	PATH and start the program again.

Explanation

IBM Storage Protect application protection vm backup cannot be started because the Java runtime environment does not meet the requirements.

System action

Processing stops.

User response

Verify that the correct java executable is on your PATH or install the required version of Java runtime environment and run the backup again.

ANS2348E Mount proxy host '*remoteversion*' does not have a supported operating system.

Explanation

The mount proxy node needs to be configured on a supported operating system.

System action

The calling procedure returns and control is passed back the user.

User response

Check the documentation for a list of supported operating systems. Configure the mount proxy node on a supported operating system.

ANS2349W	The virtual machine named "
	was found to need snapshot
	consolidation. A command was
	sent to the VMware vCenter to
	perform consolidation.

During the virtual machine backup process the backup-archive client found the virtual machine needed snapshot consolidation. A command was sent to the VMware vCenter to perform consolidation.

System action

Processing continues

User response

Confirm that the virtual machine is clean of all snapshots and snapshot delta files before the next scheduled backup.

ANS2350E Virtual machine '*VM name*' will not be backed up because it contains at least one of the following unsupported special characters \/:;,*?"'<>|

Explanation

The specified virtual machine contains characters that are not supported for virtual machine backup and restore operations.

System action

The backup for the specified virtual machine fails.

User response

Rename the virtual machine so that it does not contain any of the specified special characters.

ANS2351E Duplicate virtual machine name 'vmname' was detected in the same backup operation. Backups of a virtual machine can not continue without a unique object name.

Explanation

The backup of the virtual machine failed because no unique object name is available.

System action

The backup for the specified virtual machine fails. The next virtual machine to back up will be processed.

User response

Rename the virtual machine so that it is unique among virtual machines for the node.

ANS2352E	Validation of virtual machine
	'vmname' configuration returned
	the following message from
	Hyper-V:
	hypervmessage
	This message indicated that the
	virtual machine could not be
	restored until the message from
	Hyper-V is addressed.

Explanation

When validating the virtual machine with Hyper-V a message was returned that prevents the virtual machine restore from continuing.

System action

Cannot continue with restore until the issue is resolved.

User response

Resolve the issue outlined by the message.

ANS2353WThe virtual machine to be restored
'vm-name' exceeds the amount of
vCPUs, virtual memory, or both,
that are allowed by the host. The
virtual machine was reset to the
minimum amount that is allowed
by the host so that the restore
operation can continue.

Explanation

The virtual machine to be restored is configured for more vCPUs, virtual memory, or both, than are allowed by the host. The amount of vCPUs and virtual memory can be adjusted after the restore operation completes.

System action

The vCPUs, virtual memory, or both, are reset to the minimum amount that are allowed by the host. The restore operation continues.

User response

Adjust the amount of vCPUs, virtual memory, or both, after the restore operation completes.

ANS2373E	The VMware vCloud Suite plug-
	in library failed to connect to
	the Platform Services Controller
	(PSC) and perform a single sign-on
	session.

A connection cannot be established with the Platform Services Controller.

System action

vCloud Suite API operations cannot be performed.

User response

Verify that the value of the VMCHOST option is correct, that network connectivity to the host exists, and that the Platform Services Controller is running either embedded or external.To receive any additional messages that might be related to this problem, enable TRACEFLAGS VCLOUD tracing in the client options file. To determine which Platform Services Controller the vCenter Server is referencing, examine the vCenter Server's Advanced Settings key 'config.vpxd.sso.sts.uri'. Confirm the system time between the PSC, vCenter and the client on the data mover node are in sync. Also, check the vCloud Suite plug-in error file vcsplugin.log.

ANS2374E The VMware vCloud Suite plug-in library failed to connect to the vCenter Management Server.

Explanation

A connection cannot be established with the vCenter Management Server.

System action

vCloud Suite API operations cannot be performed.

User response

Verify that the value of the VMCHOST option is correct, and that network connectivity to the host exists. To receive any additional messages that might be related to this problem, enable TRACEFLAGS VCLOUD tracing in the client options file. Also, check the vCloud Suite plug-in log file vcsplugin.log.

ANS2375E The VMware vCloud Suite plugin library failed to connect to the vCenter Management Server because the instance name could not be found.

Explanation

A connection cannot be established with the vCenter Management Server because the instance name could not be found. This could be a spelling error in the host name or the Domain Name System (DNS) is not functioning.

System action

vCloud Suite API operations cannot be performed.

User response

Verify that the value of the VMCHOST option is correct and matches the name used to register the vCenter with the Platform Services Controller often this is the fully qualified domain name (FQDN). To receive any additional messages that might be related to this problem, enable TRACEFLAGS VCLOUD tracing in the client options file.

```
ANS2376I The target vCenter version does
not support VMware's vCloud
Suite SDK so tagging operations
cannot be performed by the client
on the data mover node.
```

Explanation

The client option 'VMTAGDATAMOVER' is enabled so that IBM Storage Protect categories and tags can be applied to virtual machines, but the vCenter version is below version 6.0.

System action

The operation continues without the vCloud Suite plug-in library and vSphere tagging support.

User response

Use a vCenter that is at or above version 6.0 or disable the 'VMTAGDATAMOVER' option in the client options file.

ANS2377I The IBM category data has been created, or already existed, on the VMware Platform Services Controller.

Explanation

The categories used for tagging support in the backuparchive client are available for use on the VMware Platform Services Controller.

System action

The operation has completed.

User response

None.

ANS2378W The single sign-on session to the Platform Services Controller (PSC) failed with the following message: apimessage

Explanation

The single sign-on session to the Platform Services Controller (PSC) failed. The possible reasons for this failure include the following situations:

- This issue might occur when the system clock on the on PSC host, vCenter Server host, and client host are out of sync, or the time zones settings are incorrect.
- The PSC single sign-on server accesses a nondefault port. This issue might occur when the single sign-on server is installed on the same system as the VMware vCenter.

System action

The client on the data mover node will attempt a credential login as a result of the single sign-on login failure.

User response

Check the dsmerror.log file for details about why the single sign-on login attempt failed. Then, take any corrective action, if needed.

ANS2380E Connection to the Windows Management Instrumentation (WMI) default namespace failed with the error '*error*'.

Explanation

The Windows Management Instrumentation (WMI) default namespace "root\cimv2" could not be found. Possibly because the WMI repository is corrupted.

System action

Processing stops.

User response

Please verify that the WMI repository is consistent using the command 'winmgmt /verifyrepository'.

ANS2398I The virtual machine '*VM-name*' is configured as a VMware Site Recovery Manager placeholder virtual machine on the recovery site. As a result, the virtual machine will be skipped.

Explanation

VMware Site Recovery Manager creates placeholder virtual machines that have no virtual disk data. As a result, these virtual machines cannot be backed up.

System action

The backup operation skips the placeholder virtual machine and continues processing the remaining virtual machines.

User response

None

ANS2399I	The virtual machine is configured
	as a VMware Site Recovery
	Manager placeholder virtual
	machine on the recovery site. As a
	result, the virtual machine will be
	skipped.

Explanation

VMware Site Recovery Manager creates placeholder virtual machines that have no virtual disk data. As a result, these virtual machines cannot be backed up.

System action

The backup operation skips the placeholder virtual machine and continues processing the remaining virtual machines.

User response

None

ANS2408I The virtual machine named 'VMNAME' is ready for Instant Access

Explanation

The Instant Access operation for the specified virtual machine successfully completed.

System action

None.

User response

None

ANS2409E The Instant Restore type was not identified.

The client encountered a connection error when querying the IBM Storage Protect server for Instant Restore and Access information.

System action

Processing stops.

User response

Verify that the client is connected to the server. Then run the operation again. Check with the command QUERY SESSION what is the cause for the connection issue. Also check the dsmerror.log for additional information

ANS2410E Instant Restore information for the specified virtual machines was not found.

Explanation

The IBM Storage Protect server does not contain Instant Restore information for the specified virtual machines. Or, the virtual machines were specified incorrectly.

System action

Processing stops.

User response

Issue the QUERY VM * -VMRESTORETYPE=ALLTYPE command. This command queries all active Instant Access, Restore, and Disk sessions available on the IBM Storage Protect server.

ANS2411E Instant Restore/Access of virtual machine 'vmname' failed with rc = return-code

Explanation

An error happened during processing of an Instant Restore or Access. See previous output what happens exactly.

System action

Processing stops.

User response

Check the error log for information about how to resolve this error.

ANS2412E IBM Storage Protect Recovery Agent is not installed.

Explanation

IBM Storage Protect Recovery Agent is not installed.

System action

Processing stops.

User response

Ensure that IBM Storage Protect Recovery Agent is correctly installed and configured.

ANS2413E	Cannot find the Recovery Agent
	shell command in the expected
	installation path.
	Ensure that IBM Storage Protect
	for VE is correctly installed and
	configured.

Explanation

The Recovery Agent shell command was not found in the expected installation path.

System action

Processing stops.

User response

Ensure that IBM Storage Protect for VE is correctly installed and configured.

```
ANS2414E An error occurred when the
hostname for the local machine
was called.
```

Explanation

The system call gethostname failed.

System action

Processing stops.

User response

Verify that the configuration of the network interface is correct.

ANS2415E	An error occurred when the machine address information was
	called.

The system call getaddrinfo failed.

System action

Processing stops.

User response

Verify that the configuration of the network interface is correct.

ANS2416E An error occurred when the machine name information was called.

Explanation

The system call getnameinfo failed.

System action

Processing stops.

User response

Verify that the configuration of the network interface is correct.

ANS2417E Unexpected communication method. Only TCP and TCPv6 are accepted.

Explanation

An unexpected communication method was detected.

System action

Processing stops.

User response

Verify that the communication method for IBM Storage Protect is correct. Use either TCP or TCPv6.

ANS2418E Unable to read or write to the local instant restore data. *filename* File cannot be accessed or is damaged.

Explanation

Instant access and instant restore operations require read/write access on the local data mover to store data.

System action

Processing stops.

User response

To store the instant restore restore data, the data mover application requires read and write access to the C:\Documents and Settings\AllUsers\Application Data\Tivoli\TSM\ or C:\ProgramData\Tivoli\TSM folder. Set the access rights to this directory so that your user has the correct rights.

If the file was damaged it can be helpfull to replace the current version with the .bak file.

```
ANS2419E The datastore does not have
enough free space for the instant
restore operation.
```

Explanation

The space on the selected datastore is not sufficient for the instant restore operation.

System action

Processing stops.

User response

Increase the datastore space or choose a different datastore.

ANS2420E	Cannot detect storage device
	information.

Explanation

Storage device information cannot be retrieved.

System action

Processing stops.

User response

Ensure that the communication with the ESX host is working. Also, review the log messages on the ESX host.

ANS2421E The iSCSI initiator cannot be detected on the hypervisor host.

Explanation

The iSCSI initiator name of the hypervisor host cannot be detected.

System action

Processing stops.

User response

VMware: Review the log file on the ESX host to ensure that the communication with it is working. Hyper-V: Ensure that the iSCSI initiator service is running and working properly.

ANS2422E Cannot detect the iSCSI Host Bus Adapter.

Explanation

The iSCSI adapter was not detected.

System action

Processing stops.

User response

Ensure that the communication with the ESX host is working. Also, review the log messages on the ESX host.

ANS2424E Cannot find the ESX host 'ESXHOST' in the vCenter.

Explanation

The specified ESX host cannot be found in the vCenter.

System action

Processing stops.

User response

Ensure that the specified ESX host is in the vCenter. Ensure that the name of the ESX host is correct. Alternatively, specify another ESX host.

ANS2425E Cannot connect to the ESX host 'ESXHOST'

Explanation

A connection to the specified ESX host cannot be made

System action

Processing stops.

User response

Ensure that the specified ESX host is connected to the vCenter and the network. Alternatively, specify another ESX host.

ANS2426E The ESX host '*ESXHOST*' is not powered on.

Explanation

The specified ESX host is not powered on.

System action

Processing stops.

User response

Turn on the power to the ESX host. Alternatively, specify another ESX host.

ANS2427E	The ESX host ' <i>ESXHOST</i> ' is in
	maintenance mode.

Explanation

The specified ESX host is in maintenance mode. A connection cannot be made to this host.

System action

Processing stops.

User response

Change the ESX host back to normal mode and try again. Alternatively, specify another ESX host.

ANS2428E The ESX host '*ESXHOST*' is not connected.

Explanation

The specified ESX host is not connected in the vCenter.

System action

Processing stops.

User response

Connect the ESX host in the vCenter and try again. Alternatively, specify another ESX host.

ANS2430E Cannot find the datacenter 'DATACENTER'.

The specified Datacenter cannot be found in the vCenter.

System action

Processing stops.

User response

Ensure that the specified datacenter is in the vCenter. Alternatively, specify another datacenter.

ANS2431E Cannot find the temporary datastore '*TEMPDATASTORE*' on the ESX host '*ESXHOST*'.

Explanation

The specified temporary datastore cannot be found on the specified ESX host.

System action

Processing stops.

User response

Ensure that the specified datastore is on the ESX host. Alternatively, specify another datastore.

ANS2432E The temporary datastore '*TEMPDATASTORE*' is the same as the target datastore '*DATASTORE*'.

Explanation

The specified temporary datastore must be a different datastore than the one where the machine is restored to. You must specify two different datastores for Storage vMotion to work.

System action

Processing stops.

User response

Specify another datastore as a temporary datastore.

ANS2433E The '-vmtempdatastore' option must be specified for an instant restore operation.

Explanation

You must specify two different datastores for Storage vMotion to work. Use the '-vmtempdatastore' option to specify a temporary datastore.

System action

Processing stops.

User response

Specify a temporary datastore.

```
ANS2434E The datastore 'DATASTORE' was not found on the host 'ESXHOST'.
```

Explanation

The specified datastore cannot be found on the ESX host.

System action

Processing stops.

User response

Ensure that the specified datastore is on the ESX host. Alternatively, specify another datastore.

ANS2435E	IBM Storage Protect Recovery
	Agent detected the following
	failure while
	attempting to mount a snapshot of
	VM 'VM' from disc='disk-label':
	FBCxxxxE-error-message

Explanation

The attempt to mount a VM disk as an iSCSI device failed.

System action

The operation stops.

User response

Check the Recovery Agent logs and the FBCxxxxE error message, resolve the problem, and try the operation again.

ANS2436E IBM Storage Protect Recovery Agent detected the following failure while trying to dismount a snapshot of VM 'VM' from target 'target': FBCxxxxE-error-message

Explanation

The snapshot for the specified VM could not be dismounted from the iSCSI target.

System action

The operation stops.

User response

Check the Recovery Agent logs and the FBCxxxxE error message, resolve the problem, and try the operation again.

ANS2442W	The Linux mount proxy node
	information is not available.

Explanation

The Windows mount proxy was unable to retrieve its partner Linux mount proxy node information.

System action

A connection to the Linux mount proxy is not established.

User response

Ensure that the Linux mount proxy node is set up and the DSMCAD service is running on the Linux mount proxy node. Then, try this operation again.

ANS2444E	Cannot find the datacenter for
	host ' <i>ESXHOST</i> '.

Explanation

Unable to determine the datacenter where the ESX host is located.

System action

The operation was stopped.

User response

Check that the vCenter of the ESX host is in a datacenter and that the user has the proper authority to access this information.

ANS2445E Virtual machine '*VM*' is running. You cannot delete this VM.

Explanation

You cannot delete a virtual machine that is running.

System action

The operation was stopped.

User response

Ensure that you have the proper authority to power off virtual machines, then power off and delete the VM.

ANS2447E	Failed to delete VM 'VM' from the
	ESX host.

Explanation

You cannot delete the virtual machine form the ESX host.

System action

The operation was stopped.

User response

Ensure that you have the proper authority to delete virtual machines, then delete the VM.

ANS2448E	Mount command failed.
	Command was
	COMMAND
	Shell command returned:
	RESULT

Explanation

The mount command was not successful.

System action

The operation was stopped.

User response

Determine the problem from the error details returned for the mount command. Resolve the problem, then run the command again.

```
ANS2452E num_discovered iSCSI devices
were discovered on the ESX
host, while num_mounted were
expected.
```

Explanation

After the ESX host bus adapter was scanned, the number of devices that were discovered is different from the number of mounted devices.

System action

The Instant Restore or Instant Access process is stopped.

Verify that the IBM Storage Protect mount is configured to use the correct ESX host IP. To clean the environment, you must run the cleanup process.

ANS2453E An error occurred when the host bus adapter was scanned.

Explanation

An error occurred when the ESX host bus adapter was scanned.

System action

The Instant Restore, Instant Access, or cleanup process is stopped.

User response

Run the cleanup process after you fix any problems with the ESX host bus adapter.

ANS2454E An error occurred when the iSCSI target *target_name* was disconnected from the ESX host bus adapter.

Explanation

An error occurred when a specific iSCSI target was disconnected from the ESX host bus adapter.

System action

The cleanup operation is stopped.

User response

Run the cleanup process after you fix any problems with the ESX host bus adapter.

ANS2455I The virtual machine has been started. You can use the machine after it has booted, or you can connect to it and manage its settings through the vCenter console.

Explanation

The virtual machine is being started.

System action

Processing continues.

User response

While the boot is in progress, you can connect to the virtual machine and view or manage BIOS settings, manage the bootloader options, or perform other tasks. After the boot process completes, you can use the virtual machine and its applications and resources.

ANS2462E Unable to start the vMotion task for virtual machine 'vm_name'.

Explanation

An instant restore of the specified virtual machine was attempted but failed. The client could not start a vMotion task to migrate the virtual machine.

System action

The Instant Restore operation stops.

User response

Examine the client dsmerror.log file to see if a log entry indicates why the vMotion task failed. Additional information about the failure might also be available in the vCenter server, on the Task and Events tab for the ESXi host that you were migrating the VM from. If possible, use the log and event records to determine what caused the vMotion task to fail and fix it. Then, clean up the virtual machine (use the Restore VM command with the -VMRESToretype=VMCLeanup option) and restart the vMotion task. If you cannot restart the task, suspend the virtual machine and use the vSphere web client to start the virtual machine migration from one host to another.

ANS2463W Instant Restore information cannot be saved on the server.

Explanation

An error occurred when Instant Restore information was being saved on the server. The Instant Restore process is still running.

System action

The operation continues.

User response

The client dsmerror.log file might contain information to help troubleshoot the reason for this error. Let the Instant Restore process complete on its own. You might need to run a clean up operation on the virtual machine. Use the Restore VM command, and specify the -VMRESToretype=VMCLeanup option.

ANS2464E

Unable to delete Instant Restore information from the server.

Explanation

An error occurred while attempting to delete Instant Restore information from the server.

System action

The Instant Restore operation continues.

User response

The most likely reason for this error is that an ANS2463W warning previously occurred, and there is no data to delete. If you have not previously seen an ANS2463W message, the client dsmerror.log file might contain information to help you troubleshoot this error. Clean up the virtual machine to remove old information from the server. Use the Restore VM command, and specify the -VMRESToretype=VMCLeanup option.

ANS2465E An error occurred during a storage vMotion operation.

Explanation

A storage vMotion task failed while trying to migrate a running virtual machine.

System action

The Instant Restore operation stops.

User response

Examine the client dsmerror.log file to see if a log entry indicates why the vMotion task failed. Additional information about the failure might also be available in the vCenter server, on the Task and Events tab for the ESXi host that you were migrating the VM from. If possible, use the log and event records to determine what caused the vMotion task to fail and fix it. Then clean up the virtual machine (use the Restore VM command with the -VMRESToretype=VMCLeanup option) and restart the vMotion task. If you cannot restart the task, suspend the virtual machine and use the vSphere web client to start the VM migration from one host to another.

ANS2466W If you continue you will lose all data created on this virtual machine. The virtual machine will also be removed from the ESXi host. Are you sure that you want to do this? Press Y the virtual machine data and remove it from the ESXi host. Press any other key to continue without deleting data or the VM.

Explanation

You are performing an operation that, if allowed to continue, will delete all data that was created after this virtual machine was created.

System action

If Y is pressed, the Instant Restore operation is stopped, and a cleanup operation is performed

User response

Respond to the prompt. Press Y to destroy all data and delete the virtual machine from the server. Press any other key to continue without deleting.

ANS2467W Unable to delete the snapshot that was created for the virtual machine named 'vm_name'

Explanation

When a virtual machine is restored by an instant restore operation, a snapshot is created to store all data that were written to the virtual machine disks. When the restore is completed, the ESXi host deletes the snapshot. The snapshot for the specified virtual machine could not be deleted.

System action

Operation continues.

User response

Examine the vSphere log to determine why is it not possible to delete the snapshot and resolve the problems that prevent the deletion. Then, delete the snapshot by using the snapshot manager.

```
ANS2468E The necessary iSCSI targets could
not be found on the ESX host.
```

Explanation

An instant restore operation was initiated and one or more of the required iSCSI targets could not be found on the ESXi host.

System action

Processing stops.

Verify that the IP address that was specified with the -VMISCSISERVERADDRESS parameter is correct.

ANS2469E Unable to remove the iSCSI target.

Explanation

An error occurred while trying to remove an iSCSI target.

System action

Processing stops.

User response

Check vSphere client log file for the reason this operation failed and remove the iSCSI target. To remove the failed iSCSI static targets go to your ESXi host Configuration -> Storage Adapters -> Select the iSCSI Adapter -> right click on it -> Click Properties -> Static Discovery and select the failed iSCSI targets and remove them.

ANS2471E Unable to stop the vMotion Task 'task'.

Explanation

The specified vMotion task could not be stopped.

System action

The instant restore operation is stopped.

User response

Examine the vSphere log to determine why the migration cannot be stopped. Resolve the problem and cancel the vMotion task. Then, use the -VMRESToretype=VMFULLCleanup option on the Restore VM command to remove any files or other resources that were created by the instant restore operation.

ANS2472E Cannot detect the LUN for the attached RDM devices for virtual machine named *vmname*'. The restore operation for this virtual machine cannot be completed.

Explanation

The LUNs for the RDM devices use by the specified virtual machine are either missing, are mapped to an

other machine, or the device name and the LUN do not match.

System action

The restore operation is stopped.

User response

For restore operations

where vmrestoretype=instantrestore or vmrestoretype=instantaccess, verify that the iSCSI server address and the VMkernel port binding match. Verify this information by checking the following things: 1. Check the Data Protection for VMware configuration file RecoveryAgent.conf and verify that the iSCSI server address is bound to the correct network card and segment. 2. Use the vSphere client to connect to your ESXi host. In vSphere, select Configuration->Storage Adapters to display a list of the iSCSI adapters. Right click the adapter that you are verifying. Then, select Properties ->Network Configuration. In the VMkernel Port Bindings Details output, verify that the VMkernel Adapter is on the same subnet that the datamover node is on.

ANS2473E Unable to create a Snapshot of the virtual machine named 'vm_name'.

Explanation

An instant restore operation was attempted for the specified virtual machine. The snapshot that is used to restore the virtual machine could not be created.

System action

The instant restore operation stops.

User response

Examine the vCenter logs to determine why the snapshot could not be created and try the instant restore operation again.

ANS2474E Unable to cleanup after an instant restore operation for the virtual machine named 'vm_name', because vMotion task is still running.

Explanation

An instant restore operation is still running for the specified virtual machine.

System action

The cleanuop operation stops.

Use the query command to check on the status of the instant restore operation. Examine the vCenter to determine the status of the vMotion task. If you want to stop the instant restore, cancel the operation in the DP VMware GUI or stop the vMotion task from the vCenter interface. Then, start the cleanup operation again.

ANS2476E A restore location must be specified via the TARGETPATH option when restoring to a different virtual machine name.

Explanation

A restore location must be specifed via the TARGETPATH option when restoring to a different virtual machine name specified by the VMNAME option.

System action

The virtual machine is not restored.

User response

Specify a restore location with the TARGETPATH option.

ANS2484I Virtual Machine '*vm_nαme*' was successfully restored

Explanation

The Virtual Machine was successfully restored.

System action

None.

User response

None

ANS2485E

Cannot query the IBM Storage Protect server to get instant access information

Explanation

The server did not respond to the query for instant access information.

System action

The virtual machine cleanup operation is halted.

User response

Examine the dsmerror.log file and the IBM Storage Protect server activity logs to determine the cause of this error.

ANS2488E Error mounting the iSCSI device.

Explanation

An error occurred while trying to mount the iSCSI device. Check the dsmerror.log file to determine the cause of this error.

System action

The operation was stopped.

User response

No action is required.

ANS2490E	The VM ' <i>VM</i> ' cannot be powered
	off.

Explanation

The specified virtual machine cannot be powered off. Attempts to clean up the resources that were created to restore the virtual machine cannot be completed.

System action

The restore operation was stopped.

User response

Turn off the virtual machine by using your hypervisor management client.

ANS2513I The virtual machine has no disks attached

Explanation

The virtual machine exists, but it does not have any disks attached. The machine can be cleaned up.

System action

None.

User response

None

ANS2514I Disk status cannot be determined

It is not possible to determine the status of this disk.

System action

None.

User response

Examine the vSphere Client log to determine what is wrong with the machine. If the log entries do not reveal problems with this virtual machine, inspect the virtual machine in the vSphere Client to determine why the disk status cannot be determined. See the vSphere documentation for additional guidance, if necessary.

ANS2515I No additional information is available for this virtual machine. The virtual machine was deleted or it has been renamed

Explanation

Information about the virtual machine cannot be found on the ESXi host. The virtual machine might have been previously deleted or renamed.

System action

None.

User response

Use the vSphere Client to determine what happened to this virtual machine. If the virtual machine was renamed, make sure that it is running without errors before you clean up the temporary resources, by using the Restore VM command with the -VMRESToretype=VMCLEANUP option.

ANS2516E	VMware storage vMotion operation
	failed.
	Restart the storage vMotion
	operation manually, by using the
	vSphere web client, to finish the
	restore operation.
	Refer to the documentation to get
	details about the manual recovery
	process.

Explanation

IBM Storage Protect Changes to the restored VM might not be permanently saved.

System action

IBM Storage Protect Automatic cleanup cannot be performed for the failed vMotion operation.

User response

Examine the event logs to determine the cause for the failure. Fix any problems and restart the storage vMotion operation manually, by using the vSphere web clien, to finish the restore operation. Refer to the vMotion documentation to get details about the manual recovery process.

ANS2517E Cannot query the IBM Storage Protect server to get instant restore information

Explanation

The server did not respond to the query for instant restore information.

System action

The virtual machine clean up operation stops.

User response

Examine the dsmerror.log file and the IBM Storage Protect server activity logs to determine the cause of this error.

ANS2519E	The disk \" <i>diskname</i> \" is an iSCSI
	device with an inactive path.
	Powering off the virtual machine
	will cause the ESXi server to hang.
	The clean up operation has been
	stopped to prevent this.
	Use the Query VM command
	with the -detail option to obtain
	detailed status information about
	the virtual machine.
	Correct the path so that the
	iSCSI state is active and then
	try running the VMFULLCleanup
	operation again.

Explanation

A running virtual machine that has an inactive iSCSI device cannot be cleaned up.

System action

The virtual machine full clean up (VMRESTORType=VMFULLCLeanup) operation stops.

For information about troubleshooting inactive iSCSI resources, search the VMware support pages by using a search string like "troubleshooting iSCSI" or "inactive iSCSI".

ANS2520E The disk \"*diskname*\" is not a physical device. An instant restore clean up was stopped because vMotion could not restore all virtual machine data.. Use the Query VM command with the -detail option to obtain information about state of the specified disk. Use vMotion to manually migrate the virtual machine devices and then try the clean up operation again.

Explanation

An instant restore clean up operation (-VMRESToretype=VMCLeanup) cannot complete because vMotion could not restore all of the virtual machine resources.

System action

The virtual machine clean up operation stops.

User response

Use the VMware documentation to determine how to use vMotion to migrate the virtual machine. Then, try the clean up operation again by using the Restore VM command with the -VMRESToretype=VMCLeanup option. If you do not want to restore this virtual machine, use the Restore VM command with the -VMRESTORType=VMFULLCLeanup option to remove the virtual machine and all of its resources.

ANS2521E Instant restore operations require valid licenses for both vMotion and storage vMothion.

Explanation

Instant restore works only when the ESXi host has a valid license for both vMotion and storage vMotion

System action

The instant restore operation is stopped.

User response

Obtain the necessary license from VMware and assign the license to the ESXi host.

ANS2522W	A user canceled the
	'operationType' operation .

Explanation

A user canceled the restore/backup operation .

System action

The operation is stopped

User response

No response is required.

ANS2523E	The virtual machine named vm
	cannot not be restored to the
	same configuration it had when
	it was backed up. IBM Storage
	Protect will reconfigure the
	virtual machine to include only
	the most essential configuration
	information and retry the restore operation.

Explanation

The restore operation failed to restore the virtual machine to its original configuration. This error can occur if there is incompatibility between the hardware that the virtual machine was on when it was backed up, and the hardware on the physical host where it was restored. IBM Storage Protect will reconfigure the virtual machine to eliminate all but most necessary configuration information (video and virtual disks) and retry the restore operation.

System action

The restore operation continues, using the reconfigured virtual machine information.

User response

When the restore completes, reconfigure the restored virtual machine to your requirements.

ANS2524E An attempt to mount a snapshot of VM '*disk*' from disk '*vm*' failed. The volume might be mounted from another operation and cannot be remounted.

An attempt to mount a snapshot of VM '*disk*' from disk '*vm*' failed.

The volume might be mounted from another operation and cannot be remounted.

System action

The mount operation stops.

User response

Dismount the volume by running a mount cleanup operation, then run the mount operation again.

ANS2525E The created virtual machine cannot be powered on.

Explanation

The hypervisor is unable to power on the created virtual machine.

System action

The operation will be rolled back and stopped.

User response

Check the dsmerror.log file for more information. Check the hypervisor log to determine what error occurred during the power-on process of the virtual machine.

ANS2526W

The VM_DONT_QUIESCE_ON_SNAPSH OT testflag is deprecated for full VM backups. Use the INCLUDE.VMSNAPSHOTATTEMPTS option to attempt snapshots with "VMware Tools file system quiescing and application (VSS) quiescing disabled".

Explanation

The VM_DONT_QUIESCE_ON_SNAPSHOT testflag overrides the INCLUDE.VMSNAPSHOTATTEMPTS option. As a result, all snapshot attempts are with VMware Tools file system quiescing and application (VSS) quiescing disabled.

System action

Use the INCLUDE.VMSNAPSHOTATTEMPTS option to specify snapshot attempts with VMware Tools file

system quiescing and application (VSS) quiescing disabled.

User response

See the INCLUDE.VMSNAPSHOTATTEMPTS documentation for information about how to set this option.

ANS2527I The login request started.

Explanation

The user submitted a request to log in to the file restore interface.

System action

Processing continues.

User response

No action is required.

ANS2528I The login request was completed successfully. VM-OS=os Data-Center=datacenter

Explanation

The user successfully logged into the file restore interface.

System action

None.

User response

No action is required.

ANS2529I The login request failed.

Explanation

An error occurred while logging into the file restore interface.

System action

None.

User response

Review the log for related login and authentication errors.

ANS2530I The log out request started.

The user either logged out of the file restore interface or the file restore interface timed out due to inactivity.

System action

Processing continues.

User response

No action is required.

ANS2531I The log out request was completed successfully.

Explanation

The user was successfully logged out of the file restore interface.

System action

None.

User response

No action is required.

ANS2532I The log out request failed.

Explanation

An error occurred while logging out of the file restore interface.

System action

Log out processing was completed with errors.

User response

Review the log for related log out errors.

ANS2533I The mount request started. Backup-ID=backupId

Explanation

The user selected a backup to load.

System action

Processing continues.

User response

No action is required.

ANS2534I The mount request was completed successfully.

Backup-Date=backupDate Mount-ID=mountId

Explanation

The backup was successfully mounted.

System action

None.

User response

No action is required.

ANS2535I The mount request failed. Backup-Date=backupDate Mount-ID=mountId

Explanation

An error occurred while mounting the backup.

System action

Mount processing stops.

User response

Review the log for related mount errors.

ANS2536I The dismount request started. Backup-ID=*backupId* Backup-Date=*backupDate* Mount-ID=*mountId*

Explanation

The user either selected another backup to load or logged out of the file restore interface.

System action

Processing continues.

User response

No action is required.

ANS2537I	The dismount request was
	completed successfully.
	Backup-ID= <i>bαckupId</i> Backup-
	Date=backupDate Mount-
	ID=mountId

The backup was successfully dismounted.

System action

None.

User response

No action is required.

ANS2538I The dismount request failed. Backup-ID=*backupId* Backup-Date=*backupDate* Mount-ID=*mountId*

Explanation

An error occurred while dismounting the backup.

System action

Dismount processing stops.

User response

Review the log for related dismount errors.

ANS2539I The restore request started. Selection-Size=selectionSize Alt-Destination=altDestination

Explanation

The user submitted a request to restore files, directories, or both from a backup.

System action

Processing continues.

User response

No action is required.

ANS2540I

The restore request was completed successfully.

Explanation

The restore request was successfully submitted.

System action

None.

User response

No action is required.

ANS2541I The restore request failed.

Explanation

An error occurred during the restore request.

System action

Restore processing stops.

User response

Review the log for related restore errors.

ANS2542I The final restore processing statistics are available. Total Objects=totalObjects Total Restored=totalRestored Total Failed=totalFailed Total Bytes=totalBytes Completion Code=completionCode

Explanation

The restore processing statistics contain completion codes that indicate the state of the restore operation.

- A completion code of 0 indicates that all items were successfully restored.
- A completion code of 8 indicates that the restore operation was completed but some items were not restored.
- A completion code of 12 indicates that the restore operation was unsuccessful.

System action

None.

User response

If the completion code is not 0, review the logs for related restore errors.

ANS2543E A status of '*state*' is returned because the Microsoft iSCSI Initiator Service is not running.

Explanation

The Microsoft iSCSI Initiator Service is not running.

System action

Operation cannot continue.

User response

Start the Microsoft iSCSI Initiator Service.

232 IBM Storage Protect: Client Messages and Application Programming Interface Return Codes

ANS2544E

A status of '*state*' is returned because the Microsoft iSCSI Initiator Service is not installed.

Explanation

The Microsoft iSCSI Initiator Service is not installed.

System action

Operation cannot continue.

User response

Install the Server Role 'File and iSCSI Services'

ANS2545I A crash consistent snapshot is created for the backup of virtual machine 'VM name'.

Explanation

A crash consistent snapshot is created for the backup of the virtual machine.

System action

The virtual machine backup continues.

User response

If an application consistent backup was requested but failed, check the dsmerror.log file and the Hyper-V event logs for the reason for the failure.

ANS2546W An incorrect disk location label 'location label' is specified with option 'option name'

Explanation

The disk location label must begin with 'SCSI' or 'IDE' followed by the controller number and device location number.

System action

The specified disk location label is ignored.

User response

Verify that the disk location label is correctly specified. Check the disk location label format. Ensure that the label begins with 'SCSI' or 'IDE', and is followed by the controller number and device location number, which are expressed as digital numbers. For example, 'SCSI 0 0' or 'IDE 0 1'.

ANS2547E

The Hyper-V role is not installed on the specified Windows server host '*host*'.

Explanation

Hyper-V is a feature of the Windows server that needs to be explicitly enabled by installing the Hyper-V role.

System action

Processing stops.

User response

Install the Hyper-V role on the Windows server host. Alternatively, specify another Hyper-V host.

ANS2548E The status query for Hyper-V on the host '*host*' failed due to lack of privileges.

Explanation

The User ID running this command does not have the necessary privileges to access Hyper-V information on the host.

System action

Processing stops.

User response

Ensure that the current User ID is granted the necessary privileges. Alternatively, try another user or specify another host.

ANS2549E The connection to Hyper-V on host '*host*' failed with rc= *rc*.

Explanation

The connection to the Hyper-V host failed with a system specific error.

System action

Processing stops.

User response

Ensure that the network is configured correctly. Ensure that the Hyper-V host is connected to the network, is configured correctly, and is powered on.

ANS2550W The virtual machine backup operation will skip physical (pass-

Physical disks cannot be backed up during virtual machine backup operations using Resilient Change Tracking (RCT).

System action

The virtual machine backup operation continues without backing up the physical disks.

User response

Identify the physical disks and back them up by using another method.

ANS2551W Cannot remove recovery checkpoint for virtual machine 'VM-name'.

Explanation

IBM Storage Protect cannot remove the recovery checkpoint that was created during backup.

System action

The virtual machine backup continues.

User response

Remove the recovery checkpoint manually after backup.

ANS2552E Backup of a virtual machine that has a shared virtual hard disk is not supported.

Explanation

IBM Storage Protect does not support backup of a virtual machine that has a shared virtual hard disk.

System action

The backup will not occur.

User response

Use alternative backup method, such as in-guest backup.

ANS2553W Resilient Change Tracking (RCT) has been turned off for disk '*drive* name'. Instead of an incremental backup, a full backup is run on this disk.

Explanation

RCT has been turned off for the disk. If disk RCT is disabled, no changes will be tracked after it is disabled, and existing change tracking data will be lost. Therefore, an incremental backup cannot run.

System action

Instead of an incremental backup, a full backup will run for this disk. RCT will be turned on automatically for this disk during the backup.

User response

No action is required.

ANS2554W	No previous backups are found for disk ' <i>drive name</i> '. Instead of an incremental backup, a full backup
	is run for this disk.

Explanation

No backups are found for the disk on the IBM Storage Protect server. Therefore, an incremental backup cannot run.

System action

Instead of an incremental backup, a full backup will run for this disk.

User response

No action is required.

ANS2555W The incremental backup operation was changed to a full backup for virtual machine '*vmname*' because no previous backups are found on the IBM Storage Protect server.

Explanation

No backups are found for the VM on the IBM Storage Protect server, so an incremental backup cannot be run. A full backup will be run instead.

System action

A full backup operation will proceed for the VM.

User response

No user action is required.

ANS2556E The cluster operating system is in the process of a rolling upgrade and working in mixed-OS mode. Virtual machine '*vm_name*' cannot be backed up until the upgrade completes.

Explanation

The cluster operation system is using rolling upgrade, including working in mixed-OS mode. The backup cannot run during this upgrade operation.

System action

The rolling upgrade continues, but the virtual machine is not backed up.

User response

Wait for the rolling upgrade to complete, then start the virtual machine backup again.

ANS2557E The virtual machine '*VM-name*' contains one or more physical (pass-through) disks. Backups are not supported in this configuration. Specify the 'vmprocessvmwithphysdisks=yes' option to exclude these disks from the backup.

Explanation

Physical disks are not included in Resilient Change Tracking (RCT) backup operations so they cannot be backed up by the IBM Storage Protect client.

System action

The virtual machine is not backed up.

User response

Turn off the virtual machine and change the physical disks to virtual mode or remove them from the virtual machine. Alternatively, specify the 'vmprocessvmwithphysdisks=yes' option to exclude these disks from backup operations.

ANS2558E The virtual machine '*VM-name*' contains one or more physical (pass-through) disks. However, these physical disks are not all available during the restore operation and the restore failed. Specify the 'vmskipphysdisks=yes' option to exclude these disks from the restore.

Explanation

Physical disks are not all available during restore operations so the IBM Storage Protect client does not restore the virtual machine successfully.

System action

The restore operation failed.

User response

Check the physical disks and make sure that they are available. Alternatively, specify the 'vmskipphysdisks=yes' option to exclude these disks from restore operations.

ANS2559E The remote attach operation failed.

Explanation

An error occurred while trying to attach the IBM Storage Protect virtual volume snapshot to the mount proxy. The restore operation cannot continue.

System action

Processing stops.

User response

Check the mount proxy dsmerror.log file for information about how to resolve this issue.

```
ANS2560W The remote detach operation failed.
```

Explanation

An error occurred while trying to detach the IBM Storage Protect virtual volume snapshot from the mount proxy virtual machine. The restore operation will continue.

System action

Processing continues.

User response

Check the mount proxy dsmerror.log file for information about how to resolve this issue and manually remove resources that remain after the failed detach operation.

ANS2561I The snapshot for virtual machine 'vmname' failed due to a

The snapshot for the virtual machine failed due to a temporary condition. The snapshot will automatically be retried.

System action

Processing continues to the next virtual machine.

User response

No action is required.

ANS2563I Starting retry snapshot number retryCount for virtual machine 'vmname'.

Explanation

The previous snapshot of the virtual machine finished with an error. Another snapshot for of the virtual machine will be attempted.

System action

Another snapshot attempt of the virtual machine is started.

User response

No action is required.

ANS2564I Gathering virtual machine information...

Explanation

The client is beginning the process of gathering information about the virtual machines to be processed. This length of time needed depends upon the number of virtual machines in the backup.

System action

Processing continues.

User response

No action is required.

ANS2565I

Creating virtual machine snapshot...

Explanation

The client is beginning the process of creating a snapshot for the virtual machines in the backup. This length of time needed depends upon the number of virtual machines in the backup.

System action

Processing continues.

User response

No action required.

ANS2566E The snapshot of virtual machine 'vmname' failed after the maximum number of retries (retryCount) was reached.

Explanation

Several attempts to take a snapshot failed. Because the maximum number of retries was reached, the operation will not be retried.

System action

The snapshot of the virtual machine finished with an error. Processing continues to the next virtual machine..

User response

Check the Windows event log for the reason for the failure. Resolve the problem, and run the backup operation again.

ANS2567E The backup of *vm-name* failed because another backup is currently in progress on the Hyper-V manager host machine.

Explanation

There is a concurrent backup going on the Hyper-V manager host machine.

System action

The backup operation stops.

User response

Try the backup operation again after the current backup ends. Alternatively, if no other backups are in progress, there might be a recovery checkpoint created by a previous failed backup. In that case, remove the checkpoint with the RemoveVMCheckPoint cmdlet, and try the backup operation again.

ANS2568I The backup request for VM 'vmName' started.

Explanation

The user submitted a request to back up a VM.

System action

Processing continues.

User response

No action is required.

ANS2569I The backup request was completed successfully.

Explanation

The backup request was successfully submitted.

System action

None.

User response

No action is required.

ANS2570I The backup request failed.

Explanation

An error occurred during the backup request.

System action

Backup processing stops.

User response

Review the log for related backup errors.

ANS2572I The restore request started for vm 'VmName'.

Explanation

The user submitted a request to restore vm.

System action

Processing continues.

User response

No action is required.

ANS2573I The maximum number of restore sessions specified by the VMMAXRESTORESESSIONS option may not be sufficient for the restore operation. Each virtual machine restored in parallel must be allocated at least one session per disk restored in parallel.

Explanation

The value of the VMMAXRESTORESESSIONS option must be at least the value of the VMRESTOREMAXPARALLELVMS option multiplied by the value of the VMMAXRESTOREPARALLELDISKS option. This ensures that at least one session may be allocated for each disk being restored.

System action

The maximum number of sessions available to the restore operations is set to the value of the VMMAXRESTOREPARALLELDISKS option multiploed by the VMMAXRESTOREPARALLELVMS option. Orocessing continues.

User response

None.	
ANS2574I	The maximum number of sessions available to the restore operation has been adjusted to <i>adjusted_value</i> . At least one session must be allocated for each disk being restored.

Explanation

The value of the VMMAXRESTORESESSIONS option is less than value of the VMMAXRESTOREPARALLELVMS option multiplied by the value of the VMMAXRESTOREPARALLELDISKS option. This may not be sufficient for the restore operation.

The value of VMMAXRESTORESESSIONS is adjusted so that each virtual machine restored in parallel has at least one available session per disk restored in parallel.

System action

Maximum session value has been adjusted.

None.

ANS2575I The process to collect the system logs is started in background. Depending on the size of the log files, this might take some time to complete. As soon as this process is complete, you will be prompted by your browser to download the following file: file name

Explanation

The user requested system log files for problem determination. The logs will be collected and provided for download.

System action

The logs are collected and the download will start soon.

User response

Wait for the download to complete. Locate the file where the browser stores downloaded files.

ANS2576I The process to collect the system logs is still running in background. Depending on the size of the log files, this might take some time to complete. As soon as this process is complete, you will be prompted by your browser to download the following file: file name

Explanation

The user has already requested system log files for problem determination, but the process to collect the system logs is still running. The logs will be provided for download once ready.

System action

The download of system logs will start soon.

User response

Wait for the download to complete. Locate the file where the browser stores downloaded files.

ANS2577I The download of system logs is currently disabled.

You can ask the system administrator to enable it by setting the option 'option name and value' in the 'configuration file name' configuration file. Please note that you have to sign in again for the option to take effect.

Explanation

The download of system logs is disabled.

System action

The request has been canceled.

User response

In order to download the logs files the system administrator needs to enable the option by editing the FR API configuration file specified in the message text. User need to sign out and sign in again for the option to take effect. A restart of the Liberty server is not required.

```
ANS2580E The query for Hyper-V information
on host 'host' failed with rc= rc.
```

Explanation

The query for Hyper-V status information failed with a system specific error.

System action

Processing stops.

User response

Verify the health and configuration of the specified host.

```
ANS2581E The Hyper-V host is reporting
issues that prevent it from
proceeding with the operation.
```

Explanation

Issues have been detected on the specified Hyper-V host. The system cannot support the intended operation.

System action

Processing stops.

Verify that the installation and configuration of the Hyper-V host system is correct. Check the dsmerror.log file for additional information, and contact the IBM Storage Protect administrator with the information in the messages that have been sent.

ANS2582EThe Hyper-V host 'host'
is faulty: EnabledState =
EnabledState (expected: 2),
HealthState = HealthState
(expected: 5), OperationalStatus =
OperationalStatus (expected: 2).

Explanation

A faulty state has been detected for the specified Hyper-V host.

System action

Processing stops.

User response

Verify the health and configuration of the specified host.

ANS2583E The restore target path '*state*' does not have enough free space for the restore operation.

Explanation

The space on the selected restore target path is not sufficient for the restore operation.

System action

Processing stops.

User response

Increase the free space to at least 50 MB in the restore target path, or choose a different path.

ANS2584E The restore target path '*state*' could not be found, or the path has not been created.

Explanation

The selected restore target path could not be found, or the path could not be created.

System action

Processing stops.

User response

Create the restore target path manually or choose a different path.

ANS2585E	num_discovered iSCSI devices
	were discovered on the
	Hyper-V host Microsoft iSCSI
	Initiator, while <i>num_mounted</i>
	were expected.
	were expected.

Explanation

The logged in iSCSI targets in the Microsoft iSCSI Initiator do not match the amount of expected logged in iSCSI targets.

System action

Operation cannot continue.

User response

Verify that the IBM Storage Protect mount is configured to use the correct Hyper-V host IP. To clean the environment, you must run the cleanup process.

ANS2586E	The application consistent
	snapshot of virtual machine
	' <i>vmnαme</i> ' failed because the
	volume shadow copy requestor
	integration service is not enabled
	on the guest virtual machine.

Explanation

The volume shadow copy requestor integration service must be enabled on the guest virtual machine in order to take application consistent snapshots.

System action

The snapshot of the virtual machine finished with an error. Processing continues to the next virtual machine.

User response

Contact the Hyper-V administrator to turn on the volume shadow copy requestor integration service of the Hyper-V virtual machine. When the service is enabled, run the VM backup operation again.

ANS2587E	The application consistent
	snapshot of virtual machine
	' <i>vmnαme</i> ' failed, possibly because
	the volume shadow copy requestor
	integration service is not installed
	or is not running on the guest
	virtual machine.

The volume shadow copy requestor integration service must be installed and enabled on the guest virtual machine in order to take an application consistent snapshot.

System action

The snapshot of the virtual machine finished with an error. Processing continues to the next virtual machine.

User response

Contact the Hyper-V administrator to install and configure the volume shadow copy requestor integration service on the Hyper-V virtual machine. When the service is installed and enabled, run the VM backup operation again. Alternatively, perform a crash consistent snapshot of the virtual machine.

ANS2600S Browser trying to establish connection to client; received socket exception: *exception-name*

Explanation

The browser received the exception when trying to connect to the IBM Storage Protect client computer.

System action

The operation ends.

User response

Validate that the LAN is up and that you are trying to connect to the correct port number.

Check the error logs for any additional information: dsmerror.log, dsmwebcl.log, or dsmj.log. The default location of these logs is the installation directory of the backup-archive client.

Ensure that the command line client runs without problems. Test the command line client with a command like "**dsmc q sess**".

ANS2601S The browser tried to connect to the client and received unknown host exception: *exception-name*

Explanation

The browser received the exception when trying to connect to the IBM Storage Protect client machine.

System action

The operation ends.

User response

Try the operation again. If it persists, determine what might be causing this kind of problem. For example, determine if your LAN went down, or verify if you are trying to connect to the correct IBM Storage Protect client machine.

ANS2602S The browser tried to connect to the client and received I/O exception: *exception-name*

Explanation

The browser received the exception when trying to connect to the IBM Storage Protect client machine.

System action

The IBM Storage Protect operation ends.

User response

Determine what might be causing this kind of exception. Try the operation again, and check if the LAN is down.

```
ANS2603S The browser tried to connect to
the client and received exception:
exception-name
```

Explanation

The browser received the exception when trying to connect to the IBM Storage Protect client machine.

System action

The IBM Storage Protect operation ends.

User response

Determine what might be causing this kind of an exception. Determine if the LAN is down, or if the IBM Storage Protect client acceptor on the IBM Storage Protect machine is up and running.

ANS2604S The Web client agent was unable to authenticate with the server.

Explanation

The Web client agent was unable to authenticate with the IBM Storage Protect server.

System action

The operation ends.

One possible solution is to run the command line client so that the client password can be re-entered. Another approach is to check the error log on the IBM Storage Protect Web client agent system for any relevant messages.

ANS2605S Browser could not re-establish connection to client; received protocol error.

Explanation

The browser received a protocol error trying to reconnect to the client machine.

System action

The operation ends.

User response

Determine what might be causing this kind of an error. Determine if the browser and the IBM Storage Protect client code might be out of sync.

ANS2606S An invalid password was sent to the server.

Explanation

The password that was sent to the IBM Storage Protect server was invalid.

System action

The operation ends.

User response

Make sure that you have the correct password. Also make sure that it is valid, for example it is not too short.

ANS2607S Browser could not establish connection to client.

Explanation

The browser could not connect to the IBM Storage Protect client machine.

System action

The operation ends.

User response

Determine what might be causing this kind of a problem. Determine if the LAN is down, or if the IBM Storage Protect client acceptor on the IBM Storage Protect machine is up and running.

ANS2609S TCP/IP communications failure between the browser and the client machine.

Explanation

This error can occur due to any of the following:

- The LAN connection to the IBM Storage Protect client machine went down.
- You are trying to connect to the IBM Storage Protect client machine using the wrong port number.
- The client acceptor on the IBM Storage Protect client machine is not up and running and accepting connections.

System action

The IBM Storage Protect operation ends.

User response

Retry the operation and make sure the LAN is up. Also check that the port number is correct, and that the client acceptor is started and running on the IBM Storage Protect client machine, and that it is listening on the correct port number.

```
ANS2610S TCP/IP communications failure
between the client and the server
machine.
```

Explanation

An attempt to connect to the server using TCP/IP communications failed. This can be a result of incorrect TCP/IP option settings in your client options file. This error can also occur if the LAN connection went down or if your system administrator canceled a backup operation.

System action

The IBM Storage Protect client ends.

User response

Retry the operation and make sure the LAN is up. Make sure that both the IBM Storage Protect server and the IBM Storage Protect client are up and running.

ANS2611S

An unknown error occurred in the browser.

Explanation

An unknown error occurred in the applet running in the browser.

System action

The IBM Storage Protect operation ends.

User response

Retry the operation. If the problem persists, turn on tracing and see if the trace to the browser console gives the reason for the error.

ANS2612S	An unknown error occurred in the client
	Please check the IBM Storage
	Protect error eog for any
	additional information

Explanation

An unknown error occurred in the IBM Storage Protect client.

System action

The IBM Storage Protect client ends.

User response

Retry the operation. If the problem persists, check the IBM Storage Protect error log for any additional information.

ANS2613S A communications protocol error occurred between the web browser and the client.

Explanation

None.

System action

The operation ends.

User response

Try the operation again. If the problem occurs again, verify that the IBM Storage Protect web client is installed and configured correctly, and make sure you are using a supported browser. Flush the browser cache. Then try the operation again. If the problem persists, enable SERVICE traces on the web client on the target machine and the IBM Storage Protect Java applet, then reproduce the problem. Collect the traces and contact IBM for further assistance.

ANS2614S A protocol error occurred in communications between the client and the server.

Explanation

A protocol error happened between the IBM Storage Protect client and the IBM Storage Protect server.

System action

The IBM Storage Protect client ends.

User response

Retry the operation. If the problem persists, check the IBM Storage Protect error log for any additional information. Verify that you are running the correct applet with the appropriate level of the client.

```
ANS2615S The user ID entered does not
match the node name configured
on the client machine.
```

Explanation

The user ID that was entered is not the same as the node name on this IBM Storage Protect client.

System action

The IBM Storage Protect operation ends.

User response

Verify that the node name entered is configured correctly on the IBM Storage Protect client.

ANS2616I The machine must be rebooted for the changes to take effect

Explanation

The machine must be started for the restored registry changes to take effect.

System action

None

User response

Reboot the machine

ANS2617S	The destination directory specified
	is invalid.

The user specified a destination target directory for restore or retrieve which is invalid.

System action

The IBM Storage Protect operation ends.

User response

Retry the operation specifying a valid directory name.

ANS2619S The client acceptor was unable to start the Remote Client Agent.

Explanation

The IBM Storage Protect client acceptor could not start the IBM Storage Protect Remote Client Agent.

System action

The IBM Storage Protect operation ends.

User response

Check the error log on the IBM Storage Protect Web client agent for any relevant messages. Then correct the problem and retry.

```
ANS2620W The expand entire branch
operation may take a long time,
and cannot be canceled once it has
started.
Are you willing to wait for the
operation to complete?
```

Explanation

The expand entire branch operation could take a long time and cannot be canceled once it is started.

System action

Processing stopped; waiting for user intervention.

User response

Answer 'Yes' to start the expand entire branch operation. If you answer 'No', the current operation will be canceled.

ANS2622S An invalid ID or password submitted.

Explanation

Either the ID is not registered on the IBM Storage Protect server, or the password for the ID is incorrect.

System action

The operation ends.

User response

Verify that the ID you are using exists on the IBM Storage Protect server to which the remote client node connects. The ID must have sufficient privileges to access the remote client node's data. Also make sure that you have the correct password for the ID. If the ID does not exist or if the password is unknown, contact your IBM Storage Protect administrator. If the ID does not exist, then the IBM Storage Protect administrator can use the **REGISTER ADMIN** and **GRANT AUTHORITY** commands to register an ID that can access the remote client node's data. If the password is unknown, the IBM Storage Protect administrator can use the **UPDATE ADMIN** command to reset the password.

```
ANS2623S Web Client applet level is out of 
sync with Web Client agent.
```

Explanation

The Web Client applet and Web Client agents are at incompatible levels.

System action

The operation ends.

User response

Verify that you have the correct level of the applet installed with the client, and that an incorrect level of the applet was not placed in the install directory.

```
ANS2624E This operation requires client owner authority.
```

Explanation

Your user ID has insufficient authority to perform this operation.

System action

Processing continues, but the user is not allowed to do this operation.

User response

Do not perform this operation, or get a higher authority level for your user ID in order to perform this operation.

ANS2625E Node does not support this image operation.

Explanation

Node does not support or is not configured to perform this image operation.

System action

Processing continues, but the user is not allowed to do this operation.

User response

Verify whether this image related operation is supported or configured on the target platform.

ANS2626E The Include-Exclude statement: *ieStatement* contains invalid characters.

Explanation

The specified Include-Exclude statement has invalid characters.

System action

IBM Storage Protect will not add the specified Include-Exclude statement to the list.

User response

Retry the operation with another statement that has valid characters.

ANS2627W The NTFS security attributes for object '*full-name*' could not be set. Windows system error code: *error*; reason: '*error-reason*'. Default NTFS security attributes have been set.

Explanation

IBM Storage Protect was unable to set the NTFS security attributes of the file. The error information captured indicates the reason for the failure. Default NTFS security attributes have been set.

System action

Processing continues.

User response

Check the reason field for the code which explains why the NTFS security attributes have not been set. Correct the condition causing the error and try the operation again. If the problem persists, contact your system administrator or IBM Storage Protect administrator for further help.

ANS2628W Failed to create named stream of object 'file_space_namepath_namefile_na me'.

Explanation

The process was unable to create named stream.

System action

The named stream is not restored/retrieved.

User response

The object is restored without named stream, the object should be examined to verify that it is usable. Check the client error log for ANS5250E error message that should have been logged when this message was written, take the corrective action and try the operation again. If the problem persists, contact your system administrator or IBM Storage Protect administrator for further help.

```
ANS2629I Migration: The filespace will be
migrated to the Incremental
Forever model.
```

Explanation

The first time an Incremental Forever Incremental (IFIncr) backup is performed against a virtual machine that was previously backed up using the Periodic Full model, and the latest backup is an incremental backup, then backup chain will be migrated to the Incremental Forever model.

System action

This message is for informational purposes only.

User response

No action is required.

ANS2630E The Java runtime library for the vCloud Suite plug-in library failed to load or initialize.

Explanation

The Java runtime library (libjvm), required by the vCloud Suite plug-in library, cannot be loaded, or the initialization of Java runtime environment failed.

System action

Operation is stopped

User response

For Linux operating system, verify that a link named 'jre', referencing the 'jre' directory under your Java installation path, exists in the backuparchive client installation directory. If a link does not exist, create the link (e.g. ln -s /opt/ibm/ java-x86_64-70/jre /opt/tivoli/tsm/client/ba/bin/jre). Alternatively, modify LD_LIBRARY_PATH to include the path to libjvm.so (e.g. export LD_LIBRARY_PATH=\$LD_LIBRARY_PATH:/opt/ tivoli/tsm/client/ba/bin:/opt/ibm/javax86_64-70/jre/bin/classic). For Windows operating system, verify that the JRE directory exists under the client installation directory. Reinstall the backup-archive client if necessary.

ANS2631E The vCloud Suite plug-in library cannot be initialized.

Explanation

The vCloud Suite plug-in library failed to initialize. This issue might be caused by the Java runtime not being installed.

System action

vCloud Suite operations cannot be performed.

User response

Verify that Java is installed.

ANS2632E The vCloud Suite plug-in library cannot attach to the Java runtime.

Explanation

The vCloud Suite plug-in library failed attach to the JVM runtime. This issue might be caused by the Java runtime being corrupted or an incomplete installation.

System action

vCloud Suite operations cannot be performed.

User response

Verify that Java is installed and functioning properly.

ANS2633E The vCloud Suite plug-in runtime library failed to log into the Platform Services Controller on

Explanation

The vCloud Suite single sign-on credentials specified in the VMCUSER and VMCPW options were rejected by the Platform Services Controller.

System action

vCloud Suite operations cannot be performed.

User response

Update the VMCUSER and VMCPW options with valid credentials for the targeted Platform Services Controller.

ANS2634E	The vCloud Suite plug-in runtime library failed to log into the
	Platform Services Controller on
	'psc-host'.

Explanation

A connection cannot be established to the Platform Services Controller using the VMCHOST option.

System action

vCloud Suite operations cannot be performed.

User response

Verify that the value of the VMCHOST option is correct, network connectivity to the host exists, and that the Platform Services Controller service is running. Enable VCLOUD tracing in the option file for any additional messages that might be related to this problem.

ANS2635E The vCloud Suite plug-in runtime library encountered an internal error.

Explanation

The vCloud Suite plug-in library encountered an unexpected internal error that was not caught.

System action

vCloud Suite operations cannot be performed.

User response

Check the dsmerror.log file for any additional messages that might be related to this problem, enable VCLOUD tracing in the option file.

ANS2636E The vCloud Suite plug-in library is uninitialized.

Explanation

The vCloud Suite plug-in library is uninitialized. This issue might be caused by an error loading or initializing the plug-in library.

System action

vCloud Suite operations cannot be performed.

User response

Check the dsmerror.log file for any additional messages that might be related to this problem, enable VCLOUD tracing in the option file.

ANS2640I The virtual machine '*VM-name*' is configured with the '*excludecategory*' category and the '*exclude-tag*' tag, which excludes the virtual machine from the backup operation.

Explanation

The client option 'VMTAGDATAMOVER' is enabled so that IBM categories and tags can be applied to virtual machines.

System action

The virtual machine is excluded from the scheduled backup operation.

User response

Remove the tag if the virtual machine should be included in scheduled backups, run an ondemand backup of the virtual machine, or set the 'VMTAGDATAMOVER' option to 'No' in the client options file.

```
ANS2641E The client failed to load the
VMware vCloud Suite plug-in
library 'piVcloudSuiteJNI'.
```

Explanation

The VMware vCloud Suite plug-in library 'piVcloudSuiteJNI' could not be found or could not be loaded. This issue might be caused by the library being corrupted or an incomplete installation.

System action

The operation cannot be completed without the VMware vCloud Suite plug-in library.

User response

Verify that the VMware vCloud Suite plug-in library 'piVcloudSuiteJNI' is in the 'plugins' folder in the client installation folder or disable the clinet option 'VMTAGDATAMOVER'.

```
ANS2642E The VMware vCloud Suite plug-in
library could not find a required
Java class or method.
```

Explanation

The VMware vCloud Suite plug-in library failed to find a required Java class or method. This issue might be caused by an incomplete installation, missing VMware vCloud Suite plug-in JAR 'piVcloudSuiteJwrapper.jar' file or the JAR files are not in the Java classpath.

System action

The operation cannot be completed without the VMware vCloud Suite plug-in library.

User response

Verify that the VMware vCloud Suite plug-in library JAR 'piVcloudSuiteJwrapper.jar' is in the 'plugins' and the other JAR files are in 'plugins/sdk' in the client installation folder or disable the clinet option 'VMTAGDATAMOVER'.

```
ANS2643I An on-demand backup of the
virtual machine 'VM-name' is
running. The virtual machine
is configured with the 'exclude-
category' category and the
'exclude-tag' tag.
```

Explanation

The client option 'VMTAGDATAMOVER' is enabled so that IBM categories and tags can be applied to virtual machines, but the on-demand backup overrides the tag setting for exclusion.

System action

The backup operation continues.

User response

No action is required.

ANS2644I The virtual machine 'VM-name' is not configured with a 'excludecategory' tag and can only be backed up by a default data mover. The virtual machine will be excluded from the scheduled backup operation.

Explanation

The client option 'VMTAGDATAMOVER' is enabled so that IBM categories and tags can be applied to virtual machines. The active data mover is not the default data mover so its unable to perform the backup operation.

System action

The virtual machine is excluded from the scheduled backup operation.

User response

If you want to include the virtual machine in schedule backups, assign a data mover tag to the virtual machine or make sure a data mover is set up as a default data mover by using the VMTAGDEFAULTDATAMOVER option.

ANS2649E A Schedule name was not provided.

Explanation

An error occurred while processing. Either the option TAGSCHEDULE was missing or the value of the parameter was incorrect.

System action

The rebalance processing ended.

User response

Provide a valid schedule with the TAGSCHEDULE option and try the operation again.

ANS2650E The process does not have the VMTAGDATAMOVER option specified.

Explanation

An error occurred while processing. The option VMTAGDATAMOVER must be present in the option file.

System action

The rebalance processing ended.

User response

To use this feature, employ a datamover configured as a tagged datamover.

ANS2651E The ASNODENAME option must be provided to rebalance a VMware schedule.

Explanation

An error occurred while processing. There was a problem processing the ASNODENAME option or it was not provided to the command.

System action

The rebalance processing ended.

User response

To use this feature, employ a datamover configured as a proxy agent for a datacenter.

ANS2659I	datamover_count data movers are
	assigned to schedule sched-name.

Explanation

Since less than two data movers are assigned to this schedule, assignment of datamover tags was not possible.

System action

None.

User response

Use the vCenter GUI to manually assign a data mover to this schedule.

ANS2666S Either the ource or target volumes are duplicated. The same volume is mounted on more volume paths.

Explanation

This error can occur when a source volume is mapped on more volume paths, for example, a drive letter and one or more mount point directories. Because IBM Storage Protect uses the volume path to keep track of backup information in its internal backups database, it cannot back up the same volume with a duplicate volume path. See addition information in the error log.

System action

IBM Storage Protect cannot select the volume.

Delete the last snapshots created as they are not managed by IBM Storage Protect. Unmount the duplicate volume path in order to have a single mount point to the same source volume. Restart IBM Storage Protect and retry the operation.

ANS2667I Scan operation was successful.

Explanation

The virtual machine was scanned successfully.

System action

The scan process stops for the virtual machine. The next virtual machine in the data center will be processed.

User response

None

ANS2668E	Scan operation failed with an
	unexpected error.

Explanation

An unexpected error occurred during guest scan operations.

System action

The scan process stops for the virtual machine. The next virtual machine in the data center will be processed.

User response

Check the client error log for additional information.

ANS2669I	Guest operating system platform
	is not supported.

Explanation

The operating system of the virtual machine was not supported by the scan operation.

System action

The scan process stops for the virtual machine. The next virtual machine in the data center will be processed.

User response

None

ANS2670I	Remote directory in guest is being
	used by another application.

Explanation

The scan operation was unable to copy files to the remote directory because the directory is in use by another application.

System action

The scan process stops for the virtual machine. The next virtual machine in the data center will be processed.

User response

Ensure that the remote directory is unlocked. Then, reschedule the scan operation.

ANS2671I Virtual machine name was not found on the VMware server.

Explanation

None

System action

The scan process stops for the virtual machine. The next virtual machine in the data center will be processed.

User response

None

```
ANS2672W Hostname could not be found
for the specified virtual machine
name.
```

Explanation

This issue might be caused by the virtual machine not running and not having a static IP address.

System action

The scan process stops for the virtual machine. The next virtual machine in the data center will be processed.

User response

Make sure the guest is properly configured. Then, reschedule the scan operation.

ANS2673I	Duplicate virtual machine name
	was detected.

None

System action

The scan process stops for the virtual machine. The next virtual machine in the data center will be processed.

User response

None

ANS2674I

The virtual machine is not connected to ESX server.

Explanation

None

System action

The scan process stops for the virtual machine. The next virtual machine in the data center will be processed.

User response

None

ANS2675E Proxy Rejected: Proxy authority has not been granted to the specified data mover node.

Explanation

The scan of the virtual machine failed.

System action

The scan process stops for the virtual machine. The next virtual machine in the data center will be processed.

User response

The IBM Storage Protect server administrator must grant proxy authority for this node. See the administrator command "Grant Proxynode".

ANS2676W The guest operating system credential was not found.

Explanation

The guest scan operation requires a valid operating system credential.

System action

The scan process stops for the virtual machine. The next virtual machine in the data center will be processed.

User response

Ensure the guest operating system credential is set. Then, reschedule the scan operation.

ANS2677W The guest operating system credential is invalid.

Explanation

The guest scan operation requires a valid operating system credential.

System action

The scan process stops for the virtual machine. The next virtual machine in the data center will be processed.

User response

Ensure a valid guest operating system credential is set. Then, reschedule the scan operation.

ANS2678I	Guest machine is powered off.
----------	-------------------------------

Explanation

None

System action

The scan process stops for the virtual machine. The next virtual machine in the data center will be processed.

User response

None

ANS2679I VMware Tools on the guest machine is not running.

Explanation

None

System action

The scan process stops for the virtual machine. The next virtual machine in the data center will be processed.

None

ANS2680I V

VMware Tools version on the guest machine is not current.

Explanation

None

System action

The scan process stops for the virtual machine. The next virtual machine in the data center will be processed.

User response

None

ANS2681W ESX host or vCenter version is not supported.

Explanation

The ESX host or vCenter is a down level version.

System action

The scan process stops for the virtual machine. The next virtual machine in the data center will be processed.

User response

Refer to the product documentation for supported ESX and vCenter versions.

ANS2682I The guest credential has insufficient permissions.

Explanation

None

System action

The scan process stops for the virtual machine. The next virtual machine in the data center will be processed.

User response

None

ANS2683W

Cannot communicate with the remote host.

Explanation

This communication issue is caused by network errors or by the host not responding.

System action

The scan process stops for the virtual machine. The next virtual machine in the data center will be processed.

User response

Ensure that the network and host connection are configured correctly. Then, reschedule the scan operation.

ANS2684I The guest operation agent could not be contacted.

Explanation

None

System action

The scan process stops for the virtual machine. The next virtual machine in the data center will be processed.

User response

None

ANS2685I The VM is a template.

Explanation

VM templates are not supported by the scan operation.

System action

The scan process stops for the virtual machine. The next virtual machine in the data center will be processed.

User response

None

```
ANS2686E VM scan initialization error.
```

Explanation

The vm scan operation encountered an error during initialization.

The scan process stops for the virtual machine. The next virtual machine in the data center will be processed.

User response

Check the client error log and trace for additional information.

ANS2687W The virtual machine 'VM-name' contains one or more disks that exceed the maximum size set by the VMMAXVIRTUALDISKS option. You can use the VMMAXVIRTUALDISKS option to change the maximum size or specify the '-VMSKIPMAXVIRTUALDISKS=yes' option to exclude these disks from the backup.

Explanation

The IBM Storage Protect client does not back up VMDKs that are larger than the maximum size.

System action

The virtual machine is not backed up.

User response

Use the VMMAXVIRTUALDISKS option to change the maximum size or specify the '-VMSKIPMAXVIRTUALDISKS=yes' option to exclude these disks from the backup.

ANS2688EThe restore of a Hyper-V virtual
machine that was backed up
using incremental forever backup
is not allowed on a Windows
2008 or Windows 2008 R2 host.
The restore operation must be
completed on a Windows 2012 or
later Hyper-V host

Explanation

A Hyper-V virtual machine that was backed up with the incremental forever backup type can only be restored on a Windows 2012 or later Hyper-V host.

System action

The restore operation does not start.

User response

Try the operation again with a Windows 2012 or later Hyper-V host.

ANS2689E	A Hyper-V command subcommand
	command was specified, but the
	Hyper-V role is not enabled on the
	host system

Explanation

The Hyper-V role must be enabled on the host system where the Hyper-V operation occurs. The current system does not have the Hyper-V role enabled.

System action

The operation does not start.

User response

Try the operation again from a host that has the Hyper-V role enabled.

```
ANS2690E A Hyper-V BACKUP VM command
with mode IFFULL or IFINCR was
specified but the Data Protection
for Microsoft Hyper-V license file
does not exist or is not valid
```

Explanation

The Data Protection for Microsoft Hyper-V license file is required to issue Hyper-V BACKUP VM commands with mode IFFULL or IFINCR. Make sure the Data Protection for Microsoft Hyper-V file is installed.

System action

The backup does not start.

User response

Try the operation again from a host that has the Data Protection for Microsoft Hyper-V license file installed. Or, issue the BACKUP VM command and specify mode FULL.

ANS2691E A Hyper-V BACKUP VM command with mode FULL was specified but the Data Protection for Microsoft Hyper-V license file exists. Mode IFFULL or IFINCR must be specified

Hyper-V BACKUP VM commands with mode FULL are not allowed on hosts where the Data Protection for Microsoft Hyper-V license file is installed. Instead, issue the BACKUP VM command using mode IFFULL or IFINCR.

If you must issue the BACKUP VM command with mode FULL, you must uninstall the Data Protection for Microsoft Hyper-V license file. However, uninstalling the license file invalidates the IFINCR backup chain. As a result, an IFFULL is performed if the Data Protection for Microsoft Hyper-V license file is reinstalled.

System action

The backup does not start.

User response

Try the operation again and specify mode IFFULL or IFINCR.

ANS2692E An error occurred while registering the filespace for virtual machine (VM_name).

Explanation

An error occurred while registering the filespace for the specified virtual machine.

System action

The backup of this virtual machine fails. The backup process can continue with other virtual machines.

User response

Check the error log for information about how to resolve this issue.

ANS2693E An error occurred while registering the filespace for virtual machine (*VM_name*). There is a filespace with the same name that is currently being deleted.

Explanation

An error occurred while registering the filespace for the specified virtual machine. A filespace with the same name is currently being deleted on the IBM Storage Protect server

System action

The backup of this virtual machine fails. The backup process can continue with other virtual machines.

User response

Wait for the delete filespace to finish and run the backup command again.

ANS2694W Application protection is enabled for virtual machine 'VM-name'; however, this virtual machine contains one or more disks that exceed the maximum size of 2 TB allowed for application protection operations. Application protection needs to be disabled in order to backup this virtual machine.

Explanation

The IBM Storage Protect client does not back up VMDKs that are larger than 2 TB when application protection is being used.

System action

The virtual machine is not backed up.

User response

Application protection must be disabled in order to backup the specified virtual machine.

The periodic full backup mode is
being used; however, the virtual
machine 'VM-nαme' contains one
or more disks that exceed
the maximum size of 2 TB
allowed for the periodic full
backup mode. You can use the '-
· VMSKIPMAXVIRTUALDISKS=yes'
option to exclude these disks from
the backup, or change to the
incremental forever backup mode.

Explanation

The IBM Storage Protect client does not back up VMDKs that are larger than 2 TB when the periodic full backup mode is being used.

System action

The virtual machine is not backed up.

Use the '-VMSKIPMAXVIRTUALDISKS=yes' option to exclude these disks from the backup, or change to the incremental forever backup mode.

ANS2696E Control or data files were found to be compressed but not deduplicated for vm vm name.

Explanation

During a verify operation, the data mover detected that one or more control or data files on the server are compressed, but not deduplicated. This is an invalid state because data that is compressed, but not deduplicated, cannot be recovered. An incremental forever full backup of the VM is needed before incremental forever incremental backups can resume.

System action

The backup operation for this VM continues based on the VMVERIFYIFAction option.

User response

Perform a full VM backup for this virtual machine or specify the VMVERIFYAction option to force a full VM backup.

ANS2697E The virtual machine cannot be restored because the datastore named '*datastore*' does not exist or is inactive.

Explanation

The datastore referenced by virtual machine when it was backed up does not exist or is inactive on the ESX/ ESXi that you are restoring the virtual machine to.

System action

The virtual machine cannot be restored.

User response

Find the missing datastore or specify the -datastore option on the Restore VM command to specify an existing datastore to restore the virtual machine files to.

ANS2698E Snapshot operation failed.

Explanation

If you are performing a VSS or LVSA snapshot based operation, it is possible that the snapshot was not

large enough to contain all the changes made to the file system after the snapshot was created. This could cause the snapshot to become invalid thereby preventing the IBM Storage Protect client from reading the snapshot.

System action

The requested operation stopped.

User response

Examine the client error log for additional messages related to this error. Perform corrective actions indicated by the messages, then try the operation again.

ANS2699W Importing VM '*vm name*' failed for vApp '*vapp name*'.

Explanation

The import VM from vSphere to a vCloud vApp operation failed.

System action

Restore processing for the vApp continues.

User response

Check the dsmerror.log file for information about why the VM was not imported. Then, try the operation again. If the problem persists, visit the IBM Support Portal for additional information at http:// www.ibm.com/support/entry/portal/.

```
ANS2700E Restoring VM 'vm name' of vApp
'vapp name' is not possible. There
is no VM backup data.
```

Explanation

During the vApp restore, a VM that exists in the restored vApp version could not be restored, because it was not successfully backed up.

System action

The restore operation will proceed, attempting to restore any available vApp backup data.

User response

Examine the client error log for any messages that might be indicate on the reason for the specified VM's backup failure. Contact IBM Storage Protect technical support if further assistance is required.

ANS2701E

The attempted database operation was unsuccessful, check the error log for any additional information.

Explanation

Processing stops.

System action

Reserved.

User response

Check the error log for information regarding failure and take further action.

ANS2704E Error: The vCenter server version is at a lower level than the ESX host version, or the user ID specified by the VMCUser option does not have sufficient permission to perform the operation.

Explanation

The vCenter returned an error indicating there is a problem with the license. This error can occur when the vCenter server version is at a lower level than the ESX host version. The vCenter server version must be at the same (or later) level as the ESX host version. This error can also occur when the user ID specified by the VMCUser option does not have sufficient permission to perform the operation or the permissions are not applied at the vCenter server level.

System action

Processing stops.

User response

Verify the vCenter server is at the correct level, and verify that the user ID specified by the VMCUser option has sufficient permission to perform the operation.

ANS2705S

No Db2 UDB partitions are available for restore.

Explanation

No Db2 UDB partitions are available on the IBM Storage Protect server for restore. This is most likely due to a previous backup that was aborted before the backup completed. The Db2 UDB database and selected partitions cannot be restored.

System action

Processing stops.

User response

Issue the IBM Storage Protect client command QUERY DB2UDB command with the -DETAIL parameter using the same database, file, and date criteria to see if any database partitions are available for restore. Alternatively restore the Db2 UDB database from a different backup.

ANS2706E	The option
	VMBACKUPLOCATION=value is
	not allowed with restore type
	operation ' <i>type</i> '.

Explanation

Operation failed.

System action

Processing stopped.

User response

Remove option VMBACKUPLOCATION from the command line and try again.

ANS2707W	The VMBACKUPLOCATION option
	value BOTH was specified. The
	local backup for virtual machine
	<i>'VM-name</i> ' failed, but the backup
	to the server completed.
	•

Explanation

The local backup failed. Only the server backup was successful.

System action

Processing completed.

User response

Contact your system administrator to resolve issues that cause the local backup to fail.

ANS2708E One or more disks of the virtual machine 'VM-name' are not in a virtual volumes datastore. Local backup is not allowed. If the VMBACKUPLOCATION option value BOTH was specified, the backup to the server will continue.

Local backup is only supported for virtual machines that are in a virtual volumes datastore.

System action

Processing continues if VMBACKUPLOCATION=BOTH was specified.

User response

If you want local backup, contact your system administrator to reconfigure the virtual machine and then try the backup again.

ANS2709E The snapshot of virtual machine 'VM-name' was removed after the backup.

Explanation

The virtual machine snapshot was removed by another application or process after the backup. This removal corrupted the backup and it cannot be restored or mounted.

System action

Processing stopped.

User response

Delete the local backup from the IBM Storage Protect server for this virtual machine.

ANS2710E The virtual machine '*VM-name*' was removed from the inventory.

Explanation

The virtual machine was removed from the inventory. This removal invalidates all local backups.

System action

Processing stopped.

User response

Delete all the local backups from the IBM Storage Protect server for this virtual machine.

ANS2711E The snapshot of virtual machine 'VM-name' was removed during the backup.

Explanation

The virtual machine snapshot was removed by another application or process during the backup. This removal corrupts the backup and it becomes unusable.

System action

The virtual machine is not backed up.

User response

Ensure that another application or process does not remove or modify the virtual machine during the backup.

ANS2712W The virtual machine '*name*' has a VMware Tools running, but VMware Tools is out of date.

Explanation

A supported version of VMware Tools must be installed, running and current to complete a virtual machine backup.

System action

The backup operation fails.

User response

Verify that a supported version of VMware Tools is installed, current and running. Then, try the backup operation again.

ANS2713E The virtual machine '*VM-name*' is in an invalid connection state '*state*'. As a result, it cannot be backed up.

Explanation

To back up a virtual machine it must be in the 'connected' state to be accessed.

System action

The virtual machine is not backed up.

User response

Return the virtual machine to the 'connected' state and try the backup again.

ANS2714W The management class '*mc*' specified for the '*dest*' backup destination is invalid. The default management class will be used.

None.

System action

Processing continues.

User response

Contact the IBM Storage Protect administrator to run the configuration utility for DB2 UDB and specify a valid management class.

ANS2715E The virtual machine '*VM-nαme*' is configured as a fault tolerant virtual machine. As a result, it cannot be backed up.

Explanation

vSphere does not allow for the snapshot or backup of fault tolerant virtual machines with vStorage API for Data Protection.

System action

The virtual machine is not backed up.

User response

To back up a fault tolerant virtual machine with vStorage API for Data Protection, first disable fault tolerant. Then, after the backup completes, enable fault tolerant.

ANS2716E A background copy process is still pending on local hardware. A restore operation cannot be initiated until the background copy process is completed.

Explanation

None.

System action

Processing stops.

User response

Wait until the background copy process completes and retry the restore operation.

ANS2717E The multi-node definition does not have permission to delete its own backup files from the server.

Explanation

All DB2 UDB commands require that the multi-node definition has permission to delete its own backup files from the server in order to properly reconcile the local backup repository with the server backup repository.

System action

Processing stops.

User response

Have the IBM Storage Protect administrator update the multi-node definition so that it has permission to delete its own backup files from the server. For example, on the IBM Storage Protect administrative command-line client:

. dsmadmc update node <multi-node name> backdelete=yes

ANS2718W The virtual machine '*VM-nαme*' requires snapshot consolidation.

Explanation

Snapshot consolidation is required when a snapshot is deleted but its associated disk is not committed back to the base disk. If consolidation is not completed, snapshot disks might grow and eventually fill the data store.

System action

The virtual machine backup continues.

User response

Consolidate the virtual machine snapshots according to instructions provided in the appropriate VMware vSphere documentation.

Explanation

A new backup can not be done until previous backup completes.

System action

Processing stops.

ANS2719E A previous backup started on '*datetime*', is using the resources needed for new backup is still pending.

Wait until previous backup completes before starting another local backup. Alternatively, use different copyType value to perform a local backup. IBM Storage Protect local backup policy only allows one incremental and one full background copy to be pending at any time, before local backup resources are reused for a new backup version. A new local backup would result in a backup with background copy in pending state.

ANS2720W	Failed to execute the command
	'command'.

Explanation

IBM Storage Protect Failed to execute a command. The possible reason - the command interpreter cannot be found. Verify the ComSpec and PATH environment variables that locate the command interpreter. Either ComSpec or PATH is not defined, or it is not correctly defined.

System action

The command does not run. Otherwise processing will attempt to continue.

User response

Correct the ComSpec and PATH environment variable that locate the command interpreter. Contact your system administrator if you are not sure how to make this correction.

ANS2721E The virtual machine is in an invalid connection state. As a result, it cannot be backed up.

Explanation

One or more virtual machine backups failed because of an invalid connection state. A virtual machine must be in the 'connected' state to be accessed for backup.

System action

Processing stops for this virtual machine

User response

Check the console output and error logs for information about why the connection state was invalid. Correct any issues and try backing up the failed virtual machines.

ANS2722E

There is not enough space in the local repository to complete this backup.

Explanation

This space available in the local repository is not enough to perform snapshot for this backup operation. It could happen if there is more number of local versions kept by the management class than there is space allocated in the local repository at configuration time or application configuration has changed such that previously allocated space is not enough.

System action

None.

User response

Please validate IBM Storage Protect configuration by running the configuration wizard.

ANS2723E	A value of UNDEF for
	the REAdstartsrecall option
	is not valid when the
	HSMBACKENDMODE option is set
	to IBM Storage Protect.

Explanation

A value of UNDEF for the REAdstartsrecall option is valid only when the HSMBACKENDMODE option is set to TSMFREE.

System action

The operation stops. The file is skipped.

User response

If the HSMBACKENDMODE option is set to IBM Storage Protect, set the REAdstartsrecall option to YES or NO.

```
ANS2725E
```

IBM Storage Protect application protection could not register the IBM Storage Protect VSS provider on the guest VM '*VM*'.

Explanation

The guest vm credentials speficied on the datamover do not have the correct required Windows permissions for application protection.

The application protection vm backup processing stops.

User response

Make sure that the credentials specified for the guest VM have the correct required Windows permissions for application protection type vm backups. The user guide outlines the correct permissions that are required for backuping and restoring application data for Microsoft Exchange and Microsoft SQL Servers.

ANS2729E Operating system command 'command' failed; rc=rc.

Explanation

None.

System action

Process stops.

User response

Check the return code from the operating system for more information about the failure. Issue the failing command manually to see if the same failure occurs.

ANS2730E The dsmmigrate command is unable to get a list of IBM Spectrum Scale nodes.

Explanation

The dsmmigrate command is unable to get a list of IBM Spectrum Scale nodes due to an unexpected internal error.

System action

Processing stopped.

User response

Contact your system administrator for more information.

ANS2731E The BACKUP VM command failed because the Data Protection for VMware license file does not exist or is not valid.

Explanation

The Data Protection for VMware license file is required for the BACKUP VM command.

System action

The command is not processed.

User response

Install Data Protection for VMware or the license file for Data Protection for VMware, and retry the command. Or retry the operation from a host that has the Data Protection for VMware license file installed.

ANS2732E The BACKUP VM command failed because the Data Protection for Microsoft Hyper-V license file does not exist or is not valid.

Explanation

The Data Protection for Microsoft Hyper-V license file is required for the BACKUP VM command.

System action

The command is not processed.

User response

Install Data Protection for Microsoft Hyper-V or the license file for Data Protection for Microsoft Hyper-V, and retry the command. Or retry the operation from a host that has the Data Protection for Microsoft Hyper-V license file installed.

ANS2733E An operation requiring the Windows Management Instrumentation (WMI) service has failed with the error 'errorstring'. IBM Storage Protect has been denied access to a WMI system due to insufficient privileges.

Explanation

Windows denied access to a Windows Management Instrumentation (WMI) resource, object, or operation. This program has insufficient permissions to perform the requested operation.

System action

Performing an operation requiring the Windows Management Instrumentation service.

User response

Raise the permissions assigned to IBM Storage Protect and retry the operation.

ANS2734E

An operation requiring the Windows Management Instrumentation (WMI) service has failed with the error '*errorstring*'. The application interface does not exist.

Explanation

This error occurred because Windows Management Instrumentation (WMI) classes were not registered or have become unregistered. WMI classes are registered with Windows features.

System action

Initialization of a Windows Management Instrumentation object failed.

User response

Register the Windows Management Instrumentation classes of the appropriate Windows feature.

ANS2735W All selective and transparent recalls are blocked due to the HSMOPTIMIZEDRECALLONLY option. This message will not be reissued for the next 24 hours.

Explanation

If the HSMOPTIMIZEDRECALLONLY option is set to YES, only optimized recalls are allowed.

System action

Recall is blocked.

User response

Disable the HSMOPTIMIZEDRECALLONLY option and restart the HSM daemons.

ANS2736E An unexpected response was received from a remote IBM Storage Protect file system agent. verb : *verb* remote host : *host* return code : *rc* reason code : *rs* msg. string : *msg-string*

Explanation

None.

System action

Processing stops.

User response

Contact the IBM Storage Protect administrator with the information provided in this message.

ANS2737W	No disks from VM are mounted
	because all disks were excluded
	during the backup.

Explanation

No disks from VM can be mounted because all disks were excluded during backup or the VM did not contain any disks.

System action

The operation stops.

User response

If files from the affected file systems or volumes must be recovered, ensure that at least one disk is included in the backup.

ANS2738W	' <i>filename</i> ' cannot be recovered because it is being used by
	process.

Explanation

Another process, dsmmigrate or dsmrecalld, is using the file.

System action

The file is not included for recovery.

User response

Wait until the file is closed and retry recovery if necessary.

ANS2739W 'filename' cannot be recovered because either a migration process or a recall process on node *node-ID* is accessing the same file.

Explanation

The migration process may be run on another node.

System action

The file is not included for recovery.

Run the recovery on another node.

ANS2740E The vApp restore operation failed.

Explanation

The vApp restore operation failed. Check the error log for details on why the operation failed.

System action

Processing stops

User response

Review the console output and error logs for the details on the problem. Fix any issues and restart the operation.

ANS2741E	Recovery of object 'file-name'
	failed.

Explanation

An error occurred when dsmmigrate tried to recover the file.

System action

The file is not included for recovery.

User response

Examine the client error log for additional messages related to this error.

ANS2742W File '*file-name*' is not included for recovery.

Explanation

The file is not included for recovery because:

1) It is a resident file.

2) The migration/recall process is currently running and using the file.

3) Crash-recovery information was not found and the file cannot be recovered.

4) Crash-recovery information was found on different IBM Spectrum Scale nodes and it is unclear which crash-recovery information to use.

System action

The file is not included for recovery.

User response

None.

ANS2744I TESTFLAG Db2 enabled with the

value of 'value'.

Explanation

None.

System action

This message is informational.

User response

None.

ANS2745E An assigned virtual disk to Hyper-V Virtual Machine '*virtualmachinename*' cannot be found.

Explanation

The IBM Storage Protect client detected that a Virtual Machine has assigned a disk that is unreachable. The disk may have been moved or deleted. A snapshot cannot be taken while the disk cannot be found.

System action

The IBM Storage Protect could not find a virtual disk at the assigned path.

User response

Check that the virtual disk has not been moved or deleted and update the virtual machine configuration to match any changes to the file system.

```
ANS2746E An assigned virtual disk
to Hyper-V virtual machine
'virtualmachinename' is a VHD or
invalid format. Only virtual disks
in VHDX format can be backed up.
```

Explanation

The IBM Storage Protect client detected that a virtual machine has assigned a disk that is in the VHD format or is in an unrecognisable or unsupported format. If the disk is in VHDX format it may be corrupted.

System action

The IBM Storage Protect found a virtual disk in VHD or unrecognisable format while preparing for a backup of a virtual machine.

If the virtual disk is in VHD format there are several options: Remove the VHD from the virtual machine, convert the virtual disk from VHD format to VHDX format, or adjust DOMAIN.VMFULL to skip the virtual machine from backup. If the disk is in VHDX format, check that the disk has not been corrupted.

ANS2747E An assigned AVHDX virtual disk to Hyper-V virtual machine 'virtualmachinename' cannot find the parent disk. Snapshots can be taken only if the parent can be found.

Explanation

The AVHDX format specifies an internal field that points to a parent AVHDX or VHDX file. If the parent cannot be found the disk is invalid and a snapshot will fail.

System action

The process discovered an AVHDX attached to a virtual machine and attempted to find the parent AVHDX or VHDX file.

User response

Check that the parent AVHDX or VHDX file still exists and has not been moved or deleted. Return the parent AVHDX and/or VHDX file.

ANS2748E An assigned virtual disk to Hyper-V virtual machine 'virtualmachinename' exceeds the maximum capacity limit. The IBM Storage Protect client cannot backup virtual machines with disks that exceed the limit of two terabytes.

Explanation

The IBM Storage Protect client detected that a Virtual Machine has assigned a disk whose capacity exceeds two terabytes. Virtual disks that exceed 2 terabytes are currently not supported by incremental forever backups.

System action

The IBM Storage Protect found a virtual disk whose capacity exceeds two terabytes on a virtual machine scheduled for back up.

User response

There are several options available: Remove the disk from the virtual machine, shrink the disk to under two terabytes, copy the data to virtual disk with a capacity under two terabytes. Even though incremental backup is not available, the always full backup type is compatible with disks over two terabytes.

ANS2749ESee Microsoft TechnoteKB2771882. An assigned virtualdisk to Hyper-V Virtual Machine'virtualmachinename' containsfiles that are on a Cluster SharedVolume and local volumes. Asnapshot of a Virtual Machine inthis configuration cannot be taken.

Explanation

The IBM Storage Protect client detected that a Virtual Machine has files involved in the snapshot on both local volumes and Cluster Shared Volumes. Attempting to snapshot a virtual machine in this configuration always results in failure. This error is documented in Microsoft Technote KB2771882.

System action

The IBM Storage Protect client discovered the virtual machine has files on local volumes and cluster shared volumes prior to taking a snapshot.

User response

Check that all of the disks and the configuration files are all on local volumes or cluster shared volumes. If necessary, perform a storage migration to move the disks and/or configuration files.

ANS2750E	The Hyper-V Virtual Machine
	'virtualmachinename' is currently
	undergoing one of the following operations:
	* Creating Local Snapshot
	* Applying Local Snapshot
	* Deleting Local Snapshot
	* Exporting Virtual Machine
	* Migrating Virtual Machine
	* Volume Snapshot Service (VSS)
	Snapshot
	* Restore
	* Merging Differencing Disks
	The above operations prevent a Hyper-V VSS snapshot from taking place. Wait for the operation to finish or cancel to perform a backup.
	backup.

Some virtual machine management tasks interfere with a virtual machine VSS snapshot. One of these operations was detected during a back up request.

System action

The IBM Storage Protect client discovered the virtual machine is currently undergoing an operation that will prevent a Volume Snapshot Service snapshot from occuring.

User response

Cancel or wait for the current virtual machine management task to finish and then retry the back up.

ANS2751E The RESTORE VM command failed because the Data Protection for VMware license file does not exist or is not valid.

Explanation

The Data Protection for VMware license file is required for the RESTORE VM command.

System action

The command is not processed.

User response

Install Data Protection for VMware or the license file for Data Protection for VMware, and retry the command. Or retry the operation from a host that has the Data Protection for VMware license file installed.

ANS2752E The RESTORE VM command failed because the Data Protection for Microsoft Hyper-V license file does not exist or is not valid.

Explanation

The Data Protection for Microsoft Hyper-V license file is required for the BACKUP VM command.

System action

The command is not processed.

User response

Install Data Protection for Microsoft Hyper-V or the license file for Data Protection for Microsoft Hyper-V, and retry the command. Or retry the operation from a

host that has the Data Protection for Microsoft Hyper-V license file installed.

ANS2753I Establishing inter-client communication with *node* node(s).

Explanation

None.

System action

This message is informational.

User response

None.

ANS2785I	Gathering current Db2
	configuration for ' <i>type</i> ' restore.

Explanation

None.

System action

This message is informational.

User response

None.

ANS2790E Error Accessing Storage Virtual Machine 'svm_name' on NetApp Filer 'filer_name'.

Explanation

The specified Storage Virtual Machine could not be accessed on the specified filer. Make sure that the storage virtual machine exists and is running on the specified filer and that the storage virtual machine has been correctly associated with the filer with the SET NETAPPSVM command.

System action

Processing stops.

User response

Make sure that the storage virtual machine is running on the specified filer and that the association between the filer and the storage virtual machine has been defined correctly with the dsmc set netappsvm command.

ANS2798E	Unable to start a session from
	client node ' <i>nodename</i> ' multi-node

'*multi-node*' to client at address '*ip-address:ip-port*'. The return code is *rc*.

Explanation

None.

System action

This message is informational.

User response

None.

ANS2799E An error was encountered during a session with another client. Check the error log for any additional information

Explanation

This message is reserved for DB2 UDB.

System action

Reserved.

User response

This message is reserved for DB2 UDB.

ANS2800W No IBM Storage Protect processes were found.

Explanation

The QUERY PIDS command was unable to identify any known IBM Storage Protect processes running on the system. If the -FILTER option was used, no processes matching the filter specification were found.

System action

None.

User response

If you need to use dsmtrace to enable or disable tracing for a running client process, make sure that the client is already running. If you used the -FILTER option, try the command again with a different filter specification. You can use -FILTER=* to display all processes running on the system.

ANS2801E The dsmtrace utility was unable to connect to the specified process.

Explanation

This message typically occurs when the specified process ID is not active.

System action

None.

User response

If you need to use dsmtrace to enable or disable tracing for a running client process, make sure that the client is already running. Use the dsmtrace QUERY PIDS command to identify running client processes, then try the command again.

ANS2802I	Tracing has been disabled.

Explanation

None.

System action

None.

User response

None.

ANS2803E Tracing could not be disabled.

Explanation

A problem occurred while trying to disable tracing for the specified process. This message is usually accompanied by other, more specific messages immediately preceding or following this message.

System action

No changes are made to the trace status of the specified process.

User response

Review the messages that immediately precede or follow this message for further information about this error.

ANS2804W Tracing is already enabled. -TRACEFILE, -TRACEMAX, and -TRACESEGSIZE are ignored.

Explanation

When tracing is already enabled for a client process, only the -TRACEFLAGS option has any effect.

The -TRACEFLAGS options are set on the client process. -TRACEFILE, -TRACEMAX, and -TRACESEGSIZE are ignored.

User response

If you need to modify the -TRACEFILE, -TRACEMAX, or -TRACESEGSIZE settings, you must first use the dsmtrace DISABLE command to disable tracing for the client process. Then run the dsmtrace ENABLE command to configure the desired trace settings. If it is not necessary to modify these settings, then this message may be ignored.

ANS2805I Tracing has been enabled.

Explanation

None.

System action

None.

User response

None.

ANS2806E Tracing could not be enabled.

Explanation

A problem occurred while trying to enable tracing for the specified process. This message is usually accompanied by other, more specific messages immediately preceding or following this message.

System action

No changes are made to the trace status of the specified process.

User response

Review the messages that immediately precede or follow this message for further information about this error.

ANS2807E An incorrect number of parameters was specified for the *command-name* command.

Explanation

The specified command was invoked with too few or too many parameters.

System action

The command is not processed.

User response

Try the command again with the correct number of parameters. Run \"dsmtrace help\" for additional information on dsmtrace command syntax.

ANS2808W	Incremental by snapshot
	difference backup did not locate
	the registered base snapshot
	'regbase-name' on NetApp/N-
	Series filer volume 'volume-name'.
	Snapshot 'olderbase-name' is used
	as the base snapshot.

Explanation

Incremental by snapshot difference backup did not locate the specified registered base snapshot on the specified NetApp/N-Series filer volume. The most recent existing snapshot which is older than the registered base snapshot is used as the current base snapshot.

System action

Processing continues.

User response

None.

ANS2809E	The backupid ' <i>backupid:</i> ' in the input file does not match
	the vmname ' <i>vmname:</i> ' being restored.

Explanation

There is a discrepency between the backupid and vmname specified in the input file

System action

The virtual machine cannot be restored.

User response

Confirm that the backupid specified matches the vmname you are attempting to restore by re-running the inquire_detail command and make any necessary corrections before attempting the restore again.

ANS2810E The IBM Storage Protect for Virtual Environments Input File *'input file:*' appears to be empty.

While processing the Input File no items were found to operate on.

System action

The operation cannot continue with an empty list.

User response

Confirm that the input file is not empty and has valid input. If the file is not empty it may be that an error occurred while reading the file, please check the error log for any errors found during the reading of the file. If errors are found make the necessary corrections before attempting the operation again.

ANS2811E	The IBM Storage Protect for
	Virtual Environments could not
	find a suitable datamover
	agent for the DataCenter Node
	'datacenter nodename'.

Explanation

While processing Proxy relationships with the DataCenter Node specified, no appropriate datamover matches detected

System action

The operation cannot continue without a valid datamover.

User response

Work with your IBM Storage Protect Administrator to ensure that your DataCenter Nodes have granted proxy authority to your DataMover Nodes.

ANS2812E The IBM Storage Protect for Virtual Environments could not find Datamover node named 'datamover nodename' on the IBM Storage Protect Server.

Explanation

While processing Proxy relationships with the DataCenter node and DataMover node specified, no appropriate Datamover node name matches detected.

System action

The operation cannot continue without a valid Datamover Node name.

User response

Make sure the Datamover node name specified is a valid IBM Storage Protect node name and that the node has the proper proxy relationships established.

ANS2813E The IBM Storage Protect Server returned an empty network address or port number for 'datamover nodename'.

Explanation

While querying the IBM Storage Protect Server for the Datamover network address and port number, the Server returned zero for one of the values.

System action

The operation cannot continue without a valid Datamover network address and port number.

User response

This is usually the result of a Datamover Node not being started. Log on to the Datamover host and start or restart the DSMCAD service and retry the IBM Storage Protect for Virtual Environments command again. If the problem persists, work with your IBM Storage Protect Server Administrator to inspect the IBM Storage Protect Server activity log to identify the issue.

```
ANS2814E IBM Storage Protect for Virtual
Environments detected an error
while parsing the Input File 'input
file'. The 'specifier' appears to be
empty or invalid.
```

Explanation

While parsing the Input File an error occurred.

System action

The operation cannot continue without valid virtual machine specifications.

User response

This is usually the result of an empty virtual machine name or other identifier. Please check that the syntax of the Input File is correct for all entries and that virtual machine names are not empty and retry the operation.

ANS2815E IBM Storage Protect for Virtual Environments detected an error

while parsing '*read in line*' from the Input File '*input file*'.

Explanation

While parsing the Input File an error occurred.

System action

The operation cannot continue without valid specifications in the Input File.

User response

This may be the result of an empty virtual machine name or other identifier. Please check that the syntax of the Input File is correct for all entries and that virtual machine names are not empty and retry the operation.

ANS2816E IBM Storage Protect for Virtual Environments detected that the IBM Storage Protect Server IP address was not specified.

Explanation

While parsing the command line options, an empty Server address was detected.

System action

The operation cannot continue without a valid network address for the IBM Storage Protect Server.

User response

This may be a result of the VMCLI profile having an empty VE_TSM_SERVER_NAME entry. Please check that the VMCLI profile is configured correctly specifying the IBM Storage Protect Server address.

ANS2817E IBM Storage Protect for Virtual Environments detected that the vCenter Command-Line interface node name was not specified.

Explanation

While parsing the command line options, an empty vCenter Command-Line interface node name was detected.

System action

The operation cannot continue without a valid vCenter Command-Line interface node name.

User response

This may be a result of the VMCLI profile having an empty VE__TSMCLI_NODE_NAME entry. Please check that the VMCLI profile is configured correctly specifying the vCenter Command-line interface node name.

ANS2818E IBM Storage Protect for Virtual Environments detected that the IBM Storage Protect Server port was not specified.

Explanation

While parsing the command line options, an empty IBM Storage Protect Server port was detected.

System action

The operation cannot continue without a valid IBM Storage Protect Server port.

User response

This may be a result of the VMCLI profile having an empty VE_TSM_SERVER_PORT entry. Please check that the VMCLI profile is configured correctly specifying the IBM Storage Protect Server port.

ANS2820E An interrupt has occurred. The current operation will end and the client will shut down.

Explanation

This message is issued when the process is interrupted by a break signal such as **CTRL-BREAK** or **CTRL-C**.

System action

The operation and process are ended immediately.

User response

Restart the operation if desired.

ANS2821E The CAD service is not running for data mover node named 'datamover nodename'.

Explanation

The CAD service is not running for the data mover.

The operation cannot continue without a connection to the data mover CAD service.

User response

Make sure the data mover CAD service is running and that the node has the proper proxy relationships established.

ANS2822E The data mover is unable to connect to the IBM Storage Protect server.

Explanation

There is no connection the specified IBM Spectrum Protect server.

System action

The operation cannot continue without a connection to the server.

User response

Possible causes are that the server name is spelled incorrectly in the dsm.opt or dsm.sys file; an incorrect server is being used; a communications failure or firewall issue occurred; or the network cable is unplugged.

ANS2824E IBM Storage Protect for Virtual Environments detected that the node name representing the vCenter is not specified.

Explanation

While parsing the command line options, an empty vCenter node name was detected.

System action

The operation cannot continue without a valid vCenter node name.

User response

This may be a result of the VMCLI profile having an empty VE_VCENTER_NODE_NAME entry. Please check that the VMCLI profile is configured correctly specifying the vCenter node name.

ANS2825E IBM Storage Protect for Virtual Environments detected that the node name representing the Datacenter is not specified.

Explanation

While parsing the command line options, an empty datacenter node name was detected.

System action

The operation cannot continue without a valid datacenter node name.

User response

This is a result of the -d DataCenter Node Name not being passed in to the Command-line. Re-try the operation making sure to pass the -d Datacenter Node Name to the command-line call.

ANS2826E	IBM Storage Protect for Virtual
	Environments detected that
	the node name representing
	the vCenter Datamover is not
	specified.

Explanation

While parsing the command line options, an empty Datamover node name was detected.

System action

The operation cannot continue without a valid Datamover node name.

User response

This is a result of the -o Datamover Node Name not being passed in to the Command-line. Re-try the operation making sure to pass the -o Datamover Node Name to the command-line call.

```
ANS2827E IBM Storage Protect for Virtual
Environments detected that the
input file is not specified.
```

Explanation

While parsing the command line options, an empty or non-existing input file name was detected.

System action

The operation cannot continue without a valid input file name.

User response

This is a result of the -I Inputfile name not being passed in to the Command-line. Re-try the operation

making sure to pass the -I input file name to the command-line call.

ANS2828E Image operations are not supported for the specified file system.

Explanation

Image backup and restore are not supported for the specified file system.

System action

The requested image operation is not performed.

User response

Choose another object.

ANS2829E Image operations are not supported for GPFS.

Explanation

Image backup and restore are not supported for GPFS volumes.

System action

The requested image operation is not performed.

User response

Choose another object.

ANS2830E An incorrect number of parameters was specified.

Explanation

The specified command was invoked with too few or too many parameters.

System action

Processing stops.

User response

Try the command again with the correct number of parameters.

ANS2831E Incremental by snapshot difference cannot be performed on 'volume-name' as it is of type 'type' and is not a NetApp/N-Series 'fsType' volume.

Explanation

The volume specified cannot be used for performing NetApp/N-Series snapshot difference incremental operation. The volume does not correspond to the NFS mount point or the CIFS shared drive for a Network Appliance or N-Series NAS volume. One possible reason for this failure is that snapshot difference incremental backups can only be performed against NetApp/N-Series NFS volumes on AIX/Linux platforms, or CIFS volumes on Windows platforms.

Another possible reason for this failure is that the qtree security style for the volume was incorrectly selected. If the CIFS volume is mapped on Windows, ensure that the security style is set to NTFS. If the volume is mounted as NFS, ensure that the security style is set to UNIX.

System action

Processing stops.

User response

Try the command again with a NetApp/N-Series NFS or CIFS volume with the correct security style.

ANS2832E Incremental by snapshot difference failed for *filespace name*. See the error log for details.

Explanation

Failed to perform NAS NFS/CIFS Incremental by snapshot difference operation.

System action

Processing stops.

User response

Take appropriate action based on the information in the error log. If the problem persists please contact your IBM Storage Protect administrator.

ANS2834E You have to be a root user in order to perform incremental backup using snapshot difference.

Explanation

Failed to perform NAS NFS/CIFS incremental backup operation using snapshot difference as the user was non root.

Processing stops.

User response

Please retry the operation as root user.

ANS2835E Incremental backup using snapshot difference is not supported on this platform.

Explanation

NetApp NFS/CIFS incremental backup operation using snapshot difference is only supported on Linux and Windows platforms.

System action

Processing stops.

User response

Retry the incremental operation without the snapdiff option.

ANS2836E Incremental backup operation using snapshot difference is only available for full volumes. is a partial volume or gtree.

Explanation

Cannot perform NAS NFS/CIFS incremental backup operation using snapshot difference on the mounted or mapped volume due to one of the following reasons: 1) The volume is actually a qtree. 2) The volume is not a full volume, it is not mounted or mapped to the root of the volume.

System action

Processing stops.

User response

Retry the incremental backup operation by specifying an entire NAS NFS or CIFS volume.

ANS2837E Unable to access the required stored NetApp filer credentials (user id and password) for filer ". Make sure the SET PASSWORD -TYPE=FILER command was specified correctly to store the credentials.

Explanation

The user id and password for the specified NetApp Filer have been either not configured or have been specified incorrectly.

System action

Processing stops.

User response

Use the 'set password -type=filer' command to define the user id and password for the specified NetApp Filer and retry the snapshot differential backup operation.

```
ANS2838W The file path 'filename' exceeds HSM maximaum path length.
```

Explanation

A file that you tried to migrate has a path name that is too long.

System action

File skipped from migration.

User response

Place files into a shorter path to make them available for migration.

ANS2839E Failed with ONTAPI error 'error_code' while connecting to NetApp Filer 'filer_name' using user id 'id_name'. You might have provided credentials incorrectly for this Filer.

Explanation

The user ID and password have been configured incorrectly for the specified Filer.

If you are using the snapdiffhttps option, ensure that you are not specifying vFiler volumes as vFiler does not support the HTTPS transport type.

System action

Processing stops.

User response

Make sure that the credentials you have specified for the Filer are the correct ones. Use the dsmc set password command to specify the correct credentials for your Filer and try the command again.

ANS2840E Incremental backup using snapshot difference is not supported for NetApp file server 'file-server-name' at Data ONTAP version 'version.modification.submodificati on'.

Explanation

The file server specified is not at the Data ONTAP version that supports snapshot difference API. Current supported versions of Data ONTAP are 7.3 - 9.8.

System action

Processing stops.

User response

Upgrade the file server to supported Data ONTAP version and retry the operation.

ANS2841E Incremental by snapshot difference is only supported on AIX 64 bit and Linux 86 bit clients.

Explanation

Incremental backup using snapshot difference feature is only available on IBM Storage Protect AIX 64 bit and Linux 86 clients.

System action

Processing stops.

User response

Try the command again with an IBM Storage Protect AIX 64 bit or Linux 86 client.

ANS2842E IBM Storage Protect for Virtual Environments detected an error with the createsnap: keyword. createsnap:yes is specified while also specifying vmsnapname:VMWare Snapshot Name.

Explanation

While parsing the Input File for FlashCopy Manager for VMWare offload backup, an error condition was detected with VM Ware snapshot handling. Specifying a VMWare Snapshot name while specifying createsnap:yes is not allowed.

System action

The operation cannot continue without specifying the correct createsnap: and vmsnapname: combination.

User response

This is a result of the -I Inputfile containing conflicting input for createsnap: and vmsnapname: keywords. If you intend to have IBM Storage Protect for Virtual Environments use a VMWare Snapshot created by FlashCopy Manager then specify createsnap:no with a valid VMWare Snapshot for the vmsnapname: keyword.

```
ANS2850E Error Creating Snapshot: Volume
NAS volume is a snapmirror
destination volume.
```

Explanation

An attempt was made to create a snapshot on a read only snapmirror destination volume.

System action

Processing stops.

User response

Rety the operation using the USEEXISTINGBASE and DIFFSNAPSHOT=latest options.

```
ANS2851E Snapshot Processing Error: .
```

Explanation

An error occurred due to the reason specified in the message

System action

Processing stops.

User response

Ensure that the specified volume is online and allows write access.

ANS2855W IBM Storage Protect for Virtual Environments detected an error while parsing the Input File '*input file*'. The '*specifier*' should not be specified when using '*specifier*'. Option will be ignored.

Explanation

While parsing the Input File an error occurred.

The operation will continue ignoring this parameter.

User response

This is usually the result of an identifier used with the wrong option. Please check that the options in the Input File matches the requested operation and retry the operation.

ANS2856E IBM Storage Protect for Virtual Environments detected that the node name representing the vCloud is not specified.

Explanation

A node name that represents the vCloud is not specified in the VMCLI profile.

System action

The operation cannot continue without a valid vCloud node name.

User response

Specify the vCloud node name in the VE_VCENTER_NODE_NAME parameter in the VMCLI profile. Then, try the operation again.

ANS2857E IBM Storage Protect for Virtual Environments detected while parsing '*read in line*' from the input file '*input file*' that option '*specifier*' is required for '*operation*' operation.

Explanation

A required option or identifier is missing from the input file.

System action

The operation stops.

User response

This may be the result of a missing option or identifier. Verify that the syntax of the command and the syntax of the values in the input file are correct. Then, try the operation again.

ANS2858E Failed to get the list of available VMs for backup

Explanation

Failed to get the entire list of VMs in order to choose ones that needed to be backed up.

System action

The operation was stopped

User response

Verify that configuration parameters for connection to vCenter.

ANS2859E Failed to locate the Organization VDC node that is used to store the backed up data.

Explanation

The Organization VDC node that stores the backed up vApp data was not located. This node must be mapped to the Provider VDC node. This issue might be caused by invalid mapping between the Provider VDC node and the Organization VDC node.

System action

The operation was stopped

User response

Go to the Configuration page and click 'Run the Configuration Wizard' to verify that mapping information for the Provider VDC node is valid.

ANS2860E The PRESNAPSHOTCMD command failed. The snapshot differential backup will not be executed.

Explanation

The command specified by the PRESNAPSHOTCMD option must complete successfully in order to execute the snapshot differential backup. If the command completed with a return code of 0 (zero), it is considered to have completed successfully. If the command completed with any other return code, it is considered to have failed. If the command failed then the snapshot differential backup is not executed.

System action

The client does not execute the snapshot differential backup operation.

Identify and repair the problem that caused the command to fail. If a non-zero return code is normal for this command, then consider wrapping the command in a script that always exits with a return code of zero.

ANS2861W	The POSTSNAPSHOTCMD
	command failed.

Explanation

If the command specified by the POSTSNAPSHOTCMD option completed with a non-zero return code, the snapshot differential backup operation continues. The operation continues with a warning-level result. The result of the POSTSNAPSHOTCMD command does not supersede a higher result from the snapshot differential backup command. For example, if the snapshot differential backup command completed with code 12, a lower return code from the POSTSNAPSHOTCMD command does not alter the return code.

System action

The snapshot differential backup continues, but with a warning return code of at least 8.

User response

Identify and repair the problem that caused the command to fail. Consider wrapping the command in a script that always exits with a return code of zero.

ANS2862E No entry found for the specified Storage Virtual Machine.

Explanation

The SVM does not exist in the registry or password file.

System action

No operation is performed.

User response

The user should register the SVM using the Set NetAppSVM command.

ANS2863E The backup-archive client failed to load the vCloud protection runtime library.

Explanation

vCloud protection runtime library is not loaded by the backup-archive client.

System action

The operation is stopped

User response

Verify that the vCloud runtime library exist in the 'plugins' folder under the client installation folder.

ANS2864E A Hyper-V operation was attempted, but the Hyper-V role was not detected on the host system.

Explanation

The Hyper-V role must be enabled on the host system where the Hyper-V operation occurs. The current host system either does not have the Hyper-V role enabled or does not support Hyper-V.

System action

The operation does not start.

User response

If the host system supports Hyper-V then enable the Hyper-V role. Otherwise, try the operation again from a host system that supports Hyper-V and has the Hyper-V role enabled.

If you want to process VMware virtual machines, go to the IBM Storage Protect window, and click Edit > Client Preferences > VM Backup. Click VMWare Full VM or VMWare File Level. Then, click OK.

ANS2865E An error occurred creating or accessing a virtual disk for virtual machine 'VM-name'.

Explanation

An error occurred creating or accessing a virtual disk while restoring a virtual machine.

System action

The virtual machine is not restored.

User response

See the client error log for more detailed information about the error.

ANS2866E

An error occurred creating virtual machine '*VM-name*'.

Explanation

An error occurred creating the virtual machine during the restore operation.

System action

The virtual machine is not restored.

User response

See the client error log for more detailed information about the error.

ANS2867E An error occurred querying virtual machine '*VM-name*'.

Explanation

An error occurred querying the virtual machine during the restore operation.

System action

The virtual machine is not restored.

User response

See the client error log for more detailed information about the error.

ANS2868E An error occurred removing virtual machine '*VM-name*'.

Explanation

An error occurred removing the virtual machine during the restore operation.

System action

The virtual machine is not restored.

User response

See the client error log for more detailed information about the error.

ANS2869E A virtual machine on the hypervisor has a different name but the same ID as virtual machine to restore '*VM-name*' has. Restore not allowed.

Explanation

A virtual machine with a different name and the same ID than the virtual machine being restored exists on the hypervisor.

System action

The virtual machine is not restored.

User response

Choose a different virtual machine to restore to or delete the existing virtual machine.

ANS2870W An incremental backup of virtual machine 'vmname' was requested, but the virtual machine lacks an existing recovery snapshot. A full backup will be taken to prevent data loss.

Explanation

Removal of the recovery snapshot of a virtual machine does not reset the last successful backup time maintained internally. The lack of a reset creates an inconsistency between the backup time and the hard disk configuration of the virtual machine. A full backup fixes the ambiguity and prevent data loss.

System action

An inconsistency in the virtual machine configuration was detected.

User response

Avoid deleting the recovery snapshot between back up operations.

ANS2872E The process was unable to restore a virtual disk user metadata entry of virtual machine 'vmname' to disk 'diskpath'.

Explanation

An attempt to restore a user metadata entry of a disk failed. The user metadata of the disk may inaccessible or unreachable.

System action

A restore of a virtual disk.

Check the user privileges include access to virtual disk writes or move the disk to an accessible location.

ANS2873I Virtual machine 'vmname' was successfully restored. If this virtual machine was restored to a cluster, ensure that the cluster settings enable the restored virtual machine to operate in high availability mode. High availability settings, and the preferred set of hypervisor nodes that can operate in high availability mode, might not be set automatically.

Explanation

The specified virtual machine has been restored, but the restore process does not alter Microsoft Failover Clustering High Availability settings. If you restored a virtual machine that you previously deleted, or if you restored a virtual machine to a new name and location, the restored virtual machine might not be enabled as a high availability resource. Enable high availability for this virtual machine by using Microsoft Failover Cluster Manager, System Center Virtual Machine Manager, or by using PowerShell cmdlets.

System action

Processing continues.

User response

Use Microsoft Failover Cluster Manager, System Center VM manager, or PowerShell to configure the cluster to allow this virtual machine to perform in a high availability configuration.

ANS2876E Unable to access the required stored NetApp Management Filer credentials (user id and password) for filer " associated with storage virtual machine " . Make sure the SET PASSWORD -TYPE=FILER command was specified correctly to store the credentials.

Explanation

The user id and password for the specified NetApp management filer associated with the specified storage virtual machine have been either not configured or have been specified incorrectly. A storage virtual machine is associated with management filer using the SET NETAPPSVM command. Credentials for a management filer are stored with the SET PASSWORD -TYPE=FILER command.

System action

Processing stops.

User response

Use the 'set password -type=filer' command to define the user id and password for the specified NetApp Management Filer. Use the 'set netappsvm' command to associated a storage virtual machine with a management filer. Ensure that both of these commands were specified correctly and retry the snapshot differential backup operation.

ANS2877I Restart action for cluster resource 'resourceName' is changed from 'oldValue' to 'newValue'

Explanation

The specified virtual machine is configured for high availability, but must be deleted before it is restored. To prevent the cluster service from attempting a failover of the virtual machine to another cluster node, IBM Storage Protect sets the RestartAction policy of the indicated cluster resource to "ClusterResourceDontRestart". After the restore is finished, IBM Storage Protect sets the RestartAction to its original value.

System action

Processing continues.

User response

Usually no further user action is required. However, if the restore operation is interrupted and subsequently restarted, then after the restore is finished, the RestartAction policy of the resource must be manually updated to its original value. In that case, use the information in this message to update the RestartAction policy to the original value.

ANS2878E Failed to change restart action for cluster resources '*resourceName*' from '*oldValue*' to '*newValue*'

Explanation

IBM Storage Protect was unable to alter the "RestartAction" policy of the specified cluster resource. The specified virtual machine is configured for high availability, but must be deleted before it is restored. To prevent the cluster service from attempting a failover of the virtual machine to another cluster node, IBM Storage Protect tries to set the RestartAction policy of the indicated resource to "ClusterResourceDontRestart". After the restore is finished, IBM Storage Protect tries to set the RestartAction to its original value. However, an attempt to alter the RestartAction policy was unsuccessful.

System action

Processing continues.

User response

After the restore is finished, the RestartAction policy of the resource must be manually changed to its original value. Use the information in this message to update the RestartAction policy to its original value.

ANS2888E	Backup VM Full VM Incremental is
	unable to run.
	A valid IBM Storage Protect for
	Virtual Environments license file
	(license-file) cannot be located.

Explanation

The license file was not found, or cannot be opened because of permissions, or the file is corrupted.

System action

The system returns to the calling procedure.

User response

Check permissions on file. See if the license file is in the correct place.

ANS2889I The vApp 'vapp name' was successfully restored under the name 'new vapp name'

Explanation

The restore operation was succesful in restoring the vApp into the specified name.

System action

This message is for informational purposes only.

User response

No action is required.

ANS2890E	The file to restore already exist and the number of copies with same backup date has been
	reached on the specified target location!

Explanation

On the specified target location the file to restore already exist, a copy of the file with appended the backup date exist and the number of files with same backup date has been reached.

System action

The file is skipped.

User response

Check on the target location if copies of the same file can be removed or restore the file to a different location.

ANS2891W	The vApp ' <i>vapp name</i> ' was
	successfully restored. However,
	failed vms num out of existing vms
	num VMs were not restored.

Explanation

Although the vApp restore operation on the vCloud completed successfully, one or more VMs were not restored.

System action

The operation completed successfully. However, some VMs were not restored.

User response

Check the dsmerror.log file for information about why the VMs were not restored. Then, try the operation again. If the problem persists, visit the IBM Support Portal for additional information at http:// www.ibm.com/support/entry/portal/.

ANS2900E IBM Storage Protect for Virtual Environments detected that the scan domain was not specified.

Explanation

While parsing the command line options, no scan domain was detected. This error occurred because the -domain option was not specified.

The operation cannot continue without a valid scan domain.

User response

Run the operation again and specify the -domain option.

ANS2901E IBM Storage Protect for Virtual Environments detected that the domain user was not specified.

Explanation

While parsing the command line options, no domain user was detected. This error occurred because the -user option was not specified.

System action

The operation cannot continue without a valid domain user.

User response

Run the operation again and specify the -user option.

ANS2902E	Save domain password failed in
	function <i>func-name</i> with return
	code return-code.

Explanation

An unexpected write access error occurred when the function tried to save the domain password. Write access does not exist to either the registry or to the IBM Storage Protect for Virtual Environments on Linux installation folder where the password file is saved.

System action

The operation ends.

User response

Grant write access to either the registry or to the IBM Storage Protect for Virtual Environments on Linux installation folder and try the operation again.

ANS2903E Read domain password failed in function *func-name* with return code *return-code*.

Explanation

An unexpected error occurred when the function tried to read the domain password.

System action

The operation ends.

User response

On Windows, verify that the password exists in the registry. On Linux, verify that the password exists in the password file. Try the operation again.

ANS2998I The option '*option*' that was found in the include/exclude file '*filename*' at the line number: *number* is not supported and will be ignored by the client.

Explanation

The specified option is valid but not supported on the current platform and will be ignored by the client.

System action

Processing continues.

User response

You can ignore the message or remove the option from the include/exclude file.

ANS3000I	communication-type
	communications available on port
	port-number.

Explanation

The specified communications are available on the specified port number.

System action

None.

User response

None.

ANS3001W The default locale, English (United States), is used because the selected locale "*locale*" is not supported. The supported locales are as follows: *supportedLocales*

Explanation

The locale on the user's system or browser is not supported.

The system defaults to the English (United States) locale.

User response

Use the default locale or switch to one of the supported locales.

ANS3002I Session started for user userid (communication-method address).

Explanation

A session was started for the specified user.

System action

None.

User response

None.

ANS3003I

The new password is case sensitive.

Explanation

Your account has been updated to use case sensitive password.

System action

None

User response

Make sure to remember the new password as you enter it, including character casing. For more details, contact your IBM Storage Protect administrator.

ANS3004E Session for user *userid* terminated - invalid password entered.

Explanation

A session was terminated for the specified user because an invalid password was entered.

System action

The session with the specified user is terminated.

User response

Re-start the remote client and enter the correct password for the specified user.

ANS3005I	Session for user userid terminated
	- idle for <i>idle-minutes</i> minutes.

Explanation

A session was terminated for the specified user because there was no activity on the session for the specified number of minutes.

System action

The session with the specified user is terminated.

User response

Re-start the remote client to begin a new session.

ANS3006I	Processing request for the IBM
	Storage Protect Web Client (ip-
	address).

Explanation

A request for the Web Client is being processed.

System action

None.

User response

None.

ANS3007I IBM Storage Protect *client-name* terminating - idle for *idle-minutes* minutes.

Explanation

The specified client is terminating because it has been idle for the specified time. It will be automatically started when it is needed.

System action

The client program stops.

User response

None.

ANS3008E	Too many symbolic links were
	detected while resolving name
	'file_name'

Explanation

While trying to resolve the file name, too many symbolic links were found.

File skipped.

User response

Ensure that you do not have a looping symbolic link for the file.

ANS3009E The Logical Volume Snapshot Agent plugin library was not found.

Explanation

The Logical Volume Snapshot Agent (LVSA) plugin library should have been installed when the client was installed, but it cannot be found.

System action

The selected operation is not performed.

User response

Try the operation again. If the problem recurs, reinstall the IBM Storage Protect client software. If the problem persists, contact IBM technical support for further assistance.

ANS3010E The snapshot wizard operation failed.

Explanation

The snapshot wizard operation failed with a nonzero return code. Check the error log for additional information.

System action

The selected operation is not performed.

User response

Review the error log for any error messages, and then retry the operation after correcting the cause for failure.

ANS3011E Previous changes have not been commited. The machine must be rebooted before this operation can be performed

Explanation

A previous operation required the machine to be rebooted for the changes to take effect, but the machine has not been rebooted. The machine must be rebooted before this selected operation can be performed.

System action

The selected operation is not performed.

User response

Reboot the machine and then retry the operation.

ANS3012E The Logical Volume Snapshot Agent is not installed. Use the Setup Wizard to configure either Online Image or Open File support and choose the Logical Volume Snapshot Agent as the snapshot provider.

Explanation

The selected operation requires the Logical Volume Snapshot Agent, but it is not installed. Use the Setup Wizard to install the LVSA.

System action

The selected operation is not performed.

User response

Retry the operation after installing the Logical Volume Snapshot Agent.

ANS3013E The specified snapshot provider is not supported on this version of the operating system.

Explanation

The specified snapshot provider is not supported on the version of the operating system you are currently running. If another snapshot provider is available, select it and retry the operation.

System action

The selected operation is not performed.

User response

If another snapshot provider is available, select it and retry the operation.

ANS3014E Expose snapshot failed for backup document '*xml-backup-doc-file*'.

Expose snapshot failed.

System action

Processing stops

User response

See the dsmerror.log file for further details.

ANS3015I communication-type communications not available on port port-number due to port being in use. Select the unique port in the options file.

Explanation

The specified communications not available on the port number being in use.

System action

The acceptor service stopped. Define the unique port number. Restart the Acceptor service.

User response

Define the unique port numbers for every service.

ANS3016W Journaled file system *filespace* is no longer available to the journal service. Changes to this file system are not journaled until the file system is brought online. Check the the system to determine why the file system is not available.

Explanation

The journal service periodically checks that the file system is still available. The frequency of the check is determined by the DeferRetryInterval setting in the tsmjbbd.ini file. This message is displayed when the journal service loses the connection to the disk.

System action

The journal service periodically checks if the disk comes back online. The frequency of the check is determined by the DeferRetryInterval setting in the tsmjbbd.ini file.

User response

Check the system to determine why the file system is unavailable. Next actions depend why the disk is unavailable. For example, if the disk was quickly removed and then reinserted, no further action might be necessary. If the disk was replaced or reformatted, you might need to restore the disk before resuming backup operations.

```
ANS3017W Attempting to restart the file 
system monitor for filesystem.
```

Explanation

The journal service tries to restart the file system monitor for a file system that unexpectedly became unavailable.

System action

The journal service tries to restart the file system monitor for a file system that unexpectedly became unavailable.

User response

Check the system to determine why the file system is unavailable. Next actions depend why the disk is unavailable. For example, if the disk was quickly removed and then reinserted, no further action might be necessary. If the disk was replaced or reformatted, you might need to restore the disk before resuming backup operations.

```
ANS3018I Journaled file system filespace is online.
```

Explanation

The journal service periodically checks that the file system is still unavailable. The frequency of the check is determined by the DeferRetryInterval setting in the tsmjbbd.ini file. This message is displayed when the journal service get the connection to the disk again.

System action

None.

User response

Check the system to determine why the file system was unavailable. Next actions depend why the disk was unavailable. For example, if the disk was quickly removed and then reinserted, no further action might be necessary. If the disk was replaced or reformatted, you might need to restore the disk before resuming backup operations.

ANS3019W

Multiple Snapshots found with same GUID. GUID:*guid*.

Explanation

During a VSS Query operation, multiple snapshots with the same GUID were found. Its likely one is a orpahan

System action

Operation continues

User response

Use a tool such as VssAdmin to inspect the snapshots on your server. Remove any that are invalid.

ANS3100E Unable to get the iSCSI initiator name. The Windows error is (*error*)

Explanation

The iSCSI initiator name is not configured on the system.

System action

The operation stops.

User response

See the appropriate Microsoft Documentation about how to configure the iSCSI initiator name.

ANS3101EThe mount operation for virtual
machine 'vmname' failed with rc
= return-code. For more details,
check the Recovery Agent logs.

Explanation

An error occurred during the mount operation. See the output from the previous operation to identify the cause of the error.

System action

Processing stops.

User response

Review the recovery agent logs for information about how to resolve this issue.

ANS3102I 'VMNAME' mounted successfully and is ready

Explanation

The mount operation for the specified virtual machine completed successfully. As a result, the virtual machine is ready for a file restore operation.

System action

None.

User response

None

ANS3103E	Unable to load the dynamic link
	library (iscsidsc.dll). The Windows error is (<i>error</i>)

Explanation

The iSCSI dynamic link library (iscsidsc.dll) cannot be found on the system.

System action

The operation stops.

User response

See the appropriate Microsoft Documentation about how to install the dynamic link library (iscsidsc.dll).

ANS3104E A target was not found on the iSCSI portal The missing target is '*target*'

Explanation

The iSCSI portal is unable to discover all of the targets that were created by the IBM Storage Protect Recovery Agent command-line interface.

System action

The operation stops.

User response

See the appropriate Microsoft Documentation about how to correct this iSCSI portal issue. Search http://technet.microsoft.com/en-US/ windowsserver for iSCSI troubleshooting information.

ANS3105E Unable to connect all targets on the iSCSI Portal The target that is not connected is 'target'. Windows error is (error)

The iSCSI portal is unable to connect all discovered targets that were created by the IBM Storage Protect Recovery Agent command-line interface.

System action

The operation stops.

User response

See the appropriate Microsoft Documentation about how to correct this iSCSI portal issue. Search http://technet.microsoft.com/en-US/ windowsserver for iSCSI troubleshooting information.

ANS3106E Windows Configuration Manager is unable to scan for new hardware. Windows error is (*error*)

Explanation

The new iSCSI disk connection cannot be detected by the Windows Configuration Manager.

System action

The operation stops.

User response

See the appropriate Microsoft Documentation about how to correct this hardware scan issue.

ANS3107E The attempt to retrieve information for disk '*disk*' failed with Windows error (*error*).

Explanation

A Windows API call failed to retrieve the disk information.

System action

The operation stops.

User response

See the appropriate Microsoft Documentation for information about how to resolve this Windows API call issue.

ANS3108W The disk with label='*label*' is not mounted because it was excluded during the backup (Reason: '*reason*').

Explanation

The disk cannot be mounted because it was excluded during backup. It is not possible to recover files from any of the file systems or volumes that use this disk. Possible reasons for the disk exclusion are: - The disk was explicitly excluded by using the 'exclude.vmdisk' option. - The disk is an independent disk, which cannot be backed up. The virtual machine (VM) was backed up by using the 'vmprocessvmwithindependent yes' option, which backs up normal disks while excluding independent disks. - The disk contains one or more raw device mapping volumes that are provisioned in physical compatibility mode (pRDM), which cannot be backed up. The virtual machine was backed up by using the 'vmprocessvmwithprdm yes' option, which backs up normal disks while excluding pRDM disks.

System action

The operation continues.

User response

- If the data is on a normal disk, then ensure that the disk is included in the backup. - If the data is on an independent or pRDM disk, recreate the disk on the restore machine. The data on the disk cannot be restored because it was not backed up. - If a volume was striped across both normal and independent disks, use a full virtual machine restore rather than a file-level restore. Note that the data on the striped volume will not be intact if all or part of the volume was striped across independent disks, which are not part of the VMware snapshot. - If files from the affected file systems or volumes must be recovered, ensure that the disk is included in the backup.

ANS3109E The mount cannot be retrieved because the following mount ID cannot be found: *mountID*

Explanation

An error occurred while retrieving the mount with the mount ID that is specified.

System action

Processing stops.

User response

No response is required.

ANS3110E Unable to communicate with Windows device '*device*'. The Windows error is (*error*)

A Windows API call failed to open a Windows device.

System action

The operation stops.

User response

See the appropriate Microsoft Documentation for information about how to resolve this Windows API call issue.

ANS3111E Unable to mount the same dynamic disks mutliple times. The disk '*disk*' signature is the same as the disk signature of another disk that is online.

Explanation

It is not possible to attach a second disk to the system with the same disk signature.

System action

The operation stops.

User response

The other disk with the identical disk signature must be dismounted before you can attempt the operation again.

ANS3112E	Windows Virtual Disk Service is
	not able to detect all new devices.

Explanation

The Virtual Disk Service VDS is unable to access all iSCSI targets. Some targets are missing or not working.

System action

The operation will be rolled back and stopped.

User response

Determine why the data mover cannot access some iSCSI targets. Determine that the IBM Storage Protect server is working correctly. Determine that the iSCSI service is running. Search the Windows event log for problems with the missing devices.

ANS3113E The virtual machine '*name*' has at least one mirror or RAID5 volume. Mirror and RAID5 support is disabled!

Explanation

During the mount operation it was detected that the virtual machine has a mirror or RAID5 volumes. The support for such volumes were diabled by the Administrator.

System action

The operation stops.

User response

Contact the Administrator for more information.

ANS3114E The attempt to retrieve information for volume '*volume*' failed with Windows error (*error*).

Explanation

A Windows API call failed to retrieve the volume information.

System action

The operation stops.

User response

See the appropriate Microsoft Documentation for information about how to resolve this Windows API call issue.

ANS3115E The attempt to bring disk '*disk*' online failed with Windows error (*error*).

Explanation

A Windows API call failed to bring the disk online.

System action

The operation stops.

User response

See the appropriate Microsoft Documentation for information about how to resolve this Windows API call issue.

```
ANS3116E The attempt to create directory
'dir' failed with Windows error
(error).
```

Explanation

A Windows API call failed to create the directory.

The operation stops.

User response

See the appropriate Microsoft Documentation for information about how to resolve this Windows API call issue.

ANS3117E The mount volume attempt at directory '*dir*' failed with Windows error (*error*).

Explanation

A Windows API call failed to mount the specified volume.

System action

The operation stops.

User response

See the appropriate Microsoft Documentation for information about how to resolve this Windows API call issue.

ANS3118E	Unable to determine the operating
	system type of the VM to be
	restored.

Explanation

The operating system type of the VM to be restored cannot be determined. This issue can occur when the restore parameter -VMOSType is not specified or it specifies an incorrect operating system type.

System action

The operation stops.

User response

Use the -VMOSType parameter to specify the correct operating system type of the VM to be restored.

ANS3119W Operating system type "name1" is detected but operating system type "OSname" is specified.

Explanation

The operating system type of the detected VM does not match the type specified with the restore parameter -VMOSType. Inconsistent operating system types might negatively impact the mount operation.

The operation will continue using "OSname" as the operating system type.

System action

The operation continues.

User response

If the mount operation fails, try the operation again and use automatic detection or specify the correct operating system.

ANS3121I The TCP/IP V4 is not available for interprocess communication, V6 will be used.

Explanation

The commethod option is V6Tcpip but for interprocess communication IBM Storage Protect uses both methods. Initialization of the TCP/IP V4 failed so the TCP/IP V6 communication method will be used.

System action

Process continues

User response

None

```
ANS3122E The Microsoft iSCSI Initiator
Service encountered an error. The
Windows error is (error).
```

Explanation

The Microsoft iSCSI Initiator Service encountered an error during an iSCSI operation. This error caused the operation to stop.

System action

The operation stops.

User response

See the Microsoft iSCSI Initiator Service error message to determine the cause of the error. If necessary, see the appropriate Microsoft Documentation for information about how to resolve this iSCSI Initiator error.

ANS3123E	Unable to read or write the local
	VM file restore data.
	filename
	File cannot be accessed or is
	damaged.

For VM file restore operations, data must be stored on the local data mover in a directory that the user running the restore can access. The data file might also be damaged.

System action

Processing stops.

User response

To store the VM file restore data, the data mover application requires read and write access to the C:\Documents and Settings\AllUsers\Application Data\Tivoli\TSM\ or C:\ProgramData\Tivoli\TSM folder. Set the access rights to this directory so that your user has the correct rights.

If the file was damaged it can be helpful to replace the current version with the .bak file.

ANS3124E	The user session cannot be
	retrieved because the context ID
	cannot be found

Explanation

An error occurred while retrieving the current user session. The error might be caused by a session that timed out.

System action

Processing stops.

User response

If the session timed out, log in again.

ANS3125E	The local data for file restore
	mount with the ID: <i>id</i> and virtual
	machine name ' <i>nɑme</i> ' cannot be
	found!

Explanation

The local data set for the specified mount ID or virtual machine name cannot be found.

System action

The operation stops.

User response

Use the query "dsmc q vm <name> -vmrestoretype=mount" command to get the correct mount ID and virtual machine name for the cleanup.

ANS3126E The node name of the mount proxy

partner could not be found.

Explanation

An error occurred while querying the IBM Storage Protect server for the mount proxy partner. The node could not be found. Communication with the mount proxy partner is required to perform the restore operation.

System action

Processing stops.

User response

Check the mount proxy partner node configuration and ensure that the node is correctly configured and running.

```
ANS3127E The IP address or port of the
mount proxy partner could not be
found.
```

Explanation

An error occurred while querying the IBM Storage Protect server for the mount proxy partner. The IP address or port of that partner could not be found. The address and port are required to process file restores.

System action

Processing stops.

User response

Check the node configuration and ensure that the mount proxy partner is correctly configured and running. Verify that the client acceptor daemon on the mount proxy partner is running and able to connect to the IBM Storage Protect server.

```
ANS3128E The node name of the Windows
mount proxy does not comply
with IBM Storage Protect naming
conventions.
```

Explanation

An error occurred while querying the IBM Storage Protect server for Linux mount proxy partner. The name of the Windows mount proxy does not comply the naming convention. A correct name is required for processing of Linux VMs.

Processing stops.

User response

Check the node configuration and ensure that the mount proxy name is correct. Use the web based configuration wizard to set up the configuration.

ANS3129I The mount cleanup of VM 'VMNAME' completed.

Explanation

The mount cleanup operation for the specified virtual machine completed.

System action

None.

User response

None

ANS3130E The mount cleanup operation for virtual machine 'vmname' failed with rc = return-code

Explanation

An error occurred during the mount cleanup operation. See the output from the previous operations to identify the cause of the error.

System action

Processing stops.

User response

Check the dsmerror.log file for information about how to resolve this issue.

ANS3131E The operation to disconnect the iSCSI targets from the Windows data mover failed.

Explanation

An error occurred during the mount cleanup operation while disconnecting the iSCSI targets. See the output from the previous operations to identify the cause of the error.

System action

Processing stops.

User response

Open the Windows iSCSI Initiator Tool and disconnect the targets and remove the target portal. Try the operation again. The tool can be found in "Administrative Tools" -> "iSCSI Initiator"

ANS3132E The Windows iSCSI Service is unable to get a list of all currently running sessions. The Windows error is (*error*)

Explanation

The iSCSI Service could not get a list of all connected targets and the corresponding sessions.

System action

The operation stops.

User response

See the Microsoft documentation for information to correct this iSCSI issue. Try the operation again. Search http://technet.microsoft.com/en-US/ windowsserver for iSCSI troubleshooting information.

ANS3133E The target '*target*' could not be disconnected by the iSCSI portal. The Windows error is (*error*)

Explanation

The iSCSI portal is unable to disconnect all the connected targets that were created by the recovery agent command-line interface.

System action

The operation stops.

User response

See the Microsoft documentation for information to correct this iSCSI portal issue. Try the operation again. Search http://technet.microsoft.com/en-US/ windowsserver for iSCSI troubleshooting information.

ANS3134E The Windows iSCSI Service is unable to get list of all currently available portals. The Windows error is (*error*)

Explanation

The iSCSI Service has a problem getting a list of all available portals.

The operation stops.

User response

See the Microsoft documentation for information to correct this iSCSI portal issue. Try the operation again. Search http://technet.microsoft.com/en-US/ windowsserver for iSCSI troubleshooting information.

ANS3135E The removal of iSCSI Portal 'target' failed with a Windows error of (error)

Explanation

The iSCSI Service cannot remove the iSCSI Portal.

System action

The operation stops.

User response

See the Microsoft documentation for information to correct this iSCSI portal issue. Try the operation again. Search http://technet.microsoft.com/en-US/ windowsserver for iSCSI troubleshooting information.

ANS3136E The mount ID was not specified in the cleanup operation.

Explanation

The -MOUNTID parameter must be specified to perform a 'mountcleanup' operation.

System action

The operation stops.

User response

Use the query "dsmc q vm <name> -vmrestoretype=mount" command to get the correct mount ID for the cleanup

ANS3137W 'VMNAME' mount completed with errors.

Explanation

The mount operation for the specified virtual machine completed with errors. Only a subset of the virtual machine's disks are ready for a file restore operation.

System action

The VM disks that failed were reported in previous messages.

User response

Review the previous error messages for the cause of each failure.

ANS3138E The unmount of the volumes failed during the cleanup operation of mount ID mountid

Explanation

An error occurred during the mount cleanup operation while unmounting the volumes.

System action

Processing stops.

User response

See the output from the previous operations to identify the cause of the error.

ANS3139E	The attempt to unmount the disk
	failed with Windows error (error).

Explanation

The Windows API call failed to unmount the disks.

System action

The operation stops.

User response

See the Microsoft documentation for information to correct this issue; search the documentation for this Windows error.

```
ANS3140E The connection to the following 
iSCSI targets failed: 'target_list'.
```

Explanation

The iscsiadm command-line interface was not able to connect to the specified iSCSI targets, from the Linux mount proxy machine.

System action

The operation stops.

If the target is already connected on the Linux mount proxy machine, log out from the target, for example: iscsiadm -m node -T targetname --logout Also, verify that the iSCSI server address is correctly specified.

ANS3141W Mounting the following devices failed: '*device_list*'.

Explanation

It was not possible to mount the specified devices on the Linux mount proxy machine.

System action

The operation continues to mount the other devices.

User response

Perform a cleanup, or try to manually unmount the devices on the Linux mount proxy machine.

ANS3142E The Windows Virtual Disk Service encountered an error. The Windows error is (*error*)

Explanation

The Windows Virtual Disk Service is not working correctly.

System action

The operation stops.

User response

See the Microsoft documentation for information to correct this issue. Search http:// technet.microsoft.com/en-US/windowsserver for Virtual Disk Service troubleshooting information.

ANS3143W The ISCSI service is not running. Its state is '*state*'.

Explanation

The ISCSI Service is not running.

System action

The service maybe suspended, however operations cannot continue.

User response

Start the ISCSI service.

ANS3144W The I

The ISCSI service is not running. File restore mount and instant access operations will not work.

Explanation

The ISCSI Service is not running. This service is required on the Windows and Linux mount proxy for file restore mount operations. This service is also required for full VM instant access operations.

System action

Mount operations for file restore cannot continue. Instant access operations cannot continue.

User response

Start the ISCSI service if you want to perform a file restore operation or instant access operation.

ANS3145E A Windows API call has failed.

Explanation

A Windows API call has failed.

System action

Operations cannot continue.

User response

See the dsmerror.log for more information.

ANS3146E The cleanup operation to unmount the volume *volume* failed. The mounted file system is busy.

Explanation

An error occurred during the mount cleanup operation while unmounting the volumes on the Linux mount proxy machine.

System action

Processing stops.

User response

Ensure the file system is not in use and then try the cleanup operation again, or manually unmount the volume on the host.

ANS3147W The iSCSI Target '*iscsi_target*'was disconnected successfully, but the attempt to delete the target failed.

It was not possible to delete the object after the target was disconnected.

System action

The operation continues.

User response

Try to manually delete the object on the Linux machine. For example: iscsiadm -m node -T targetname -o delete

ANS3148W The iSCSI Target '*iscsi_target*' was already connected.

Explanation

The target was already connected on the Linux mount proxy machine. This error can occur if a cleanup was not perfomed, or if the cleanup was only partially successful.

System action

The operation continues.

User response

The Linux mount proxy machine tried to reuse the already connected targets. If the volumes are not correctly mounted, manually disconnect the targets on the Linux mount proxy machine. For example: iscsiadm -m node -T targetname --logout; iscsadm -m node -T targetname -o delete

ANS3149E The iSCSI target 'target' failed to disconnect from the Linux machine. The message from the iscsiadm command-line interface is: message_output

Explanation

The iscsiadm command-line interface was unable to disconnect the specified iSCSI target from the Linux machine.

System action

The operation stops.

User response

See if the target is already disconnected on the Linux machine, or try to manually disconnect it. For example,

iscsadm -m node -T targetname --logout Verify that the iSCSI server address is correctly specified.

ANS3150W The block device 'block_device' of type 'device_type' failed to mount. The system message is: 'system_message'

Explanation

It was not possible to mount one or more devices on the Linux machine.

System action

The operation continues to mount the other devices.

User response

Perform a cleanup, or try to manually unmount the devices on the Linux machine.

```
ANS3151E The initiator.iscsi file does not
exist or cannot be opened.
```

Explanation

The file does not exist or cannot be opened.

System action

Operations cannot continue.

User response

The ISCSI service may not be installed.

ANS3152E The initiator.iscsi file does not have a valid initiator id entry.

Explanation

No ISCSI Initiator ID exists.

System action

Operations cannot continue.

User response

The ISCSI servoce may not be installed.

ANS3153E	The mount cleanup completed
	with error for mount ID ' <i>mountid</i> '
	of virtual machine 'VMNAME';
	Error log ' <i>errlog</i> ' is available on
	'machinename'.

An error occurred during the mount cleanup operation while unmounting the volumes. The mounted file systems may be busy. See the error log to identify the cause of the error.

System action

Processing stops.

User response

Ensure the file systems are not in use and the cleanup or manually unmount the volumes on the host.

ANS3154E The ISCSI service is not installed.

Explanation

The ISCSI Service is not installed.

System action

Operations cannot continue.

User response

Install the ISCSI service for your platform.

ANS3155I The Windows data mover is '*name*' (*ip*)

Explanation

The DNS name and the IP of the Windows data mover.

System action

None.

User response

This information can be used to determine if hostname and IP of the Windows data mover are correctly resolved. The information can help if the iSCSI connection is not working as expected.

ANS3156I The iSCSI server address used is '*ip*'

Explanation

This message returns the IP address of the iSCSI server.

System action

None.

User response

This information can be used to determine if the IP address of the iSCSI server address is correctly resolved. The information might help you troubleshoot problems if the iSCSI connection is not working as expected.

ANS3157I The Linux data mover is '*name*' (*ip*)

Explanation

The DNS name and the IP address of the Linux data mover.

System action

None.

User response

This information can be used to determine if hostname and IP of the Linux data mover are correctly resolved. The information might help you troubleshoot problems if the iSCSI connection is not working as expected.

ANS3158W The attempt to create the Windows share failed with Windows error (*error*). The share is not created.

Explanation

The creation of the Windows share failed with the given user/group name.

System action

The Windows share is not created. The operation continues.

User response

One common reason for failures is that the specified user/group does not exist. Ensure that the Windows user or group name exists and is accessible on the Windows data mover. If this is a domain user or group, the Windows data mover has to be part of that domain. If this does not resolve the problem, see the appropriate Microsoft Documentation for information about this error code.

ANS3159E The attempt to remove the Windows Share failed with Windows error (*error*).

A Windows API call failed to remove the Windows Share.

System action

The operation stops.

User response

See the appropriate Microsoft Documentation for information about how to resolve this Windows API call issue.

ANS3160W The attempt to export Linux file system failed with error: NFS service is not running.

Explanation

exportfs command failed to make the directory on the Linux mount proxy available for NFS clients to mount.

System action

The operation continues without creating the NFS export.

User response

Resolve the error on the Linux mount proxy. Manually export the directory.

ANS3161E The attempt to unexport Linux file system failed with error: NFS service is not running.

Explanation

exportfs command failed to unexport the directory on the Linux mount proxy.

System action

The operation stops.

User response

Resolve the error on the Linux mount proxy. Manually unexport the directory.

ANS3162I The Mount cleanup of VM 'VMNAME' with mount id 'Id' and snapshot date 'dαte time' completed.

Explanation

The mount cleanup operation for the specified virtual machine completed.

System action

None.

User response

None

ANS3163W The Linux Operating System is not at the minimum level. Mount operations may not complete successfully.

Explanation

The Linux Operating System is not at the minimum level.

System action

Mount operations may not complete successfully.

User response

Upgrade the Linux operating system to at least the minimum level.

ANS3164W The minimum level for 'os' is 'level'. Your current level is 'actual'.

Explanation

The Linux Operating System is not at the minimum level.

System action

Mount operations may not complete successfully.

User response

Upgrade the Linux operating system to at least the minimum level.

ANS3165W A Package installed on the Linux Operating System is not at the minimum level. Mount operations may not complete successfully.

Explanation

A Package installed on the Linux Operating System is not at the minimum level.

Mount operations may not complete successfully.

User response

Upgrade the package to at least the minimum level.

ANS3166W	The minimum level for package
	'package' is 'level'.
	Your current level is ' <i>actual</i> '.

Explanation

A Package installed on the Linux Operating System is not at the minimum level.

System action

Mount operations may not complete successfully.

User response

Upgrade the package to at least the minimum level.

ANS3167E IBM Storage Protect Recovery Agent service is not installed.

Explanation

IBM Storage Protect Recovery Agent service is not installed.

System action

Operations cannot continue.

User response

Ensure that IBM Storage Protect Recovery Agent is correctly installed and configured.

ANS3168E IBM Storage Protect Recovery Agent service is not running.

Explanation

IBM Storage Protect Recovery Agent service is not running.

System action

Operations cannot continue.

User response

Start IBM Storage Protect Recovery Agent service. The Recovery Agent can be started using "net start RecoveryAgent" or by referencing IBM Storage Protect Recovery Agent in services.msc.

ANS3169E

The mount proxy's operating system must be Windows Server 2012 or newer operating system.

Explanation

The Windows operating system is not at the minimum level.

System action

Processing stops.

User response

Upgrade the Windows mount proxy to a supported operating system.

ANS3170W The attempt to export Linux file system failed with error: exportfs command failed.

Explanation

exportfs command failed to make the directory on the Linux mount proxy available for NFS clients to mount.

System action

The operation continues without creating the NFS export.

User response

Resolve the error on the Linux mount proxy. Manually export the directory.

ANS3171E The attempt to unexport Linux file system failed with error: exportfs command failed.

Explanation

exportfs command failed to unexport the directory on the Linux mount proxy.

System action

The operation stops.

User response

Resolve the error on the Linux mount proxy. Manually unexport the directory.

ANS3172T Restoring virtual machine 'source' to new VM with name 'destination'.

The specified virtual machine will be restored as a new vm with a new name.

System action

None

User response

None.

ANS3173E The Linux devices failed to mount correctly.

Explanation

The Linux devices failed to mount correctly.

System action

Mount operations did not not complete successfully.

User response

Verify that the Linux mount proxy server can communicate with the IBM Storage Protect server.

ANS3174E The virtual machine mount failed.

Explanation

An error occurred during the mount operation.

System action

Processing stops.

User response

Check the command-line output for the messages that specify what problems were encountered during the operation.

ANS3175E The VM mount cleanup failed.

Explanation

An error occurred during the mount cleanup operation.

System action

Processing stops.

User response

Check the command-line output for the messages that specify what problems were encountered during the operation.

ANS3176W U

Unable to locate the Windows user or group named '*name*'. The share is not created.

Explanation

IBM Storage Protect was unable to map the specified user or group name to a Windows security identifier.

System action

The Windows share is not created. The operation continues.

User response

One common reason for this message is that the specified user or group does not exist. Ensure that the Windows user or group name exists and is accessible on the Windows data mover. If this is a domain user or group, the Windows data mover has to be part of that domain.

This message can also indicate that the Windows data mover is not able to access the active directory domain server. Ensure that network problems are not preventing the Windows data mover from communicating with the active directory domain server.

ANS3177E No iSCSI target was connected. Check your iSCSI options for backup-archive client.

Explanation

No iSCSI target was found or connected on the Linux mount proxy machine.

System action

The operation is rolled back.

User response

Check that iSCSI is setup correctly on your Windows as well as your Linux mount proxy. One common reason for a failure is that the VMISCSIServeraddress option is not specified or is set incorrectly in the options file of the Windows data mover.

ANS3178E Volume '*volume*' of type '*file_system_type*' has not been unmounted. System message: '*system_message*'

An error occurred during the mount cleanup operation while unmounting the volumes on the Linux mount proxy machine.

System action

Processing stops.

User response

Ensure the file system is not in use and then try the cleanup operation again, or manually unmount the volume on the Linux mount proxy.

ANS3179W Another folder share with the same name '*name*' already exists.

Explanation

IBM Storage Protect was unable to create a folder share with the specified name because a share with that name already exists.

System action

The folder share is not created. The operation continues and the VM disks are mounted for file restore on the mount proxy.

User response

Use operating system commands to create the share of the folder with a unique name and delete it before running the dismount operation.

ANS3180W The parameter '*name*' contains characters that are not allowed and have been removed. Resulting value is '*new*'

Explanation

Some characters cannot be used on multi platform environments. To solve compatibly problems only a limited set of characters are allowed on this specific parameter.

Parameter "-MOUNTPoint" is restricted at [a-z][A-Z] [0-9][:][/][\][_]

Parameter "-MOUNTTag" is restricted at [a-z][A-Z] [0-9][_]

Parameter "-EXPORTParameter" is restricted on Windows at [a-z][A-Z][0-9][][-][_][\][@]

Parameter "-EXPORTParameter" is restricted on Linux at [a-z][A-Z][0-9][.][:]

System action

The operation continues with modified parameter.

User response

None

ANS3181E	The registry key HKEY_LOCAL_MACHINE\SYSTEM\ CurrentControlSet\Services\part mgr\Parameters\CrPolicy is set to an other value than 3.
	an other value than 5.

Explanation

If the registry key

HKEY_LOCAL_MACHINE\SYSTEM\CurrentControlSet\S ervices\partmgr\Parameters\CrPolicy is set to an other value than 3 it can be that the machine hangs during a mount operation. Change the value to 3 and reboot the machine.

System action

The operation stops.

User response

The registry key

HKEY_LOCAL_MACHINE\SYSTEM\CurrentControlSet\S ervices\partmgr\Parameters\CrPolicy is not documented by Microsoft. Sometimes this key is set to a value other than 3 what can lead to problems with the mount operation. Set the value to 3 and reboot the machine.

ANS3182E The mount cleanup operation timed out waiting *minutes* minutes for response from Linux Mount Proxy.

Explanation

The Windows Mount Proxy didn't receive any response from Linux Mount Proxy within the given timeout. The Linux Mount Proxy is possible in hanging state.

System action

Processing stops.

User response

Check the status of Linux Mount Proxy machine and mount proxy trace file for more details. In the case of a complete system hang on umount, a reboot followed by manual mount cleanup of the Linux mount proxy machine may be required. ANS3183E Failed to revert volume mounted at .

Explanation

The volume revert operation failed. Try to mount the volume manually. Find it's snapshot and attempt the revert operation.

System action

The restore stops.

User response

Check IBM Storage Protect error log, Windows Event logs for more information.

ANS3184W

A duplicate device UUID has been found during the LVM activation phase of mount operation. The 'vgimportclone' system command was not able to generate a new UUID for the LVM device 'LVMdeviceName' resulting in a duplicated UUID with the device 'LVMdeviceName2' of the mount proxy machine. The device 'LVMdeviceName3' has been excluded from the list of volumes to be mounted on the mount proxy. On some Linux distributions this device could still be present after the iSCSI disconnect phase and a manual cleanup could be required e.g. by using the 'dmsetup remove device_name' command.

Explanation

The '**vgimportclone**' command was not able to generate a new UUID for this LVM device, resulting in a duplicated UUID.

System action

The device of the target VM is skipped and not mounted. The operation continues.

User response

This problem has been observed on some Linux distributions where the '**vgimportclone**' command was not able to generate a new UUID. In such case the '**iscsiadm -m node -T ... --logout**' command may not able to remove such devices and a manual cleanup could be required e.g. by using the '**dmsetup** **remove device_name**' command. Note that such situation could be also a signal that the target VM was cloned from same template as the mount proxy. To resolve the duplicated devices introduced due to a VM machine clone, check the block devices of the target VM by using the '**blkid**' command and make sure that no duplicate UUIDs are present with the mount proxy machines. If a duplicate device belongs to the target VM and it is used, you need to assign it a new UUID or remove such device.

ANS3185W A duplicate device UUID is found on the mount proxy after the targets were connected. The device 'new_device_name' with the UUID 'new_device_uuid' of type 'new_device_type' is excluded from the list of volumes to be mounted on the mount proxy.

Explanation

The Linux operating system cannot to mount devices of this type when the UUID already exists on the system. This situation occurs because the target virtual machine was cloned from the same template as the mount proxy.

System action

The device for the target virtual machine is not mounted. The operation continues.

User response

To resolve the duplicated devices that were introduced because of a virtual machine clone, check the block devices for the target virtual machine by using the '**blkid**' command and make sure that no duplicate UUIDs are present for the mount proxy machines. If a duplicate device belongs to the target virtual machine and the device is in use, assign the device a new UUID or remove the device.

```
ANS3186W Opening and creating the block devices failed.
```

Explanation

It was not possible to get the list of block devices on the Linux mount proxy

System action

The file restore operation stopped.

Check that the 'blkid' command is working correctly on the Linux mount proxy machine.

ANS3187W Opening and creating the block devices failed.

Explanation

It was not possible to open the disk and create the block devices on the Linux mount proxy machine.

System action

The file restore operation stopped.

User response

Check that on the Linux mount proxy machine, the number of loop devices available are at least equal to the number of virtual machine disks to mount. The advanced VMware transport mode is not supported on the Linux mount proxy for file restore operations from local backups. Use the vmvstortransport ndb option in the server stanza of the mount proxy options file. If you want to use NBDSSL, remove the /opt/tivoli/tsm/ client/ba/bin/lib64/libdiskLibPlugin.so library and use the vmvstortransport ndbssl option.

ANS3188W A duplicate UUID exists for LVM device '*new_device_name*'. The device cannot be mounted. As a result, files from this device will not be restored.

Explanation

The operating system cannot mount the device if its Universally Unique ID (UUID) already exists on the system. This situation usually occurs because the target virtual machine was cloned from the same template as the mount proxy.

System action

The device for the target virtual machine is not mounted. The operation continues.

User response

Use the **blkid** command to scan the block devices on the target virtual machine for the existence of duplicate UUIDs. If a duplicate device belongs to the target virtual machine and that device is in use, you must assign a new UUID to the duplicate device, or remove that device.

ANS3189W	Original mount points can not be
	found for guest system.

Explanation

System action

The operation continues.

User response

Check if /etc/fstab file exists and is accessible on guest system.

ANS3401W The entity <i>name</i> is invalid
--

Explanation

A volume with this name could not be found or is not suitable for server-free operations.

System action

Processing stopped.

User response

Specify the correct name.

ANS3402W *name*: A system call *func* failed with code *rc*.

Explanation

An error occurred while obtaining information from the operating system. The volume information could not be obtained.

System action

Processing can continue if the information being obtained is not critical for the operation or if it is expected behaviour in the context of the operation being performed.

User response

Check the error log for any other messages that might indicate a reason for the failure. Try to correct any indicated problems, then try the operation again. If the problem persists, contact IBM technical support for further assistance.

ANS3403W	Volume <i>name</i> cannot be opened
	for reading. System error code is
	err.

The named volume could not be opened. Examples of why this can occur include, but are not limited to: the device is not a valid system device, the device is locked by another application, or the user does not have correct or permissions. The operating system error code shown in the message indicates the specific reason for the failure.

System action

Processing stops.

User response

Use your operating system's tools to obtain the description of the error code. Also check the error log for any other messages that might indicate a reason for the failure. Try to correct any indicated problems, then try the operation again. If the problem persists, contact IBM technical support for further assistance.

```
ANS3404W
```

An error occured reading volume *name*.

Explanation

The named volume could not be read. Examples of why this can occur include, but are not limited to: the data being read is outside the valid range of the volume, or the device is locked by another application. The operating system error code shown in the message indicates the specific reason for the failure.

System action

If server-free data movement is used, processing continues using non-server-free data movement. Otherwise processing stops.

User response

Use your operating system's tools to obtain the description of the error code. Also check the error log for any other messages that might indicate a reason for the failure. Try to correct any indicated problems, then try the operation again. If the problem persists, contact IBM technical support for further assistance.

ANS3405W File system *fs* on volume *name* is unknown.

Explanation

The file system on the volume is not supported for the operation being performed.

System action

If server-free data movement is used, processing continues using non-server-free data movement. Otherwise processing stops.

User response

Check the error log for any other messages that might indicate a reason for the failure. Try to correct any indicated problems, then try the operation again. If the problem persists, contact IBM technical support for further assistance.

ANS3406I Not enough space is available to update the last backup status for virtual machine '*vm*'.

Explanation

The virtual machine is backed up successfully, but there is insufficient space available to write the last backup status in the 'Notes' field for the virtual machine.

System action

The backup operation completed.

User response

Free some space in the 'Notes' field for the virtual machine if the the last backup status is needed.

ANS3407W *name* is not local.

Explanation

The drive or filesystem is not local and is not suitable for image backup.

System action

Processing stopped.

User response

Specify a volume that is local.

ANS3408E System call 'umount' failed for volume '*volume*' with errno='*error*'. Please take suitable action based on errno and retry the operation.

Explanation

Umount failed for the specified volume with the indicated errno. Please take suitable action based on errno and retry the operation.

Processing stopped.

User response

Check errno for umount failure and take corrective action before retrying the operation.

ANS3409W An error occurred writing to volume *name*.

Explanation

IBM Storage Protect could not write to the named volume. Examples of why this can occur include, but are not limited to: the data being written is outside the valid range of the volume, or the device is locked by another application. The operating system error code shown in the message indicates the specific reason for the failure.

System action

Processing stops.

User response

Use your operating system's tools to obtain the description of the error code. Also check the error log for any other messages that might indicate a reason for the failure. Try to correct any indicated problems, then try the operation again. If the problem persists, contact IBM technical support for further assistance.

ANS3410E The operating system refused a request for memory allocation.

Explanation

The process requires access to memory in order to store information as processing proceeds. In this case, more memory was requested than the operating system would allocate. Possible reasons include:

The system is low on memory.

The process in which the program runs has exceeded the maximum memory that it is allowed to allocate.

Some other error condition occurred that caused the program to think it is out of memory.

System action

The process cannot complete the requested operation.

User response

Close all unneeded applications and try the operation again. If the operation still fails, try dividing the task into serveral smaller units. For example, if a file specification contains several high level directories, run the IBM Storage Protect task serially for each directory. If the task is an incremental backup, use the option "-memoryefficientbackup=yes".

For UNIX systems that support resource limits, check to see b if the memory resource limit is too low by entering the following command: ulimit -a

Based on the resulting data, you can ask the UNIX system root user to increase resource limits so that it will override the current default. The UNIX system root user has the authority to increase resource limits.

ANS3411E Invalid arguments were passed to function *name*.

Explanation

The named function did not receive correct arguments to proceed. Please check error log for additional errors following this one for further explanation.

System action

Processing stops.

User response

Retry the operation. If problem persists contant your IBM Storage Protect administrator.

```
ANS3412I DiskMapper does not support 
name for entity name.
```

Explanation

The requested function is not implemented in DiskMapper at this time. Please report this error to your IBM Storage Protect administrator.

System action

Processing stops.

User response

Contact your IBM Storage Protect administrator.

ANS3413I	DiskMapper object ' <i>name</i> ' type
	' <i>name</i> ' is not valid.

The named object is not valid on the originating client system.

System action

Processing stops.

User response

Retry the operation. If the problem persists, review the client error log for other messages that might be related to this problem. Contact your IBM Storage Protect administrator for additional help.

ANS3414I Disk '*name*' is not part of any container defined on the system.

Explanation

None.

System action

None. This is informational message.

User response

None.

ANS3415W At least one of the disk containing data for '*name*' has bad blocks.

Explanation

One or more physical disks containing data blocks of the above object has bad blocks and the requested operation can not continue.

System action

The system may find a work-around to complete the requested operation, pleasecheck console log and error log for additional information on corrective actions taken or suggested user action.

User response

Depending on the operation the process may suggest an alternate way to complete the operation. Check your error log, sched log, or console log for additional information.

ANS3416E The volume '*name*' is currently in use by other process.

Explanation

The operation requires exclusive access to the volume. The most likely cause of this failure is that other process on the system has the volume opened.

System action

Processing stopped.

User response

Check applications running on your system to ensure that volume is not opened by any if the process and then retry the operation.

```
ANS3417W name: A system call func failed with code rc - strerror
```

Explanation

An error occurred while obtaining information from the operating system. The volume information could not be obtained.

System action

Processing can continue if the information being obtained is not critical for the operation or if it is expected behaviour in the context of the operation being performed.

User response

Check the error log for any other messages that might indicate a reason for the failure. Try to correct any indicated problems, then try the operation again. If the problem persists, contact IBM technical support for further assistance.

ANS3418W Memory allocation request for image backup operation was refused by the operating system.

Explanation

IBM Storage Protect requires access to memory in order to store information about used blocks of a file system. In this case, more memory was requested than the operating system would allocate.

System action

If imagegapsize is too small for a dedicated filesystem and the client faces out-of-memory condition then the client automatically switches to full volume backup. Operation continues with imagegapsize = 0.

Some recommendations to avoid the out-of-memory condition:

check to see if the memory resource limit is too low by entering the following command: ulimit -a Then you can ask the UNIX system root user to increase memory limit.

increase the value of the imagegapsize option. The bigger imagegapsize is used, the less memory is needed for image backup, but more unused data is sent to server. And vice versa: the smaller imagegapsize is used, the more memory is needed for backup, but less unused data is sent to server. The outcome also depends much on how data is spread on the volume.

ANS3419W Failed to mount the VSS snapshot for integrity check on virtual machine '*vmname*'. Integrity check is skipped and the Microsoft Exchange Server transaction logs are not truncated.

Explanation

The virtual machine snapshot must be mounted to verify the integrity of the Microsoft Exchange Server database files. The snapshot for the specified virtual machine was unable to be mounted. As a result, the operation did not verify the integrity of the Microsoft Exchange Server database files.

System action

The backup operation continues without an integrity check and the Microsoft Exchange Server transaction logs are not truncated.

User response

To prevent this error, configure a connection from the guest virtual machine to the ESXi host. Then, try the operation again.

```
ANS4000E Error processing 'filespace-name':
file space does not exist.
```

Explanation

The specified file space (domain) is incorrect or does not exist on the workstation. If the message results from the BACKUP IMAGE command with the -MODE=INCREMENTAL option, it means that you have entered the name of a raw logical volume. The MODE=INCREMENTAL option is not valid for raw logical volumes.

System action

Processing stops.

User response

Try the operation again, specifying an existing domain (drive letter or file system name). If the message resulted from improper use of the MODE=INCREMENTAL option, try the command again, omitting that option.

ANS4001E	The file space for domain
	' <i>filespace-name</i> ' could not be
	found on the IBM Storage Protect
	server.

Explanation

The specified file space was expected to be found on the server, but it no longer exists. It is possible that a command was issued to delete the file space from the server while the current operation was in progress.

System action

IBM Storage Protect processing stops.

User response

Try the operation again. If the problem recurs, check the error log for any other messages that might indicate a reason for the failure. Try to correct any indicated problems, then try the operation again. If the problem persists, contact IBM technical support for further assistance.

ANS4002E Error processing 'filespace-name': volume label does not exist

Explanation

The selected drive does not have a label.

System action

IBM Storage Protect is unable to do the requested operation without a drive or label entered.

User response

If the drive is a floppy drive, place a disk with a volume label in it and retry the operation. If the disk is a hard drive, ensure the drive has a volume label, and retry the operation.

ANS4003E	Error processing ' <i>filespace-</i> nαme': duplicate volume label
	encountered

The selected drive has a duplicate volume label. Because IBM Storage Protect uses the volume label to keep track of backup/archive information, it cannot back up or archive files from a drive with a duplicate volume label.

System action

IBM Storage Protect cannot select the drive.

User response

If the volume needs to be available to the system, exit IBM Storage Protect, and assign a volume label to the drive. Restart IBM Storage Protect and retry the operation.

ANS4004E Error processing 'filespace namepath-namefile-name': destination file or directory is write locked

Explanation

The file or directory being restored or retrieved from the server cannot be written to because the destination is write locked. Another operation might have the file open and will not allow it to be updated.

System action

File skipped.

User response

Either determine which operation has the file write locked, or restore the file to another name or location.

ANS4005E Error processing 'filespace namepath-namefile-name': file not found

Explanation

The file being processed for backup, archive or migrate no longer exists on the client. Another process deletes the file before it can be backed up, archived or migrated by IBM Storage Protect.

System action

File skipped.

User response

None.

ANS4006E

Error processing 'filespace namepath-namefile-name': directory path not found

Explanation

The operating system returned a "path not found" status when IBM Storage Protect attempted to access the directory. You either have specified a directory that does not exist, as shown in the message (*path-name*), or the directory being processed no longer exists on the client because another process deleted it before it could be backed up or archived by IBM Storage Protect.

System action

The directory is skipped, processing continues

User response

Recheck all spelling and punctuation, particularly the placement of directory delimiters (for example, "\"). Correct the syntax if it is incorrect, then retry the operation. Ensure that the path is specified correctly and that the directory actually exists. Retry the command with the corrected path and directory name. If you cannot correct the directory name, use the Exclude option to exclude the directory from the operation.

ANS4007E Error processing '*filespace namepath-namefile-name*': access to the object is denied

Explanation

Access to the specified file or directory is denied. You tried to read from or write to a file and you do not have access permission for either the file or the directory.

System action

Processing stopped.

User response

Ensure that you specified the correct file or directory name, correct the permissions, or specify a new location. If HSMOPTIMIZEDRECALLONLY is set on the file system owner node, recall this file via optimized recall prior to the next backup.

ANS4008E Error processing '*filespace namepath-namefile-name*': file is temporarily unavailable

File is temporarily unavailable.

System action

File skipped.

User response

Check and see if file is locked by other process. If not, retry the command.

ANS4009E Error processing 'filespace namepath-namefile-name': disk full condition

Explanation

No more files can be restored or retrieved because the destination disk is full.

System action

The client prompts you for action:

- · Retry this object
- · Skip this object
- · Abort the action

User response

Select the appropriate action for this object. Create some free space on the destination disk before you retry the operation. Another option is to restore or retrieve the file to another disk.

ANS4010E Error processing 'filespace namepath-namefile-name': stale NFS handle

Explanation

An NFS file system becomes stale.

System action

File system skipped.

User response

Verify that the NFS file system is mounted. If the problem persists, unmount and remount the file system, then try the operation again.

ANS4011E Error processing 'filespace namepath-namefile-name': no file handles available

Explanation

All file handles for your system are currently in use. No more are available.

System action

Processing stopped.

User response

Either free some file handles by ending other processes, or modify your system setup to allow for more files to be open at the same time.

ANS4012E 'filespace namepath-namefilename' already exists. It will be skipped.

Explanation

The client tried to restore or retrieve the specified file, but the file already existed in the target restore location and the user chose not to replace the existing file.

System action

The file is skipped, a message is logged in dsmerror.log, and restore or retrieve processing continues with the next object.

User response

The file was skipped because either REPLACE NO was in effect, causing all existing files and directories to be skipped, or REPLACE PROMPT was in effect, and when prompted, the user chose to skip this file or all existing directories and files. No additional action is necessary if the decision to skip the file was deliberate. Otherwise the operation can be retried using either REPLACE ALL REPLACE PROMPT.

```
ANS4013E Error processing 'filespace
namepath-namefile-name': invalid
file handle
```

Explanation

An internal system error occurred. A file operation failed because an invalid file handle was passed.

System action

Processing stopped.

Report the problem to your system administrator, and then retry the operation.

ANS4014E Error processing 'filespace namepath-namefile-name': unknown system error (error-code) encountered. Program ending.

Explanation

An unrecognized and unexpected *error-code* occurred within the client program. This is a programming failure and the client program ends.

System action

processing stops.

User response

Try the operation again. If the problem continues, report the error to your IBM Storage Protect administrator.

ANS4015E Error processing 'filespace namepath-namefile-name': unexpected IBM Storage Protect error (error-code) encountered

Explanation

An unexpected error occurred. This might be a lowlevel system or communication error that IBM Storage Protect cannot handle or recover from.

System action

processing stops.

User response

Try the operation again. If the problem continues, look for other indications of system problems to determine where the problem exists. Most systems have error or event logs which may contain additional information. See your system administrator or IBM Storage Protect administrator for further help.

ANS4016E Error processing 'filespace namepath-namefile-name': file is being executed; write permission denied

Explanation

The current file cannot be opened to write to because it is currently being run by another operation.

System action

File skipped.

User response

Stop the operation that is running the file and retry the operation, or restore or retrieve the file to a different name or directory.

ANS4017E Error processing 'filespace namepath-namefile-name': too many symbolic links were detected while resolving name

Explanation

While trying to resolve the file name, too many symbolic links were found.

System action

File skipped.

User response

Ensure that you do not have a looping symbolic link for the file.

ANS4018E	Error processing 'filespace
	namepath-namefile-name': file
	name too long

Explanation

The file name specified is too long to be handled by IBM Storage Protect.

System action

File is skipped.

User response

See the appropriate *Using the Backup-Archive Client* book for the particular operating system, for the file names that are handled by IBM Storage Protect.

```
ANS4019E Error processing 'filespace
namepath-namefile-name': file
system is locked by system
```

Explanation

File system cannot be accessed because it is locked by the system.

System action

IBM Storage Protect cannot complete the operation.

See your system administrator.

ANS4020E The data format for object '*filespace namepathnamefile-name*' is unknown. The unknown format usually occurs when the file was backed up or archived by a later version of IBM Storage Protect.

Explanation

When a file is backed up or archived, IBM Storage Protect includes some additional information about the file. This message is issued if IBM Storage Protect cannot recognize the information during a restore or retrieve operation. The most likely cause is that the file was backed up or archived with a newer version of IBM Storage Protect. If the file was backed up from a casepreserving but not case-sensitive file system, the file name might be displayed with incorrect casing. The incorrect casing does not otherwise affect processing since the file is skipped.

System action

The file is not restored or retrieved. Processing continues with the next file.

User response

Try the restore or retrieve operation again with a current version of the IBM Storage Protect client software. If the problem persists, contact IBM technical support for further assistance.

ANS4021E Error processing 'filespace namepath-namefile-name': file system not ready

Explanation

The file system/drive was not ready for access.

System action

Processing stopped.

User response

Ensure that the drive is available to IBM Storage Protect, and then retry the operation.

ANS4022E Error processing 'filespace namepath-namefile-name': file system is invalid.

Explanation

The drive was not available for access.

System action

processing stops.

User response

Ensure that the drive is operational, and then try the operation again. If this is unsuccessful, check the error log.

ANS4023E Error processing 'filespace namepath-namefile-name': file input/output error

Explanation

An error was found while reading from or writing to the file.

System action

File skipped.

User response

Check your system to ensure that it is operating properly.

ANS4024E Error processing 'filespace namepath-namefile-name': file write error

Explanation

An error was found while writing to the file.

System action

File skipped.

User response

Check your system to ensure that it is operating properly.

ANS4025E Error processing 'filespace namepath-namefile-name': file exceeds user or system file limit

Explanation

A file being backed up/restored or archived/retrieved exceeds system set limits for this user. Shown below are the filesize limits corresponding to various platforms.

AIX

68,589,453,312 (64GB)

HP-UX

1,099,511,627,775 (1TB-1)

Linux

2,147,483,647 (2GB)

Mac pre-OS9

2,147,482,624 (2GB-1K)

Mac OS9

18,446,744,073,709,551,616 (16EB)

NetWare

4,294,963,200 (4GB -4KB)

NUMA-Q DYNIX/ptx 4.5 1,095,216,660,480 (1TB-4GB)

OS/390 4,294,967,295 (4GB)

SGI

18,446,744,073,709,551,615 (16EB-1)

Solaris 2.6 or higher 1,099,511,627,775 (1TB-1)

Tru64 UNIX 1,099,511,627,776 (1TB)

UnixWare 2,147,483,647 (2GB)

Windows ME (FAT32) 4,294,967,295 (4GB)

Windows NT/2000 (NTFS) 17,592,185,978,880 (16TB-64K)

System action

File skipped.

User response

Ensure that the system limits are set properly.

ANS4026W Error processing 'filespace namepath-namefile-name': size of 'file-size' exceeded the maximum file size limit on your system

Explanation

You tried to restore or retrieve a file that has exceeded the maximum file size limitation on your system.

System action

IBM Storage Protect cannot restore or retrieve the file.

User response

Restore or retrieve this file on a system that supports the file size. See your system administrator.

ANS4027S Error processing 'filespace namepath-namefile-name': internal program message 'value' encountered

Explanation

An unexpected catastrophic program failure occurred, indicated by *value*.

System action

Processing stopped.

User response

Retry the operation. If the problem continues, see your system administrator or service representative.

ANS4028E Error processing 'filespace namepath-namefile-name': cannot create file/directory entry

Explanation

The directory path for files being restored or retrieved cannot be created.

System action

File skipped.

User response

Ensure that you have the proper authorization to create the directory for file being restored or retrieved.

ANS4029E Error processing 'filespace namepath-namefile-name': unable to build a directory path; a file exists with the same name as a directory

Explanation

IBM Storage Protect tried to create a directory path, but is unable to because a file exists that has the same name as a directory.

System action

Processing stopped.

Remove the file that has the same name as the directory. Refer to the last restore/retrieve operation and check all directories along the path.

ANS4030E Error processing 'filespace namepath-namefile-name': disk space limit for this process reached

Explanation

The disk space allocated for the client owner is full.

System action

Processing stopped.

User response

Free up disk space and retry the restore or retrieve operation.

ANS4031E	Error processing
	'file_space_namepath_namefile_na
	<i>me</i> '. Name exceeds an internal
	IBM Storage Protect limit.

Explanation

During a file operation, IBM Storage Protect encountered a filename where at least one component of the file name (file_space_name, path_name or directory_name or file_name) exceeded an internal IBM Storage Protect maximum. The internal IBM Storage Protect limits should not be confused with the operating system limits for file_space_name, path_name or directory_name, file_name.

Shown below are the IBM Storage Protect internal file name limits for various platforms.

AIX HP-UX Solaris File_space_name Path_name or directory_name File_name	1024 1023 256
Linux File_space_name Path_name or directory_name File_name	1024 768 256
Windows XP/2000/2003 File_space_name Path_name or directory_name File_name	1024 248 248

System action

The file is skipped.

User response

Reduce the size of the filename so that it is smaller that the IBM Storage Protect internal limits.

ANS4032E Error processing 'filespace namepath-namefile-name': file is not compressed.

Explanation

A file that was flagged as compressed was not compressed, and the system failed.

System action

Processing stopped.

User response

See your system administrator to report this problem. This error is a system failure.

ANS4033E	Error processing 'filespace namepath-namefile-name': file
	compressed on a different client machine that has more memory

Explanation

You are trying to restore a file that was backed up and compressed on another client workstation that had more memory than your client workstation. You cannot restore this file. When the file is restored, it is expanded and your workstation does not have enough memory.

System action

IBM Storage Protect canceled the operation.

User response

Obtain a machine with more memory and retry the operation.

```
ANS4034E Error processing 'filespace
namepath-namefile-name':
unknown system error
```

Explanation

An unknown error occurred. This might be a lowlevel system or communication error that IBM Storage Protect cannot handle or recover from.

System action

Processing stopped.

Retry the operation. If the problem continues, determine where the problem exists. See your system administrator for further help.

ANS4035W File 'filespace namepath-namefilename' currently unavailable on server.

Explanation

You tried to restore or retrieve a file that is currently not available from the IBM Storage Protect server.

System action

IBM Storage Protect Cannot restore or retrieve the file.

User response

Try to restore or retrieve after the file was made available on the server. See your system administrator.

ANS4036E An error occurred saving the registry key.

Explanation

The active registry key cannot be copied to the ADSM.SYS staging directory.

System action

Registry backup operation terminates.

User response

Check the space available on the Windows boot partition to ensure there enough space to contain a copy of the Windows registry. This might require several megabytes of free space. Also check the Windows permissions on the ADSM.SYS staging directory and ensure that the Windows user under which you are running IBM Storage Protect has full access to that directory and its contents.

ANS4037E Object '*file-namefile-namefile-namefile-name*' changed during processing. Object skipped.

Explanation

The specified *file-name* was skipped during backup, archive, or migrate because it was changing during the attempt to process it.

System action

IBM Storage Protect skipped the object.

User response

If you want the file backed up, archived, or migrated, retry the operation. If it fails, determine why the object is being changed. For more information on backing up, archiving, or migrating changing objects, see your system administrator.

```
ANS4038E An error occurred processing file system 'filespace name'.
```

Explanation

File system '*filespace name*' is corrupted or contains one or more corrupted directories and cannot be processed.

System action

File system is skipped.

User response

Check your system to ensure that it is operating properly. For the Windows environment, run CHKDSK utility for the failing drive. More information about corrupted directories can be found in dsmerror.log.

ANS4039E Error processing 'filespace namepath-namefile-name': compressed file is corrupted and cannot be expanded.

Explanation

The compressed file cannot be expanded correctly due to one of the following reasons:

There is a problem on the tape.

There is a communications problem.

The compressed file was corrupted on the IBM Storage Protect Server.

System action

File skipped.

User response

1) The compressed file is corrupted because there is a problem on the tape. To know if this is the problem, please issue the following command on the IBM Storage Protect Server: audit volume <volume_name> fix=no If there is any problem reported, you could move the data from that volume to a new one (see command MOVE DATA) and try again the restore. 2) There are communications problems between the IBM Storage Protect Server and the IBM Storage Protect Client and the results is that the file is corrupted during the transmission. If you use a gigabit ethernet adapter on the Server please upgrade the card driver (AIX platform) or add provided by SUN suggested changes to some system network options which have resolved this problem (SUN platform). 3) Please verify with your network support if during the restore there are no any problems between the IBM Storage Protect Client/ Server that is originating the file corruption.

ANS4040E Error processing 'filespace namepath-namefile-name': file system filespace name has exceeded its space management quota.

Explanation

IBM Storage Protect detects that the file system has exceeded its quota. No more data can be migrated out of this file system.

System action

IBM Storage Protect will not migrate files from this file system.

User response

Recall some files, or ask the system administrator to increase the quota for this file system.

ANS4041E A Windows Server 2008 or 2008 R2 VMware guest cannot be restored with a non-Windows data mover.

Explanation

A Windows data mover must run certain commands to complete the restore of the Active Directory. Non-Windows data movers do not have the necessary tools to complete this operation. Windows VMware guests that are at Windows Server 2012 or higher are not affected by this restriction.

System action

Processing stops.

User response

Use a Windows data mover to complete this action.

ANS4042E	Object name 'filespace namepath-
	<i>namefile-name</i> ' contains one or

more unrecognized characters and is not valid.

Explanation

The file name, directory name, or volume label syntax is incorrect.

System action

The file is skipped.

User response

Check the disk for errors.

ANS4044E Error processing 'filespacenamepath-namefile-name': Casesensitive name conflict exists.

Explanation

While processing the specified file on the workstation, another file name was encountered with a similar name which only differed in case. The Backup-Archive client does not allow names which differ only in case on this platform and cannot guarantee the integrity of the file, so the file is skipped.

System action

This object will be skipped.

User response

Rename the file in question to a unique name.

ANS4045E Error processing 'filespacenamepath-namefile-name': Casesensitive name conflict exists. The directory tree will be skipped.

Explanation

While processing the specified file on the workstation, another object name was encountered with a similar name which only differed in case. The Backup-Archive client does not allow names which differ only in case on this platform and cannot guarantee the integrity of the file, so the directory and all of the objects contained within it are skipped.

System action

This object will be skipped.

User response

Rename the file in question to a unique name.

ANS4046E

There is an error processing 'filespace-namepathnamefile-name': the object is corrupted and unreadable.

Explanation

You tried to read from or write to a file or directory that is corrupted. The corrupted file is skipped. If this is a directory, the objects contained in the directory and its subdirectories are skipped.

System action

This object will be skipped.

User response

Check your system to ensure that the filespace is not corrupted by using system tools like chkdsk (Windows) or fsck (UNIX).

ANS4047E There is a read error on '*filenamefile-namefile-name*'. The file is skipped.

Explanation

The specified *file-name* was skipped during backup archive because the file could not be read.

If you are performing a JFS2 snapshot based operation, it is possible that the snapshot was not large enough to contain all the changes made to the filesystem after the snapshot was created. This could cause the snapshot to become invalid thereby preventing IBM Storage Protect client from reading the snapshot.

System action

IBM Storage Protect skipped the file.

User response

Check your system to ensure that it is operating properly.

If you are performing a JFS2 snapshot based operation, please use the default snapshotcachesize of 100% and ensure that the volume group has sufficient disk space to allocate snapshots at least as large as the file system and retry the operation.

ANS4048W LAN-Free connection failed.

Explanation

ENABLELANFREE option is set to YES for this session, but an attempt to establish LAN-Free connection failed.

System action

The IBM Storage Protect client will failover to non LAN-Free support.

User response

Review the IBM Storage Protect error.log for LAN-Free failures. Check your LAN-Free setup and verify that all components are working properly.

ANS4049I Established LAN-Free connection.

Explanation

ENABLELANFREE option is set to YES for this session and the IBM Storage Protect client successfully established LAN-Free connection with server, after the LAN-Free connection was broken.

System action

The IBM Storage Protect client will communicate with the server via LAN-Free.

User response

Review the IBM Storage Protect error.log for LAN-Free errors. Check your LAN-Free setup and verify that all components are working properly.

ANS4050W Scheduled action 'schedule-action' did not execute for schedule 'schedule-name' as the IBM Storage Protect administrator has been disabled from executing the scheduled action on the client.

Explanation

One or more of the client options - schedcmddisabled, srvprepostscheddisabled, srvprepostsnapdisabled, restretrscheddisabled, have been set to YES on the client thereby preventing the IBM Storage Protect administrator from executing one of the following scheduled actions on the client - preschedule, postschedule, presnapshot, postsnapshot or scheduled operating system commands, restore or retrieve operations.

The scheduled operation will not be executed and a message will be logged to IBM Storage Protect Server indicating this.

User response

None required.

ANS4051EError processing 'filespace
namepath-namefile-name': The
decryption option is in effect, but
the user ID under which back-
up or archive is being run is
not authorized to decrypt this
encrypted-file-system (EFS) file.

Explanation

The file being processed is encrypted by an encrypted file system (EFS). The option is specified to back-up or archive the file in decrypted form. The user ID under which the back-up or archive is being run does not have decryption rights for this file.

System action

The file is skipped.

User response

There are three possible ways to make decryption work:

- Re-encrypt the file under the encryption key of a group to which both the owner and the back-up/ archive user IDs belong
- Add the back-up/archive user ID to the list of users authorized to decrypt this file
- Run the back-up or archive under the owner's user ID, if possible
- ANS4052E Error processing 'filespace namepath-namefile-name': Encrypted-file-system (EFS) file cannot be restored, because file system does not support restore from the raw-EFS back-up data, or possibly because the restore function does not have write access to the directory.

Explanation

The file being processed is encrypted by an encrypted file system (EFS). The file was backed up in the raw encrypted format. Either the target filesystem does not support the encrypted format, or restore does not have write access to the directory to which the file is to be restored.

System action

The restore is terminated.

User response

- The file cannot be restored to this location if the file system is not the AIX Enhanced Journaled File System (JFS2)
- If the file is JFS2 but EFS is not enabled, then EFS must be enabled before the file can be restored
- If the user ID under which restore is being run does not have write permission for the directory, the permissions must be changed or the restore must be run under a different user ID

ANS4053E	Error processing 'filespace path
	filename': The file cannot be
	restored because the file system
	or operating system does not
	support the Encrypting File
	System (EFS) data.

Explanation

The specified object was backed-up as raw Encrypting File System (EFS) data. The client is trying to restore or retrieve the object to a destination that does not support the EFS data. The location might not support the EFS data for one of the following reasons:

- The operating system does not provide the support, or is a release that does not include the support
- EFS support has not been activated on the operating system
- The target file system does not support the EFS data

System action

The object is not restored or retrieved. Processing continues with the next object.

User response

If this file must be restored, restore it to an AIX operating system environment supporting EFS data.

ANS4054E Error processing 'filespace namepath-namefile-name': The encryption key is not loaded.

Explanation

The file being processed is encrypted by an encrypted file system (EFS). The option is specified to backup or

archive the file in decrypted form. The encryption key, required to decrypt the file, is not loaded in the kernel keyring.

System action

The file is skipped.

User response

There are three situations in which this problem can occur:

- You just performed initial activation of EFS on the AIX system, and have not logged out. AIX does load the keys for the session running at the time of initial activation. Solution: Logout and login again.
- The login password has been changed recently, and you normally run with the EFS password the same as the login password. AIX does not automatically change the EFS password when you change the login password. Solution: Issue 'efskeymgr -n' to set the EFS password to be the same as the login password.
- You need to run the decrypting backup when the EFS password is different from the login password. Solution: Issue 'efskeymgr -o ksh' to launch a new shell with the keys loaded. AIX will prompt you for the EFS password as you launch the shell. Run the backup from the new shell.

ANS4055E Cannot update file space 'filespace-name': the file space version on the IBM Storage Protect server is not compatible with this client

Explanation

The file space on the IBM Storage Protect server is not compatible with this client. This is caused by performing a backup or archive operation with a client and then using a down-level client and attempting a backup or archive operation targeting the same file space.

This problem occurs specifically after a Windows or AIX client V6.1 or higher performs a backup or archive operation and then a subsequent backup or archive operation is attempted with a client V5.5 or lower.

System action

Processing stops.

User response

Use the correct level of the client.

ANS4056E

Object '*object-name*' returned by the IBM Storage Protect server has a high-level name that exceeds the maximum length of 6000 characters. The file or directory cannot be processed.

Explanation

The IBM Storage Protect server returned information about a backup or archive version with a high level name that exceeds 6000 characters. The high-level name is the directory path that contains the object (file or directory).

This message is displayed when all of the following conditions are true:

- The object was backed up or archived by a version 6.1 or lower IBM Storage Protect client.
- The object was backed up or archived to a version 5.5 or lower IBM Storage Protect server.
- IBM Storage Protect client version 6.2 or higher is attempting to perform an operation that causes the IBM Storage Protect server to return information about this object to the client. Note: During incremental backup, the server returns information to the client about active backup versions which is used to determine which files have changed.

Beginning with IBM Storage Protect server version 6.1, the maximum high level name length was reduced from 8192 characters to 6000 characters. Objects with high level names that exceed 6000 characters are not supported for backup or archive. Beginning with IBM Storage Protect backup-archive client version 6.2, the maximum high level name length was similarly reduced.

System action

The file or directory specified in the message is skipped. Processing will continue with the next object.

User response

Contact your IBM Storage Protect server administrator for further assistance.

ANS4057W Unable to process object 'fs' with nested file system mounted on it during snapshot based backup.

Explanation

Snapshot based backup of objects with mounted file systems on them are not supported.

The backup operation continues without specified object.

User response

To prevent this behaviour unmount file system from specified object and retry the operation.

ANS4058I A write failure occurred while attempting to save node replication failover values to the options file.

Explanation

A write failure is often a result of insufficient access permissions to the options file, but could also be caused by the lack of available disk space. The replication server connection information can not be saved and failover will not be possible.

System action

The operation failed.

User response

Check the local disk for possible causes of the write error, and check to see that sufficient access to the options file is configured.

ANS4059I The option USEREPLICATIONFailover is set to NO. The node will not fail over to the failover server

Explanation

This option will prevent the node from connecting to the replication server in the event of a failure of the primary server.

System action

The client will not connect to the primary server and processing stops.

User response

No response is required.

ANS4061I Connected to failover server failover server; in fail over mode. Home server is: home server;

Explanation

The node is configured for replication and has successfully connected to the failover server. This message is to notify the server administrator that a node has connected to the failover server in fail over mode.

System action

Processing continues.

User response

None.

ANS4063W	IBM Storage Protect application
	protection cannot copy
	the application metafile 'App-
	Metadata-File-Name' from the
	following VM: ' <i>VM-Name</i> '.
	Individual database restore from
	this backup is not supported.
	Check health of application
	writers and databases

Explanation

The application metafile was not found on the guest machine.

System action

The operation completes. However, the application metafile was not copied.

User response

Make sure that the application VSS writers are running on this guest machine, and the application database is in the state to allow the backup. For Exchange check that databases are mounted. For SQL check databases are online. Then try the operation again.

ANS4064I	Restoring vCloud Director vApp
	'vapp name' from Organization
	VDC 'org vdc name' from
	organization 'org name'
	Target vApp name is 'restored vapp name'
	Restore VAPP command started.
	Total number of vApps to process: vapps num to restore

Explanation

The restore vApp operation completed.

This message is for informational purposes only.

User response

No action is required.

ANS4065E Proxy rejected: data mover node 'dm node' has not been granted proxy authority for target node 'target_node', associated with Organization vDC 'OVDC name' of Organization 'Org Name'.

Explanation

The operation requires that a proxy access for the data center node is granted to the data mover node.

System action

Operation is canceled for the specified vApp.

User response

Run configuration wizard or configuration editor to configure proper nodes relashionship.

ANS4066I Snapshot operation attempt x of y for the guest virtual machine 'VM' failed using "sType" snapshot. Reattempting snapshot with "sType2" snapshot.

Explanation

The snapshot operation has failed. A snapshot retry operation has been scheduled.

System action

Retrying snapshot.

User response

Check the error log for any other messages that might indicate a reason for the failure. Correct any problems and try the operation again.

ANS4067E Snapshot operation attempt *x* of *y* for the guest virtual machine '*VM*' failed using "*sType*" snapshot. Backup failed.

Explanation

All snapshot retry attempts of the guest virtual machine failed.

System action

Processing stops.

User response

Check the error log for any messages that indicate a reason for the failure. Correct any problems and try the operation again. If the problem persists, search the IBM Storage Protect Support web site (http://www.ibm.com/software/sysmgmt/ products/support/IBMTivoliStorageManager.html) for known solutions.

ANS4068I	Restored virtual machine 'VM' was
	backed up using a "VMware Tools
	with file system quiescing and
	application quiescing disabled"
	snapshot.
	This is equivalent to a "crash-
	consistent" backup.

Explanation

The restored virtual machine was backed up using a "VMware Tools with file system quiescing and application quiescing disabled" snapshot. Application Protection feature is not available.

System action

Restore of the VM continues.

User response

None

ANS4069E The Windows domain credentials cannot be found. Use the Data Protection for VMware vSphere GUI configuration editor to set the Windows domain credentials.

Explanation

The required Windows domain administrator credentials were not set.

System action

Processing stops.

User response

Set the Windows domain administrator credentials in the Data Protection for VMware vSphere GUI configuration editor.

ANS4070E

Windows domain credentials are incorrect. Verify the credentials and use dsmc SET PASSWORD -type=DOMAIN 'domain\userid' 'password' to update the username and password.

Explanation

The supplied credentials are incorrect. The system failed to authenticate to the Windows domain using these credentials.

System action

Processing stops

User response

Use dsmc SET PASSWORD -type=DOMAIN 'domain\userid' 'password' to update the username and password. And then retry the operation.

ANS4071E 'VM-Name' cannot be restored because it was backed up with a newer version of the client.

Explanation

The client version that attempted to restore the virtual machine is earlier than the client version that backed up the virtual machine. The virtual machine cannot be restored with an earlier client version.

System action

The virtual machine is not restored. Processing continues with the next virtual machine.

User response

Upgrade the client to a version that is compatible with the client version that backed up the virtual machine.

ANS4072E Error processing 'filespace namepath-namefile-name': unable to create symbolic link; a file or directory exists with the same name as the symbolic link

Explanation

IBM Storage Protect tried to create a symbolic link, but is unable to because a file or directory exists that has the same name as the symbolic link.

System action

Processing stops.

User response

Remove the file or the directory that has the same name as the symbolic link. Refer to the last restore/ retrieve operation.

ANS4073WSnapshot operation attempt x of y
for the guest virtual machine 'VM'
failed using "sType" snapshot.
Reattempting snapshot with
"sType2" snapshot.

Explanation

The snapshot operation has failed. A snapshot retry operation with different snapshot type has been scheduled.

System action

Retrying snapshot with different snapshot type.

User response

Check the error log for any other messages that might indicate a reason for the failure. Correct any problems and try the operation again.

File 'filespace namepath-namefile-
name' is encrypted by Microsoft
EFS and contains at least one
sparse data stream. The operating
system does not support restore
for this file so it is not backed up
or restored.

Explanation

An error in the Microsoft Windows API prevents successful restore of files that meet the following conditions:

- The file is encrypted by Microsoft Encrypting File System (EFS) at the time it was backed up
- The file includes at least one data stream (alternate "named" stream or unnamed stream) that is sparse
- The operating system is any edition of Microsoft XP, Microsoft Windows Server 2003, or Microsoft Windows Server 2003 R2

Because the file cannot be restored, IBM Storage Protect does not back it up. The problem is documented by Microsoft at http:// support.microsoft.com/kb/2525290.

The file is not backed up or restored. Processing continues with the next object or ends if there are no further objects.

User response

If this message is issued during a backup operation, you can do the following:

- Disable EFS encryption for the file so that it can be backed up.
- If a backup copy of the file is not necessary, you can exclude it from backup.

ANS4078E Content file content.spsig is missing, is damaged or failed the signature check.

Explanation

The file content.spsig is missing. Or the file is damaged or the signature of the file does not match. See client log file for more information.

System action

Processing stops.

User response

Make sure that the data in the Operations Center, such as the client package or Update Manager package, is correct or download the correct version in the Operations Center.

ANS4079E One or more files failed the signature check.

Explanation

The signature of one or more files does not match the contents of content.spsig. See the client log file for more information.

System action

Processing stops.

User response

Make sure that the data in the Operations Center, such as the client package or Update Manager package, is correct or download the correct version in the Operations Center.

ANS4081E Error processing 'filespace-name': file space type is not supported.

Explanation

The specified file space type is not currently supported by IBM Storage Protect on this platform.

System action

The unsupported file system is skipped. Processing continues with the next file system.

User response

Refer to the documentation for information on what file space types are supported.

```
ANS4083I New node password has been generated.
```

Explanation

The client logged in using administrative id rather than node name. New random node password has been generated and recorded.

System action

Processing continues.

User response

None.

ANS4084E	Error processing 'filespace- namepath-namefile-name': cannot
	get file status.

Explanation

While processing the file, the lstat() call set EOVERFLOW error code.

System action

This file will be skipped.

User response

The file is skipped. Processing continues with the next file.

ANS4085I Assigned '*number*' objects from previous systemstate backup to the new systemstate backup.

Explanation

Objects in the previous System State backup have not changed and were assigned to the new System State backup.

Processing continues.

User response

None.

ANS4086W Failed to assign unchanged objects from previous systemstate backup to the new systemstate backup. Objects will be backed up.

Explanation

Objects in the previous System State backup have not changed and should be assigned to the new systemstate backup. Due to error assign operation failed and objects will be backed up.

System action

Processing continues.

User response

Retry the operation. If the problem persists, contact IBM Storage Protect technical support.

ANS4087E An attempt to load data for the wizard failed. For more information, please see the log file.

Explanation

An attempt to load data for the wizard failed as the remote agent is probably unavailable.

System action

Processing stopped.

User response

Check the log for reason for the failure.

ANS4089W File server *file-server-name* has been upgraded to Data ONTAP version '*version.modifcation.submodificati on*'. Perform a full incremental backup by specifying option createnewbase=migrate as soon as possible.

Explanation

The file server has been upgraded to a version that supports unicode file names for incremental backup using snapshot difference. Perform a full incremental in order to backup any files with unicode names that may have been skipped by the previous version of the IBM Storage Protect client.

System action

Processing continues.

User response

Perform a full incremental by specifying the command line option createnewbase=migrate with the snapdiff option as soon as possible.

File company file company names has
File server <i>file-server-name</i> has
been upgraded to Data ONTAP
version
'version.modifcation.submodificati
<i>on</i> '. Perform a full incremental
backup by specifying option
createnewbase=migrate as soon
5
as possible.

Explanation

The file server has been upgraded to a version that supports unicode file names for incremental backup using snapshot difference. Perform a full incremental in order to backup any files with unicode names that may have been skipped by the previous version of the IBM Storage Protect client.

System action

Processing continues.

User response

Perform a full incremental backup by specifying the command line option createnewbase=migrate with the snapdiff option as soon as possible.

ANS4092E Data mover platform is not supported for instant access/ restore operations.

Explanation

The instant access/restore operation failed.

System action

The instant access/restore operation failed. The reason for the failure is unsupported platform.

The instant access/restore operation should be performed from a supported data mover platform.

ANS4099E The system volume cannot be identified. Therefore the system state cannot be backed up.

Explanation

The system volume contains the hardware-specific system state files that are needed to start Windows, such as Ntldr, Boot.ini, Ntdetect.com or Bootmgr. If the system volume cannot be identified, then these files cannot be backed up. Therefore it is not possible to back up the system state.

System action

Systemstate backup stops.

User response

Try the operation again. If the problem persists, obtain a service trace that captures the problem and contact IBM technical support for additional assistance. Your IBM Storage Protect administrator can help you configure the trace.

ANS4137E Error processing 'filespace namepath-namefile-name': exceeded maximum number of links allowed

Explanation

Link cannot be restored or retrieved because the destination file system has exceeded maximum number of links allowed.

System action

The client prompts you for action:

- · Skip this object
- Abort the action

User response

Select the appropriate action for this object. Restore or retrieve the link to another file system.

ANS4148E Full VM backup of Virtual Machine 'vmname' failed with RC rc

Explanation

The Full VM backup of virtual machine failed.

System action

The full backup of the virtual machine finished with failures. The next virtual machine in the vmlist will be processed. The reason for the failure is written to the local client error log.

User response

Check the local client error log for reason for the failure.

ANS4150E	Incremental backup of Virtual Machine ' <i>vmnɑme</i> ' failed with RC
	rc

Explanation

The incremental backup of virtual machine volumes failed.

System action

The backup of the virtual machine finished with failures. The next virtual machine in the vmlist will be processed. The reason for the failure is written to the local client error log.

User response

Check the local client error log for reason for the failure.

ANS4151E Failure mounting Virtual Machine 'vmname'. RC=rc

Explanation

The VMware failed to mount virtual machine disk.

System action

The backup of the virtual machine can not continue. The next virtual machine in the vmlist will be processed. Refer to dsmerror.log for detailed error message for the reason for the failure.

User response

Refer to dsmerror.log for detailed error message.

ANS4152E Failure initializing VMware virtual machine environment. RC=*rc*. Refer to IBM Storage Protect error log for detailed error messages.

Failure initializing VMware virtual machine environment. Refer to IBM Storage Protect error log for detailed error messages.

System action

The backup can not continue.

User response

Refer to IBM Storage Protect error log for detailed messages.

ANS4153E Hostname could not be found for Virtual Machine '*vmname*'

Explanation

The backup of virtual machine failed.

System action

The backup of the virtual machine finished with failures. The next virtual machine in the vmlist will be processed. The reason for the failure is written to the local client error log.

User response

Check the local client error log for reason for the failure.

ANS4154E Possible cause Virtual Machine is not running and does not have a static IP address.

Explanation

The backup of virtual machine failed.

System action

The backup of the virtual machine finished with failures. The next virtual machine in the vmlist will be processed. The reason for the failure is written to the local client error log.

User response

Check the local client error log for reason for the failure.

ANS4155EThe virtual machine 'vmnαme' was
not found on the vSphere server.

Explanation

The backup of the virtual machine failed because the specified virtual machine name was not found. It is possible that the virtual machine name was entered incorrectly or contains unsupported characters. Only virtual machine names that contain 7-bit ASCII characters are supported, and the operation will fail if the name contains other characters.

System action

The backup of the virtual machine failed. The next virtual machine in the vmlist will be processed. Check the client error log for additional error messages.

User response

Check the local client error log for reason for the failure.

- If the virtual machine name was entered incorrectly, try the operation again with the correct machine name.
- If the virtual machine name contains characters other than 7-bit ASCII characters, either change the virtual machine name so it contains only 7-bit ASCII characters, or do not include the virtual machine for backup operations.

File level VM backup of virtual
machine ' <i>vmname</i> ' not supported.
File level VM backup not support
on non Windows platform guest
OS. Platform type: ' <i>platform</i> '.

Explanation

The backup of virtual machine failed.

System action

The backup of the virtual machine finished with failures. The next virtual machine in the vmlist will be processed. The reason for the failure is written to the local client error log.

User response

Back up the virtual machine using the VMBACKUPType=FULLvm option.

ANS4159E	Backup of Virtual Machine
	' <i>vmname</i> ' failed. rc= <i>rc</i> .

Explanation

The backup of virtual machine failed.

The backup of the virtual machine finished with failures. The next virtual machine in the vmlist will be processed. The reason for the failure is written to the local client error log.

User response

Check the local client error log for reason for the failure.

ANS4160E Proxy Rejected: Proxy authority has not been granted to Agent Node: '*agent_node*' for Target Node: '*target_node*'.

Explanation

The backup of virtual machine failed.

System action

The backup of the virtual machine finished with failures. The next virtual machine in the vmlist will be processed. The reason for the failure is the node has not been granted proxy authority to access the node named by the backup proxy node. The IBM Storage Protect administrator must first grant proxy authority.

User response

The IBM Storage Protect server administrator must grant proxy authority for this node. See the administrator command "Grant Proxynode".

ANS4161EDuplicate virtual machine name
'vmname' was detected in the
same backup operation. Backup
of virtual machine 'vmfullname'
can not continue without a unique
object name.

Explanation

The backup of virtual machine failed.

System action

The backup of the virtual machine finished with failures. The next virtual machine in the vmlist will be processed. The reason for the failure is written to the local client error log.

User response

Choose a unique name for the virtual machine.

ANS4162E

The virtual machine 'virtualmachine-name' has not been previously backed up.

Explanation

The specified virtual machine has not been previously backed up, so can not be specified for restore.

System action

The specified virtual machine is skipped, and the next virtual machine in the restore list is processed.

User response

Verify the virtual machine name to be restored, and re-try the operation.

ANS4164W	Compression is currently enabled,
	but the virtual machine backup
	for 'virtual-machine-name' is not
	compressed because client-side
	deduplication is not being used.

Explanation

Compression can only be used with virtual machine CTL and Data files when the files are stored in a storage pool that is enabled for client-side deduplication. This message is issued when the client is configured for compression and virtual machine CTL or Data files are directed to a storage pool that is not enabled for client-side deduplication.

System action

Backup continues, and data is not compressed.

User response

If you intend to compress virtual machine CTL and Data files, then update your IBM Storage Protect configuration so that both types of files are directed to storage pools that are enabled for client-side deduplication. If you intend to compress virtual machine Data files but not CTL files, then update your IBM Storage Protect configuration so that the Data files are directed to a storage pool that is enabled for client-side deduplication. Set the VMSKIPCTLCOMPRESSION to YES in your client options file. If you do not intend to use compression, then set COMPRESSION NO in your client options file.

ANS4165E Creating a Virtual Machine, but the hostname '*virtual-machine-name*' was not found.

The Virtual Machine being creating must have a valid hostname to be created.

System action

Check the virtual machine hostname specified for correctness.

User response

Correct the virtual machine hostname specified and retry the restore.

ANS4166E	Creating a Virtual Machine, but the
	datacenter 'virtual-machine-name'
	was not found. The name may
	be incorrect or may be located
	in a VMware folder and require
	the folder name such as vmfolder/
	dcname.

Explanation

The Virtual Machine being created must have a valid datacenter to be created.

System action

Processing stops.

User response

Check the virtual machine datacenter specified for correctness. If the datacenter is contained in a folder then the full datacenter name, complete with the folder path, must be specified, such as vmfolder/ dcname.

ANS4167E Creating a Virtual Machine, but the datastore '*virtual-machine-name*' was not found.

Explanation

The Virtual Machine being creating must have a valid datastore to be created.

System action

Check the virtual machine datastore specified for correctness.

User response

Correct the virtual machine datastore specified and retry the restore.

ANS4168E	VMware has reported an error
	via their SOAP interface. On the
	Detailed Status Report panel, view
	the last error message reported.
	Also check the error log for more
	information about the problem
	that occurred.

Explanation

The command to VMware failed to complete. The error returned is displayed on the Restore or Backup summary panel under the Last Error Message section.

System action

An error occurred, and the operation failed.

User response

Check the reported error and correct the problem. Usually the reason for the error is a user-supplied value which is not valid for the operation.

A write failure occurred on
the local disk proxy used to
temporarily store the virtual
machine virtual disk information.
The write failure can be caused
by the lack of available disk
space on the drive used to store
this information. The VMBACKDIR
option can be used to assign a
different disk location for this
purpose. Check the drive being
used and ensure that there is
enough space available for this
operation.

Explanation

There was a write error from the local disk used to store the virtual machine virtual disk information. Usually the write error is due to lack of disk space, lack of write permissions, or some similar problem with the local disk. The VMBACKDIR option can be used to assign a different disk location if the local drive does not have enough free space for the operation.

System action

A disk write error occurred, and the operation failed.

User response

Check the local disk for possible causes of the write error, and use the VMBACKDIR option to assign another disk if needed.

ANS4170E

Can not create a Virtual Machine on VMware release '*releaseversion-target*' which was backed up from VMware release '*releaseversion-source*'.

Explanation

The Virtual Machine being created was backed up from a version of VMware which is not compatible with the target VMware release version being used for the restore.

System action

Processing stops.

User response

Restore the Virtual Machine to a VMware system which is compatible with the level from which the Virtual Machine was backed up.

ANS4174E	Full VM backup of VMware Virtual
	Machine 'vmname' failed with
	RC= <i>rc</i> mode= <i>full_or_incr</i> , target
	node name='target_node_name',
	data mover node
	name='data_mover_node_name'

Explanation

The Full VM backup of virtual machine failed. If the virtual machine (VM) name contains the word AGGREGATE, the statistics that are shown represent the total value of all VM guests that are backed up per data mover.

System action

The full backup of the virtual machine finished with failures. The next virtual machine in the vmlist will be processed. The reason for the failure is written to the local client error log.

User response

Check the local client error log for reason for the failure.

ANS4177E Full restore of VMware virtual machine 'vmname' failed with RC=rc, mode='restore_or_revert', target node name='target_node_name', data mover node name='data_mover_node_name'

Explanation

The full restore of the virtual machine failed.

System action

The full restore of the virtual machine finished with failures. The next virtual machine in the vmlist will be processed. The reason for the failure is written to the local client error log.

User response

Check the local client error log for reason for the failure.

ANS4179I IBM Storage Protect application protection did not truncate the Microsoft SQL Server logs on VM 'VM'.

Explanation

The SQL server logs were not truncated because the following option was specified for this virtual machine: INCLUDE.VMTSMVSS vname OPTIONS=KEEPSQLLOG

System action

The operation completes.

User response

Remove the OPTIONS=KEEPSQLLOG option to enable truncation of the SQL logs when a backup completes.

ANS4187W	CPU and Memory Resource
	Allocation configuration settings
	cannot be restored when the IBM
	Storage Protect data mover node
	is connected directly to a Virtual
	Center managed ESX/ESXi host.
	These settings have been skipped.

Explanation

The VMware vStorage APIs do not support the restore of CPU and Memory Resource Allocation configuration settings when connected directly to an ESX/ESXi host that is managed by a Virtual Center.

System action

CPU and Memory Resource Allocation configuration settings are skipped. Processing continues.

Virtual machine CPU and Memory Resource Allocation configuration settings will be restored when the IBM Storage Protect data mover node connects directly to a vCenter Server. Modify the VMCHOST to connect the IBM Storage Protect data mover to a vCenter Server.

ANS4191E Restore VM operation failed using 'san' transport mode. In some cases switching from SAN to network-based VM restores can be successful.

Explanation

Restore VM operations that fail using SAN transport mode can often be successful over a LAN path. If a restore vm operation fails using the 'SAN' transport mode, set the client option VMVSTORTRANSPORT to "nbd:nbdssl" and try the restore vm operation again.

System action

Restore VM operation failed using 'san' transport mode. Restore may be successful using 'nbd:nbdssl' transport modes.

User response

Restore VM operation failed using 'san' transport mode. In some cases network-based VM restores can be successful when using 'nbd' or 'nbdssl' transport modes. The VMVSTORTRANSPORT option can used to restrict the IBM Storage Protect client to use only the specified transport modes.

ANS4193E vApp 'vApp name' cannot be processed because data mover 'dm node' cannot connect to the target node 'target node'.

Explanation

The operation requires that a proxy access for the data center node is granted to the data mover node.

System action

Operation is canceled for the specified vApp.

User response

Look for errors in error log and correct any problems. Run configuration wizard or configuration editor to ensure proper nodes configuration.

ANS4194E Encryption is currently enabled, but is not supported for

Explanation

Client encryption of virtual machine incremental forever backups (-mode=IFFULL or -mode=IFINCREMENTAL) is not supported. In order to avoid the unintentional storage of unencrypted data on the server, the backup operation stops.

System action

The virtual machine backup stops.

User response

Remove the encryption options for this operation and run it again. You can use Secure Sockets Layer (SSL) encryption to encrypt the data over the network. If the backup data must be encrypted in IBM Storage Protect storage pools, use an alternative backup method such as full and incremental backups (-mode=FULL and -mode=INCREMENTAL), or in-guest backups.

ANS4195E	The target node for Organization
	VDC 'OrgVDC name' in
	Organization 'Org name' was not
	found. As a result, vApp 'vApp
	name' cannot be backed up.

Explanation

Either the IBM Storage Protect node for the specified organization VDC was not found on the IBM Storage Protect server, or information about the Organization VDC node was not found in the Provider VDC node.

System action

Back up of the specified vApp stops. Processing continues to the next vApp.

User response

Go to the Configuration page and click 'Run the Configuration Wizard' to verify that all required IBM Storage Protect nodes are registered on the IBM Storage Protect server. If required, register a new data mover node. Make sure that the organization VDC belongs to the provider VDC that this data mover node protects.

ANS4199W File '*file name*' is not backed up as part of the system state because cluster disk '*volume name*' is not accessible.

The indicated file or directory was returned by VSS as part of the backup file list of the writer. However, the cluster disk where the file is located is not accessible. The reasons for this problem can be that the cluster disk is offline or belongs to another node.

System action

The file is not backed up. Processing continues.

User response

This problem is documented in Microsoft knowledge base topic 980794 http://support.microsoft.com/ default.aspx?scid=kb;EN-US;980794. The topic includes a hotfix. With the hotfix, you can specify a registry key that contains a list of one or more files to be excluded from VSS enumeration. IBM Storage Protect does not back up files that are not enumerated by VSS. If the volume is brought online to the node performing the system state backup, then it cannot be backed up. You must remove the volume from the registry key and restart the system before you can back up the volume.

If you do not want to implement the hotfix for this problem, IBM Storage Protect continues to issue this message.

ANS4200E The virtual machine 'vmname' could not be backed up because the data usage of datastore 'datastore' exceeded the datastore threshold of percentused percent.

Explanation

The data usage of the datastore used by the virtual machine exceeds the threshold set by the **VMDATASTORETHRESHOLD** option.

System action

The virtual machine is not backed up.

User response

Reduce the data usage of the datastore or increase the threshold in the **VMDATASTORETHRESHOLD** option. Then, back up the virtual machine again.

ANS4202E The Deployment Manager failed to install language pack: *language pack name*. The Microsoft Installer error code was *error code*.

Explanation

The previous language pack has been uninstalled, and the installation of the new language pack failed.

System action

Processing continues.

User response

For more information about Windows installer error messages, go to the Microsoft Developer Network (MSDN) technical library at http:// msdn.microsoft.com/en-us/library and search on "Windows Installer Error Messages".

Check the install log on the client computer.

ANS4204E	The Operating System of the
	client computer: ' <i>os name</i> ' is not
	supported by the target version:
	'target version'

Explanation

The operating system level of the client computer is no longer supported by the target level.

System action

Processing stops.

User response

Check the release documentation for information on supported operating system levels.

```
ANS4206E The Deployment Manager received
an error while extracting from
installation image: image name.
```

Explanation

The installation image might be missing, corrupted, or there might be insufficient disk space on the client computer.

System action

Deployment Manager stops.

User response

Make sure that there is sufficient disk space on the client computer.

Make sure that all of the Windows self extracting client images on the client computer are valid.

ANS4207E

The Deployment Manager was unable to initiate the final connection between the server and the updated backup-archive client.

Explanation

After the automatic client deployment, the dsmc query session command from the updated backup-archive client was not successful.

System action

The Deployment Manager process ends.

User response

Log on to the client computer and check the backuparchive client error log.

ANS4210E

The Deployment Manager failed to install package: '*client package name*'. The Microsoft Installer error code was 'system architecture'

Explanation

The previous client package has been uninstalled, and the installation of the new client package failed.

System action

Processing stops.

User response

Check the technote for Microsoft Installer error code description: http://www-01.ibm.com/support/ docview.wss?uid=swg21050782&rs=663

Check the install log on the client computer.

ANS4212E The Deployment Manager failed to restart service: *servicename*

Explanation

After the automatic client deployment, the IBM Storage Protect client services failed to start.

System action

Processing stops.

User response

Log on to the client machine and check the backuparchive client error log.

ANS4213E Automatic restart of the client computer was required because reason

Explanation

The Deployment Manager determined that the deployment requires restarting the client.

Automatic restart is not enabled. The Deployment Manager process cancels the deployment.

The current client is not uninstalled or updated.

System action

Deployment Manager cancels the client deployment and stops

User response

Reschedule the client deployment.

ANS4215E	The automatic deployment path
	from the current client code
	version 'source version' to the
	client package version 'target
	version' is not supported.

Explanation

None

System action

Processing stops.

User response

Refer to the Backup-Archive Client documentation in the information center.

Reschedule the client deployment with an appropriate target level.

ANS4217E The Deployment Manager received an error while setting up the client API. The standard API function being invoked is API setup function name.

Explanation

The Deployment Manager process failed when setting up the client API.

System action

Processing stops.

User response

Check the error log on the client computer.

ANS4218E The Deployment Manager received an error while initializing the client API. The standard API function being invoked was API setup function name.

Explanation

The Deployment Manager process failed when initializing the client API.

System action

Processing stops.

User response

Check the error log on the client computer.

ANS4219E The Deployment Manager received an error while creating a pipe for the standard output of the child process.

Explanation

The Deployment Manager failed to create a pipe for the standard output of the child process.

System action

Processing stops.

User response

Check the error log on the client computer.

ANS4220E The Deployment Manager is unable to determine if IBM Storage Protect processes are still running.

Explanation

The Deployment Manager could not determine whether all IBM Storage Protect processes were shut down successfully.

System action

Reschedule with automatic restart (autoreboot) enabled.

User response

None

ANS4221E The architecture of the package: 'package architecture' does not match the current client: 'system architecture'

Explanation

The setup script was unable to retrieve the matching package from the server.

System action

Processing stops.

User response

Ensure that the client packages for all architectures are available on the server.

ANS4222E	The Deployment Manager is
	unable to read information in file:
	file name.

Explanation

Deployment Manager failed to open a file containing required system information.

System action

Processing stops.

User response

Check the error log on the client computer.

ANS4227E	The Deployment Manager failed
	to install package: ' <i>client package</i>
	name'. The client computer is
	out of disk space. The Microsoft
	Installer error code was 'error
	code'

Explanation

The previous client package has been uninstalled, and the installation of the new client package failed because the client computer is out of disk space.

System action

Processing stops.

Check the technote for Microsoft Installer error code description: http://www-01.ibm.com/support/ docview.wss?uid=swg21050782&rs=663

Check the install log on the client computer.

ANS4228E The Deployment Manager failed to install language pack: '*language pack name*'. The client computer is out of disk space. The Microsoft Installer error code was '*error code*'

Explanation

The previous language pack has been uninstalled, and the installation of the new language pack failed because the client computer is out of disk space.

System action

Processing continues.

User response

Check the technote for Microsoft Installer error code description: http://www-01.ibm.com/support/ docview.wss?uid=swg21050782&rs=663

Check the install log on the client computer.

ANS4229I The client computer is required to restart to complete the new Backup-Archive client installation.

Explanation

The deployment of the new backup-archive client will not be complete until the client computer is restarted. The restart is scheduled to happen immediately after all language packs are deployed.

System action

The Deployment Manager process continues. The client computer will be shut down and restarted after all language packs are deployed, or immediately if there are no language pack to install.

User response

None

ANS4230I The client computer will be shut down and restarted immediately.

Explanation

The Deployment Manager needs to restart the client computer to complete the client deployment. It is possible the other messages provide details of the deployment.

System action

The Deployment Manager process continues. The client computer will be shut down and restarted immediately after all language packs are deployed, or immediately if there are no language pack to install.

User response

None

```
ANS4232E Self-extracting installation image:
image name cannot be found.
```

Explanation

The Deployment Manager could not find the required installation image.

System action

Processing stops. Client deployment will be cancelled.

User response

Check the server's activity log or the scheduler log on the client computer. Reshcedule the client deployment.

```
ANS4234E The deployment for language packs failed.
```

Explanation

The Deployment Manager failed to install one or more language packs. It is possible the other messages provide details of the installation.

System action

The Deployment Manager process continues.

User response

Check the error log and installation on the client computer. Identify the language packs that failed to install and manually deploy them.

ANS4235I The deployment manager cannot log events to the server.

The Deployment Manager is unable to log events to the server. It is possible the other messages provide details of the communications.

System action

The Deployment Manager process continues. Events will be logged locally on the client machine only.

User response

Check network connection and the error log on the client computer.

ANS4242E The setup script encountered a warning or error while retrieving the client package for the *architecture* architecture. The error level is *error level* error level.

Explanation

It is possible that the client package is not available on the server.

System action

Processing stops.

User response

Ensure that client packages for all architectures are available on the server. Check the backup-archive client error log for more detailed error messages.

ANS4248E The client is already at the target level: *target version*.

Explanation

Processing stopped because the automatic client deployment feature does not support the installation of a client to a workstation that is already at its target level.

System action

Your current backup-archive client is not affected.

User response

Refer to the Backup-Archive Client documentation in the information center.

Reschedule the client deployment with an appropriate target level.

ANS4251W	<i>writername</i> file ' <i>filename</i> ': not
	found.

Explanation

The indicated VSS writer file or directory was returned by VSS as part of the backup file list of the writer. However, the object does not exist on the disk.

System action

Processing stops if SKIPMISSINGSYSWFILES option is set to NO. Processing continues if SKIPMISSINGSYSWFILES option is set to YES.

User response

Verify that this file can be skipped during system state backup.

ANS4252W architecture, schedule-name, domain-name : The client deployment was not completed pending the restart of the client computer. The deployment manager did not restart the client computer automatically because the AUTODEPLOY option was set to NOREBOOT.

Explanation

The previous client has been uninstalled, and the installation of the new client was not completed pending the restart of the client computer. The architecture of the client, schedule name, and domain name are identified at the beginning of the message text.

System action

The Deployment Manager process completes.

User response

Manually restart the client computer as soon as possible.

ANS4253E There was not enough disk space on the client computer. Required space: package space bytes; available space: system space bytes.

Explanation

The deployment manager determined there was insufficient free disk space for the client deployment.

System action

Processing stops.

User response

Free up required disk space and reschedule the client deployment.

ANS4254E The deployment manager detected an HSM client on the workstation that it needs to deploy the Backup-Archive client to.

Explanation

An attempt was made to deploy the Backup-Archive client to a workstation that already has the HSM client installed. The Backup-Archive client cannot be deployed to a workstation that has the HSM client.

System action

Processing stops.

User response

Uninstall the HSM client and reschedule the Backup-Archive client deployment.

ANS4255E There is not enough memory for the deployment manager to create the system information object

Explanation

The system information object could not be created because there is not enough available RAM to temporarily write the data into.

System action

Processing stops.

User response

Close all unneeded applications on the client workstation and reschedule the deployment.

ANS4256E The DSMI_DIR environment variable is not defined.

Explanation

The deployment manager cannot initiate a connection to the server because the DSMI_DIR environment variable is not set. This error can occur if the deployment manager is started without using the client scheduler.

System action

Processing stops.

User response

Read the available documentation to determine how to use the client scheduler to create a client deployment task.

```
ANS4257E The deployment manager cannot parse information in file: file name.
```

Explanation

The deployment manager could not parse or extract the required information from the specified file.

System action

Processing stops.

User response

Check the error log file on the client workstation.

ANS4258E The deployment manager received the Windows "OpenSCManager failed" error message.

Explanation

The deployment manager could not connect to the Windows service control manager to start the client scheduler. In general, this error occurs because the user who is initiating the task does not have sufficient authority.

System action

Processing stops.

User response

Ensure that the user who starts the client scheduler has administrative privileges.

ANS4259E The client scheduler is not started as a root user.

Explanation

The client scheduler requires root user privileges to upgrade the client code.

System action

Processing stops.

Log in as root and start the client scheduler.

ANS4260E The installation file system is not writeable.

Explanation

The deployment manager cannot write to the installation file system.

System action

Processing stops.

User response

Check the installation file system permissions. It is possible that the current client node runs in a virtualized environment using the client code installed in a shared storage of the physical environment. Reschedule the client deployment with the client node in the physical environment.

ANS4261E The deployment manager cannot upgrade the Backup-Archive Client.

Explanation

The Backup-Archive Client cannot be upgraded because either the current location is not the default installation location or the DSM_DIR, DSMI_DIR, DSM_CONFIG and DSMI_CONFIG environment variables are defined with a relative path and not an absolute path.

System action

Processing stops.

User response

Check the installation directory of the current Backup-Archive Client. If the Backup-Archive Client is not installed in the default location, manually upgrade the Backup-Archive Client. If the DSM_DIR, DSMI_DIR, DSM_CONFIG and DSMI_CONFIG environment variables are defined with a relative path, define them with an absolute path and try the client deployment again.

ANS4262E

The preview of the client installation failed.

Explanation

The deployment manager did not uninstall the current client. The client code is unchanged.

System action

Processing stops.

User response

Check the deployment manager log and trace files on the client workstation for specific issues identified during the preview. Reschedule a deployment after any issues are resolved.

ANS4263E The deployment manager failed to uninstall the backup-archive client.

Explanation

The deployment manager received an error while uninstalling the current client.

System action

Processing stops.

User response

Check the deployment manager log and trace files on the client workstation for more details on the error. You might have to manually uninstall the client.

```
ANS4264E The deployment manager failed to 
install the backup-archive client.
```

Explanation

The current client was uninstalled and the deployment manager received an error while installing the new client code.

System action

Processing stops.

User response

Check the deployment manager log and trace files on the client workstation for more details on the error. Manully install the new client after the issue is resolved.

ANS4265I Client deployment options are not specified in the scheduler command or from client services.

The default client options file will be used. The deployment manager might not report the correct server and node information when reporting status.

System action

Processing continues.

User response

Avoid initiating the client deployment directly from the command-line, instead, always start the client scheduler as a Windows service.

ANS4266I The deployment manager failed to install non-English language pack(s).

Explanation

The previous packages were uninstalled, and the installation of one or more new language packs were not successful.

System action

Processing continues.

User response

Check the deployment trace file on the client workstation for specific language pack information.

ANS4267I The deployment manager failed to install the hardware plugin package.

Explanation

The previous package was uninstalled. The installation of the new hardware plugin package failed.

System action

Processing stops.

User response

Check the deployment trace file on the client workstation.

ANS4268I The deployment manager failed to install the journal-based backup package.

Explanation

The previous journal-based backup package was uninstalled. The new journal based backup package installation failed.

System action

Processing stops.

User response

Check the deployment trace file on the client workstation.

ANS4269W The deployment manager is stopping the scheduler or the CAD processes.

Explanation

Before deploying the new client, the deployment manager must stop the scheduler and CAD processes. After the deployment, the processes must be restarted.

System action

Processing continues.

User response

The client scheduler is interrupted during the deployment.

ANS4270I The deployment manager and the new client installation packages were downloaded to directory: *file name*.

Explanation

The download directory contains everything required to complete the new client deployment. Deployment log and trace files can be found in the log/ subdirectory.

System action

Processing continues.

User response

Obtain log and trace files from the download directory for problem determination. The files are found within the log/ sub-directory.

ANS4271E

The deployment package is missing one or more required installation image files.

Explanation

The client deployment package might not have been imported correctly to the server. It is possible that the deployment package is not retrieved completely to the client computer, due to a lack of disk space.

System action

Processing stops.

User response

Ensure that client packages are available on the server and there is sufficient disk space on the client computer. Check the backup-archive client error log file for more detailed error messages.

ANS4272E The processor type of the package: package processor type does not match the current client: system processor type.

Explanation

The processor type supported by the client package that you want to deploy does not match the processor type of the workstation that you are trying to deploy the client to. It is not always possible for the deployment manager to connect to the server and report the error.

System action

Processing stops.

User response

Verify that you are using the correct client package for the processor architecture of the computer that you want to upgrade. Then restart the deployment.

ANS4273E The deployment manager detected a journal based backup (JBB) client on the workstation where it needs to deploy the Backup-Archive Client.

Explanation

An attempt was made to deploy the Backup-Archive Client to a workstation that already has the JBB client installed. On some platforms, the Backup-Archive Client cannot be deployed to a workstation that has the JBB client installed.

System action

Processing stops.

User response

Uninstall the JBB client and reschedule the Backup-Archive Client deployment.

ANS4274E The deployment manager cannot stop the scheduler or the CAD processes.

Explanation

The deployment manager tried to shut down the Backup-Archive Client scheduler or CAD processes but the Backup-Archive Client might be busy with other tasks.

System action

Processing stops.

User response

Reschedule the Backup-Archive Client deployment.

ANS4275E	The deployment manager cannot
	restart the scheduler or the CAD
	processes.

Explanation

Before exiting, the deployment manager could not restart the Backup-Archive Client scheduler or CAD processes. The deployment manager stopped the processes prior to the client upgrade.

System action

Processing continues.

User response

Log on to the Backup-Archive Client workstation and check the error log file. If you have set environment variables make sure they are not defined using relative path.

ANS4276E The deployment manager cannot obtain information about the scheduler or the CAD processes.

The deployment manager needs process information in order to stop and restart the Backup-Archive Client scheduler or CAD processes.

System action

Processing stops.

User response

Log on to the Backup-Archive Client workstation and check the error log file and the deployment manager error log file.

ANS4277E The target operating system version *target operating system* does not meet the minimum required version *minimum required version*

Explanation

The operating system version is earlier than the version required by the automatic deployment package.

System action

The deployment is canceled.

User response

Ensure that the version being deployed is supported by the target operating system.

ANS4278E The deployment manager cannot obtain information about the Logical Volume Snapshot Agent (LVSA).

Explanation

The deployment manager needs to determine whether an LVSA is installed on the client workstation.

System action

Processing stops.

User response

Log on to the Backup-Archive Client workstation and check the error log file and the deployment manager error log file.

ANS4280E	Automatic client deployment is not
	allowed on the client workstation.

Explanation

One or more of the running client services include AUTODEPLOY = NO in the option file.

System action

Processing stops.

User response

Change the AUTODEPLOY option on the client and reschedule the client deployment.

ANS4281E The update manager cannot remove the TIVsmCapi package from non-global zone(s): *zone name*.

Explanation

APAR IC57433 prevents the removal of the TIVsmCapi package on Solaris on a sparse-root, non-global zone if uninstalling is done from the global zone.

System action

Processing stops.

User response

Manually uninstall the IBM Storage Protect client directly from the non-global zones and reschedule the deployment.

ANS4282E Sparse-root non-global zone(s) were found with IBM Storage Protect Backup-Archive Client that was installed from the non-global zone: *zone names*.

Explanation

One or more non-global zones are sharing the /usr file system with the global zone. The IBM Storage Protect Backup-Archive Client is installed in the global zone with the -G parameter and also installed manually in the non-global zone(s). You cannot update the IBM Storage Protect Backup-Archive Client in the global zone because it will update the version of GSKit that is shared with the sparse-root non-global zones that are not part of the automatic deployment.

System action

Processing stops.

Manually upgrade the Backup-Archive Client or install it from the global zone without using the -G parameter. This ensures that you have the same version between the global zone and the sparse-root non-global zones, and you can then deploy the client automatically on all such zones.

ANS4283E There is not enough disk space on *path* to uncompress GSKit packages. Required space: *req_space* bytes; available space: *avail_space* bytes.

Explanation

The deployment manager determined that there is not enough free disk space to uncompress GSKit packages.

System action

Processing stops.

User response

Free up the required amount of disk space and reschedule the automatic client deployment.

ANS4284E The deployment is cancelled because an automatic client deployment task was scheduled for a sparse-root, non-global zone that shares the /usr file system with the global zone.

Explanation

The automatic client deployment task that was attempted is not supported and will be cancelled.

System action

Processing stops.

User response

Install the Backup-Archive Client from the global zone or manually upgrade the Backup-Archive Client.

ANS4285E The update restore operation to an existing virtual machine '*VmName*' failed. The virtual machine is not in power off state.

Explanation

The update restore operation to an existing virtual machine is not supported for a running machine and will be aborted.

System action

Restore aborted.

User response

Turn off the virtual machine and re-run the update restore command.

ANS4290E Only one virtual machine can be selected for restore.

Explanation

Restoring multiple virtual machines is not allowed. Only one virtual machine can be selected for restore.

System action

No processing occurs.

User response

Select only one virtual machine for restore.

ANS4291E Virtual Machine could not be found on VMware server.

Explanation

The backup of virtual machine failed.

System action

The backup of the virtual machine finished with failures. The next virtual machine in the vmlist will be processed. The reason for the failure is written to the local client error log.

User response

Check the local client error log for reason for the failure.

ANS4292E No virtual machine found.

Explanation

No virtual machine found with name or specified in domain option.

System action

Processing stopped.

Specify a correct VM name or domain option.

ANS4293E Backup of VMware vApp 'vApp name' in Organization VDC 'Org VDC name' of organization 'Org name' failed.

Explanation

The vApp backup operation failed. This error message is a summary message and does not contain detailed information.

System action

The configuration information and VMs for the specified vApps are not backed up. Processing continues to the next vApp.

User response

Check the previous messages in the dsmerror.log file for more details about this vApp .

ANS4295W The virtual machine 'vmname' was backed up using the Windows VSS system provider. You must manually revert or delete the shadow copy on the restored volumes or you may experience degraded performance and an outof-space condition.

Explanation

At backup time, application protection was not able to back up the VM within the 10-second VSS limit. Therefore, the Windows VSS system provider was used. If you are restoring the application, the volume will be automatically reverted. However, if you are restoring the entire VM, you must manually revert or delete the shadow copy.

System action

The virtual machine is restored, including the system provider shadow copy.

User response

Verify that the restore was successful, and the data is not corrupt. If the data is not corrupt, you can delete the shadow copy. However, if the data is corrupt, revert the shadow copy to restore data integrity. You can figure out which shadow copy to delete or revert by looking for the dsmShadowCopyID.txt file in the root directory of each restored volume. Then, use the diskshadow delete or revert command.

ANS4296I architecture, schedule-name, domain-name: The Deployment Manager process was started successfully. Deployment Manager Version Information: version

Explanation

The Deployment Manager process was started as a post schedule command. This is the first message from the Deployment Manager. The architecture of the client, schedule name, and domain name are identified at the beginning of the message text.

System action

Deployment Manager continues to process.

User response

None

```
ANS4297W architecture, schedule-name,
domain-name: Client deployment
was completed with warnings:
```

Explanation

This is a generic warning message. It is possible the other messages provide details of the deployment. The architecture of the client, schedule name, and domain name are identified at the beginning of the message text.

System action

The Deployment Manager process completes.

User response

Check the warning messages from the server administration center, the server activity log, or error log on the client computer for more information.

ANS4298E architecture, schedule, new_device_type: The client deployment was cancelled. The previous event causing the cancellation is:

Explanation

This is a generic message that the client deployment was cancelled. The Deployment Manager does not uninstall or update the current client. It is possible the other messages provide details of the deployment. The architecture of the client, schedule name, and domain name are identified at the beginning of the message text.

System action

Processing stops.

User response

Check the warning messages from the server administration center, the server activity log, or error log on the client computer for more information.

ANS4299E architecture, schedule-name, domain-name: The client deployment failed. The previous event causing the failure is: event

Explanation

This is a generic message that the client deployment failed. It is possible that other messages provide details of the failure. The architecture of the client, schedule name, and domain name are identified at the beginning of the message text.

System action

Processing stops.

User response

Check the warning messages from the server administration center, the server activity log, or error log on the client computer for more information.

ANS4300I architecture, schedule-name, domain-name: Client deployment was completed successfully.

Explanation

The Deployment Manager process completes.

System action

Processing stops.

User response

None

ANS4301I IBM Storage Protect detected Microsoft Active Directory Domain Controller on virtual machine 'VM'.

Explanation

The virtual machine contains Microsoft Active Directory Domain Controller.

System action

IBM Storage Protect saved additional information about this virtual machine.

User response

None

ANS4302W IBM Storage Protect failed to detect if Microsoft Active Directory Domain Controller on virtual machine 'VM'.

Explanation

There was an error while checking if the virtual machine contains Microsoft Active Directory Domain Controller.

System action

IBM Storage Protect continues backing up this virtual machine.

User response

Check IBM Storage Protect error log for additional information.

```
ANS4303E The vCloud Director vApp 'vapp-
name' has not been previously
backed up.
```

Explanation

The specified vCloud Director vApp has not been previously backed up, so can not be specified for restore.

System action

The specified vCloud Director vApp is skipped, and the next vApp in the restore list is processed.

User response

Verify the vCloud Director vApp name to be restored, and re-try the operation.

ANS4304I	IBM Storage Protect could not
	detect the IBM Storage Protect
	for Virtual Environments license.

Active Directory Domain Controller will not be protected on VM 'VM'.

Explanation

The virtual machine contains Microsoft Active Directory Domain Controller, but a IBM Storage Protect for Virtual Environments license is not detected. The Domain Controller will not be protected.

System action

Install IBM Storage Protect for Virtual Environments 7.1 or later to protect Active Directory.

User response

None

ANS4305W Backup of VMware vApp 'vApp name' in Organization VDC 'Org VDC name' of organization 'Org name' completed. Some VMs were not backed up. mode: 'Incremental Forever full_or_incr' target node name: 'target_node_name' data mover node name: 'data_mover_node_name' VMs backup status: number of VM backed up out of number of VMs in vApp VMs backed up successfully.

Explanation

The vApp backup operation completed successfully. However, one or more VMs for the specified vApp were not backed up. These VMs will not be created during the restore operation.

System action

Processing continues to the next vApp.

User response

Check the dsmerror.log file for this vApp for more information about this message. Resolve the problem, then try the operation again.

ANS4308E Full VM backup of 'hypervisor' Virtual Machine 'vmname' failed with RC=rc mode=full_or_incr, target node name='target_node_name', data mover node name='data_mover_node_name'

Explanation

The Full VM backup of virtual machine failed.

System action

The full backup of the virtual machine finished with failures. The next virtual machine in the vmlist will be processed. The reason for the failure is written to the local client error log.

User response

Check the local client error log for reason for the failure.

ANS4311E	Full VM restore of ' <i>hypervisor</i> '
	Virtual Machine ' <i>vmname</i> '
	failed with RC= <i>rc</i> target
	node name='target_node_name',
	data mover node
	name=' <i>data_mover_node_name</i> '

Explanation

The Full VM restore of the virtual machine failed.

System action

The full restore of the the virtual machine finished with failures. The next virtual machine in the vmlist will be processed. The reason for the failure is written to the local client error log.

User response

Check the local client error log for reason for the failure.

ANS4313I Rebalance Schedule sched-name Type: balance-type

Explanation

A rebalance operation was requested for the named schedule. A rebalance can be complete or minimal. A Minimal rebalance is performed automatically at the end of each schedule. You can configure a complete rebalance by using the option settings, VMREBALANCESCHEDULEPERIOD and VMREBALANCESCHEDULEONLY.

System action

The rebalance operation begins.

User response

No action is required.

ANS4319E

Rebalance schedule error occurred while processing the timestamp file.

Explanation

An error occurred while a tagged schedule was processing a local timestamp file. The timestamp file will be recreated after the next schedule is run.

System action

The schedule completed.

User response

The timestamp file name is based on the schedule name. It has the format "rebalance_timestamp_schedulename.file" Deleting the file may help. The timestamp file will be recreated after the next schedule is run.

ANS4441E	'fs' is a 'fstype' file system, which
	is not a supported file system type
	for file backup, image backup or
	archive.

Explanation

The specified file system is not supported for any type of backup. IBM Storage Protect does not support backup and archive or image backup for this type of volume.

System action

The file system is skipped. Processing continues with the next file system.

User response

Refer to the IBM Storage Protect client manual for a complete list of supported file systems.

ANS4442E 'VM-Nαme' a backup cannot be created because the virtual machine has assigned disk with duplicate disk identifiers.

Explanation

The client detected that the virtual machine has assigned disk with duplicate disk identifiers. The disk may have been copied. A backup cannot be created on a virtual machine that have duplicate disk identifiers.

System action

The virtual machine is not backuped. Processing continues with the next virtual machine.

User response

Check that the virtual disks has diffrent disk identifiers and update the virtual machine configuration to match any changes to the file system. If the problem persists, contact an administrator of the Hyper-V server.

ANS4443E 'fs' is a CSVFS file system, which is not a supported file system type for file backup, image backup or archive.

Explanation

Microsoft Cluster Shared Volumes File Systems (CSVFS) are NTFS or ReFS volumes that are added to Cluster Shared Volumes. These volumes are intended for Hyper-V and expanded support for SQL, not for regular file data. IBM Storage Protect does not support file level backup and archive or image backup for CSVFS volumes.

System action

The file system is skipped. Processing continues with the next file system.

User response

Refer to the IBM Storage Protect client manual for a complete list of supported file systems.

ANS4446E	A file restore mount operation for
	hypervisor type Virtual Machine
	' <i>vmnαme</i> ' failed. The data center
	node name is ' <i>data center node</i>
	<i>name</i> ', the mount proxy node
	name is ' <i>mount proxy node name</i> '.

Explanation

The file restore mount operation of the virtual machine failed.

System action

The mount of the virtual machine finished with failures.

User response

Review the local client error log for the reason for the failure.

ANS4449E

A cleanup of the file restore mount of hypervisor type Virtual Machine 'vmname' failed. The data center node name is 'data center node name', the mount proxy node name is 'mount proxy node name'.

Explanation

The cleanup of file restore mount operation of the virtual machine failed.

System action

The cleanup of mount of the virtual machine finished with failures.

User response

Review the local client error log for the reason for the failure.

ANS4450E The mount proxy platform is not supported for file restore mount operations.

Explanation

The file restore mount operation failed. The mount proxy platform is unsupported or the IBM Storage Protect Recovery Agent is not correctly installed and configured.

System action

The file restore mount operation failed.

User response

Ensure that the IBM Storage Protect Recovery Agent is installed and configured correctly and run the file restore mount operation from a supported mount proxy platform.

ANS4451E	The Windows iSCSI service is not
	available.

Explanation

The Windows iSCSI service is not available on the mount proxy machine. It is either not started or is not installed or configured correctly.

System action

Processing stops. The file restore mount operation fails.

User response

Ensure that the iSCSI service is up and running on the mount proxy machine.

ANS4900W Schedule '*schedule-name*' has opened a new session with the server.

Explanation

A scheduled event endsbecause of a connection failure. The scheduled event had to be restarted outside its normal startup window to continue the operation.

System action

The scheduled event is completed using more than one session.

User response

None required. If this is a recurrent condition, you may want to check for network problems.

```
ANS4901E The following object contains one
or more unmatched quotation
marks and cannot be processed:
'filespace path filename'.
```

Explanation

The file name in the file list contains unmatched quotes. If a line in the file list begins with a single or double quotation mark this quotation mark is considered to be an opening quotation mark. The corresponding closing quotation mark of the same type must be at the end of the line. If there is no closing quotation mark or the closing quotation mark has been encountered in the middle of the line, it is an invalid input.

System action

The object is skipped.

User response

Correct the specification of the object.

ANS4904E	The instant access operation
	for the ' <i>vmname</i> ' virtual
	machine failed. The target
	node is ' <i>target_node_name</i> and
	the data mover node is
	'data mover node name'.

The instant access operation for the virtual machine failed.

System action

Errors occurred and the instant access operation did not complete.

User response

See the client error log to determine the cause of the failure.

ANS4907E Instant restore of VMware Virtual Machine 'vmname' failed. target node name='target_node_name', data mover node name='data_mover_node_name'

Explanation

The instant restore of the virtual machine failed.

System action

The instant restore of the the virtual machine finished with failures. The reason for the failure is written to the local client error log.

User response

Check the local client error log for reason for the failure.

ANS4910E The cleanup operation for the 'vmname' virtual machine failed. The target node is 'target_node_name' and the data mover node is 'data_mover_node_name'.

Explanation

The cleanup operation for the virtual machine failed.

System action

Errors occurred and the cleanup operation did not complete.

User response

See the client error log to determine the cause of the failure.

ANS4915I	Object increased in size
	during compression: filespace
	pathfilename

Explanation

The file increased in size during compression.

System action

Processing contiues.

User response

None.

ANS4917E	A failure occurred while accessing
	the VMware libraries. The required
	files for the virtual machine
	backup were not found.
	The files are installed only if the
	client is defined as a data mover
	in IBM Storage Protect for Virtual
	Environments.

Explanation

A failure occurred while accessing the VMware libraries for the virtual machine environment.

System action

The backup operation cannot continue.

User response

Install the IBM Storage Protect for Virtual Environments package to use the client to back up virtual machines.

```
ANS4936E The snapshot of virtual machine
'vmname' failed and a snapshot
cannot be attempted again.
```

Explanation

The snapshot of the virtual machine failed with a permanent error. Such as the Hyper-V writer is not responding. Another snapshot attempt will not be made.

System action

The snapshot of the virtual machine finished with an error. Processing continues to the next virtual machine.

Check the Windows event log for the reason for the failure.

ANS4937I Resending file *file* in a new transaction session to recover from the transmission error.

Explanation

None.

System action

The file is resent.

User response

None.

ANS4938I Virtual machine: 'vm-name' disk: 'disk-name' is excluded by size.

Explanation

The option file or command given excluded the disk from backup processing.

System action

The disk is not processed.

User response

If the disk is intentionally excluded, then this message is expected behavior. Otherwise modify the command or option file to include the disk.

ANS4942E The file specification '*string*' is invalid.

Explanation

The operating system indicated that the file specification is invalid. One possible reason is that the file specification contains unrecognized characters. Another possible cause is incorrect use of quotation marks in the file specification.

System action

Processing stopped.

User response

Enter a correct file specification as described in the Using the Backup-Archive Client book for the particular operating system. Ensure that the file specification contains valid characters. Verify correct use of quotation marks for specifications that contain blanks spaces. If multiple file specifications are used, make sure that any use of quotation marks does not cause the file specifications to be treated as a single file specification.

ANS4944I Virtual machine: '*vm-name*' disk: '*disk-name*' is excluded by user.

Explanation

The option file or command given excluded the disk from backup processing.

System action

The disk is not processed.

User response

If the disk is intentionally excluded, then this message is expected behavior. Otherwise modify the command or option file to include the disk.

ANS4946W Warning: virtual machine: 'vmname' disk: 'disk-name' excluded by user, was not found.

Explanation

The specified virtual disk does not exist on the virtual machine.

System action

Processing continues.

User response

Use the "dsmc backup vm ..." command with the -preview option to display a listing of the disk labels which exist on the virtual machine. Since the disk was specified to be excluded from the backup, the backup will continue. However it is possible that a disk will included in the backup which was not desired, check the spelling of the disk label, and correct the disk label if an undesired disk is now included in the backup operation.

ANS4947E Error: virtual machine: '*vm-name*' disk: '*disk-name*' included by user, was not found.

Explanation

The specified virtual disk does not exist on the virtual machine.

System action

Processing stops.

User response

Use the "dsmc backup vm ..." command with the -preview option to display a listing of the disk labels which exist on the virtual machine. Check the spelling of the disk label and correct the disk label and then retry the 'backup vm' operation.

ANS4948E A specified virtual disk was not found on the virtual machine.

Explanation

You must specify a virtual disk label name which exists on the virtual machine.

System action

Processing stops.

User response

For a backup operation, use the "dsmc backup vm ..." command with the -preview option to display a listing of the disk labels which exist on the virtual machine. For a restore operation, use the "dsmc query vm ..." command with the -detail option to display a listing of the disk labels which exist on the virtual machine backup. Check the spelling of the disk label and correct the disk label and then retry the operation.

ANS4972W	File server <i>file-server-name</i> has
	been upgraded to Data ONTAP
	version
	'version.modifcation.submodificati
	on'. This version does not support
	unicode file names for snapshot
	difference incremental backup.
	Upgrade to a version that supports
	unicode file names as soon as
	possible.

Explanation

The file server has been upgraded from a version that supports unicode file names for incremental backup using snapshot difference to a version that does not. If you have upgraded from Data ONTAP version 7.3.3 (or later) to 8.0, you lose the ability to back up files with unicode file names when performing snapshot difference incremental backup.

System action

Processing continues. However, files with unicode names are not backed up.

User response

Upgrade to a version that supports unicode file names as soon as possible. If you have upgraded from Data ONTAP version 7.3.3 (or later) to 8.0, upgrade to 8.1 (or later). If it is not possible to upgrade at this time, you can suppress this warning message by renaming the file space on the IBM Storage Protect server and performing a snapshot difference incremental backup.

ANS4973E	An error occurred accessing NTFS security information for
	file 'filespace namepath-namefile- name'

Explanation

An access denied error occurred while attempting to access NTFS security info rmation.

System action

The object is skipped.

User response

See your system administrator or bypass the failing check by using SkipNTSecu rity option.

ANS4974E Error processing 'filespace namepath-namefile-name': a required NT privilege is not held.

Explanation

The user account running IBM Storage Protect does not possess a required NT user right/pr ivilege for performing the current operation.

System action

The object is skipped.

User response

Your system administrator has the authority to grant the needed privilege.

ANS4987E Error processing 'filespace namepath-namefile-name': the object is in use by another process

The specified file is being used by another process. You tried to read from or write to a file that is currently being used by another process.

System action

File skipped.

User response

Ensure that the file is not locked by another process. If the file is not locked, retry the command.

ANS4988W File '*filespace namepath-namefilename*' is currently unavailable on server and has been skipped.

Explanation

You tried to restore or retrieve a file that is currently not available from the IBM Storage Protect server. This is most likely a temporary condition.

System action

IBM Storage Protect cannot restore or retrieve the file.

User response

Try to restore or retrieve the file again after the file becomes available on the server. If the problem persists, see your IBM Storage Protect administrator for assistance.

ANS4989E Error processing 'filespace namepath-namefile-name': the directory is in use by another process. All objects in the directory and any of its subdirectories are skipped.

Explanation

The specified directory is being used by another process. You tried to read from or write to a directory that is currently being used by another process. The objects contained in the directory and its subdirectories are not backed up.

System action

Processing stopped for that directory. If other files and directories were also specified in this backup, they are processed

User response

Ensure that you specified the correct directory name, correct the permissions, or specify a new location.If the directory name is correct, retry the backup when no process has exclusive use of the directory.

ANS4991I	Application Type Application
	Message Id Application Message

Explanation

This is a message sent by the application you are currently running with IBM Storage Protect.

System action

IBM Storage Protect logs the application message.

User response

Refer to the documentation for the application that you are using.

```
ANS4992W Application Type Application
Message Id Application Message
```

Explanation

This is a message sent by the application you are currently running with IBM Storage Protect.

System action

IBM Storage Protect logs the application message.

User response

Refer to the documentation for the application that you are using.

```
ANS4993E Application Type Application
Message Id Application Message
```

Explanation

This is a message sent by the application you are currently running with IBM Storage Protect.

System action

IBM Storage Protect logs the application message.

User response

Refer to the documentation for the application that you are using.

ANS4994S	Application Type Application
	Message Id Application Message

This is a message sent by the application you are currently running with IBM Storage Protect.

System action

IBM Storage Protect logs the application message.

User response

Refer to the documentation for the application that you are using.

ANS4997E Error processing 'filespace namepath-namefile-name': file system quota reached condition no space left.

Explanation

No more files can be restored or retrieved because the quota of the destination file system has been reached.

System action

The client prompts you for action:

- · Retry this object
- · Skip this object
- Abort the action

User response

Select the appropriate action for this object. Create some free space or increase the quota on the destination file system before you retry the operation. Another option is to restore or retrieve the file to another file system.

ANS4998E Link information for file '*filename*' could not be obtained: access to the object is denied.

Explanation

Access to the specified file link is denied. You tried to read information for file link and you do not have access permission for this object.

System action

Processing of System State stops.

User response

Try the operation again. If the problem persists, contact IBM technical support for additional assistance.

ANS4999I 1

The following message was too long to log to the server: 'shortened message with message number'

Explanation

The message text and inserts are too large to send to the server in the available internal buffer.

System action

The *message number* message is written to the local client error log, then shortened and sent to the server as a part of this message. The message is reduced in length by substituting '...' in the middle of the original message.

User response

The message referred to has been shortened, but describes the error that occurred. See the documentation for that message for more information.

ANS5003S The management class assigned to directories does not exist.

Explanation

The management class named on the DIRMC option does not exist in your assigned policy set on the server. The error log contains an entry showing the invalid management class name.

System action

processing stops.

User response

Remove the current DIRMC option from the client options file, then run DSMC QUERY MGMTCLASS -DETAIL to view information about available management classes. Make sure the management class you select has a backup copy group. If you have more than one IBM Storage Protect server, make sure you are connecting to the correct server. If you are unable to find a suitable management class, contact your IBM Storage Protect administrator for further assistance.

ANS5004S There is no backup copy group in the management class used for directories. See the error log.

Explanation

The DIRMC option names a management class that contains no backup copy group.

System action

processing stops.

User response

Remove the current DIRMC option from the client options file, then run DSMC QUERY MGMTCLASS -DETAIL to view information about available management classes. Make sure the management class you select has a backup copy group. If you have more than one IBM Storage Protect server, make sure you are connecting to the correct server. If you are unable to find a suitable management class, contact your IBM Storage Protect administrator for further assistance.

ANS5006W The policy set does not contain any backup copy groups. The process is unable to continue the backup.

Explanation

You tried to back up the files using a policy set that contained no backup management information.

System action

The process did not back up the files.

User response

See your IBM Storage Protect administrator for assistance in associating your node with a policy set containing a management class that has a backup copy group. Then try the operation again.

ANS5007W The policy set does not contain any archive copy groups. IBM Storage Protect is unable to continue the archive.

Explanation

You tried to archive the files using a policy set that contains no archive management information.

System action

IBM Storage Protect did not archive the files.

User response

See your IBM Storage Protect administrator for assistance in associating your node with a policy set containing a management class that has an archive copy group. Then try the operation again.

ł

Explanation

You entered a password that was incorrect.

System action

IBM Storage Protect cannot connect to the server without the correct password.

User response

Reenter the password, or ask your system administrator for the current password.

ANS5009W New password entries are not the same

Explanation

During the change password, update password, or open registration dialog, the two entries for the new password were not the same.

System action

The password was not changed on the server.

User response

Backspace over both of the new passwords and reenter them, ensuring that they match.

ANS5011I Backup stopped by user

Explanation

You requested to stop the backup operation.

System action

Backup stopped.

User response

Continue with normal operations.

ANS5012E Server out of backup data storage space

Explanation

The server ran out of space in its backup data storage.

System action

IBM Storage Protect cannot complete the requested backup operation. Any files displayed on the lower half of the backup activity panel were successfully backed up.

See your system administrator.

ANS5013E	Not enough memory for backup
	operation

Explanation

IBM Storage Protect cannot allocate memory for the specified backup operation.

System action

IBM Storage Protect cannot complete the requested operation.

User response

Close all unneeded applications and retry the operation. Reducing the scope of queries and the amount of data returned might also help, or see your system administrator.

ANS5014I Backup completed

Explanation

The backup was completed.

System action

IBM Storage Protect backed up the files.

User response

Continue with normal operations.

ANS5015I

Explanation

You requested to stop the restore operation.



Attention: If you were restoring files with "overwrite" option specified, the file you restored last can be damaged (partially overwritten).

Restore stopped by user

System action

Restore stopped.

User response

Continue with normal operations.

ANS5016E

Not enough memory for the requested restore operation.

Explanation

Not enough memory is available for the requested restore operation.

System action

Processing stops.

User response

Close all unneeded applications and retry the operation. Reducing the scope of queries and the amount of data returned can also help, or see your system administrator.

ANS5017I Restore completed

Explanation

A restore was completed.

System action

IBM Storage Protect restored the files.

User response

Continue with normal operations.

ANS5018E Not enough memory for archive operation

Explanation

The client cannot allocate memory for the requested archive operation.

System action

Processing stops.

User response

Close all unneeded applications and retry the operation. Reducing the scope of queries and the amount of data returned might also help, or see your system administrator.

ANS5019I Archive stopped by user

Explanation

You requested to stop the archive operation.

System action

Archive stopped.

Continue with normal operations.

ANS5020E The IBM Storage Protect server is out of archive data storage space.

Explanation

The server ran out of space in its archive data storage.

System action

Client cannot complete the requested archive operation.

User response

Report the problem to your IBM Storage Protect system administrator, who can allocate more resources to archive storage.

ANS5021I Archive completed

Explanation

An archive was completed.

System action

IBM Storage Protect archived the files.

User response

Continue with normal operations.

ANS5022I Retrieve stopped by user

Explanation

You requested to stop the retrieve operation.



Attention: If you were retrieving files with "overwrite" option specified, the file you retrieved last can be damaged (partially overwritten).

System action

Retrieve stopped.

User response

Continue with normal operations.

ANS5023E Not enough memory for retrieve operation

Explanation

The process in which the program runs has exceeded the maximum allocated memory.

System action

Processing ends.

User response

Close all unneeded applications and retry the operation. Reducing the scope of queries and the amount of data returned might also help, or see your system administrator.

ANS5024I Retrieve completed

Explanation

A retrieve was completed.

System action

IBM Storage Protect retrieved the files.

User response

Continue with normal operations.

ANS5025E	The node name contains invalid
	characters.

Explanation

The specified node name has invalid characters.

System action

Current operation has been cancelled.

User response

Retry with another node name that has valid characters.

ANS5026W MatchAllChar and MatchOneChar options MUST precede Include/Exclude options

Explanation

The MatchAllChar and MatchOneChar options must precede any include-exclude options.

System action

Current application ends

Move the MatchAllChar and MarchOneChar options before any include-exclude options.

ANS5027W Objects of different types cannot be backed up at the same time.

Explanation

Backing up objects of different types at the same time is not allowed in certain scenarios. For example, backing up Hyper-V and VMware virtual machines at the same time is not possible.

System action

No processing takes place.

User response

Select objects of the same type to perform backup operation.

ANS5028I	Successful completion
----------	-----------------------

Explanation

The operation successfully completed.

System action

None.

User response

None.

ANS5029E This operation cannot continue due to an error on the IBM Storage Protect server. See your IBM Storage Protect server administrator for assistance.

Explanation

The IBM Storage Protect server encountered an error condition that prevents the IBM Storage Protect client operation from continuing. Your IBM Storage Protect server administrator can review the IBM Storage Protect server activity log for more details about the error.

System action

The processing stopped.

User response

Contact your IBM Storage Protect server administrator for assistance. The administrator can review the IBM Storage Protect server activity log for further information about the conditions that lead to this error.

ANS5030E No objects on server match query

Explanation

No objects on the server match the query operation being performed.

System action

The processing stopped.

User response

Ensure the names are properly entered.

ANS5031E	Client aborted transaction	

Explanation

The client system ended the operation with the server and ended the current transaction.

System action

The processing stopped.

User response

Restart the session.

ANS5032W Active object not found

Explanation

An attempt was made to expire an object, but the server was unable to find an active backup version of the object. This message is preceded by message ANS1228E which specifies the object name. For instance, this message could be issued if two separate client processes are backing up the same file system at the same time. If one of the processes expires a file, then the server will make that file inactive. If the second process subsequently attempts to expire that same file, the server will not find an active version of the file, so the second process will issue this message for that file.

System action

The object is not expired. Processing continues with the next object..

Review the console output, schedule log, or error log and locate the ANS1228E message that immediately precedes this message. ANS1228E will identify the object that could not be expired. Examine the conditions under which the problem occurred and assess whether those conditions explain the occurrence of this message. For example, this message could appear if multiple instances of the client were attempting to back up the file system concurrently. If the reason this message occurred can not be determined and the message occurs when the operation is tried again, then contact support for further assistance. Also try searching for this message number on http://www.ibm.com for possible solutions.

ANS5033E Server has no data for the object.

Explanation

Server tried to do a restore or retrieve on an object that has no data associated with it. If a corrective action is possible, it is with the server.

System action

Server ends the current operation.

User response

Ask the administrator to check the activity log for any messages related to this error that might help identify the problem.

ANS5034E You entered an incorrect password.

Explanation

You entered an incorrect current password or you entered a new password that does not fulfill the password length requirements set on the server.

System action

The processing stops.

User response

Retry the session with the correct password. If this fails or you have forgotten your password, ask the administrator to assign a new password.

ANS5035E Node is in use.

Explanation

The node you are running on is in use by another operation on the server. This might be from another client or from some activity on the server.

System action

The processing stopped.

User response

Retry the operation, or see your system administrator to see what other operations are running for your node.

ANS5036E Expiration date must be greater than today's date

Explanation

Archive expiration date is too low, the date must be greater than today's date.

System action

The current operation is canceled.

User response

Retry archiving the file with an expiration date that is higher than today's date.

ANS5037W The requested data is offline

Explanation

For the restore or retrieve operation, one or more of the requested files must be recalled from offline storage media (generally tape). The wait time depends on your site's offline storage management policies.

System action

CLient waits for offline storage media to become available and then continues.

User response

None.

```
ANS5038E Object too large for server limits.
```

Explanation

The object is too large. The configuration of the server does not have any data storage space that accepts the object.

System action

File skipped.

User response

See your system administrator to determine the maximum file (object) size for which your site's server is configured.

ANS5039E Server out of data storage space.

Explanation

The server does not have any space available to store the object.

System action

Ended the current operation.

User response

You can take any of the following actions:

- For client, set COMPRESSALWAYS=NO and COMPRESSIon=YES in the options file (DSM.OPT), then the file will be resent uncompressed if it grows during compression.
- Request the system administrator to add space to the storage pool.
- The system administrator can also turn off disk caching in the disk storage pool, and issue MOVE DATA commands to each disk pool volume to clear out the cached bitfiles.

ANS5040E Server media mount not possible.

Explanation

Server media mount not possible. The server timed out waiting for a mount of an offline volume.

System action

File skipped.

User response

Retry later when server volumes can be mounted. Ensure that the MAXNUMMP (maximum number of mount points) defined on the server for this node is greater than 0.

ANS5041E Size estimate exceeded.

Explanation

The total amount of data for a backup or archive operation exceeds the estimated size originally sent to the server for allocating data storage space. This happens when many files are growing by large amounts while the backup or archive operation is in session.

System action

Processing stopped.

User response

Retry the operation. If the problem continues, check what other processes are running on the client machine that are generating large amounts of data. Disable those operations while the backup or archive operation is taking place.

ANS5042E	File data is currently unavailable
	on the IBM Storage Protect server

Explanation

The IBM Storage Protect client was trying to restore or retrieve data that is currently unavailable on the IBM Storage Protect server. Possible causes are:

- Data is corrupted at the IBM Storage Protect server
- The IBM Storage Protect server encountered a read error
- File is temporarily involved in a reclaim operation at the server
- The IBM Storage Protect requested a tape volume that is unavailable. Typical reasons for a volume to be unavailable: a disk volume is offline, the volume is marked unavailable due to an I/O error, or a tape volume is checked out of the tape library.

System action

Processing stopped.

User response

Try the operation again at a later time. If the problem continues, contact your IBM Storage Protect server administrator for further assistance. The administrator can review the IBM Storage Protect server activity log for messages related to the problem.

ANS5043W Unexpected retry request. The server found an error while writing the data.

None.

System action

The client retries the operation.

User response

None.

ANS5044E Session rejected: All server sessions are currently in use.

Explanation

Server has all available sessions in use and cannot accept a new one at this time.

System action

Server canceled the current operation.

User response

Retry the operation. If the problem continues, see your system administrator to increase the number of concurrently active sessions to the server.

ANS5045E The session is rejected. Your password has expired.

Explanation

Your password has expired.

System action

Server canceled the current operation. You are not allowed to connect to the server until the password is updated.

User response

Update your password. You may use the SET PASSWORD command, or have the administrator update your node.

ANS5046E

Session rejected: Unknown or incorrect node ID entered

Explanation

The node name you entered is not known by the server, or you are attempting to access a file migrated to a different node.

System action

The current operation is canceled. You are not allowed to connect to the server until your node name is registered with the server. If attempting to access a migrated file, your node name must be the same node which migrated the file.

User response

Ensure that you entered your node name correctly. If yes, see your system administrator. Verify that the server is using closed registration and that your node name is registered with the server.

```
ANS5047E Session rejected: Duplicate ID
entered. Node already logged onto
server
```

Explanation

Another process using this node name is active with the server.

System action

Cannot connect to the server. Canceled the current operation.

User response

Ensure that your node name is unique to the server so that it cannot be used by another person. See your system administrator to identify the owner of that node name.

ANS5048E Please choose a filespace.The filespace to delete/set access cannot be found.

Explanation

The filespace to delete cannot be found.

System action

The system returns to the calling procedure.

User response

Verify the filespace name.

ANS5049E Session rejected: The server is disabled

Explanation

The server is in a disabled state and cannot be accessed for normal activity.

System action

Canceled the current operation.

User response

Retry the operation after the server returns to an enabled state. If the problem continues, see your system administrator.

ANS5050E The server is not configured to allow open registration.

Explanation

No authorization. Registration is required by your system administrator. The server is not configured to allow open registration.

System action

Session not started.

User response

You must obtain a node and password from your system administrator.

ANS5051S Session rejected: the client code is down-level

Explanation

The server version and your client version do not match. The client code is downlevel.

System action

The current operation is canceled.

User response

See your system administrator to see what version to run for your location.

ANS5052E Session rejected: Downlevel server code version.

Explanation

The server version and your client version do not match. The server code is downlevel.

System action

The current operation is canceled.

User response

See your system administrator to see what version to run for your location.

ANS5053W The operation was stopped by the user.

Explanation

The operation was stopped at the request of the user. This usually occurs when the 'Q' key is pressed two times.

System action

Processing stopped.

User response

None.

ANS5054E	The operating system refused a
	request for memory allocation.

Explanation

The client requires access to memory in order to store information as processing proceeds. In this case, more memory was requested than the operating system would allocate. Possible reasons include:

- The system is low on memory.
- The process in which the program runs has exceeded the maximum allocated memory.
- Some other error condition occurred. No memory is available.

System action

Client cannot complete the requested operation.

User response

Close all unneeded applications and try the operation again. If the operation still fails, try dividing the task into several smaller units. For example, if a file specification contains several high-level directories, run the task serially for each directory. If the task is an incremental backup, use the option "memoryefficientbackup=yes".

ANS5055E File not found during Backup, Archive or Migrate processing. No file specification entered.

The file being processed for backup, archive or migrate no longer exists on the client. Another process deleted the file before it could be backed up, archived or migrated.

System action

File skipped.

User response

None.

ANS5056E The specified directory path could not be found.

Explanation

An invalid or unreachable directory path was specified.

System action

Processing stopped.

User response

Try the operation again using a valid directory path.

ANS5057E Access to the specified file or directory is denied.

Explanation

Access to the specified file or directory is denied. You tried to read from or write to a file and you do not have access permission for either the file or the directory.

System action

Processing stopped.

User response

Ensure that you specified the correct file or directory name, correct the permissions, or specify a new location.

ANS5058E No file handles available

Explanation

All file handles for your system are currently in use. No more are available.

System action

Processing stopped.

User response

Either free some file handles by ending other processes, or modify your system setup to allow for more files to be open at the same time.

ANS5059E The file exists and cannot be overwritten.

Explanation

The file being restored or retrieved exists and cannot be overwritten due to lack of authority or access permissions.

System action

The file is skipped.

User response

Verify that you have sufficient access permissions to overwrite the file, then try the operation again. If the problem persists, contact your system administrator or administrator for further assistance.

ANS5060E Invalid parameter passed.

Explanation

The system encountered an internal program error due to an invalid parameter.

System action

The system returns to the calling procedure.

User response

Ask your service representative to check the error log.

ANS5061E	An invalid file handle passed. Report how you got this system
	error.

Explanation

An internal system error occurred. A file operation failed because of an invalid file handle.

System action

Processing stops.

User response

Try the operation again. If the failure persists, obtain a service trace that captures the problem and contact technical support for additional assistance. Your administrator can help you configure the trace.

352 IBM Storage Protect: Client Messages and Application Programming Interface Return Codes

ANS5062E Disk full

Explanation

Operation has stopped because the destination disk is full.

System action

Processing stopped.

User response

Free up disk space and retry the operation

ANS5083E Drive specification contains wildcard character.

Explanation

Drive name shouldn't contain wildcard character.

System action

Wildcarded objects skipped.

User response

Use valid drive specification.

ANS5091S The IBM Storage Protect server does not currently have space in the storage pool for this file. This might be a temporary condition.

Explanation

This message is typically issued when the storage pool in which the data is being placed does not have sufficient to store the data, but that the space will be available soon. For example, a storage pool migration may free up sufficient space to store the data.

System action

Process ends.

User response

This is possibly a temporary condition. Try the operation again at a later time. If the error persists, contact your IBM Storage Protect administrator, who can examine server console and error logs to locate the cause of the problem.

ANS5092S	Server out of data storage space.
----------	-----------------------------------

Explanation

The server does not have any more space available to store the object.

System action

IBM Storage Protect ended the current operation.

User response

Report to your system administrator that a storage pool on the server is full.

ANS5093S SLM_LICENSE_EXCEEDED: The client licenses for IBM Storage Protect are exceeded. See your IBM Storage Protect administrator.

Explanation

Adding a new enrollment will exceed the product license count for this IBM Storage Protect server.

System action

The client enrollment or connection request ends.

User response

See your IBM Storage Protect administrator to delete unused enrollments or negotiate an increase in the number of allowed licenses for your server.

ANS5094E Session Rejected. Sufficient server memory is not available.

Explanation

The server does not have enough memory to allow your client to establish a connection with the server.

System action

Session was not started.

User response

Retry later or see your system administrator.

ANS5122E The specified filespace does not exist on the server. The filespace might have been deleted by another client or an administrator.

Explanation

The specified filespace does not exist on the server. Your administrator might have already deleted the filespace or another client using your client's node name might have deleted it.

System action

IBM Storage Protect ends the current operation.

User response

The filespace you selected does not exist any more. See your IBM Storage Protect administrator for help in finding how the filespace was deleted.

ANS5123S Open registration failed because the specified node name is already defined in the server.

Explanation

Open registration failed because a node is defined on the server with the same name.

System action

Current operation has been cancelled.

User response

Retry with another node name.

ANS5124S Open registration failed because there is no default domain.

Explanation

Open registration failed because a default policy domain does not exist in which to place your node. A default policy domain is required to fully support open node registration.

System action

Current operation has been cancelled.

User response

See your IBM Storage Protect administrator for assistance in registering your node.

ANS5125S	Open registration failed because
	an invalid node name was
	specified.

Explanation

Open registration failed because the specified node name has invalid characters.

System action

Current operation has been cancelled.

User response

Retry with another node name that does not have any invalid characters.

ANS5126S	Filespaces with duplicate names
	are not supported. Unmount the
	duplicate file space.

Explanation

The selected file space has a duplicate volume label. Because IBM Storage Protect uses the volume label to keep track of backup/archive information, it cannot back up or archive files from a file space with a duplicate volume label.

System action

IBM Storage Protect cannot select the volume.

User response

If the file space needs to be available to the system, exit IBM Storage Protect, and assign a volume label to the file space. Restart the process and retry the operation. Otherwise, unmount the duplicate file space.

ANS5127I IBM Storage Protect has detected an incomplete setup! The system options file 'dsm.sys' was not found, while the client options file '*file-path*' exists! The wizard will guide you through the configuration process of the initial basic IBM Storage Protect client options files replacing your current option file. Would you like to continue?

Explanation

IBM Storage Protect has detected an incomplete setup. The system options file, dsm.sys, was not found. Additionally, a user options file, dsm.opt, was found. To complete the configuration the configuration wizard will create dsm.sys and replace dsm.opt with minimal settings.

System action

IBM Storage Protect may stop

If the current version of dsm.opt is needed, rename the file and restart IBM Storage Protect. If the current version is not needed, select yes and allow IBM Storage Protect to replace the file.

ANS5128E The management class for this file did not have a backup copy group.

Explanation

For backup operations, a file may only be bound to a management class that has a backup copy group.

System action

IBM Storage Protect did not back up the file.

User response

See your IBM Storage Protect system administrator for assistance in finding a management class with the required copy group. The administrator may also define such a management class for you.

ANS5129E The management class for this file did not have an archive copy group specified.

Explanation

For archive operations, a file may only be bound to a management class that has an archive copy group.

System action

The file was not archived.

User response

See your IBM Storage Protect system administrator for assistance in finding a management class with the required copy group. The administrator may also define such a management class for you.

ANS5130W No filespaces selected for deletion

Explanation

You requested a deletion operation without selecting a client domain.

System action

IBM Storage Protect cannot perform a deletion without a domain selected.

User response

Select the volumes you want to delete and retry the operation.

ANS5132I Filespace deletion canceled by user

Explanation

You requested to cancel the filespace deletion operation.

System action

The filespace deletion operation stopped.

User response

Continue with normal operations.

ANS5133I Filespace 'filespace' was deleted
--

Explanation

The specified *filespace* was successfully deleted.

System action

IBM Storage Protect deleted the filespace.

User response

Continue with normal operations.

ANS5134E	Unable to delete the filespace because this node does not have
	permission to delete archived or backed up data.

Explanation

You tried to delete a filespace that you do not have permission to access.

System action

Processing stopped.

User response

Ensure that you specify the correct filespace, or specify a filespace you have access to.

ANS5135I Archive delete stopped by user

Explanation

You requested to stop the archive delete operation.

System action

Archive delete stopped.

User response

Continue with normal operations.

ANS5138I Archive delete completed

Explanation

An archive delete was completed.

System action

IBM Storage Protect deleted the archived files.

User response

Continue with normal operations.

ANS5139E Your node does not have permission to delete archived files.

Explanation

Your node is registered at the server with the ARCHDELETE option set to 'NO'. Therefore your node is not allowed by the server to delete archived files.

System action

Archived files were not deleted.

User response

See your IBM Storage Protect system administrator. The administrator has authority to delete archived files, and can also grant that authority to your node.

ANS5145W Server cannot restart the last restore request. Do you want to restore without restart?

Explanation

The restart restore token has expired. The server cannot restart the restore from where it last ended.

System action

Processing stopped; waiting for user intervention.

User response

Retry the request without restart or abort the request.

ANS5146W

You cannot perform this operation while accessing data for another node. Do you wish to switch back to accessing your own node?

Explanation

The user cannot perform the selected operation while accessing another users data.

System action

Processing stopped; waiting for user intervention.

User response

Answer "Yes" to switch back to accessing the server as the original node.

The server needs to do a one-
time conversion of your archive
data before you can continue. This
operation may take a long time,
and cannot be canceled once it has
started. Are you willing to wait for
the conversion to complete?

Explanation

The server must do a conversion of the archive data before continuing. The conversion could take a long time, and cannot be canceled once it is started.

System action

Processing stopped; waiting for user intervention.

User response

Answer "Yes" to start the archive data conversion. If you answer "No", the current operation will be canceled.

```
ANS5150E An active restore for the same
source file specification exists.
Unable to continue with this
request.
```

Explanation

Currently, there is an active restore for the same source file specification. Another restore of the same source file specification cannot be started.

System action

The requested restore fails.

Start another restore with a different source file specification.

ANS5151S This node currently has a pending restartable restore session. The requested operation cannot complete until this session either completes or is canceled.

Explanation

This operation can not be completed because a restartable restore session is pending. The operation is not allowed because the restartable session and the current operation affect the same file space.

System action

IBM Storage Protect ended the current operation.

User response

Issue the Query Restore command to view a list of your restartable restore sessions in the server database. Issue the Cancel Restore command to cancel any unneeded restartable restore sessions.

ANS5152S Session Rejected: The server is not licensed for this platform type. See your IBM Storage Protect administrator.

Explanation

The server license governs the types of client that can connect to it. The license for this server does not include the requesting client type.

System action

The client enrollment or connection request ends.

User response

See your IBM Storage Protect administrator who must upgrade the server license to accept your client type.

ANS5153E Session Rejected: The server does not allow a signon as a Unicode enabled client.

Explanation

The client cannot establish a connection to the server because of a unicode enabling mismatch between server and client.

System action

Session was not started.

User response

See your system administrator immediately.

ANS5154I File is implicitly excluded

Explanation

You tried to back up or migrate a file that is implicitly excluded.

System action

IBM Storage Protect will not back up or migrate an implicitly excluded file.

User response

None.

ANS5155E	The valid password is not
	available. The IBM Storage Protect
	administrator for your system
	must run IBM Storage Protect and
	enter the password to store it
	locally.

Explanation

The file containing the stored password for the specified server is unavailable.

System action

Process ends.

User response

The system administrator for your system must set and store a new password.

```
ANS5158S Filespace deletion is in progress.
Try again later.
```

Explanation

The filespace is in the process of being deleted.

System action

IBM Storage Protect cannot complete the requested operation.

Try the operation again later. If the filespace was being deleted, it could take awhile for it to complete. If the problem continues, report the problem to your system administrator.

ANS5164E Backup or archive of drives with duplicate volume labels is not allowed.

Explanation

You tried to back up or archive a drive that has a duplicate volume label. Because IBM Storage Protect uses the volume label to keep track of backup or archive information, it cannot back up or archive files from a drive with a duplicate volume label.

System action

IBM Storage Protect cannot select the drive for backup or archive operations.

User response

If the volume needs to be available to the system, exit IBM Storage Protect and assign a unique volume label to the drive. Restart IBM Storage Protect and try the operation again.

ANS5165E Drive has no volume label. Backup/Archive not allowed.

Explanation

You tried to backup or archive a drive that has no volume label.

System action

IBM Storage Protect rejected the selected drive.

User response

If the drive is a floppy drive, place a disk with a volume label in it and retry the operation. If the disk is a hard drive, ensure the drive has a volume label, and retry the operation.

ANS5176W The requested virtual machine operation cannot be performed because a virtual machine backup or restore operation is already in progress. Please retry the operation after the first operation completes.

Explanation

A virtual machine operation is already in progress, so the requested virtual machine operation cannot be performed until the first operation complets.

System action

Processing stops

User response

Wait for the first virtual machine operation to complete, and then restart the current request.

ANS5177E Client-side deduplication and server-initiated sessions are mutually exclusive.

Explanation

Conflicting options SESSIONINIT=serveronly and DEDUPLICATION=yes were specified. This combination is not allowed.

System action

Processing stops.

User response

Use client-initiated sessions or disable client-side deduplication

ANS5178E Restart of the RSM service failed. Restart the RSM service manually.

Explanation

RSM database files have been restored from the IBM Storage Protect server and imported. The client has tried to restart the RSM service on the user's behalf but has run into a problem.

System action

Processing stopped.

User response

Restart the RSM service manually.

```
ANS5179E Client is unable to continue.
Exiting program.
```

Explanation

Client ran into a problem and is unable to continue. This error message is usually preceded by other error messages. Resolve those errors and try again.

System action

Program terminates.

User response

Fix the problem(s) that preceded this message and then restart the client.

ANS5181E Invalid selection; A specific backup set must be selected.

Explanation

A selection was made that might result in multiple backup sets being restored at the same time, but restoring multiple backup sets at the same time is not supported.

System action

The backup set restore was not performed.

User response

Select a specific backup set to be restored.

ANS5182E Multiple backup sets can not be restored at the same time.

Explanation

Multiple backup sets were selected to be restored, but restoring multiple backup sets at the same time is not supported.

System action

The backup set restore was not performed.

User response

Select a specific backup set to be restored.

ANS5183W Objects of different types cannot be restored at the same time.

Explanation

Restoring objects of different types is not allowed. For example, restoring Backup Sets and regular file objects at the same time is not possible.

System action

No processing takes place.

User response

Select objects of the same type to perform restore operation.

```
ANS5184E Illegal Operation On Following
Object: object
```

Explanation

Requested operation cannot be performed on this object.

System action

This object will be skipped.

User response

Try another operation on this object, or try the same operation on another object.

```
ANS5186E Server is downlevel, System
Services and System State backup
disabled for this session.
```

Explanation

The operation cannot be performed because server version is downlevel.

System action

System Service and System State backup is disabled for this session.

User response

Must use level 5.2.0 or higher server.

ANS5187E	Unable to set SHAREAS extended attribute for file:
	'pathname' Return code: 'returncode' 'strerror' Reason code: 'reasoncode'

Explanation

You must be the file owner or have superuser authority.

System action

File processed without setting attribute.

User response

The attribute must be set manually.

ANS5188E

Periodic Full plus Incremental VM backups have been deprecated. Please use Incremental Forever Full or Incremental Forever Incremental to perform virtual machine backups.

Explanation

Periodic Full plus Incremental virtual machine backups have been deprecated.

System action

Processing stops

User response

Restart the virtual machine backup and use Incremental Forever Full or Incremental Forever Incremental instead for the backup mode.

ANS5189E Online SystemState restore has been deprecated. Please use offline WinPE method for performing system state restore.

Explanation

Online SystemState restore has been deprecated.

System action

Processing stops

User response

Perform the system state restore using offline WinPE method.

ANS5191E NT Active Directory is not online. Offline backup is not supported.

Explanation

NT Active Directory is not online when performing a backup operation. Offline backup is not supported.

System action

Processing stopped.

User response

Reboot computer and turn on Active Directory, and try the operation again.

```
ANS5192E NT Active Directory is online.
Online restore is not supported.
```

Explanation

NT Active Directory is online when performing a restore operation. Online restore is not supported.

System action

Processing stopped.

User response

Reboot computer and enter Active Directory repair mode, then try the operation again.

ANS5193E Certificate Services is not online. Offline backup is not supported.

Explanation

Certificate Services is not online when performing a backup operation. Offline backup is not supported.

System action

Processing stopped.

User response

Start Certificate Services and try the operation again.

ANS5194E	Certificate Services is online.
	Online restore is not supported.

Explanation

Certificate Services is online when performing a restore operation. Online restore is not supported.

System action

Processing stopped.

User response

Stop Certificate Services and try the operation again.

```
ANS5196W Invalid encryption key password entered.
```

Explanation

The encryption key password supplied does not meet the IBM Storage Protect requirements. This key can be up to 63 bytes in length and include the following characters: A-Z Any letter, A through Z, uppercase or lowercase 0-9 Any number, 0 through 9 + Plus . Period _ Underscore - Hyphen & Ampersand

System action

IBM Storage Protect allows you to try again.

User response

Enter the correct encryption key password.

ANS5201E

The specified function is not implemented

Explanation

The specified function is not implemented.

System action

Processing stopped.

User response

Correct the command and retry the operation.

ANS5202I One or more system objects were excluded from processing by entries in the include-exclude list.

Explanation

One or more system objects were excluded from processing by entries in the include-exclude list and the client did not process them.

System action

Excluded objects skipped.

User response

None.

ANS5204W

Only one backup set may be selected for restore.

Explanation

Restoring multiple backup sets is not allowed. Only one backup set may be selected and restored.

System action

No processing takes place.

User response

Only one backup set may be selected for restore.

ANS5208E An invalid date or time was entered.

Explanation

An invalid date or time value was entered. Either the syntax of the value was not correct, or an actual value (for example, "45" for month) was invalid.

System action

Processing stops.

User response

Identify and correct the invalid date or time value. Refer to the user's guide of the corresponding platform for the correct date syntax.

ANS5209E System Volume backup failed.

Explanation

IBM Storage Protect encountered an error while backing up files of the Windows 2000 System Volume

System action

Processing stopped.

User response

Examine the Windows 2000 File Replication Service Event log to insure the system volume was successfully initialized. Restart the service and retry the backup operation

ANS5210E System Volume restore failed.

Explanation

IBM Storage Protect encountered an error while restoring files of the Windows 2000 System Volume

System action

Processing stopped.

User response

Examine the Windows 2000 File Replication Service Event log to insure the system volume was successfully initialized. Restart the service and retry the restore operation.

ANS5211E The cluster service is offline. The cluster service must be online to perform an authoritative cluster database restore operation.

Explanation

The cluster service must be online to restore the cluster database. IBM Storage Protect tried to start the service and failed. It is possible that an authoritative restore cannot be done.

System action

Processing stops.

User response

Start the cluster service and retry the operation.

ANS5212E An error occurred while trying to rename file space.

Explanation

This operation can not be completed because the file space could not be renamed.

System action

IBM Storage Protect ended the current operation.

User response

Contact system administrator for more information.

ANS5215E *function-type* is not allowed on object '*object*'. Object is not sent to the server.

Explanation

The operation could not be performed on this object. For example, if this is an image operation, the selected path is a file or a directory and therefore is not a valid object for image operations.

System action

This object is skipped.

User response

Verify that the object named is of a type supported by the command. For example, if a filespace name is required but a directory name was given, change the name so it includes only the filespace name.

ANS5216E Could not establish a TCP/IP connection with address 'tcpaddr:tcp-port'. The TCP/IP error is 'tcp-err-string' (errno = errno).

Explanation

A TCP/IP connection was attempted with a server or agent program and failed.

System action

Processing stops.

User response

Ensure that the target TCP/IP address and port number is correct. Check to ensure that a IBM Storage Protect server or agent has been started at the target TCP/IP address and is configured to listen at the port listed in the message.

```
ANS5217E Your node does not have
permission to delete backed up
files.
```

Explanation

You cannot delete backed up files unless your IBM Storage Protect administrator has authorized your node to do so.

System action

IBM Storage Protect does not delete the backed up files.

User response

Use the DSMC QUERY SESSION command to verify your authorization. Ask your IBM Storage Protect administrator to provide the necessary authorization.

ANS5219W Objects of different groups cannot be restored at the same time.

Explanation

Restoring objects of different groups is not allowed.

System action

No processing takes place.

User response

Select objects of the same group to perform restore operation.

ANS5222E	The archive description exceeds
	254 characters.

Explanation

IBM Storage Protect places a maximum length of 254 characters on the archive description.

System action

processing stops.

User response

Issue the command again and specify a shorter valid archive description.

ANS5224W Error *error code* encountered while reverting to the restored snapshot.

Explanation

After the virtual machine disks are restored, the virtual machine is reverted to the restored state. The specified error was encountered while performing this revert operation.

System action

Processing continues

User response

Try powering on the restored virtual machine. If it fails to start, re-try the restore process.

ANS5225W Error *error code* encountered while removing the restored snapshot.

Explanation

After the virtual machine disks are restored, the virtual machine is reverted to the restored state, and the snapshot is removed. The specified error was encountered while removing the snapshot.

System action

Processing continues

User response

Try powering on the restored virtual machine. If it fails to start, re-try the restore process.

ANS5226E The virtual machine backup operation failed.

Explanation

The virtual machine backup operation failed. Check the error log for details on why the operation failed.

System action

Processing stops

User response

Review the console output and error logs for the details on the problem. Fix any issues and restart the operation.

```
ANS5227E IBM Storage Protect detected an
error where both a snapshot name
was specified, and a request to
create a snapshot were specified.
```

Explanation

Either a snapshot name should be specified, or a request for IBM Storage Protect to create the snapshot should be specified, but not both.

System action

Processing stops.

User response

This is an internal error and should be reported to your service representative.

ANS5228E	A backup VM operation failed
	because VMMAXPARALLEL was
	reduced to 1 and the client still
	cannot obtain a server mount
	point.

Explanation

During a parallel backup operation, concurrent backup sessions required additional server mount points to perform the backups in parallel. The client attempted to obtain the additional mount points, but the client requests exceeded the number of mount points (MAXNUMMP) defined for the node. In an effort to make the backup occur, the client reduced the VMMAXPARALLEL option to 1, but was still unable to obtain a mount point. The backup operation was stopped.

System action

The backup operation was stopped

User response

Check the console or schedule log for additional information. Retry the operation at a later time. Ensure VMMAXPARALLEL is set to a value less than or equal to MAXNUMMP.

ANS5229E

The Snapshot is already mounted for backup '*backup-name*'.

Explanation

The Snapshot is currently mounted on the local machine or a remote machine. No mount operation on the snapshot will be allowed until it has been unmounted.

System action

Processing stops

User response

See the dsmerror.log file for further details.

ANS5230E The Snapshot is already imported to the local system for backup 'backup-name'.

Explanation

The Snapshot is currently imported on the local machine. This maybe becasue the Snapshot is in use or it was not created with the Import VSS snapshots only when needed feature enabled.

System action

Processing stops

User response

Remote Mount operation not allowed on snapshots that are currenlty imported.

ANS5231E VMDK size reported by VMware vSphere API is different than actual size of vmdk file. Reissue the restore command with the testflag -VMRESTORE_INCVMDKSIZE.

Explanation

VMDK size reported by VMware vSphere API for virtual machine configuration is different than actual size of vmdk file. This can be the result of running a storage alignment tool on vmdk files before backup.

System action

Restore processing stops.

User response

Reissue the restore command with the testflag -VMRESTORE_INCVMDKSIZE.

ANS5232I The virtual machine backup operation was skipped.

Explanation

The virtual machine backup operation was skipped. Check the error log for details on why the operation was skipped.

System action

Processing of the virtual machine is skipped

User response

Review the console output and error logs for the details.

ANS5233E The directory cannot be found in the specified backup. The toplevel directory is displayed.

Explanation

An invalid or unreachable directory path was specified.

System action

The top-level directory is displayed instead.

User response

Select a valid directory and change the backup again.

ANS5234E	The system cannot connect to the virtual machine or the
	machine is powered off. If the
	problem persists, contact your
	administrator.

Explanation

The virtual machine is powered off or the Windows domain administrator credentials is not correct.

System action

Processing stops.

User response

Ensure that the virtual machine is powered on. Use dsmc SET PASSWORD -type=DOMAIN 'domain\userid' 'password' to update the Windows domain credentials. Then, try the operation again.

ANS5235E The virtual machine cannot be reached or a firewall is blocking the connection to the machine.

Explanation

The file restore interface cannot reach the virtual machine or a firewall is blocking the connection.

System action

Processing stops.

User response

Ensure that the virtual machine is powered on. If the virtual machine is powered on, review the firewall rules to ensure that the correct ports are opened. Also ensure that the virtual machine host name and TCP/IP address are resolving in the DNS server and there are no network issues.

ANS5236E You do not have permission to restore the file to the destination folder.

Explanation

The user does not have permission to restore files to the selected destination.

System action

Processing stops.

User response

Ensure that the user has proper permissions to restore files to selected location.

ANS5237E File Restore is not set up correctly or the virtual machine cannot be reached. Contact your administrator for assistance.

Explanation

The user is unable to log in to the file restore interface due to one of the following reasons:

- The configuration of File Restore is incorrect because the Windows domain credentials do not have the correct permissions.
- The virtual machine is powered off or a firewall is blocking the connection.
- A network issue.

System action

Processing stops.

User response

The administrator can take the following actions to correct the problem:

- Ensure that the Windows domain credentials provided in the configurations notebook has the correct permissions to connect to the virtual machine.
- Ensure that the virtual machine is powered on and any firewall has been updated to allow connections from the mount proxy machine.
- Ensure that the mount proxy machine is able to connect to the virtual machine manually to ensure there is no networking issue.

ANS5238E	Cannot get list of Linux block
	devices on the Linux mount proxy
	machine.

Explanation

The Linux command blkid to get the list of block devices fails.

System action

The operation stops.

User response

Check that the blkid Linux command is working correctly on the Linux mount proxy machine.

ANS5239E Cannot add the disk flat file 'flat file because no free loop devices are available on the Linux mount proxy machine.

Explanation

Some Linux machines have a limited number of loop devices. For file restore operations of a local snapshot, it is required that each Linux proxy machine have a free loop device for each volume to mount.

System action

The file restore operation stops.

User response

Increase the number of loop devices on the Linux mount proxy machine or install the Linux mount proxy

on a Linux distribution where the number of loop devices is not limited.

ANS5240E Setting up device mappings for the disk flat file '*flαt file*' by using the kpartx command on the Linux mount proxy machine failed with rc '*rc*'.

Explanation

A failure occurred trying to create devices with the Linux utility command kpartx.

System action

The file restore operation stops.

User response

Check that the kpartx Linux command is working correctly on the Linux mount proxy machine.

ANS5241E Mounting block device 'device_name' to 'mount-point' failed with rc 'rc'.

Explanation

A file restore operation was unable to mount the original block device on the Linux mount proxy. The mount command on the Linux mount proxy produced an unexpected error and the related block device was not mounted. The specified volume was skipped.

System action

File restore operations continue with the next device.

User response

Update the Linux mount proxy OS. This behavior has been observed with LVM on a guest machine with Redhat 7.3 and Redhat 6.5 on the mount proxy.

ANS5242E Assembling the RAID device 'device' failed with rc 'rc'.

Explanation

A failure occurred trying to assemble a RAID device on the Linux mount proxy.

System action

Marking device as 'mount_failed' and continuing the file restore operation.

User response

Check the consistency of the RAID device.

ANS5243E Activating LVM device number 'device-number' failed with rc 'rc'.

Explanation

A failure occurred trying to activate LVM device on the Linux mount proxy.

System action

Marking device as 'mount_failed' and continuing the file restore operation.

User response

Check the consistency of the LVM device.

ANS5244E	It is not possible to detect the original mount points because the
	etc path cannot be found in any
	mounted volumes.

Explanation

To detect the original mount points, it is required to read the fstab and mtab files that are present in the etc path.

System action

The file restore operation continues.

User response

Check that the original virtual machine guest has a valid etc path.

TCPWINDOWSIZE optionCur
is specified, but exceeds
the maximum value allowed
by IBM Storage Protect.
TCPWINDOWSIZE optionNew will
be used instead.

Explanation

Refer to product manual for more information about the TCPWINDOWSIZE option.

System action

The operation continues with the maximum value allowed by IBM Storage Protect.

Set TCP window size to a value in the allowable range.

ANS5246W TCPWINDOWSIZE optionCur is specified, but exceeds the maximum value allowed by the operating system. TCPWINDOWSIZE optionNew will be used instead.

Explanation

The specified value is within the range allowed by IBM Storage Protect, but the operating system restricts the value to something less.

System action

The operation continues with the maximum value allowed by the operating system.

User response

Set TCP window size to a value allowed by the operating system.

ANS5247E The configuration for File Restore is not complete. Contact your administrator for assistance.

Explanation

The user is unable to log in to the file restore interface because the Windows domain credentials are missing.

System action

Processing stops.

User response

The administrator must provide the Windows domain administrator credentials in the File Restore page of the configuration notebook in the Data Protection for VMware vSphere GUI.

ANS5248E It is not possible to detect the original mount points because the original virtual machine guest file system information cannot be read. rc='rc'.

Explanation

To detect the original mount points, it is required to read the fstab file that is present in the etc path.

System action

The file restore operation continues.

User response

Check that the original virtual machine guest has a valid fstab file.

ANS5249E The virtual machine restore operation failed.

Explanation

The virtual machine restore operation failed. Check the error log for details on why the operation failed.

System action

Processing stops

User response

Review the console output and error logs for the details on the problem. Fix any issues and restart the operation.

ANGESEOE	An unavagated arrest was
ANS5250E	An unexpected error was
	encountered.
	IBM Storage Protect function
	name : <i>function-name</i>
	IBM Storage Protect function :
	function-desc
	IBM Storage Protect return code :
	TSM-rc
	IBM Storage Protect file : <i>file-</i>
	name (line-number)

Explanation

None.

System action

Processing stops.

User response

Contact the IBM Storage Protect administrator with the information provided in this message.

ANS5251E The snapshot provider is not available for this operation.

Explanation

IBM Storage Protect was not able to take a snapshot because the snapshot provider is not available.

System action

Processing stopped.

User response

If you are attempting an operation using the Microsoft Volume Shadow Copy service make sure that Volume Shadow Copy service is installed on the system and also ensure that the IBM Storage Protect snapshot plugin "pivss.dll" is present.

ANS5252E IBM Storage Protect attempted to execute a system command which failed. command : *command* rc : *rc*

Explanation

IBM Storage Protect needed to execute a system command in conjunction with a snapshot operation.

System action

Processing stops.

User response

See your system administrator.

ANS5253W The system could not create Volume Shadow Copy Services staging directory '*dir*'.

Explanation

The system was unable to create a user-specified location for the Volume Shadow Copy Services staging area. The default staging area on the system drive will be used instead.

System action

Processing continues.

User response

Check the option to specify the staging area for Volume Shadow Copy Services operations and specify a valid location.

ANS5254E The Volume Shadow Copy Services snapshot plugin 'pivss.dll' was not found.

Explanation

The system cannot find the VSS snapshot plugin 'pivss.dll' in any of the plugin locations.

System action

Processing stops.

User response

Check the IBM Storage Protect installation to ensure the plugin was installed correctly.

ANS5255E Unable to copy local file '*local-file*' to remote location '*remote-file*'.

Explanation

An attempt to transfer a file to a remote system failed..

System action

Processing stops.

User response

Ensure that the directory path on the remote system exists and that the IBM Storage Protect application has the proper authority to write to that location.

ANS5256W Cannot find the original mtab file.

Explanation

To detect the original mount points, it is required to read the original mtab information. In some Linux distributions, the mtab file could be a symbolic link to / proc/self/mounts that could interfere with the Linux mount proxy.

System action

The file restore operation continues.

User response

Check that the original virtual machine guest has a valid mtab file.

ANS5257E The volume '*volume*' does not support the requested VSS operation.

Explanation

The volume does not support the requested VSS operation. Some reasons for this error include the following conditions:

- For off-load backup requests, a hardware provider cannot be found
- For off-load backup requests, the provider does not support transportable media
- For local backup requests, the provider does not support persistent snapshots
- For backup requests of Hyper-V virtual machines that are located on the volume with a Cluster Shared Volume File System and the VSSUSESYSTEMPROVIDER option is set to YES

System action

Processing stops.

User response

Try the backup again, and use a supported backup destination. If you are backing up Hyper-V VMs and the VSSUSESYSTEMPROVIDER option is set to YES, try the operation again, with the VSSUSESYSTEMPROVIDER option set to NO.

ANS5258E Microsoft volume shadow copy snapshot initialization failed.

Explanation

IBM Storage Protect encountered an error while initializing the Microsoft Volume Shadow Copy Service for backup or restore. The IBM Storage Protect error log and Windows event log can contain additional information about this error.

System action

IBM Storage Protect stops the operation.

User response

Try the operation again. If the error persists, review the IBM Storage Protect error log and Windows event log for information related to this error. Use the Windows command VSSADMIN LIST WRITERS to determine the status of the Volume Shadow Copy service. Reboot the machine to clear the volume shadow copy error state. If the system is a Domain Controller and the Active Directory service is stopped, restart the Active Directory service.

ANS5259W

Failed to update volume '*volume*' for read-write access used for '*volume*'.

Explanation

Changing the volume to read-write access requires exclusive access to the volume. If the volume is opened by any application, this operation will fail.

System action

Processing continues.

User response

Close all the applications using the volumes and use operating system's interface to mount failed volume for read-write access.

ANS5260W	Restore object 'volume' has
	volume either source 'volume'
	or target ' <i>volume</i> ' volume that
	has already been selected for
	restore from a different snapshot
	volumes. It will be restore using
	file-level copy.

Explanation

This error can occur when multiple objects are selected for snapshot restore and have data overlapping on the volumes and were selected for restore from different backup versions. Snapshot restore can only be performed from one local backup.

System action

The restore object identified in the message will be restored using the file-level copy after snapshot restore is completed.

User response

Retry the restore of identified object separately for faster restore using snapshot.

ANS5261W	An attempt to create a snapshot
	has failed.
	Another attempt will be made to create the snapshot in <i>number</i> seconds.

Explanation

An attempt to create a snapshot has failed with a retryable error. The program will wait for a short time and retry the operation.

System action

None.

Check the IBM Storage Protect error logs for additional information.

ANS5262I Snapshot restore will failover to file-level copy from snapshot volume.

Explanation

Snapshot restore is not possible due to an error at this time. IBM Storage Protect will automatically fail over to other restore method to complete the restore operation.

System action

Processing continues.

User response

Check the error log for more information from messages preceding this one to identify the error condition.

ANS5263E Snapshot module for 'snapshot provider' failed with error 'error msg'.

Explanation

The snapshot module for identified snapshot provider failed to perform the operation and returned with the identified error.

System action

Restore may automatically failover to alternate restore method 'file-level copy from snapshot volume' if possible. Otherwise, processing stops.

User response

Check the error log for more information from messages preceding this one. Use snapshot provider interface to identify and correct the problem.

ANS5264W No snapshot plugin found for '*snapshot provider*' snapshot provider.

Explanation

The snapshot restore requires a plugin for the specified snapshot provider type. The plugin must be installed under IBM Storage Protect directory.

System action

Restore will failover to alternate restore method of 'file-level copy from snapshot volume'.

User response

Contact your IBM Storage Protect administrator to obtain and install the required plugin module.

ANS5265W	Snapshot restore has already
	been initialized using 'snapshot
	provider' provider module. Another
	module for 'snapshot provider'
	provider can not be loaded at the
	same time for restore of ' <i>object</i>
	name'.

Explanation

This error occurs when restoring multiple LOCAL backup objects that were created using different snapshot providers. Snapshot restore can only be done using one snapshot interface.

System action

Restore will failover to file-level copy restore from snapshot volume.

User response

If snapshot restore is desired for the object identified in the message, restore it using a separate command.

```
ANS5266E File-level copy restore of 'object 
name' failed.
```

Explanation

Data files could not be copied from the local backup to their destination, causing restore to fail.

System action

Processing continues to another object, if multiple objects are selected for restore.

User response

Check the error log for more information from messages preceding this one.

ANS5267E Disk Mapper module failed for the operation.

Explanation

An underlying IBM Storage Protect operation has failed to perform the operation due to a system error.

System action

Processing stops.

User response

Check the error log for more information from messages preceding this one to identify cause of the failure. Contact IBM Storage Protect administrator for more information.

ANS5268W The Microsoft Volume Shadow Copy Services writer '*name*' current state (*state*) is not valid for the current operation.

Explanation

None.

System action

The system will retry the operation automatically after thirty seconds up to three times to allow the writer to return to the proper state. If after three attempts the writer is still in the incorrect state, the operation will fail.

User response

Determine if there are other Volume Shadow Copy Services operations that are occurring concurrently with the current operation.

ANS5269E	The Microsoft Volume Shadow
	Copy Services writer ' <i>name</i> '
	current state (<i>state</i>) is not valid
	for the current operation or cannot
	be determined. The last error
	reported is ' <i>error</i> '.

Explanation

None.

System action

Processing stops.

User response

Check the Microsoft event log to determine if there are any problems with the writer.

ANS5270E

A VSS restore request with timestamp '*time1*' conflicts with a restore request with timestamp '*time2*'

Explanation

A VSS restore request was issued which requires restoring multiple components which reside in VSS backup documents with different backup timestamps. For example, a user backs up Exchange storage group STG1 on Monday and Exchange storage group STG2 on Tuesday. On Wednesday, the user tries to restore STG1 and STG2.

System action

Processing stops.

User response

Resubmit the restore request as separate requests for each component. For example, if you receive this error trying to restore Exchange storage groups STG1 and STG2, resubmit a restore request for storage group STG1 and a separate restore request for storage group STG2.

ANS5271E	A Microsoft Volume Shadow
	Copy Services writer is in an
	invalid state before snapshot
	initialization.

Explanation

None.

System action

Processing stops.

User response

See the IBM Storage Protect error logs for additional information.

One of the VSS writers is in an invalid or unexpected state. Try the command "vssadmin list writers" and check the state of VSS writers. Writers must be in STABLE state before IBM Storage Protect can continue with VSS operations. Some of the writers can recover automatically from minor errors. In most cases, restarting a writer solves the problem. The easiest way to restart writers is to restart the operating system. It is possible to restart the specific service that implements a VSS writer, but it is difficult to determine which service to restart.

ANS5272E

A Microsoft Volume Shadow Copy Services writer is in an invalid state after snapshot initialization.

Explanation

None.

System action

Processing stops.

User response

See the error log for additional information.

ANS5273E A Microsoft Volume Shadow Copy Services writer is in an invalid state after taking a snapshot.

Explanation

None.

System action

Processing stops.

User response

See the error log for additional information.

ANS5274E A Microsoft Volume Shadow Copy Services writer is in an invalid state after backup completion.

Explanation

None.

System action

Processing stops.

User response

See the error log for additional information.

ANS5275E A Microsoft Volume Shadow Copy Services writer is in an invalid state before restore initialization.

Explanation

None.

System action

Processing stops.

User response

See the error log for additional information.

ANS5276E A Microsoft Volume Shadow Copy Services writer is in an invalid state after preparing for a restore operation.

Explanation

None.

System action

Processing stops.

User response

See the error log for additional information.

ANS5277E A Microsoft Volume Shadow Copy Services writer is in an invalid state after restore termination.

Explanation

None.

System action

Processing stops.

User response

See the error log for additional information.

ANS5278W Cannot detect all the original mount points because the number of standard devices mounted '*device-number*' is different than the number of standard devices found in fstab and mtab files '*device-number*'.

Explanation

This is a requisite for the recognition of the standard devices.

System action

The file restore operation continues.

User response

Check that the devices are correct in the fstab and mtab of the virtual machine guest.

ANS5279E

Error processing '*filename*': file not found.

Explanation

The file being processed for backup, archive, or migrate, no longer exists on the client. Another process deleted the file before it was backed up, archived, or migrated by IBM Storage Protect.

System action

Processing stops.

User response

None.

ANS5280E Object enumeration from a file set or file list failed.

Explanation

For more information, see the IBM Storage Protect client error log. This message is always accompanied by error log message ANS5279E if the object was not found or by ANS5250E for other causes, for example, access was denied. These messages identify the object in question.

System action

Processing stopped.

User response

See the user response based on other messages in the client error log.

;
le
code :

Explanation

For more information, see the IBM Storage Protect client error log on the remote system.

System action

Processing stopped.

User response

See the user response based on other messages in the client error log.

ANS5282E A remote backup failure has occurred.

Explanation

For more information, see the IBM Storage Protect client error log.

System action

Processing stopped.

User response

See the user response based on other messages in the client error log.

ANS5283E The operation was unsuccessful.

Explanation

None.

System action

Processing stopped.

User response

See the user response based on other messages in the client error log.

ANS5284I	IBM Storage Protect has detected
	an incomplete setup!
	The client options file 'dsm.opt'
	was not found, while the system
	options file ' <i>file-path</i> ' exists!
	The wizard will guide you through
	the configuration process of the
	initial basic IBM Storage Protect
	client options files replacing your
	current option file. Would you like
	to continue?

Explanation

IBM Storage Protect has detected an incomplete setup. The user options file, dsm.opt, was not found. Additionally, a system options file, dsm.sys, was found. To complete the configuration the configuration wizard will create dsm.opt and replace dsm.sys with minimal settings.

System action

IBM Storage Protect may stop

User response

If the current version of dsm.sys is needed, rename the file and restart IBM Storage Protect. If the current version is not needed, select yes and allow IBM Storage Protect to replace the file.

ANS5285E The Microsoft Volume Shadow Copy Services (VSS) backup XML document is not valid for restore. For more information, see the client error log.

Explanation

Microsoft has released a Volume Shadow Copy Services (VSS) update in the following operating system versions:

- Windows 2003 update rollup package KB940349
- Windows Vista Service Pack 1

This new VSS fix packages causes VSS to generates .xml control files in a format which is not compatible with the earlier versions of VSS. This error can occur when a system state restore is being performed from a base operating system level which does not have the VSS fixes applied and the system state backup files were created by an operating system level that did have the VSS fixes applied.

System action

Processing stops.

User response

The restore procedure for Windows system state requires that the operating system version and service pack level used to initiate the restore be at the same operating system and service pack level used to create the system state backup. In addition note the following:

- On Windows 2003 systems you must also apply the VSS rollup package KB940349 prior to performing the Ssystem state restore.
- On Windows Vista you must apply the same service pack that was installed at the time of backup prior to performing the system state restore.
- ANS5286I The VSS Instant Restore operation was successful but some existing VSS snapshots have been deleted by the VSS provider.

Explanation

A successful VSS Instant Restore operation was performed for snapshot volumes that were in a dependent relationship. In order for the restore process to succeed, it was necessary to remove the snapshot volumes causing the dependency. Those snapshot volumes typically represent newer snapshot backups. This forced IBM Storage Protect to remove the backups that included the deleted snapshots. This situation is typical when using SAN Volume Controller (SVC) space-efficient volumes that have multiple snapshots.

System action

Processing continues.

User response

None.

ANS5287W	VSS restore operation will be
	performed using VSS Fast Restore
	because the XIV VSS Hardware
	Provider is at level 2.2.2.

Explanation

XIV VSS Hardware Provider 2.2.2 has issues with VSS Instant Restore. Please update the XIV VSS Hardware Provider to version 2.2.3, or later.

System action

Processing continues.

User response

Update XIV VSS Hardware Provider to version 2.2.3, or later.

ANS5288W Test flag DISCARDZEROFILEDATA enabled. Discarding data for zero length object *file-name*

Explanation

During the restore of a zero length file or directory, data was decompressed. This data could be Extended Attributes, Alternate Streams, or ACL data. By default this data is restored. Because the DISCARDZEROFILEDATA test flag is set the data is discarded.

System action

The data is discarded and processing continues

Note the file or directory name in this message and determine if the discarded data needs to be reset through some other means.

ANS5289W The sequence of the devices is not correct and it is not possible to identify all the original mount points. The volume 'volume' is not consistent. The detection of the original mount points is stopped.

Explanation

The correct order of the devices is required for the recognition of the standard devices.

System action

The detection of the original mount points is stopped. The file restore operation continues.

User response

Check that the devices are correct in the fstab and mtab files of the virtual machine guest.

ANS5290W Devices of type 'device_type' are not supported. Skipping device 'device_name'.

Explanation

The device detected is not supported.

System action

The device for the target virtual machine is not mounted. The operation continues.

User response

Use a different type of device on the guest machine. Only ext2,ext3,ext4,xfs, btrfs and reiserfs are supported devices.

ANS5291E An error occurred while attempting to delete the temporary linked clone virtual machine '*linked clone name*' (rc=*return code*). Check if this virtual machine still exists and delete it manually.

Explanation

It was not possible to delete the linked clone virtual machine. This temporary virtual machine was created

for file restore purposes to mount a local snapshot. This virtual machine may have been manually renamed, or accidentally modified or deleted.

System action

The file restore cleanup operation continues.

User response

Check if this virtual machine still exists and delete it manually.

ANS5292E	A valid password file was not
	found for server 'server-name'.
	The administrator for your system
	must run the backup-archive
	client and enter the password
	to store it locally. Additionally,
	the administrator needs to give
	the non-administrative user read
	access to the password file.

Explanation

The file containing the stored password for the specified server *server-name* is unavailable.

System action

Processing ends.

User response

The administrator for your system must set and store a new password and make the password file readable by the non-administrative user.

A valid password file was found
for server ' <i>server-name</i> ', but it
does not have read access granted
to non-administrative users. The
administrator for your system
needs to change the password
files to allow non-administrative
users to read the files or the user
needs to become an authorized
user.

Explanation

The file containing the stored password for the specified server *server-name* is not readable by non-administrative users.

System action

Processing ends.

The administrator for your system must set the password files to be readable by the nonadministrative user.

ANS5294E The current user is not an IBM Storage Protect Authorized user. You must be an IBM Storage Protect Authorized user to perform the current operation.

Explanation

In order to perform normal IBM Storage Protect operations you must be an Authorized user. Please refer to the 'IBM Storage Protect UNIX and Linux Backup-Archive Clients Installation and User's Guide' for details configuring your environment to allow the system user to become an IBM Storage Protect Authorized user.

System action

Processing ends.

User response

The administrator must update the dsm.sys options file to set the PASSWORDDIR option to a location readable by the current user or to give the current user read/write permissions to the password file.

ANS5296I The virtual machine '*vm-name*' contains one or more virtual disks that are of type Thick Eager Zero. Creating disks of this type can take a long time. This restore operation might time out before the disks are ready.

Explanation

Restoring a VM that has Thick Eager Zero virtual disks can take a long time to complete because the disks are zero-filled to obscure any previous content. The time that is required to provision a Thick Eager Zero disk depends on processing loads on the VMware resources (vCenter and datastores).

System action

None

User response

Reattempt the restore operation at a time when the processing load is light on the datacenter and vCenter resources

ANS5298E

A Flashcopy background copy is in progress between source volume: and target volume: .

Explanation

A Flashcopy background copy from a previous operation is not complete for the given source and target volumes.

System action

Command will fail.

User response

Please wait until the background copy is complete and retry the command.

ANS5300E	Error detected in specified file list
	'file list name' during processing of
	line <i>line number</i> :
	found an invalid <i>external object</i>
	ID / inode number / inode
	generation number / restore order
	number / alias entry: 'invalid
	entry'.
	Invalid line: 'invalid entry'

Explanation

File list parsing failed because of an invalid entry.

System action

The operation aborted because of an file list error.

User response

Correct the invalid file list entry and restart the operation.

ANS5301E	Error detected in specified file list
	'file list name' during processing of
	line line number:
	found an invalid ordering of
	external object IDs.
	ext. object ID of previous file:
	previous external object ID
	ext. object ID of current file:
	current external object ID

Explanation

File list parsing failed because of an invalid ordering of the external object IDs.

System action

The operation aborted because of an file list error.

User response

Correct the invalid file list ordering and restart the operation.

ANS5302E File list stream error to file 'file list name' detected during processing of line line number.

Explanation

File list processing failed because of an stream error.

System action

The operation aborted because of an file list stream error.

User response

Check the specified file list and restart the operation.

ANS5303I	***** date Processed count IBM
	Storage Protect server and count
	file list objects *****

Explanation

IBM Storage Protect has processed the specified number of IBM Storage Protect server and file list objects.

System action

Processing continues.

User response

None.

ANS5304E program-name: synchronous file deletion failed for external object ID: external object ID.

Explanation

The HSM client could not delete an object on the IBM Storage Protect Server.

System action

The current file is skipped for synchronous file deletion and the process will continue.

User response

Check the IBM Storage Protect server log file.

ANS5307E The session is rejected. The server does not allow a signon of a client that is not enabled for spacemanagement retention-protection.

Explanation

The client cannot establish a connection to the server because the server is enabled for space-management retention-protection and the client is not.

System action

The session is not started.

User response

See your system administrator.

ANS5308W No matching NAS nodes were found on the server.

Explanation

You tried to start a backup or restore of a NAS system but the IBM Storage Protect client was not able to find a corresponding node on the server that is configured to access the NAS system.

System action

The NAS backup or restore window will be closed.

User response

See your IBM Storage Protect administrator for assistance in associating your node with a NAS node that has the authority to access the NAS system on the server. Then try the operation again.

```
ANS5821E Cannot connect to Active
Directory.
```

Explanation

IBM Storage Protect could not connect to Active Directory. The Active Directory is either not running or you don't have enough permissions to use it.

System action

Processing stops.

Make sure your system is set up as Active Directory controller and the the service is active. Make sure you are logged in as a user with sufficient rights to administer the Active Directory.

ANS5822E No Active Directory objects match query.

Explanation

A search has been performed in Active Directory; however, no objects matching the query were found.

System action

Processing stops.

User response

Make sure you specify a valid distinguished name of Active Directory object or a container, or a valid wildcarded name, and that you have sufficient rights to administer the Active Directory.

ANS5823W Object exists, skipping

Explanation

The client tried to restore the specified object, but the object already existed in the target restore location and the user chose not to replace the existing object.

System action

The object is skipped, a message is logged in dsmerror.log, and restore processing continues with the next object.

User response

The object was skipped because either REPLACE NO was in effect, causing all existing objects to be skipped, or REPLACE PROMPT was in effect, and when prompted, the user chose to skip this object. No additional action is necessary if the decision to skip the object was deliberate. Otherwise the operation can be retried using either REPLACE ALL (automatically replace existing object) or REPLACE PROMPT (prompt the user whether to replace the object).

ANS5824E Invalid Active Directory search specification.

Explanation

The search specification for Active Directory objects is not valid.

System action

Processing stops.

User response

Refer to the documentation for supported Active Directory syntax.

ANS5825E	Reanimate ' <i>tombstone-name</i> ' to
	'distinguished-name' failed. See
	the error log for more details.

Explanation

An attempt to reanimate Active Directory tombstone object has been performed, but an error occurred.

System action

Processing continues to process all other tombstone objects per user's request.

User response

None.

```
ANS5826E Restoring to a read-only domain controller is not allowed.
```

Explanation

An attempt to restore to a read-only domain controller.

System action

Processing stops.

User response

None.

```
ANS5827E A backup copy of the Active
Directory database was not found.
```

Explanation

An attempt to restore Active Directory objects from a database that was not backed up.

System action

Processing stops.

User response

Verify the Active Directory was backed up with system state.

ANS5828E

A system state file space was not found on the server. Active Directory functions can not be executed.

Explanation

An attempt to restore the Active Directory database from a system state backup that does not exist.

System action

Processing stops.

User response

Verify that system state was backed up or back up the system state then retry the command.

ANS5829E A system state backup on the specified date was not found. Active Directory functions can not be executed.

Explanation

An attempt to restore the Active Directory database from a system state backup that does not exist.

System action

Processing stops.

User response

Verify that system state was backed up on the specified date or specify a new date.

ANS5830E Restore of object '*tombstonename*' is not allowed by Active Directory.

Explanation

Object of certain types cannot be restored. This is a system limitation.

System action

Processing continues to process all other objects per user's request.

User response

None.

ANS5831E Restore for this object is not allowed by Active Directory.

Explanation

Object of certain types cannot be restord. This is a system limitation.

System action

Processing continues to process all other objects per user's request.

User response

None.

ANS5832E	Reanimate tombstone object failed. See the error log for more
	details.

Explanation

An attempt to reanimate Active Directory tombstone object has been performed, but an error occurred.

System action

Processing continues to process all other tombstone objects per user's request.

User response

None.

ANS5833E	This system is a Domain Controller
	but the Active Directory service
	is stopped. You can not perform
	the operation unless the Active
	Directory service is running.

Explanation

The Active Directory service must be running when you back up or restore the system state or operate on Active Directory objects. When the Active Directory service is running, it can be in online state or in offline state. When you query or restore Active Directory objects, or back up the system state, the Active Directory service must be online. When you restore the system state, the Active Directory service must be offline (but not stopped).

System action

Processing stopped.

User response

If you are querying or a restoring the Active Directory objects or backing up the system state, put the Active Directory service in online state by starting the Active Directory service. If you are restoring the system state, put the Active Directory service in offline state by rebooting to the Active Directory Restore Mode. When the Active Directory service is in the appropriate state, retry the operation.

ANS5834E Unexpected LDAP error occurred. See the error log for more details.

Explanation

An unexpected error occurred during Active Directory tombstone reanimation.

System action

Processing continues to process all other tombstone objects per user's request.

User response

Check the error log for detailed information on the LDAP error.

ANS5835E An LDAP operation returned return code: 'error string'

Explanation

An unexpected error occurred during Active Directory tombstone reanimation.

System action

Processing continues to process all other tombstone objects per user's request.

User response

None.

ANS5836W One or more attributes were not restored. See the error log.

Explanation

During processing of an Active Directory object, one or more object attributes could not be restored.

System action

Processing continues to process all other Active Directory objects per user's request.

User response

Check the error log for detailed information on which attribute(s) could not be restored.

ANS5837W	'object name': attribute 'attribute
	name' could not be restored.

Explanation

The listed attribute could not be restored during processing on the Active Directory object.

System action

Processing continues to process all other Active Directory objects per user's request.

User response

None.

AN\$5838E	The utility dsamain.exe does not exist on the system. You cannot
	perform the operation unless IBM
	Storage Protect can launch this utility.
	•

Explanation

You attempted to launch dsamain.exe, but the utility does not exist.

System action

Processing stopped.

User response

Verify that the dsamain.exe utility exists in the Windows system32 directory. When you can run the utility independently of IBM Storage Protect, retry the operation.

ANS5839E The Active Directory object specification is not allowed.

Explanation

You attempted to restore the domain object (starting with "DC="), or you attempted to restore all objects ("name=*"), or you did not specify anything.

System action

Processing stops.

User response

Modify the specification then retry the operation.

ANS5840E The current user is not a member of the Administrators group, and cannot perform this function.

Explanation

You must be a member of the Administrators group to perform the Active Directory objects function.

System action

Processing stops.

User response

Log on with a user who is a member of the Administrators group or add this user to the Administrators group then retry the operation.

ANS5841E Active Directory database could not be opened.

Explanation

An error occurred while opening the restored Active Directory database.

System action

Processing stopped.

User response

Make sure ntdsutil.exe utility is located in the same directory with IBM Storage Protect client executables. If it doesn't exist, reinstall the client. Verify that the dsamain.exe utility exists in the Windows system32 directory. When you can run the utility independently of IBM Storage Protect, retry the operation. If the problem persists, contact the support.

ANS5842E 'tombstone-name': object class violation.

Explanation

Object class error violation occurred during tombstone reanimation. This can happen if the Active Directory schema was modified and is no longer compatible with the tombstone.

System action

Processing continues to process all other objects per user's request.

User response

Recreate the failing object manually or restore it from a backup.

ANS5843E Object class violation.

Explanation

Object class error violation occurred during tombstone reanimation. This can happen if the Active Directory schema was modified and is no longer compatible with the tombstone.

System action

Processing continues to process all other objects per user's request.

User response

Recreate the failing object manually or restore it from a backup.

ANS5844E Unable to update password.

Explanation

An error occurred during the password update attempt.

System action

The password is not updated on the server.

User response

Try to update the password again.

ANS5845E	Unable to update password because the maximum number
	of update attempts has been exceeded.

Explanation

This message is issued after making 3 unsuccessful attempts to update the password. The original password for the node was entered incorrectly; the new password does not meet the length or valid character requirements for our passwords; or there was a mismatch between the first and second times the new password was entered.

System action

The password is not updated.

User response

- Make sure the original password is entered correctly. Contact your IBM Storage Protect administrator for further assistance if you do not know the original password.
- Make sure the new password meets the password length and character requirements.

• You will be prompted to enter the new password two times, so make sure it is entered correctly both times.

ANS5876I SET E

SET EVENT Activate Retention completed

Explanation

The Data Retention ACTIVATE transaction has completed.

System action

IBM Storage Protect activated the objects that were selected.

User response

Continue with normal operations.

ANS5877I SET EVENT Hold completed

Explanation

The Data Retention HOLD transaction has completed.

System action

IBM Storage Protect held the objects that were selected.

User response

Continue with normal operations.

ANS5878I SET EVENT Release completed

Explanation

The Data Retention RELEASE transaction has completed.

System action

IBM Storage Protect released the objects that were selected.

User response

Continue with normal operations.

ANS6586E Recovery Agent operation failed.

Explanation

The Recovery Agent operation on a VMVSS snapshot failed.

System action

Processing stops.

User response

Check the Recovery Agent logs and error messages, resolve the problem, and try the operation again.

ANS6587W	VMVSS backup failed to back up
	Exchange mailbox history from
	virtual machine ' <i>VM-Name</i> '.

Explanation

An error occurred when a data mover tried to back up the Exchange mailbox history from a virtual machine. The current version of Data Protection for Exchange might not support uploading mailbox history at the same time as a virtual machine backup. The error code indicates the reason for the failure.

System action

Processing continues without backing up the mailbox history information.

User response

Try to back up mailbox history on guest vm by using Data Protection for Exchange command 'tdpexcc.exe backup * full /UpdateMailboxInfoOnly'. Upgrade Data Protection for Exchange if the current product level does not support mailbox history backup command. Use traceflags VMTSMVSS in data mover dsm.opt file to further diagnose the problem.

ANS6718E The path contains too many nested subdirectories. The maximum number of nested directories is 1400.

Explanation

To avoid exhausting system resources, the client stops processing directory structures that exceed the maximum nesting depth. Directories that exceed the maximum nesting depth are not typical.

System action

Processing of the current operation is stopped.

User response

Determine whether the directory is valid. Directory structures of this depth are not typical, and could indicate a problem with the file system structure. An example of such a directory is if the directory is cyclical. If the directory is not valid, remove or repair the directory, then try the operation again. If the directory is valid, reduce the depth of the directory structure. Then try the operation again. Alternatively you can use an EXCLUDE.DIR statement to exclude the directory from backup or archive processing. Then try the operation again.

ANS7421W The archive attribute for file filename cannot be reset. The return code from Windows API function SetFileAttributes() is rc.

Explanation

The client was unable to reset the archive attribute for the file indicated in the message. This error is due to an error received from the Windows API function SetFileAttributes().

System action

processing stops.

User response

Try the operation again. If the problem persists, it may be indicative of a problem with the file. Contact your system administrator or IBM Storage Protect administrator for further assistance.

ANS7422E Unsupported action 'action' in schedule 'schedule name'.

Explanation

The scheduled action is unknown to the current version of the IBM Storage Protect client and cannot be performed by means of a schedule. The most likely cause is that the scheduled action requires a later version of the backup-archive client.

The unsupported action is displayed as a number because the text description is not available. Scheduled actions and their corresponding action number can be found by searching for this message on the IBM Storage Protect support site.

System action

The scheduled action is not performed or queried.

User response

Search the IBM Storage Protect support site for this message to find information about scheduled actions, their corresponding action numbers and the client version at which the action is supported. Then upgrade your IBM Storage Protect client to a version that supports running this action as a scheduled event. Until the client is upgraded, you can run the action manually if your version of the client supports it.

ANS7423E Use Set Access backup <vmname> -TYPE=VM for VMware backup file spaces. Use of the long form *fsname* is not allowed.

Explanation

You have chosen to set access using the long-form VM file space name. This name format is not platform independent and requires special processing. Use the -TYPE=VM option and supply only the VM name.

System action

The set access command is not processed.

User response

Enter the set access command using the -TYPE=VM option and the short form of the VM file space name which is simply the VM name.

ANS7500W Object '*object-name*' could not be bound to management class '*mgmt-specified*' specified in an '*option*' statement.

Explanation

The management class specified in an include statement was not valid. If the include statement is an "INCLUDE.SIZE" statement the warning message will be issued if an appropriate copygroup is defined for the management class. For example, this warning will be issued on a backup operation if no backup copygroup is defined for the management class or this message will be issued on an archive operation if no archive copygroup is defined for the management class.

System action

The management class on the include statement is ignored and processing continues.

User response

Contact the IBM Storage Protect administrator to correct the appropriate copygroup definition on the IBM Storage Protect Server.

ANS7501E An invalid host address was received. Host address is too long.

Explanation

An invalid host parameter was found in the HTTP Request. The parameter is too long. The maximum length for a host address is 64 characters.

System action

IBM Storage Protect returns HTTP error code 400 Bad Request.

User response

Use a host machine with a valid/shorter host address.

ANS7502E An invalid filename was received. Filename is too long.

Explanation

A filename passed to the dsmcad service is too long and thus invalid.

System action

IBM Storage Protect returns HTTP error code 400 Bad Request.

User response

Retry connecting to dsmcad but use a valid/shorter filename.

ANS7507W The node name entry is invalid. Please try again.

Explanation

An invalid entry is entered on the Node Name field.

System action

IBM Storage Protect prompts you to enter a valid node name.

User response

Enter a valid node name or see your system administrator for the correct syntax.

ANS7510E A NAS node cannot be used for this operation.

Explanation

NAS nodes cannot be used for operations like Access Another Node.

System action

IBM Storage Protect prompts you to enter a valid node name.

User response

Enter a valid, non-NAS, IBM Storage Protect node name.

ANS7524E SSL is required.

Explanation

SSL is required to protect the client password during authentication.

System action

Processing terminates.

User response

Enable SSL communication or set SSLREQUIRED to NO.

ANS7525E SSL is required by server.

Explanation

SSL is required to protect the client password during authentication.

System action

Processing terminates.

User response

Enable SSL communication or contact your IBM Storage Protect server administrator.

ANS7526E The SNAPSHOTROOT option is not valid with either of the following options: -GROUPNAME and -VIRTUALFSNAME.

Explanation

The SNAPSHOTROOT option is incompatible with the -GROUPNAME and -VIRTUALFSNAME options and cannot be used with either one of those options.

System action

Processing stops.

For information about backup-archive client processing options, see IBM Storage Protect Backuparchive Clients Installation and User's Guide.

ANS7527E The (-SNAPSHOTROOT) option is not valid in conjunction with *numspecs* file specifications.

Explanation

The (-SNAPSHOTROOT) option must be used in conjunction with only one file specification. It cannot be used with zero file specification (e.g., an INCREMENTAL command with no file specifications) or with more than one file specification.

System action

Processing stopped.

User response

See the appropriate *Using the Backup-Archive Client* book for your operating system for correct use of the named option.

ANS7528E The (-SNAPSHOTROOT) option for GPFS fileset is not valid without filelist

Explanation

The (-SNAPSHOTROOT) option for GPFS fileset is only supported using a filelist.

System action

Processing stopped.

User response

See the appropriate *Using the Backup-Archive Client* book for your operating system for correct use of the named option.

ANS7529E The specified SNAPSHOTROOT 'obj-name' is not valid for the BACKUP IMAGE command.

Explanation

When you use the (-SNAPSHOTROOT) option with the BACKUP IMAGE command, SNAPSHOTROOT must specify the device name of the logical volume containing the snapshot for the backup. An example is /dev/fslv01 (on Unix) or \\? \GLOBALROOT\Device\HarddiskVolumeShadowCopy1 (on Windows).

With BACKUP IMAGE, SNAPSHOTROOT cannot be used unless SNAPSHOTPROVIDERIMAGE has one of the following values in effect:

- VSS
- JFS2

System action

Processing is stopped.

User response

For the correct use of the (-SNAPSHOTROOT) option, see the appropriate *Backup-Archive Client Installation and User's Guide* book for your operating system.

```
ANS7531E The (-SNAPSHOTROOT) option
is invalid when processing the
NetWare NDS or Server Specific
Information.
```

Explanation

The (-SNAPSHOTROOT) option is only intended with NetWare file server volumes and is not compatible with processing the NDS or Server Specific Information on NetWare.

System action

Processing stopped.

User response

See the appropriate *Using the Backup-Archive Client* book for your operating system for correct use of the named option.

```
ANS7533E The specified file system 'obj-
name' does not exist or is not
local.
```

Explanation

When you use the (-SNAPSHOTROOT) option, the target and source file systems must be valid, local file systems. The file systems cannot be non-local, such as a remote NetWare drive, a remote Windows drive, or an NFS mount. The (-SNAPSHOTROOT) option is valid for local operations only.

System action

Processing is stopped.

For the correct use of the (-SNAPSHOTROOT) option, see the appropriate *Backup-Archive Client Installation and User's Guide* book for your operating system.

ANS7534W Initialization functions cannot open /dev/tty special file. errno = errno-value, error message

Explanation

Special file /dev/tty, required by command line internal editor could not be opened during initialization. The system set the error code *errno-value*.

System action

Processing continues as if EDITOR option was set to NO.

User response

Check your terminal settings.

ANS7535W Command line internal editor can not be initialized.

Explanation

EDITOR option is set to YES in the options file, but command line internal editor can not be started.

System action

Processing continues as if EDITOR option was set to NO

User response

Check previous messages to determine the reason why the internal editor could not be started.

ANS7543E Error: Scout is not available for object query. Either scout is not running or the initial file system scan has not finished.

Explanation

The scout daemon must be running for the reconcile process to do a query for all migrated files. If the scout daemon is not running or the initial file system scan has not finished you cannot run the reconcile tool in orphan check mode.

System action

Processing stops.

User response

Ensure that the scout daemon is running. If the scout daemon is not running, restart it and retry the command. If the scout daemon is running, wait until it finishes the initial file system scan. You can check the current status of the scout daemon by using the dsmscoutd scanplan command.

ANS7544E ICC routine *icc-routine* failed with the following error: "*error-string*".

Explanation

There was an error within ICC cryptography library while processing the data. For example, this problem can occur when encrypted client data is corrupted, so the restore operation cannot correctly decrypt it. This message reports an error code and problem description which can be used by IBM Storage Protect technical support personnel to determine the cause of the failure.

System action

The processing stops.

User response

Ensure IBM Storage Protect software is installed correctly. If needed, reinstall the software. Make sure you use the correct encryption key password for the data. Make sure there are no IBM Storage Protect server or network problems that may affect the transfer of data. If the problem still exists, contact IBM Storage Protect technical support.

ANS7545E Unexpected error while encrypting the data.

Explanation

There was an error while encrypting the data. See the error log for more information.

System action

The object is not backed up.

User response

Ensure IBM Storage Protect software is installed correctly. If needed, reinstall the software. Retry the operation. If the problem still exists, contact IBM Storage Protect technical support.

ANS7546E Unexpected error while decrypting the data.

Explanation

There was an error while decrypting the data. See the error log for more information. This can happen if the encrypted data has been corrupted while in storage, during the network transfer, or both.

System action

The object is not restored.

User response

Ensure IBM Storage Protect software is installed correctly. If needed, reinstall the software. Make sure there are no IBM Storage Protect server or network problems that may affect the transfer of data. Retry the operation. If the problem still exists, contact IBM Storage Protect technical support.

ANS7547E Unexpected error while digesting the data.

Explanation

There was an error while digesting the data. See the error log for more information.

System action

The object is not backed up.

User response

Ensure IBM Storage Protect software is installed correctly. If needed, reinstall the software. Retry the operation. If the problem still exists, contact IBM Storage Protect technical support.

ANS7550E The absolute option requires using the CreateNewBase=yes option when performing a snapshot differential backup.

Explanation

The absolute option specified does not have any effect when performing a snapshot differential backup.

System action

Processing stopped.

User response

Try to use the CreateNewBase=yes option when performing a snapshot differential backup.

ANS7552I	timestamp ***** Processed count
	files *****

Explanation

IBM Storage Protect has processed the specified number of files.

System action

Processing continues.

User response

None.

ANS7553W	Disabled demand migration
	(ENOSPC) on file system <i>file-</i>
	system-name because of high
	threshold, low threshold, and
	pmpercentage settings.
	pmpercentage settings.

Explanation

The settings of high threshold = 100, low threshold = 100, and pmpercentage = 0 are reserved to disable demand migration and automigration. Used for GPFS driven migration.

System action

Processing continues.

User response

None.

ANS7554E provider option is required if HSMBACKENDMODE is set to TSMFREE.

Explanation

You need to specify provider option for every operation with dsmmigrate.

System action

The operation stopped.

User response

Specify the provider option value for the operation.

ANS7557E invalid provider.

Explanation

You need to specify a valid provider for every operation with dsmmigrate.

System action

The operation stopped.

User response

Specify a valid provider option value for the operation.

ANS7558E target option is required if HSMBACKENDMODE is set to TSMFREE.

Explanation

You need to specify target option for every operation with dsmmigrate.

System action

The operation stopped.

User response

Specify the target option value for the operation.

ANS7559E The absolute option requires specifying the NoJournal option when performing a Journal Based Backup for backing up fs .

Explanation

The absolute option specified does not have any effect when performing journal based backups.

System action

Incremental backup is performed.

User response

Verify that the file spaces specified are not associated with journal based backup. If the -nojournal option is also specified, then this message will not appear.

ANS7566E Unable to load external library: *reαson*

Explanation

There is no valid library in hsm/bin directory.

System action

The operation stopped.

User response

Copy a valid external library to hsm/bin directory.

ANS7567E program-name:External recall failed! Reason:

Explanation

There is no valid library in hsm/bin directory.

System action

The operation stopped.

User response

Copy a valid external library to hsm/bin directory.

ANS7641I The user does not have administrative credentials to perform a full system state backup.

Explanation

The user account used to perform system state backup including ASR Writer data must be a member of the Administrators group.

System action

System state backup skips ASR Writer data.

User response

Log on with a user who is a member of the Administrators group or add this user to the Administrators group. Then try the system state backup again.

ANS7642E An error occurred creating the registry directory structure.

Explanation

An error occurred while creating the directory structure to save or replace a registry key.

System action

Registry function fails.

User response

Ensure that the user account that is running the backup of the registry has the proper authority. If the user account has the proper authority, you might need to restart the machine. There might be operations that are pending which have a file or files in the registry directory structure locked.

ANS7650E The user does not have sufficient privileges to execute IBM Storage Protect.

Explanation

The user account used to execute IBM Storage Protect must have the "Back up files and directories" and the "Restore files and directories" security settings assigned.

System action

Processing stops.

User response

Assign the "Back up files and directories" and the "Restore files and directories" security settings to the account using the Windows Local Security Settings tool or use a different user-id to execute IBM Storage Protect.

ANS7660E An error occurred replacing one or more registry keys.

Explanation

The registry key or keys being replaced are exclusively held by another process. The registry keys were previously restored but the system was not restarted.

System action

processing stops.

User response

Restart the system and try the restore operation again.

ANS7709E	Restore operation failed. Not all
	files were restored.

Explanation

Restore operation failed due to an error.

System action

Operation completed.

User response

Check the error log for more details.

ANS7899E	The client referenced a
	deduplicated extent that does not

exist on the IBM Storage Protect server

Explanation

The deduplicated extent has been deleted from the server during the backup or archive operation. If you are using deduplication cache, it might be out of synch with the IBM Storage Protect server.

System action

The processing stops.

User response

Retry the operation. If the problem persists, turn off deduplication and retry the operation.

ANS7900I	Deduplication cache has been
	reset because it is not
	synchronized with the IBM Storage
	Protect server

Explanation

The deduplication cache contains deduplicated extent entries that do not exist on the IBM Storage Protect server. This occurs when the extents are deleted from the IBM Storage Protect server after they were recorded in the deduplication cache.

System action

The deduplication cache is reset, and all cache entries are removed. The processing continues.

User response

None

ANS7901W Client deduplication and *optionname* are mutually exclusive.

Explanation

The following features cannot be used with deduplication: lan-free, subfile, NAS, useTsmBuffers.

System action

Client deduplication is disabled.

User response

Review the configuration. Do not configure deduplication with the lan-free, subfile, NAS, or useTsmBuffers features.

Client deduplication cache is full. Cache is reset.

Explanation

The number of entries cached in the client deduplication cache has exceeded the configured size for the cache.

System action

The deduplication feature is designed so that this happens periodically. The cache is reset to no entries.

User response

You can reconfigure the client deduplication cache size to a larger value to reduce the frequency of resets.

ANS7903W Client deduplication cache is locked by another process.

Explanation

Another process is using the client deduplication cache.

Only one process may use it at a time.

System action

This process does not use the client deduplication cache.

The server deduplication is not changed.

User response

You can serialize processes using the client deduplication cache. Or you can reconfigure the current process to use a different cache path to avoid contention.

ANS7904E Client deduplication and lan-free or subfile backup are mutually exclusive.

Explanation

Client deduplication and lan-free or subfile are mutually exclusive.

System action

Client deduplication is disabled.

User response

Review the configuration. Do not configure deduplication with the lan-free or subfile feature.

ANS7906W

The current storage pool either ran out of space or the current object exceeded the maxsize configuration parameter for the storage pool, data will be stored into the next pool - deduplication is disabled.

Explanation

The current storage pool on the IBM Storage Protect server is either out of space or the current object exceeded the maxsize configuration parameter for the storage pool. Data will be stored in the next storage pool. Deduplication is disabled and the transaction is being resent.

System action

Deduplication is disabled to allow the backup to complete.

User response

Contact your system administrator to add volumes to the current storage pool.

```
ANS7907W Connection to repository repos-
name failed. Retrying with repos2-
name.
```

Explanation

Unable to connect to the FastBack DR Hub repository. Retry using FastBack server repository.

System action

Retry operation.

User response

Specify a vaild repository.

ANS7908E Unable to mount FastBack snapshot policy '*Policy*' client '*Client*' volume '*Volume*'. Reason: *reason*

Explanation

IBM Storage Protect Mount failed.

System action

IBM Storage Protect cannot continue processing.

Check the Recovery Agent logs for information about why the mount operation failed to complete.

ANS7912E FastBackMount or FastBackShell is not installed.

Explanation

Failure initializing FastBack environment. FastBackShell or FastBackMount are not installed or are not located in the FastBack install directory.

System action

The FastBack operation cannot continue.

User response

Reinstall the software. The FastBackShell and FastBackMount must be installed on the dedicated proxy computer.

ANS7913E The given branch was not found in the DR Hub repository.

Explanation

The parameter to the required fbbranch option is incorrect.

System action

The operation cannot continue.

User response

Correct the parameter given for the fbbranch option.

ANS7914E Incremental backup of FastBack client 'vmname' failed with RC rc

Explanation

The archive or incremental backup of FastBack client volumes failed.

System action

The archive or backup of FastBack client finished with failures. The next FastBack client will be processed. The reason for the failure is written to the local client error log.

User response

Check the local client error log for reason for the failure.

ANS7915E

Failure mounting FastBack client '*vmnɑme*' with FastBack command. RC=*rc*

Explanation

The FastBackMount command failed to mount a FastBack volume.

System action

The archive or backup of the FastBack volume can not continue. The next Volume in in line will be processed. The output of the FastBackMount command will show the reason for the failure.

User response

Check the local client error log for the reason for the failure. Issue a FastBack command for the FastBack volume to determine the reason for the failure. Refer to the documentation for that message for more information.

```
ANS7916E Failure initializing FastBack
environment.RC=rc
```

Explanation

Failure initializing FastBack environment. Can not find FastBackShell.exe command. The FastBackShell or FastBackMount is not installed or FastBackShell.exe command is not located in the FastBack install directory.

System action

The backup can not continue. The output of the FastBack command will show the reason for the failure.

User response

Issue a FastBack command to determine the reason for the failure. Refer to the documentation for that message for more information. The FastBackShell and FastBackMount must be installed on the backup proxy computer.

ANS7917E No FastBack snapshots found for input policy, client and volume combination.

Explanation

Failure processing fbClientName option.

System action

The backup cannot continue.

User response

Check for errors in the FBClientName option value. Refer to the documentation for the FBClientName option for more information.

ANS7918E Failure locating mounted volumes for FastBack client 'vmname' volumes. Failed with RC=rc

Explanation

FastBack client volumes can not be found. Volume mount points are not available on the backup proxy computer.

System action

The backup of the FastBack client can not continue. The next FastBack client in the list will be processed. The output of the FastBackMount command will show the reason for the failure.

User response

Issue a fastbackshell mount add command for the FastBack client volume to determine the reason for the failure. Refer to the documentation for that message for more information.

ANS7919E Password for Host *host* could not be read from encrypted password file.

Explanation

Use dsmc SET PASSWORD -type=FastBack 'FastBack hostname' 'userid' 'password' to save encrypted password

System action

The backup cannot continue.

User response

Use dsmc SET PASSWORD -type=FastBack 'FastBack hostname' 'userid' 'password' to save encrypted password

ANS7936E *objType objName* not found in dump.

Explanation

IBM Storage Protect server could not find the object that is specified in the FastBack Dump command..

System action

IBM Storage Protect skips the current object.

User response

Ensure that there is at least one snapshot for this FastBack volume, client, and policy. Ensure that a correct object is specified as input.

```
ANS7937E No objType found in dump for input 
objType1 objType2.
```

Explanation

IBM Storage Protect server found no clients for the specified policy. IBM Storage Protect server found no volumes for the specified FastBack client.

System action

IBM Storage Protect skips the current object.

User response

Ensure that there is at least one snapshot for this FastBack volume, client, and policy. Ensure that a correct object is specified as input.

```
ANS7938E Unable to dismount FastBack
volume 'volName'. RC = rc
```

Explanation

IBM Storage Protect Dismount failed.

System action

User response

ANS7939E Invalid FastBack volume specification.

Explanation

You must enter at least one FastBack client with the "-fbclientname=" option before entering a FastBack volume name.

System action

When entering a FastBack volume name, enter at least one FastBack client name using the "-fbclientname=" option.

ANS7940W SUBDIR NO is not valid in this context. SUBDIR will be forced to YES for FastBack commands.

Explanation

When using FastBack, SUBDIR is forced to YES to ensure that the whole volume is processed.

System action

SUBDIR is forced to YES.

User response

To avoid this message, do not use SUBDIR NO with the command.

ANS7941E FastBack invalid repository name or domain not set in password file entry for *hostname*.

Explanation

IBM Storage Protect The FastBack repository name is invalid or the domain has not been set in the password file when specifying the REP form of the repository.

System action

IBM Storage Protect

User response

Issue the command dsmc set password server userid:domain password -type=fastback.

ANS7942E Maximum number of FastBack *objName* objects exceeded.

Explanation

IBM Storage Protect The maximum number of FastBack objects shown in the message has been exceeded.

System action

IBM Storage Protect

User response

Re-run the command with no more than the maximum number of objects specified.

ANS7943E The combination of *objName* and *objName* is invalid.

Explanation

IBM Storage Protect The combination of options specified is invalid.

System action

IBM Storage Protect

User response

Re-run the command with a compatible set of options.

ANS7944W The number of FastBack clients specified *client* is greater than the number of FastBack clients found *client*.

Explanation

IBM Storage Protect One or more of the FastBack clients specified was not found. Look for message ANS7936E specifying the client name.

System action

IBM Storage Protect

User response

Correct the names of the clients specified.

ANS7945W The number of FastBack policies specified *policy* is greater than the number of FastBack policies found *policy*.

Explanation

IBM Storage Protect One or more of the FastBack policies specified was not found. Look for message ANS7936E specifying the policy name.

System action

IBM Storage Protect

User response

Correct the names of the policies specified.

ANS7946E	FastBack shell command
	timeout.SSH Keys may not be
	configured for no password.

IBM Storage Protect The FastBack shell command timeout. SSH may not be configured properly.

System action

IBM Storage Protect

User response

Correct SSH configuration.

ANS7947E The root user .ssh directory was not found. SSH is not configured properly.

Explanation

IBM Storage Protect SSH is not configured properly for the root user.

System action

IBM Storage Protect

User response

Correct SSH configuration.

ANS7948E The public key for the FastBack server was not found. SSH public keys are configured properly.

Explanation

IBM Storage Protect The SSH public keys are not configured properly for the root user.

System action

IBM Storage Protect

User response

Correct SSH configuration.

ANS7949E Th

The connection to FastBack server failed.

Explanation

IBM Storage Protect The connection to FastBack server failed.

System action

IBM Storage Protect

User response

Insure that the FastBack server on the target machine is runing properly.

ANS7950E The FastBack server is not installed on the target machine.

Explanation

IBM Storage Protect The FastBack server is not installed on the target machine.

System action

IBM Storage Protect

User response

Install the FastBack server on the target machine or specify a different target machiner.

ANS7951E The FastBackShell on the target machine returned with the message *errormsg* .

Explanation

IBM Storage Protect An error occurred with the command issued to the FastBackShell on the target machine.

System action

IBM Storage Protect

User response

Correct the options specified on the commandr.

ANS7952E The package *package* required for FastBack support is not installed.

Explanation

IBM Storage Protect The required package is not installed.

System action

IBM Storage Protect

User response

Install and configure the required package.

ANS7953E The FastBack shell scripts returned an unexpected error *error*.

IBM Storage Protect The FastBack shell scripts returned an unexpected error.

System action

IBM Storage Protect

User response

Correct the error.

ANS7954E The SSH connection failed. The SSH daemon may not be started or configured on the target machine

Explanation

IBM Storage Protect Ensure that the SSH daemon is configured correctly.

System action

IBM Storage Protect

User response

Correct the error.

ANS7955E The cygdrive-prefix is set incorrectly.

Explanation

IBM Storage Protect Ensure that cygdrive-prefix is set to / in the ssh cygwin environment. The command mount -s --change-cygdrive-prefix / can be use to set the drive prefix correctly.

System action

IBM Storage Protect

User response

Correct the error.

ANS7956E Unable to execute cygwin shell commands. The cygwin environment may be incorrectly

Explanation

IBM Storage Protect Use ssh to connect to the cygwin shell and ensure that the cygwin environment and cygdrive are configured correctly.

System action

IBM Storage Protect

User response

Correct the error.

ANS7957E Unable discover the FastBackShell location in the registry

Explanation

IBM Storage Protect Check that the FastBackShell was installed on the Windows FastBack server machine.

System action

IBM Storage Protect

User response

Correct the error.

ANS8000I Server command: 'command'.

Explanation

The specified command is being sent to the server. This message is displayed when the command is generated from a macro or when the client is running in batch mode.

System action

The command is sent to the server for processing.

User response

None.

ANS8001I Return code return code value.

Explanation

The error code shown has been returned from the preceding server command. This message is preceded by a server message explaining the reason for the error code.

System action

None.

User response

None.

ANS8002I Highest return code was *return* code value.

At exit from the client, the highest return code encountered during the session is displayed.

System action

This value is used as the program exit code.

User response

None.

ANS8003I

Process number *process ID* started.

Explanation

As a result of the preceding server command, the process whose ID is shown starts to execute the command. The process can be monitored using the QUERY PROCESS command.

System action

None.

User response

None.

ANS8004W Your password will expire within daysRemaining day(s).

Explanation

The password for this id is about to expire.

System action

Logging on to the IBM Storage Protect Server will not be prevented, however, the id will be locked out once it expires.

User response

Change the password or contact your IBM Storage Protect administrator to get the password updated.

ANS8005E Java Applet failed to load. Please ensure that the Java *Java version* Plugin has been installed for this browser.

Explanation

Java Plugin is missing from browser. Since plugin is not present, applet is not able to load.

System action

Applet unable to load and message displayed.

User response

Install appropriate plugin for browser in order to use web client.

ANS8006E Unable to generate an acceptable password.

Explanation

An error occurred during a password update attempt using a generated password.

System action

The password is not updated on the server.

User response

Contact your IBM Storage Protect administrator.

```
ANS8007E The user is not authorized to perform LDAP authentication.
```

Explanation

Your node uses LDAP authentication. Your PASSWORDACCESS option is set to GENERATE but the current user cannot access the stored password to perform authentication.

System action

The operation is stopped.

User response

Run IBM Storage Protect client as root user or set PASSWORDACCESS to PROMPT.

ANS8008W Redirection inside macro whose output is redirected is ignored.

Explanation

An output redirection symbol has been encountered inside a macro. However, the output of the macro itself (or a higher level macro) is already being redirected.

System action

The redirection request is ignored.

User response

None.

ANS8010E

An attempt to backup or archive a file has exceed the maximum number of retries.

Explanation

After five unsuccessful attempts to backup or archive a file, the client will no longer attempt to send the file to the server.

System action

File skipped.

User response

Check the console or schedule log for additional information. Retry the operation at a later time.

ANS8011W	Rejected server-initiated session
	with LDAP authentication from
	peer name.

Explanation

For security, the client will not accept server-initiated sessions from servers that use LDAP authentication.

System action

The client-server session is not opened, and the schedule is not executed. The scheduler continues to wait for contact by a server that uses LOCAL authentication.

User response

If the client system is supposed to accept scheduled events from the prompting IBM Storage Protect server, either ask the IBM Storage Protect server administrator to configure your node to use LOCAL authentication, or do not use server-initiated sessions. If the client system is not supposed to accept scheduled events from the prompting server, ask the IBM Storage Protect server administrator to remove the client node name from the schedule on the prompting server.

ANS8012E

Option processing storage exhausted.

Explanation

During processing of the client options file, the client runs out of memory.

System action

The client session is ended.

User response

Make more memory available and restart the administrative client.

ANS8013I Invalid encryption key password

Explanation

The key you entered does not match the key that was used to encrypt the file during backup. The file can not be restored unless the matching key is entered.

System action

User is prompted for encryption key password.

User response

Enter the correct encryption key password.

ANS8014E Insufficient information to connect to host.

Explanation

The client options file or command line, or both, do not contain enough communications information to successfully connect to the server system. For example, with TCP/IP both the TCPPort number and TCPServer address are required to make a connection.

System action

The administrative client session is ended.

User response

Determine what information is needed to establish a connection for your communications method and then specify all that information in your client options file or on the administrative client command line.

ANS8015E File '*file spec*', error code *error code* from options processing.

Explanation

An unknown error code is returned from the routine that processes the client options file.

System action

The administrative client session is ended.

User response

Attempt to determine the error and correct it. If the problem persists, contact your service representative.

ANS8016E Command line parameter parameter number: 'parameter' is too long.

Explanation

The specified command line parameter exceeds the maximum length for a command line parameter.

System action

The administrative client session is ended.

User response

Reissue the command with a shorter parameter.

ANS8017E Command line parameter parameter number: 'parameter' is not valid.

Explanation

The command line parameter shown is not a valid administrative client parameter.

System action

The administrative client session is ended.

User response

Reissue the command with valid parameters.

ANS8018E Administrative command not valid in Console mode.

Explanation

The Console Mode option has been specified but the client encounters what appears to be a server command on the command line.

System action

The administrative client session is ended.

User response

Reissue the command with no server command.

ANS8019E Id and password must be supplied in Batch mode.

Explanation

A server command has been encountered on the command line, but no administrator ID or password, or both, are specified.

System action

The administrative client session is ended.

User response

Reissue the command and include the -ID and -PASSWORD parameters on the command line.

ANS8020E Unable to open file '*file spec*' for output.

Explanation

The file name specified in the -OUTFILE option cannot be opened.

System action

The -OUTFILE parameter is ignored.

User response

Allow processing to continue or exit the session and correct the file name.

ANS8021E Exiting Batch mode session due to output file error.

Explanation

The file specified in the -OUTFILE parameter cannot be opened for a session running in Batch mode.

System action

The administrative client session is ended.

User response

Reissue the command with a valid output file name or make space available for the output file.

ANS8022E Output will be written only to stdout.

Explanation

The file specified in the -OUTFILE parameter cannot be opened, so output is written only to the standard output stream.

System action

Output that would have been written to the output file is written to the standard output stream.

Allow processing to continue or exit the session and correct the file name.

ANS8023E Unable to establish session with server.

Explanation

The administrative client cannot start a session with the requested server. This message is preceded by another message that explains the reason for the error.

System action

The administrative client session is ended.

User response

Attempt to correct the error. If the problem persists, contact your service representative.

ANS8024E End of macro after continued command line.

Explanation

A macro containing a continuation line has been executed, but no more lines are found in the macro file.

System action

The continued command is ignored, and an error return code is set for the macro.

User response

Correct the macro in error.

ANS8025E I/O Error reading command input.

Explanation

The client is unable to read an input command from the terminal.

System action

The administrative client session is ended.

User response

Correct the problem on the terminal and retry the administrative session.

ANS8026E Input line longer than maximum of *max length* characters. Use continuation.

Explanation

An input command line is longer than the maximum input line length allowed.

System action

The input command is ignored.

User response

Reissue the command with several lines using continuation characters.

ANS8027E Unterminated comment in command.

Explanation

An input command contains an opening comment mark but no closing comment mark.

System action

The input command is ignored.

User response

Reissue the command with matching comment marks.

ANS8028E Command longer than maximum of *max length* characters.

Explanation

An input command longer than the maximum command length allowed has been entered.

System action

The input command is ignored.

User response

Reissue the command with fewer characters. This could mean replacing series of repeating blanks with a single blank.

ANS8029E Macro processing terminated.

Explanation

An error occurs during processing of a macro because the -ITEMCOMMIT option is not specified on the command line. Processing of this macro and any higher level macro is terminated.

System action

All current macro processing ends.

Specify the -ITEMCOMMIT option on the command line to ensure that the server commits each command in the macro individually.

ANS8030E Substituted command longer than maximum of *max length* characters.

Explanation

After variable substitution, an input command is longer than the maximum command length allowed.

System action

The input command is ignored.

User response

Reissue the command with fewer characters. This may require replacing a series of repeating blanks with a single blank.

ANS8031E Missing name of macro to execute.

Explanation

A macro command is encountered that does not contain a macro name.

System action

The command is ignored.

User response

Reissue the macro command with a macro file name.

ANS8032E Could not allocate storage to process macro 'file spec'.

Explanation

The client cannot allocate enough memory to process the macro shown.

System action

The macro is ignored and an error is returned.

User response

Make more memory available to the client and retry the macro command.

ANS8033E LDAP authentication is not supported by Web client.

Explanation

The id you entered uses LDAP authentication. LDAP authentication is not supported by Web client.

System action

Login is unsuccessful.

User response

Use an id with LOCAL authentication.

ANS8034E Your administrator ID is not recognized by this server.

Explanation

The administrator ID entered is not known to the requested server.

System action

The administrative session terminates.

User response

Ensure that you are using a registered administrative ID for the server to which you are connecting.

ANS8036E Administrative command not valid in Mount mode.

Explanation

The Mount Mode option has been specified but the client encounters what appears to be a server command on the command line.

System action

The administrative client session is ended.

User response

Reissue the command with no server command.

ANS8037E Missing name for redirection file.

Explanation

A command is entered that contains an output redirection symbol but no output file name.

System action

The command is ignored and an error is returned.

Reissue the command with an output file name.

ANS8038E	Unable to open file ' <i>file spec</i> ' for
	redirection.

Explanation

A command has been entered that specifies an output redirection file, but the file cannot be opened.

System action

The command is ignored and an error is returned.

User response

Reissue the command with a valid output file name or make space available for the output file.

ANS8041E The server connection has been lost and cannot be re-established.

Explanation

During an administrative session, the client discovers that the connection with the server has been severed; an attempt to reestablish the connection fails.

System action

The client session is ended.

User response

Determine the cause of the failure; then try to restart the session at a later time. If the problem persists, contact your service representative.

ANS8045E Communications error.

Explanation

An unexpected communications error occurs during an administrative session.

System action

The client session is ended.

User response

Verify that communications are active between the client and server machines. Server outages, processor outages, and communication controller outages can cause this error.

ANS8046E

The client connection with the server has ended due to an unexpected error.

Explanation

The error log might contain other messages related to this error.

System action

The client session ends.

User response

Check the communication link between the client and server to ensure that it is operational. Examine the client error log for additional messages related to this error.

ANS8047E The client connection with the server has ended due to a communications buffer overflow.

Explanation

The error log might contain other messages related to this error.

System action

The client session ends.

User response

Try the operation again. Check the communication link between the client and server to ensure that it is operational. Examine the client error log for additional messages related to this error.

ANS8048W	Warning! Performing image
	restore of the Linux file system
	'src' to an alternate destination
	'dest' is not recommended as this
	may result in duplicate UUIDs
	leading to failed mounts after a
	successful restore.

Explanation

Performing an image restore of a Linux file system to an alternate destination may result in duplicate UUID leading to failed mounts after a successful restore. On Linux, some file systems use UUID to identify themselves. If you took an image backup of such volume and restored it to a different location, you will have two volumes with the same UUID. If you use UUID to define your file systems in /etc/fstab, be aware that IBM Storage Protect may be unable to mount the restored file system correctly. To avoid such situation, restore the image to its original location.

System action

Processing continues.

User response

If it is not possible or not desirable to avoid performing an image restore to an alternate destination, change the UUID of either the original or restored volume. Refer to your Linux documentation for instructions on how to do this. You may also need to edit your /etc/ fstab manually to allow the original, the restored or both volumes to mount.

ANS8049E A connection with the server cannot be established due to a communications time-out.

Explanation

The error log might contain other messages related to this error.

System action

The client session ends.

User response

Check the communication link between the client and server to ensure that it is operational. Examine the client error log for additional messages related to this error.

ANS8050E

The IBM Storage Protect server is not accepting administrative sessions on the client port. You must use the port number designated for administrative sessions.

Explanation

The IBM Storage Protect server is configured to not allow administrative sessions on the client TCP/IP port. A different port number has been designated for use by administrative sessions.

System action

The administrative session is not established.

User response

Use the TCPADMINPORT client option to specify the TCP/IP port number that the IBM Storage Protect

server uses for administrative sessions. See your IBM Storage Protect server administrator if you do not know the correct port number.

ANS8052E Unable to decrypt file 'filespace namepath-namefile-name'Please try to restore this file individually

Explanation

File could not be decrypted and restored.

System action

File is not restored.

User response

Restore the file separately.

ANS8053E The network cannot be accessed.

Explanation

The error log might contain other messages related to this error.

System action

The client session ends.

User response

Check the communication link between the client and server to ensure it is operational. Examine the client error log for additional messages related to this error. Try the operation again.

```
ANS8054E No memory available to service request.
```

Explanation

Sufficient server memory is not available.

System action

The client session is ended.

User response

Retry the administrative session. If the problem persists, contact your service representative.

ANS8055E The server has insufficient resources to perform the operation.

The server ran out of resources. A lack of storage or other problem condition does not allow any new activity. The server activity log might contain additional information about this problem.

System action

The client session ends.

User response

The IBM Storage Protect administrator should examine the IBM Storage Protect server activity log to determine the source of the resource constraints. Try the operation again when the server is under less load.

ANS8056E Your administrator ID is locked.

Explanation

The administrative ID entered has been locked by a system administrator and cannot be used.

System action

The client session is ended.

User response

Contact your system administrator to unlock your ID.

ANS8057E	The requested language files are
	not available.

Explanation

The NLS repository for the language specified is not available.

System action

The client session is ended.

User response

Use a different language or obtain a copy of the NLS repository for the language desired.

ANS8058E The specified path is a Linux Btrfs subvolume and is not valid for image backup.

Explanation

Linux Btrfs subvolumes are not supported for image backup.

System action

The image backup operation is not performed.

User response

Try the operation again using a valid Linux Btrfs file system.

ANS8060E Error validating file 'VHDX file name'

Explanation

IBM Storage Protect cannot locate the file or the file format is not valid.

System action

The backup operation does not start.

User response

Try the operation again. If the problem continues, check the error log file for information about how to resolve this issue.

ANS8061E	Session Rejected: The server does
	not allow a signon
	as a Unicode enabled
	administrative client

Explanation

The administrative client is unable to establish a connection to the server because of a unicode enabling mismatch between server and client.

System action

The client session is ended.

User response

Register a new administrator from a different administrative client or the server console, and signon with the new administrator ID.

ANS8062E Client-to-Client communication is not allowed to take place when IBM Storage Protect Server authentication is turned off.

Explanation

Client-to-Client communication requires IBM Storage Protect Authentication to be enabled.

System action

Processing stops.

User response

Turn IBM Storage Protect Server authentication on using the Set AUthentication ON command.

ANS8063E The remote IBM Storage Protect Client Acceptor associated with Node '*name*' could not authenticate with the IBM Storage Protect Server.

Explanation

Some IBM Storage Protect Client operations require the Backup/Archive Client to contact Clients on remote machines. The remote machine in question cannot authenticate with the IBM Storage Protect Server.

System action

Processing stops.

User response

On the remote machine, create a new IBM Storage Protect password for the Client Acceptor or verify that the current password is still valid before retrying the operation.

ANS8064E	Communication timeout. Reissue
	the command.

Explanation

The connection to the server is ended because of a communication timeout from the server.

System action

The server does not process the command.

User response

Reissue the command. If necessary, increase the values of IDLETIMEOUT and COMMTIMEOUT options in the server options file.

ANS8103W A command was not successful. command : command IBM Storage Protect function name : function-name error output : error-output return code : return code IBM Storage Protect file : filename (line-number)

Explanation

IBM Storage Protect client called an external program that failed.

System action

Depending on the circumstances, the failure may or may not prevent further processing.

User response

See addition information in the error log. Use the information provided in this message for troubleshooting or when talking with IBM Storage Protect support.

ANS8104W Cannot determine EFS status of the file system '*file-system name*', errno='*errnor number*', processing data normally.

Explanation

IBM Storage Protect cannot determine EFS status on the specified filesystem. No EFS specific processing will take place for files on this filesystem. If EFS is indeed enabled on the filesystem, all accessaible files will be backedup in cleartext.

System action

The filesystem will be processed as a regular filesystem.

User response

Contact your system administrator to determine the cause of the error reported in the message.

```
ANS8105W Unable to remove snapshot for volume 'filespace-name'.
```

Explanation

IBM Storage Protect client was unable to remove the snapshot used for image backup.

System action

Processing continues.

User response

See additional information in the error log. Use lvdisplay command to view the active snapshots and lvremove command to remove the snapshot manually.

ANS8106E Support for multiple IBM Storage Protect servers is enabled on this node. The server name must be specified

for this command.

Explanation

When a node is enabled to support multiple IBM Storage Protect servers, the command must specify a valid IBM Storage Protect server name.

System action

Processing stopped.

User response

Specify a valid server name for this command.

ANS8107I The -server='option-value' option value is ignored. The reconciliation will proceed with the default server default-server.

Explanation

The -server option is valid only in a multiple-server environment, and must be used only with the two-way, orphan-check reconciliation mode.

System action

Processing continues.

User response

Use the -server option only with the two-way, orphancheck reconciliation mode.

ANS8201E	Windows Hyper-V incremental
	backups require Windows 2012 or
	later. On Windows Server 2016 or
	later, the virtual machine version
	must be greater than 5.

Explanation

IBM Storage Protect can only perform incremental backups of Windows Hyper-V on Windows operating systems of Windows Server 2012 and later. If running on Windows Server 2016 or later than the virtual machine version must be greater than 5.

System action

The incremental backup operation was stopped.

User response

To access incremental backups for Windows Hyper-V, upgrade the operating system to Windows Server 2012 or later. On Windows Server 2016 and later, the virtual machine version must be greater than 5 to support Microsoft Hyper-V Resilient Change Tracking (RCT).

ANS8503I No matching option found for pattern: '*pattern*'.

Explanation

You specified a pattern which does not match the name of any supported option.

System action

This message is the only response to your query.

User response

Specify a different pattern or omit the pattern to display all options.

```
ANS8563E Recall mode has an invalid value:
invalidValue.
```

Explanation

The recall mode you try to enable on the system is not existing.

System action

None.

User response

Check the value of the recall option.

```
ANS8565W ProgramName: list of recall IDs not
found in queue. These recalls are
already finished:
```

Explanation

The program is not able to find the recall IDs and is not able to delete these processes.

System action

None.

User response

Check that recall IDs exist and are correct.

ANS8778E A browser program cannot be found or cannot be started. An error occurred executing the command. *command* Verify that a browser is installed and works correctly on your local machine.

Explanation

A browser program cannot be found, so it is not possible to access the IBM Storage Protect Web site and online documentation.

System action

IBM Storage Protect continues to process user requests.

User response

For the Windows platform, the default system browser is used. Verify that a browser is installed on your machine.

ANS8779E A browser program cannot be found or cannot be started. One of the following browsers is required: *browser-list* Verify that one of these browsers is installed and works correctly on your local machine.

Explanation

A browser program cannot be found, so it is not possible to access the IBM Storage Protect Web site and online documentation.

System action

IBM Storage Protect continues to process user requests.

User response

For UNIX platforms, a list of supported browsers is provided in the README. Install the required browser to access the IBM Storage Protect Web sites and online documentation.

ANS8780E A browser program cannot be found or cannot be started. Check the '*file-name*' file on your local machine for more information.

Explanation

A browser program cannot be found, so it is not possible to access the Web site or online documentation.

System action

IBM Storage Protect continues to process user requests.

User response

Install a browser to access the Web site or online documentation.

ANS8809E The LD_LIBRARY_PATH is either not set or is set incorrectly. Ensure that the LD_LIBRARY_PATH environment variable contains the installation directory path name.

Explanation

The LD_LIBRARY_PATH must be set and it must contain the installation directory path.

System action

The VMware backup or restore operation fails.

User response

Set the LD_LIBRARY_PATH and ensure that it contains the Backup/Archive client installation directory.

ANS8810E The LD_LIBRARY_PATH is either not set or is set incorrectly. Ensure that the LD_LIBRARY_PATH environment variable contains the installation directory.

Explanation

The LD_LIBRARY_PATH must be set and it must contain the installation directory path.

System action

The VMware backup or restore operation fails.

User response

Set the LD_LIBRARY_PATH and ensure that it contains the Backup/Archive client installation directory.

ANS8811E VMware operations can not be run when the hardware plugin product TIVsm-BAhdw is installed and loaded. Please either uninstall the hardware product TIVsm-BAhdw, or set the option DONTLOAD PIHDW in the options file to prevent the hardware plugin from being loaded.

Explanation

VMware operations are incompatible with the hardware plugin product libraries.

System action

The VMware backup or restore operation fails.

User response

Uninstall the hardware product product TIVsm-BAhdw, or set the option DONTLOAD PIHDW to prevent the hardware plugin from being loaded.

ANS8818E An error occurred trying to apply your changes. Your changes have not been applied to the system. Contact your system administrator.

Explanation

An error occurred trying to apply your changes.

System action

User changes are not applied.

User response

Contact your system administrator.

ANS8819E The following trace flag(s) are not valid: *trace-flag-list*. Correct them before continuing.

Explanation

One or more of the trace flags are not valid.

System action

Prompts the user to correct the trace flags.

User response

Correct the wrong trace flags.

ANS8830W Different server name stanzas (*HSM-stanza* and *BA-stanza*) for *file-system-name* file system for space management and backup-archive.

Explanation

The server name stanzas you specified for the space management (HSM) client and the backup-archive (BA) client are different. The inline backup and stub restore features will be unavailable for the file system.

System action

Processing continues.

User response

If you want to allow inline backup and stub restore for the file system, the MIGRATESERVER and DEFAULTSERVER options must specify the same SERVERNAME stanza in dsm.sys. You may also choose to supply a server stanza name using the SERVERNAME option in dsm.opt or on the command line. In either case the stanza name must match the stanza specified in the MIGRATESERVER option.

```
ANS8939E An unexpected error occurred
trying to filter the directory tree.
rc=return-code
```

Explanation

The filter was not applied to the directory tree.

System action

The directory tree is not filtered.

User response

Contact your system administrator for further assistance.

ANS8946E RPC call failed.

Explanation

Unable to connect receiver recall daemon.

System action

Processing stopped.

User response

System is not operating correctly or recall daemons are not started.

ANS8956E

Port *port* which is specified by the HSMRPCPORT option is already in use

Explanation

The port specified by the HSMRPCPORT option is in use by a different process.

System action

Processing stopped.

User response

Update the HSMRPCPORT with new available port number and restart HSM daemons

ANS8957E Start of RPC Server process failed

Explanation

dsmrecalld can not start RPC server.

System action

Processing stopped.

User response

Error detail can be found in system log.

ANS9005W program name: invalid 'parameter name' value: value (must be in [minimum value..maximum value]).

Explanation

The program found an invalid parameter in the space management configuration of a filesystem.

System action

The paramter value was rejected.

User response

In case you tried to set the specified value manually, choose a value from the specified range instead. If the value is read from a file system's space management configuration file (located at [fs]/.SpaceMan/hsmfsconfig.xml), edit the file accordingly. The name of the filesystem can be determined from a subsequent error message.

ANS9007W program name: invalid 'parameter name' value: value (must be in [minimum value..maximum value]).

Explanation

The program found an invalid parameter in the space management configuration of a filesystem.

System action

The paramter value was rejected.

User response

In case you tried to set the specified value manually, choose a value from the specified range instead. If the value is read from a file system's space management configuration file (located at [fs]/.SpaceMan/hsmfsconfig.xml), edit the file accordingly. The name of the filesystem can be determined from a subsequent error message.

```
ANS9008W Compression is enabled. Recall
mode for file file-name cannot be
set to partial.
```

Explanation

IBM Storage Protect can only set file attributes to a uncompressed migrated file. This file has been migrated with compression enabled.

System action

IBM Storage Protect does not set the file attributes.

User response

Recall the file to state resident disable compression and migrate the file again. Retry the operation.

ANS9009E program name: found invalid space management configuration for 'filesystem'.

Explanation

The program found an invalid space management configuration for the given filesystem.

System action

The space management configuration was rejected for the given filesystem . When updating an existing configuration, invalid configurations to set are ignored. When a persistent configuration file is invalid, the filesystem will appear to not have space management enabled.

In case you tried to update space management for this filesystem manually, enter a valid configuration instead. In case the persistent configuration file is invalid, edit the file accordingly; alternatively, you can add space management explicitly (which will remove / overwrite the existing configuration). The reason for the configuration can be determined from a preceding error message. The filesystem's space management configuration file is located at 'filesystem'/.SpaceMan/ hsmfsconfig.xml.

ANS9010E program name: could not parse space management configuration file 'configuration file' for filesystem.

Explanation

The space management configuration file for the given filesystem is present but its content appears to have invalid format.

System action

The configuration was rejected. The filesystem will appear to not have space management enabled.

User response

Check the given space management configuration file; it is supposed to contain a well-formed XML document with a root element named 'HsmFsConfig'. To create a new configuration file, you can simply add space management to this filesystem.

ANS9011E program name: could not write space management configuration file 'configuration file' for filesystem.

Explanation

IBM Storage Protect could not write and save the space management configuration file for the given filesystem.

System action

IBM Storage Protect did not save the space management configuration information. If you tried to add space management for this filesystem, it was not added. If you tried to update the space managment configuration, it was probably not updated. If an existing configuration file in old format was read successfully, but could not be converted to XML format, space management will be active for this filesystem with the configuration from the old file.

User response

Determine if there is any reason why the given file cannot be written.

ANS9012E *error-program*: Command must be run by root user.

Explanation

IBM Storage Protect requires that a root user perform this operation.

System action

IBM Storage Protect terminates the operation.

User response

Change to root user, and then retry the operation.

```
ANS9016E Cannot get space management migration status for pαth.
```

Explanation

An error occurred while trying to get the space management migration status. Either the permissions for the status file are not set correctly, or the status file is damaged.

System action

IBM Storage Protect terminates the operation.

User response

The root user should check the permissions of the status file, or contact the service representative.

ANS9017W	error-program: Minimum number
	of recall daemons min-dsmrecalld
	cannot be greater
	than maximum number of recall
	daemons <i>max-dsmrecalld</i> ;
	defaulting to minimum min-
	dsmrecalld and maximum max-
	dsmrecalld.

Explanation

A minimum number of recall daemons has been entered that is greater than the maximum number of recall daemons.

System action

IBM Storage Protect uses defaults instead of the values specified in the client system options file (dsm.sys).

User response

Correct the MINRECALLDAEMONS and MAXRECALLDAEMONS options in the client system options file and retry the operation.

ANS9020E A session could not be established with a IBM Storage Protect server or client agent. The return code is *tsm-error;*.

Explanation

An issue prevented the client from making a connection with the IBM Storage Protect server. Additional detail is not available to include with this message. However, additional messages are likely to be reported in the IBM Storage Protect error log.

System action

Processing stops.

User response

Check the error log for additional messages. Refer to those messages to determine how to resolve any reported issues. If the IBM Storage Protect-error is -50, there is a communication failure. Typical causes of this error include misconfiguration of the server TCP/IP address or port. Verify the configuration and that the client system network is connected. Verify that a firewall does not prevent access to the IBM Storage Protect server. Finally, verify that the IBM Storage Protect server is running and accepting connections on the expected port.

ANS9021E error-program Unknown recall daemon (pid process-ID) terminated abnormally, status: status.

Explanation

A recall daemon stops abnormally.

System action

IBM Storage Protect terminates the operation.

User response

Try the operation again. If the problem persists, send the core file to IBM technical support for analysis.

ANS9022E error-program Recall daemon (pid process-ID) ended abnormally, status: status.

Explanation

A recall daemon stopped abnormally.

System action

The operation does not complete.

User response

Try the operation again. If the problem persists, send the core file to IBM technical support for analysis.

ANS9024E	Starting with this release all
	candidate processing is done
	internally by the IBM Storage
	Protect monitor daemon. Thus -c
	is no longer a valid
	option for dsmreconcile.

Explanation

The command line options -c and -Candidates are no longer valid for dsmreconcile as all candidates processing is now performed by dsmmonitord.

System action

IBM Storage Protect detected an invalid option. dsmreconcile is exiting.

User response

Don't use options -c and -Candidates with dsmreconcile anymore.

ANS9025E	The Data Protection for
	WebSphere plug-in version and
	the backup-archive client version
	do not match. Please upgrade your
	Data Protection for WebSphere
	plug-in.

Explanation

The release and version of the Data Protection for WebSphere plug-in is downlevel from the release and version of the Backup-Archive Client.

System action

None

User response

Upgrade Data Protection for WebSphere to the proper release and version.

ANS9028E

program name: could not acquire lock for filesystem.

Explanation

Prior to modifying a space management configuration file, it is required to lock the file in order to avoid concurrent access. If acquiring the lock fails, there was a concurrent access.

System action

The action was cancelled.

User response

Retry the same request or determine the process holding the lock.

ANS9029E The WebSphere server is running, but the server must be shut down for a restore operation. Shut down the WebSphere server and try the restore operation again.

Explanation

The WebSphere server must be brought down to perform a restore.

System action

The restore operation fails.

User response

Shut down the WebSphere server and try the restore operation again.

ANS9030W Cannot set conflicting attributes to file *file-name*.

Explanation

IBM Storage Protect cannot set the file attributes because the requested attributes are in conflict with one another.

System action

IBM Storage Protect does not set the file attributes.

User response

Retry this operation with attributes that do not conflict with each other. This error also appears if you try to set partial recall mode for an executable file.

ANS9031W	File <i>file-name</i> is not a migrated
	file.

Explanation

IBM Storage Protect can only set file attributes to a migrated file. This file has not been migrated.

System action

IBM Storage Protect does not set the file attributes.

User response

Migrate this file, and then retry the operation.

ANS9032W	File <i>file-name</i> is not in an HSM
	managed file system.

Explanation

IBM Storage Protect detects that the file is not in an HSM managed file system, and therefore, it cannot perform the operation requested.

System action

IBM Storage Protect does not set the file attributes.

User response

Add space management to the file system, migrate the file, and then retry the operation.

ANS9034E The restore operation did not complete, due to a change in the original WebSphere environment.

Explanation

The data must be restored to the same environment that it was backed up from. This includes items such as cell name, node name, and the location where WebSphere is installed.

System action

The restore operation does not complete.

User response

Perform the restore procedure in the *DP for WebSphere* book.

410 IBM Storage Protect: Client Messages and Application Programming Interface Return Codes

ANS9036W

program-name: migrated file(s) are missing on server for *number* stub file(s). Look in '*file-spec*' for file names.

Explanation

IBM Storage Protect cannot find the migrated file(s) on the server.

System action

Processing continues.

User response

Look in the path mentioned in the message for the file name. Also ensure that you are working with the correct server for this file.

ANS9050I program-name: One or more specified options are not valid.

Explanation

IBM Storage Protect The specified options are not valid. No option was changed.

System action

Processing continues without changed options.

User response

Verify the specified options and correct the command line options for the command.

ANS9051I program-name: The options were successfully changed.

Explanation

IBM Storage Protect Update of options was successful.

System action

Processing continues with changed options.

User response

Continue normal processing.

ANS9054E The plug-in was not found.

Explanation

None.

System action

None

User response

Run "dsmc show plugins" at the command prompt to see the available plug-ins on the system.

ANS9057W error-program: cannot get space information for *file-system*: error.

Explanation

IBM Storage Protect cannot get the space information for the file system.

System action

Processing continues.

User response

Verify that space management has been added to the file system.

ANS9059E *error-program*: process cannot detach to become a daemon.

Explanation

IBM Storage Protect process cannot detach itself to become a daemon.

System action

IBM Storage Protect cannot start the daemon as requested. IBM Storage Protect stops.

User response

Retry the operation.

ANS9060W *error-program*: cannot get and increase limit of open files.

Explanation

IBM Storage Protect either cannot get the limit of the number of open files, or cannot increase the limit of the number of open files.

System action

IBM Storage Protect cannot increase the number of open files, and was not able to complete the operation.

Free some file space by ending some processes or removing some files, and retry the operation.

ANS9062E File '*filename*' has changed during the backup.

Explanation

A file changed during the backup. Check the dsmerror.log file for a list of files that have changed.

System action

The backup fails.

User response

Try the backup again.

ANS9063E error-program: file system filesystem is out of inodes.

Explanation

IBM Storage Protect cannot get space for the file system because the file system is out of inodes.

System action

IBM Storage Protect cannot get space via migration.

User response

Remove some files to make more inodes available and retry.

ANS9064E *error-program*: Cannot fork a new process: *error*.

Explanation

IBM Storage Protect cannot fork a new process that is needed. If the operating system errno is EAGAIN, then the limit on the total number of processes running on the system or by a single user has been exceeded, or the system does not have the resources necessary to create another process. If the errno is ENOMEM, then there is not enough memory to create the process.

System action

IBM Storage Protect cannot complete the requested operation.

User response

Depending on the error code (errno), either allocate additional virtual memory (swap space) or increase the

operating system process limit. Then restart the HSM daemons or reboot the system.

ANS9065E File '*filename*' or file '*filename2*' has been added or removed during the backup.

Explanation

A file was added or removed during the backup.

System action

The backup fails.

User response

Try the backup again.

ANS9067W	error-program: error updating
	dsmmigfstab file for <i>file-system</i> .

Explanation

IBM Storage Protect found an error in updating the dsmmigfstab file for this file system.

System action

IBM Storage Protect does not update the dsmmigfstab file.

User response

See the preceding error message and correct the error if possible. Then, retry the operation. If problem persists, contact your system administrator.

ANS9068I program-name: dsmmigfstab file updated for file system filesystem.

Explanation

IBM Storage Protect successfully updated the dsmmigfstab file for the file system.

System action

Processing continues.

User response

Continue with normal operation.

ANS9069I	program-name: all file systems are
	reactivated to previous states.

IBM Storage Protect has reactivated all file systems managed by HSM to their previous states before the global deactivation.

System action

Processing continues.

User response

Continue with normal operation.

ANS9070I program-name: space management is now deactivated for all HSM file systems.

Explanation

IBM Storage Protect has deactivated space management for all file systems listed in the dsmmigfstab file.

System action

Processing continues.

User response

Continue with normal operation.

ANS9071W program-name: error reactivating space management for all HSM file systems.

Explanation

IBM Storage Protect found an error in trying to reactivate space management.

System action

IBM Storage Protect does not reactivate space management for HSM file systems.

User response

Make sure space management is installed correctly and retry the operation.

ANS9072W error-program: error deactivating space management for all FSM file systems.

Explanation

IBM Storage Protect found an error in trying to deactivate space management.

System action

IBM Storage Protect does not deactivate space management for FSM file systems.

User response

Make sure space management is installed correctly and retry the operation.

ANS9073W program-name: error deactivating space management for file system file-system.

Explanation

IBM Storage Protect found an error in trying to deactivate the file system.

System action

IBM Storage Protect does not deactivate space management for the file system.

User response

Make sure space management is installed correctly and retry the operation.

```
ANS9074I program-name: space
management functions have been
locally deactivated for file system
file-system.
```

Explanation

IBM Storage Protect has locally deactivated space management functions like migration, recall and reconciliation for the file system.

System action

Processing continues.

User response

Continue with normal operation.

ANS9075W program-name: error reactivating space management for file system file-system.

Explanation

IBM Storage Protect found an error in trying to reactivate space management for the file system.

System action

IBM Storage Protect does not reactivate space management for the file system.

User response

Verify that the specified file system is mounted and that HSM is enabled for this file system. Then try the operation again. If the problem persists, contact IBM technical support for additional assistance. Provide the /etc/filesystems (or equivalent file) and the output from the mount and dsmdf commands.

ANS9076I program-name: space management functions have been locally reactivated for file system file-system.

Explanation

IBM Storage Protect has locally reactivated space management functions like migration, recall and reconciliation for the file system. Please, note however that the space management might still be globally deactivated.

System action

Processing continues.

User response

Continue with normal operation.

ANS9077I program-name: removed space management from file system filesystem.

Explanation

IBM Storage Protect removed space management. The file system is now a native file system.

System action

Processing continues.

User response

Continue with normal operation.

ANS9078W

Space management is not removed from file system *file-system*.

Explanation

IBM Storage Protect was not able to remove space management from this file system. Possible causes:

Kernel extension is downlevel. Program is downlevel. Insufficient disk space.

System action

IBM Storage Protect is unable to complete the requested operation.

User response

Refer to the immediately preceding error message and retry the operation.

ANS9079W	program-name: no migrated files
	matching search criteria found.

Explanation

IBM Storage Protect did not find any migrated files matching the search criteria.

System action

IBM Storage Protect cannot complete the requested operation.

User response

Retry the operation with a different search criteria.

ANS9080E program-name: not enough space in file system or storage pool to recall all migrated files.

Explanation

IBM Storage Protect detects there is not enough space in the file system to hold all the migrated files if all are recalled. If you are using GPFS storage pools, each pool needs to have enough space to recall it's files.

System action

IBM Storage Protect does not attempt to recall all the migrated files.

User response

Make room in the file system by increasing the file system size or removing some files. Retry the operation.

ANS9081W

program-name: orphaned stub file(s) detected in file system filesystem.

Explanation

IBM Storage Protect detected one or more orphaned stub files. Either the migration server was changed in the client system options file after the file was migrated, or the migration server database is damaged.

System action

IBM Storage Protect does not attempt to remove space management from the file system.

User response

Determine the cause of orphaned stub files. Switch to the correct migration server and recall the migrated files. Retry the operation.

ANS9082W program-name: error encountered while reconciling file system filesystem.

Explanation

IBM Storage Protect encountered an error performing reconciliation on the file system.

System action

Processing continues.

User response

Refer to other messages displayed or messages in the log to correct the problem. Then retry the operation.

ANS9083W program-name: cannot deactivate space management on file system file-system.

Explanation

IBM Storage Protect cannot deactivate space management on the file system.

System action

Processing continues.

User response

Correct the error if possible and retry the operation.

ANS9084E

program-name: file-system is not managed or not locally managed by space management.

Explanation

There is no entry for the file system in the dsmmigfstab file or the file system is managed by another node.

System action

IBM Storage Protect will not perform space management functions on this file system.

User response

Add space management to the file system, if appropriate, and then retry the operation. If the file system is not locally managed, retry the operation on the node managing the file system.

ANS9085E	program-name: file system file-
	<i>system</i> is not managed by space
	management.

Explanation

There is no entry for the file system in the dsmmigfstab file.

System action

IBM Storage Protect will not perform space management functions on this file system.

User response

Add space management to the file system, if appropriate, and then retry the operation.

1110000	
ANS9086E	program-name: A DMAPI
	error occured adding space
	management to file system <i>file-</i>
	system, it is possible DMAPI is
	disabled on this file system. The
	system set the error code: errno =
	errno-value

Explanation

IBM Storage Protect encountered an error and cannot add space management to the file system.

System action

The Space management cannot be added to file system.

Verify that DMAPI is enabled for this file system and retry the operation.

ANS9087I

Space management is successfully added to file system *file-system*.

Explanation

IBM Storage Protect has added space management to the file system, and will now monitor its space usage. You can also perform other space management operations on this file system.

System action

Processing continues.

User response

Continue with normal operation.

ANS9088W program-name: space management is already active for file system *filesystem*.

Explanation

This message is issued when trying to add space management to a filesystem with space management already activated. It is not possible to add space management for a filesystem that already has space management activated.

System action

The action was cancelled.

User response

In case you wanted to update the filesystem's space management configuration instead, use the appropriate update command.

ANS9089E The group backup validation failed. One or more files were added, removed, or changed during the backup.

Explanation

One or more files have been added, removed, or changed from the time WebSphere was queried to the time that all the data was sent to the IBM Storage Protect server. Check the dsmerror.log file for a list of files that were added, removed, or changed.

System action

The backup fails.

User response

Try the backup again.

```
ANS9090E program-name: file-system is not a valid file system name.
```

Explanation

IBM Storage Protect received an invalid file system name. The file system is not mounted, or is not mounted correctly.

System action

Processing continues.

User response

Correct the file system name, and retry the operation.

ANS9091E The WebSphere backup validation failed. One or more files were added, removed, or changed during the backup.

Explanation

One or more files have been added, removed, or changed from the time WebSphere was queried to the time that all the data was sent to the IBM Storage Protect server. Check the dsmerror.log file for a list of files that were added, removed, or changed.

System action

The backup fails.

User response

Try the backup again. Do not install new WebSphere applications or change the WebSphere configuration while in the backup window.

ANS9092E An operation is attempted that is only supported for an primary server. However the server '*optionvalue*' is the failover server.

Explanation

Only primary server is allowed to use for reconciliation and dsmmigundelete.

System action

Processing stops.

User response

Specify the primary server.

ANS9093W

program-name: cannot update migration candidates list filename.

Explanation

IBM Storage Protect cannot update the migration candidates list because not enough memory is available to create a temporary file.

System action

Processing stops.

User response

Make some memory available by ending some processes, and then retry the operation.

ANS9094W program-name: no candidates found in file system file-system.

Explanation

IBM Storage Protect found no files eligible for migration in the file system after running dsmreconcile.

System action

Processing continues.

User response

Continue with normal operation.

ANS9098E program-name: space management does not support file system file-system.

Explanation

The space management does not support this type of file system. Space management supports only true local file systems (e.g. JFS on AIX). Space management does not support other types of file systems (AFS, NFS, etc).

System action

Processing of the file system stopped.

User response

None.

ANS9099E program-name: space management is not active for file system *file-system*.

Explanation

IBM Storage Protect found the file system did not have space management activated.

System action

Processing of that file system stopped.

User response

Reactivate space management for the file system.

ANS9100E Unable to open file '*filename*' for output.

Explanation

The file name specified cannot be opened.

System action

Make sure that user has access to write to specified file, or use different file name.

User response

Output will not be saved. Please specify different file or check permissions on chose file.

ANS9101E Migrated files matching '*file-name*' could not be found.

Explanation

File name for search pattern can not be found in the IBM Storage Protect server database as a migrated file.

System action

No query result.

User response

Verify that the search patter is correct.

ANS9117E	Virtual machine 'VM_name'
	contains one or more of the
	following unsupported special
	characters special_characters_list.

The specified virtual machine name contains characters that are not supported for virtual machine backup and restore operations. The following characters are not supported in names of restored virtual machines: ":;'\"*?,<>/\\|"

System action

The backup or restore for the specified virtual machine failed.

User response

Rename the virtual machine without using unsupported special characters.

ANS9121I Activate completed.

Explanation

A Domino activate databases operation was completed.

System action

IBM Storage Protect activated the databases.

User response

Continue with normal operations.

ANS9126E program-name: cannot determine whether space management is active or inactive for *file-system* due to error: *error*.

Explanation

The program 'program-name' indicated in the message text was unable to obtain statistics for file system 'file-system'. Therefore the program cannot determine whether space management is activated, deactivated, or globally deactivated on that file system. The message text includes a description of the Unix errno error that occurred while trying to get the state of space management.

System action

IBM Storage Protect stops the operation.

User response

Verify that the file system is mounted and accessible. Using the appropriate tools for that file system, check whether there are any I/O or other integrity errors on that file system. Then try the operation again. If the operation fails, then a system reboot might clear the error condition. If, after taking these actions the problem persists, contact IBM technical support for assistance.

ANS9128I Inactivate logs completed.

Explanation

A Domino inactivate log operation was completed.

System action

IBM Storage Protect inactivated the log.

User response

Continue with normal operations.

ANS9130E	The virtual machine name
	contains only whitespace
	characters.

Explanation

The virtual machine name that was specified contains only whitespace characters. A name consisting of only whitespace characters is not supported for virtual machine backup and restore operations.

System action

The backup or restore for the specified virtual machine failed.

User response

Rename the virtual machine using valid characters. Try the operation again.

ANS9133E program name: space management already active for filesystem.

Explanation

This message is issued when trying to add space management to a filesystem with space management already activated.

System action

The action was cancelled.

User response

Check the filesystem's space management configuration and consider updating it in case it does not match your needs. It is not possible to add space management for a filesystem that already has space management activated.

ANS9134E program name: space management not active for filesystem.

Explanation

The program requested the space management configuration for a file system where space management is not active.

System action

The action was cancelled.

User response

In case you entered the filesystem specification, check for correct spelling. It is not possible to perform space management actions on a filesystem with space management not activated.

ANS9135E program name: space management for filesystem not controlled by the local node.

Explanation

The program requested the space management configuration for a file system where space management is active, but not controlled by the local node. In cluster environments, some space management actions are allowed from the owner node only.

System action

The action was cancelled.

User response

Determine the controller node for this filesystem and retry.

ANS9136E program name: could not remove configuration file for filesystem.

Explanation

During removal of space management for the given filesystem, this configuration file could not be removed.

System action

Space management could not be deactivated for this filesystem.

User response

Determine the reason why the file could not be removed and retry.

ANS9137I File: *file-name* is not premigrated.

Explanation

File must be premigrated to migrate it.

System action

The file was skipped.

User response

The migration of premigrated files requires that the file is in premigration state.

ANS9140E The migration options premigration and stub cannot be combined.

Explanation

The migration option premigration and stub are mutual exclusive. Both options end in different results for the same file.

System action

Command ends without changes to the file.

User response

Use the migration options premigration and stub in different instances of the command.

ANS9145E Virtual machine will not be backed up because it has an empty name.

Explanation

The specified virtual machine name is empty. This is not supported for virtual machine backup and restore operations.

System action

The backup for the specified virtual machine fails.

User response

Rename the virtual machine so that its name contains supported characters.

ANS9146E The dsmrecalld daemon process running on node *local-node* cannot reach the counterpart on node remote-node. RPC error code: rpcStat-value, reason: rpcStatexplanation

Explanation

IBM Storage Protect dsmrecalld executable running on the local node was unable to connect to the remote counterpart executable via RPC.

System action

Processing of the current operation is stopped.

User response

Login to the indicated remote node and ensure that the dsmrecalld daemon processes are running. If the daemon processes are running but the warning continues, make sure that the appropriate RPC services are up and running on both nodes. To do so: - on Linux, run 'service portmap status' or 'service rpcbind status' or 'systemctl status rpcbind' command depending on the Linux distribution in use; - on AIX, run 'lssrc -s portmap' command. If the RPC error reason is "Program not registered" or the RPC error persists even upon the RPC service restart, restart all the HSM daemons via 'dsmmigfs restart' command on both nodes.

ANS9147E program-name: cannot read filespec: error.

Explanation

IBM Storage Protect cannot read this file.

System action

IBM Storage Protect cannot fully complete the requested operation.

User response

An error occurred reading an HSM managed file system status file. Verify that the file system is mounted and enabled for HSM and is actually managed by HSM and then try the operation again. If the problem persists, contact IBM technical support for further assistance. Provide the output from the mount, dsmdf and ls -l [file system name] commands.

ANS9148E program-name: cannot find mount point for file system file-system.

Explanation

IBM Storage Protect cannot find file system mount point.

System action

IBM Storage Protect cannot complete the requested operation.

User response

The specified file system is not currently mounted. Mount the file system and try the operation again.

ANS9150I Archive log completed.

Explanation

A Domino archive log operation was completed.

System action

IBM Storage Protect archived the log.

User response

Continue with normal operations.

ANS9151E	An unexpected program error was
	encountered.
	IBM Storage Protect function
	name : function-name
	IBM Storage Protect function :
	function-desc
	IBM Storage Protect return code :
	TSM-rc
	IBM Storage Protect file : <i>file-</i>
	name (line-number)

Explanation

None.

System action

Processing stops.

User response

Check error log for more information. Contact the IBM Storage Protect administrator with the information provided in this message.

ANS9152E program-name: cannot deactivate space management for whole system: error.

Explanation

Space management cannot be deactivated for the whole machine.

System action

IBM Storage Protect cannot deactivate space management support.

User response

The HSM global status is inaccessible, possibly due to concurrent access. Try the operation again. If the problem continues, examine the output of the shell command ps -aef as well as the contents of /etc/ adsm/SpaceMan/config/dmiFSGlobalState.pid. If a pid is stored in this file and it does correspond to a running process, remove the dmiFSGlobalState.pid file and retry the operation. If the problem persists, reboot the system and repeat the appropriate analysis for your file system type.

ANS9153E program-name: cannot reactivate space management for whole system: error.

Explanation

Space management cannot be reactivated for the whole machine.

System action

IBM Storage Protect cannot reactivate space management support.

User response

The HSM global status is inaccessible, possibly due to concurrent access. Try the operation again. If the problem continues, examine the output of the shell command ps -aef as well as the contents of /etc/ adsm/SpaceMan/config/dmiFSGlobalState.pid. If a pid is stored in this file and it does correspond to a running process, remove the dmiFSGlobalState.pid file and retry the operation. If the problem persists, reboot the system and repeat the appropriate analysis for your file system type.

ANS9154E program-name: cannot deactivate space management for file system file-system: error.

Explanation

Space management cannot be deactivated for the file system.

System action

IBM Storage Protect unable to deactivate space management support for the file system.

User response

The HSM file system status is inaccessible, possibly due to concurrent access. Try the operation again. If the problem continues verify that the file system is mounted and that HSM is enabled on the file system with the Unix shell commands mount and dsmdf. If the problem persists, reboot the system and try the operation again.

```
ANS9155E program-name: cannot reactivate
space management for file system
file-system: error.
```

Explanation

Space management cannot be reactivated for the file system.

System action

IBM Storage Protect cannot reactivate space management support to the file system.

User response

The HSM file system status is inaccessible, possibly due to concurrent access. Try the operation again. If the problem continues, verify that the file system is mounted and that HSM is enabled on the file system with the Unix shell commands mount and dsmdf. If the problem persists, reboot the system and try the operation again.

```
ANS9156I Rollforward completed.
```

Explanation

A Domino DB2 rollforward operation was completed.

System action

IBM Storage Protect rollforward the Domino DB2 database log.

User response

Continue with normal operations.

```
ANS9159E program-name: unable to create temporary file.
```

Explanation

IBM Storage Protect cannot create a temporary file.

System action

IBM Storage Protect cannot complete its operation.

Check with the Unix mount shell command that /tmp and /etc exist as separate file systems on your system. Use the df command to check whether they are full. Create additional space by deleting files or increasing the file system size.

ANS9160E program-name: cannot write to temporary file or status file*file*spec: error.

Explanation

IBM Storage Protect cannot complete writing to the temporary file.

System action

IBM Storage Protect cannot complete the requested operation.

User response

The Unix error code may provide guidance as to why the write failed. Use the Unix mount and df shell commands to verify that the associated file system is mounted and has space available. If this message resulted from a shell command, mount the file system and create additional space if necessary, then retry the operation. If the message did not result from a shell command, restart the daemons. If the problem persists, reboot the system.

ANS9161E Invalid backupset file or device name entered.

Explanation

The backupset file or device name specified does not contain a valid backupset.

System action

Processing stopped.

User response

Specify a file name or device that contains a valid backupset and retry the operation.

ANS9162W Object: '*dir-name*' is skipped for recall: It is a directory.

Explanation

The object is a directory. Space management does not recall directories.

System action

IBM Storage Protect does not recall this object because it is a directory.

User response

None.

ANS9163W program-name: Could not acquire the recall daemon session id.

Explanation

Could not set up the event disposition for the file system, because the recall daemon session could not be acquired. It seems the recall daemon is not running. Recall requests will not be handled, which means the IBM Storage Protect client for space management can't react to recall requests for this file system.

System action

IBM Storage Protect could not set up the recall event handling. The recall event handling is not enabled for this filesystem.

User response

Start or restart the recall daemon.

ANS9164W program-name: Could not acquire the monitor daemon session id.

Explanation

Could not set up the event disposition for the file system, because the monitor daemon session could not be acquired. It seems the monitor daemon is not running. Thus the thresholds for file system usage will not be monitored and the NOSPACE event will not be handled, which means the file system may run out of space.

System action

IBM Storage Protect could not set up the NOSPACE event handling. The NOSPACE event handling is not enabled for this filesystem.

User response

Start or restart the monitor daemon.

ANS9165E program-name cannot open directory directory-spec due to the following error: error.

The directory indicated in the message text cannot be opened. The message text includes a description of the error that occurred.

System action

The requested operation is not completed.

User response

Try to correct the error condition that is indicated in the message text, then try the operation again. If the problem persists, contact IBM technical support for further assistance.

ANS9166I A 'backup type' backup version backup date 'datetime' is not consistent with local repository and has been deleted from the server (object name='filespace namepath-namefile-name', ID = 'object-id:object-id').

Explanation

The specified backup instance of the named object is not valid with local repository contents. This could happen if local repository is modified or got corrupted on the client system. This backup can not be restored, therefore it will be deleted on the server.

System action

The specified backup object will be deleted on the server. Processing will continue.

User response

None.

ANS9167W The client cache for adaptive subfile backup is corrupt and cannot be used.

Explanation

The adaptive subfile cache has become corrupt. While the backup client can detect the corruption, the reason for the corruption cannot be determined.

System action

The IBM Storage Protect client will proceed with standard selective or incremental backup. The cache will be rebuilt so that subsequent backups will use the adaptive subfile technique.

User response

If the problem persists, contact IBM technical support for assistance. Be prepared to provide the client error log, which will contain additional messages that might be useful for support to help identify the problem.

ANS9169E	program-name: cannot create
	directory directory-spec, reason.

Explanation

IBM Storage Protect cannot create this directory.

System action

IBM Storage Protect does not create this directory.

User response

Verify that this directory does not already exist, and that its parent directory has proper permissions.

ANS9170E program-name: file-system is not a mounted local file system.

Explanation

IBM Storage Protect did not find that this file system is properly mounted.

System action

IBM Storage Protect ignores the file system.

User response

Verify that this file system is local and mounted and activated properly.

ANS9171E An error internal to IBM Storage Protect has occurred. The following string is too long: *error*.

Explanation

None.

System action

The requested operation does not complete.

User response

A system reboot might clear up the problem, after which the operation should be tried again. If the problem persists, contact IBM technical support for further assistance.

ANS9174I A backup delete completed.

A Backup delete was completed.

System action

IBM Storage Protect deleted backup files.

ANS9177W All data events for remote recalls running on node: '*cluster node ID*', hostname: '*cluster node hostname*' are going to be aborted.

Explanation

The remote node is not responding, so all DMAPI data events which are currently being processed on this remote node should be aborted. This warning is likely caused by an RPC communication issue between the local node and the specified remote node.

System action

The dsmrecalld distributor process is going to abort all data events (if any) which are currently being processed on the specified remote node.

User response

Ensure that the network and host connection are configured correctly. Then, retry the recall operation.

ANS9178E program-name cannot open file file-spec due to the following error: error.

Explanation

The program indicated in the message text was unable to open the specified file. The message text also includes a description of the error that occurred when it tried to open the file.

System action

The requested operation does not complete.

User response

Verify that the file system on which the file resides is mounted, then try the operation again. A system reboot might clear up the problem. If the problem persists, contact IBM technical support for further assistance.

ANS9179W The operation completed successfully. However, some error occurred on creation of the required vApps list.

Explanation

One or more of the items included in the vApps specification were not found. This can be caused by a change in the vCD organizations configuration or a user mistake in the provided vApp spec.

System action

The operation completes successfully

User response

Check the local client error log for a reason for the failure and check the command specification. Correct any issues and execute the command again.

ANS9180W An entry in the password file could not be decrypted.

Explanation

The password failed decryption validation.

System action

The password in the password file will be ignored. You will be prompted for the password, unless the process is running in the background, such as in scheduling mode.

User response

Enter the password when prompted.

ANS9184E program-name cannot allocate memory due to the following error: error.

Explanation

A memory allocation error occurred. The message text includes a description of the error that occurred.

System action

The requested operation does not complete.

User response

Try the operation again. If the problem occurs in an HSM daemon, restart the daemon, then try the operation again. If the problem continues to occur, use your operating system's administrative tools to check virtual memory (swap space) on your system, and increase it if necessary. Check whether an application is consuming available virtual memory. A system reboot might also clear up the problem. If the problem persists, contact IBM technical support for further assistance.

ANS9186E program-name: cannot open mounted file system file-system: error.

Explanation

IBM Storage Protect cannot open mounted file system.

System action

IBM Storage Protect ignores the file system.

User response

Verify that this file system is mounted and activated properly.

ANS9201W LAN-free path failed.

Explanation

A LAN-free connection could not be made.

System action

The system will connect to the server without using the LAN-free path.

User response

Verify your LAN-free setup.

ANS9203E ENABLELANFREE can not be used when HSM is installed.

Explanation

The IBM Storage Protect Client has detected that HSM is installed on the system. LAN-free is not a valid option when HSM is installed.

- This error occurs on AIX when this file is found: /usr/ tivoli/tsm/client/hsm/bin/dsmrecalld
- This error occurs on Solaris when this file is found: /opt/tivoli/tsm/client/hsm/bin/dsmrecalld

System action

An invalid option is detected and processing stops.

User response

Remove the ENABLELANFREE option from the system option file. ENABLELANFREE can only be used when HSM is not installed.

ANS9220E

The name of the virtual machine 'VM_name' contains 'VM_name_length' characters. This length exceeds the maximum allowed by the hypervisor 'hypervisor_name' which is 'max_hypervisor_VM_name_length' characters.

Explanation

The length of the name of the virtual machine exceeds the maximum length allowed by the hypervisor.

System action

The restore of the specified virtual machine failed.

User response

Rename the virtual machine with a name that does not exceed the maximum length set by the hypervisor. Try the restore operation again.

ANS9240W Could not acquire the serial number of disk '*disk-name*' at LUN *LUN-id*.

Explanation

IBM Storage Protect was not able to determine the serial number of the specified disk. The disk may not support SCSI inquiries of the Vital Product Data on page 0x80.

System action

Server-free data movement will not be possible for data residing on the specified disk.

User response

None.

```
ANS9249E File 'file-namefile-namefile-name'
accessed during migration. File
skipped.
```

Explanation

The specified *file-name* was not migrated because the file was accessed by another process during the attempt to migrate it.

System action

IBM Storage Protect left the file resident.

If you want the file migrated, stop the process which is accessing the file and retry the migration.

ANS9250I	File system ' <i>file-system</i> '
	reconciliation completed.

Explanation

IBM Storage Protect has finished reconciling the file system.

System action

Processing continues.

User response

Continue with normal operations.

ANS9251E ProgramName: Cannot parse command-line options correctly.

Explanation

An internal program error occurred trying to parse the command-line arguments.

System action

The program is not able to process the request.

User response

Use the -h or -help option to see what options are allowed on the command-line, then retry the request.

ANS9252I Value of environment variable: envVar.

Explanation

None.

System action

This message is informational.

User response

None.

ANS9255I An empty status file will be generated.

Explanation

The HSM status file is missing or can not be opened. An empty status file will be created.

System action

File data migration will continue to work normally.

User response

Please run dsmreconcile to create a complete status file.

ANS9256E File '*file-namefile-namefile-name*' is currently opened by another process.

Explanation

The file is locked by a migration or recall operation. A file can be the object of only one recall process or one recall operation at a time.

System action

The file is skipped.

User response

If this error is not a result of a parallel file migration or recall operation, then this error might be due to the previous cancelled migration or recall operation. In this case, restart the dsmrecalld daemon and try the operation again.

ANS9263W You cannot restore both active and inactive versions of System State.

Explanation

Restoring an active copy and inactive copy of System State is not allowed.

System action

No processing takes place.

User response

Select either the active copy or the inactive copy to perform restore operation.

ANS9264E Incremental backup of Virtual Machine '*vmname*' failed with RC *rc*

Explanation

The incremental backup of virtual machine volumes failed.

The backup of the virtual machine finished with failures. The next virtual machine in the vmlist will be processed. The reason for the failure is written to the local client error log.

User response

Check the local client error log for reason for the failure.

ANS9267E program-name: File system filesystem has exceeded its quota.

Explanation

IBM Storage Protect detects that the file system has exceeded its quota. No more data can be migrated out of this file system.

System action

IBM Storage Protect will not migrate files from this file system.

User response

Recall some files, or ask the system administrator to increase the quota for this file system.

ANS9278E Failure processing vmList option. RC=*rc*

Explanation

Failure processing vmList option.

System action

The backup can not continue.

User response

Check for errors in the vmList option value. Refer to the documentation for the vmList option for more information.

ANS9279E Failure locating Virtual Machine 'vmname' volumes. Failed with RC=rc

Explanation

Virtual machine volumes can not found. Volume mount points are not available on Backup Proxy machine.

System action

The backup of the virtual machine can not continue. The next virtual machine in the vmlist will be processed. The output of the vcbMounter command will show the reason for the failure.

User response

Issue a vcbMounter command for the virtual machine to determine the reason for the failure. Refer to the documentation for that message for more information.

ANS9280E '*vmname*' option must be set when running this operation.

Explanation

A required option for the command is missing.

System action

The operation can not continue.

User response

Set the missing option using the Preference Editor or the command line.

ANS9283E	No virtual machines have been
	associated with the Schedule Tag
	'schedule'.

Explanation

The command cannot execute because no virtual machines were found using the provided schedule name. This error can also be caused by incorrect settings for the 'Excluded' tag.

System action

Processing stopped.

User response

Try the operation again. Specify a schedule name that matches a relevant schedule.

ANS9287E Invalid or unsupported device.

Explanation

The logical volume device is either invalid or unsupported. Refer to the documentation for device type support for image backup.

The logical volume operation is not performed.

User response

For image backup source or image restore destination, specify a device of one of the supported types.

ANS9288W File: file-name of logical size file-logical-size and allocated size file-allocated-size is too small to qualify for migration.

Explanation

To be eligible for migration, a file must satisfy all of the following size criteria:

- The file logical size is larger than the value of the stubsize option.

- The space that a file occupies (the allocated size) is at least as great as the value of the minmigfilesize option.

System action

IBM Storage Protect does not migrate this file because migration does not free additional space.

User response

Verify that the settings of the stubsize option and the minmigfilesize option are appropriate for your migration requirements.

ANS9289W Object: '*dir-name*' is skipped for migration: It is a directory.

Explanation

The object is a directory. Space management does not migrate directories.

System action

IBM Storage Protect does not migrate this object because it is a directory.

User response

None.

ANS9290W File: *file-name* is skipped for migration: The file type is either unknown or unsupported.

Explanation

The file either cannot be read, is not a regular file, or its type is unknown to the HSM client. The HSM client migrates only regular files and does not migrate directories, symbolic links, and special files.

System action

IBM Storage Protect does not migrate this file.

User response

None.

ANS9291E	program-name: A conflicting space
	management program is already
	running in the <i>file-system</i> file
	system.
	Re-run this program later in this
	file system.

Explanation

IBM Storage Protect detected another program running in the file system that cannot run at the same time as the program your tried to initiate. The following programs cannot run at the same time for a file system:

dsmreconcile dsmautomig dsmmigfs remove.

Also, dsmmigfs remove cannot run while a migration process is running in the file system.

System action

IBM Storage Protect will not run the program at this time.

User response

Try running the program later.

ANS9292E program-name: Cannot access lock file lock-file/lock-filelock-file: error

Explanation

IBM Storage Protect cannot access a lock file due to an error. The lock file provides serialization of certain programs to prevent conflicting processes from running at the same time.

System action

IBM Storage Protect will not run the program at this time.

Check the permissions on the directories leading up to the lock file and also the permissions on the program executable.

ANS9293E The space management cannot access ERRORPROG error-program: error

Explanation

IBM Storage Protect encountered an error trying to access the program specified with the ERRORPROG option in your client system options file (dsm.sys). This message will appear only the first time this error occurs.

System action

IBM Storage Protect cannot send a severe error message to the specified error message program.

User response

Check to make sure the program exists and that it accepts standard input when run. It is usually best if ERRORPROG specifies the fully qualified file name of the program.

ANS9294I No files matching '*file-name*' were found.

Explanation

You entered a search pattern or file name that cannot be found in the local file system.

System action

Processing stopped.

User response

Ensure that your search pattern is correct, or specify a new search string.

ANS9296W Performing image backup of the entire volume for *volume name*. The IMAGEGAPSIZE option and used block image backup is not supported for non-JFS2 file systems on AIX.

Explanation

None.

System action

The entire volume is backed up.

User response

Refer to the client manual for additional information regarding the IMAGEGAPSIZE option and used block image backup.

```
ANS9297WFile file-nαme is skipped for<br/>migration: No backup copy found.
```

Explanation

A management class is assigned to the file with the attribute MIGREQUIRESBKUP set to YES. This option requires that there exists a current backup copy of the file before migration. However, there is no backup copy found on the migration server. This file is not migrated. Note: IBM Storage Protect checks only the migration server for a backup copy. If the migration server and backup server are different servers, IBM Storage Protect does not find a backup copy of the file.

System action

The file is skipped.

User response

Back up this file on the migration server, or assign a management class to this file that does not require a current backup copy. Try the operation again.

```
ANS9298W File file-name is skipped for
migration: Backup copy found is
not current.
```

Explanation

A management class is assigned to the file with the attribute MIGREQUIRESBKUP set to YES. This option requires that there exists a current backup copy of the file before migration. However, the backup copy found on the migration server is an old version. This file is not migrated. Note: IBM Storage Protect checks only the migration server for a backup copy. If the migration server and backup server are different servers, there must be a valid backup copy of the file on the migration server.

System action

The file is skipped.

Back up the current file on the migration server, or assign a management class to this file that does not require a current backup copy. Retry the operation.

ANS9299I Cannot get the number of migrated files for file system *file-system*.

Explanation

Failed to get the number of migrated files on the file system. The number is stored in the status file for the file system.

System action

If you are removing space management from the file system, processing stops. Space management is not removed.

User response

Run reconciliation to reconcile the file system. Retry operation.

ANS9300I	Migrated files found in file system
	file-system.
	Check for any error encountered
	during recall.

Explanation

Remove space management failed because there are migrated files in the file system. IBM Storage Protect was unable to recall any files, or some of the migrated files may have failed during a recall operation.

System action

IBM Storage Protect remove processing stops.

User response

Check for error messages that occurred during the recall process, correct any problems, and retry the remove process.

ANS9301E Full VM backup of Virtual Machine 'vmname' failed with RC rc

Explanation

The Full VM backup of virtual machine failed.

System action

The full backup of the virtual machine finished with failures. The next virtual machine in the vmlist will be

processed. The reason for the failure is written to the local client error log.

User response

Check the local client error log for reason for the failure.

ANS9302E The Restore VM command does not support VMBACKUPTYPE=FILE data. VM File level restore must be run from inside the virtual machine or with the 'asnodename' option.

Explanation

The Restore VM function not supported for file level data.

System action

The system does not process your requested action.

User response

Virtual machine File level restore must be run from inside the virtual machine or with the asnodename option. To process a full virtual machine restore, issue the command with VMBACKUPTYPE=FULLVM.

ANS9303E Full VM restore of Virtual Machine 'vmname' failed with RC rc

Explanation

The Full VM restore of virtual machine failed.

System action

The full restore of the virtual machine finished with failures. The next virtual machine in the vmlist will be processed. The reason for the failure is written to the local client error log.

User response

Check the local client error log for reason for the failure.

ANS9304E VMware Converter tool not installed on system.

Explanation

VMware Converter tool install could not be detected on system.

The full virtual machine image files have been restored successfully at the specified location.

User response

No further action is necessary. The full virtual machine images files can be used by various tools. VMware Converter tool can be installed on system.

ANS9305E An invalid Hyper-V VM name 'string' was entered.

Explanation

You entered a Hyper-V VM name that contains incorrect characters or contains wildcard characters.

System action

Processing stopped.

User response

Enter a correct Hyper-V VM name.

ANS9306E An invalid Hyper-V VM list '*string*' was entered.

Explanation

You entered a Hyper-V VM list that contains incorrect characters or contains wildcard characters.

System action

Processing stopped.

User response

Enter a correct Hyper-V VM list.

ANS9307E No Hyper-V VM name or VMList entered

Explanation

No Hyper-V VM name or VMList parameter was specified.

System action

Processing stopped.

User response

Specify a correct Hyper-V VM name or VMList parameter.

ANS9308E	No match found for the Hyper-V
	VM name or VMList 'string' entered

Explanation

No match found for the Hyper-V VM name or VMList parameter entered.

System action

Processing stopped.

User response

Specify a correct Hyper-V VM name or VMList parameter.

ANS9309E Pick option specified but also a value for the Hyper-V VM name or VMList '*string*' entered

Explanation

You cannot specify the -pick option and also include a Hyper-V VM name or VMList parameter.

System action

Processing stopped.

User response

Specify the -pick option without a Hyper-V VM name or VMList parameter.

ANS9311E No Hyper-V VMs exist on the IBM Storage Protect server

Explanation

No filespaces representing a Hyper-V Virtual Machine currently exist on the IBM Storage Protect server.

System action

Processing stopped.

User response

You must successfully backup a Hyper-V Virtual Machine before using this command.

ANS9312S program-name: Cannot change owner/group on file: file-name: error

IBM Storage Protect cannot change the ownership or group, or both for the specified file. This change is necessary for space management to run properly.

System action

Processing stops.

User response

Ensure that directory permissions allow the file owner or group to be changed. Reissue the command.

ANS9313E program-name: The TMP directory is full.

Explanation

The TMP directory from the operating system is full.

System action

Process stops.

User response

Delete some files in the TMP directory and retry the operation.

ANS9316T	File system ' <i>file-system</i> ' undelete
	completed.

Explanation

IBM Storage Protect has finished undeleting the file system.

System action

Processing continues.

User response

Continue with normal operations.

ANS9330E The virtual machine that was specified on the *string* command could not be found or was excluded from the operation.

Explanation

The command cannot complete because the virtual machine could not be found or was excluded from the operation.

System action

Processing stopped.

User response

Try the operation again. Specify a correct VM name or DOMAIN option. This error can also be caused by incorrect settings for the VMHOST, VMHOSTCLUSTER, VMFOLDER, VMDATASTORE, -VM options, or the 'Excluded' tag. The VMHOST option value must be specified as an IP address or as a server name that is in fully qualified domain name (FQDN) format. The host name that you specify must match the host name as it is displayed in the vCenter server in the Host and Clusters view. This host name could can be the fully qualified host name (FQDN), the shortened domain name, or the host IP address.

ANS9331W	VMware vCenter or ESX Server
	userid and password for VMC Host < <i>host</i> > VMC Userid < <i>userid</i> > could not be read from encrypted pwd file.

Explanation

VMware vCenter or ESX Server userid and password could not be read from encrypted password file.

System action

Processing stops.

User response

Use dsmc SET PASSWORD -type=VM 'vCenter hostname' 'userid' 'password' to save encrypted password.

ANS9332E VMware vCenter or ESX Server userid and password not set. Use dsmc SET PASSWORD -type=VM 'vCenter hostname' 'userid' 'password' to save encrypted password.

Explanation

VMware vCenter or ESX Server userid and password could not be read from encrypted password file.

System action

Processing stops.

Use dsmc SET PASSWORD -type=VM 'vCenter hostname' 'userid' 'password' to save encrypted password.

ANS9333E Unable to re-create 'file-name' as a stub file due to Unix-system-call() failure; errno: error; reason: 'errorreason'.

Explanation

IBM Storage Protect was unable to re-create the specified file as a stub due to an error.

System action

The processing continues with the next file.

User response

Please, look into the dsmerror.log for further error details. If the affected file path doesn't exist, restore it from your backup (if any) or re-create it manually, then re-try the operation. Make sure that the specified file system is IBM Storage Protect space managed, writable and in consistent state.

ANS9334E Wrong alias '*alias-name*' received from the server.

Explanation

IBM Storage Protect could not build a valid pathname for a migrated file due to the invalid alias received from the server.

System action

The processing continues with the next file.

User response

If possible, perform either an orphan check reconcile or an inline incremental backup of the initial file, so that the alias is updated on the server. Then, retry the operation. Otherwise, contact IBM Storage Protect support for further investigation and problem resolution.

ANS9347W Warning:'*domain-keyword*' specified on Domain will be ignored when connecting to VMware ESX/ESXi host. Connect to VMware vCenter to process this domain.

Explanation

None.

System action

Domain keyword is ignored.

User response

Connect to VMware vCenter to process this domain.

ANS9350E Backup operation failed due to volume mixture. Please refer to explanation section for additional information.

Explanation

IBM Storage Protect failed to create the backup because of the mixture of volumes was detected. Some volumes selected meet the requirements for importing snapshots only when needed and some do not. This situation occurs when a backup operation is requested and the "Import VSS snapshots Only When Needed" feature is enabled and not all the volumes involved in the backup operation are managed by a VSS Hardware Provider that supports transportable snapshots. Additionally the situation can also occur in a clustered environment during a backup operation, when not all the volumes involved in the backup operation are managed by a VSS Hardware Provider that supports transportable snapshots.

System action

processing stops.

User response

Try the operation again by splitting the backup operation. Ensure that all the volumes involved in the backup operation are either managed by a Hardware Provider that supports transportable snapshots or that all the volumes involved in the operation do not support transportable snapshots. Additionally you may also turn off the "Import VSS snapshots Only When Needed" feature to allow the backup to allow the mixure.

ANS9351E Data was not available on server and was skipped.

Explanation

The data to be restored is not available on the server, so it will not be restored.

The data is skipped, and the restore processing continues with the next object to be restored.

User response

Contact your IBM Storage Protect administrator.

ANS9352ESAN was chosen as the transport
for at least one of the disks in the
operation, but the SAN policy is
not OnlineAll for this datamover.
SAN cannot be used unless the
SAN policy is OnlineAll.

Explanation

SAN was chosen as the transport because either the default transport setting was used, or it was specified in the VMVSTORTRANSPORT option. In order to use SAN as the transport mode, the SAN policy must be set to OnlineAll.

System action

Restore processing stops.

User response

Set the SAN policy to OnlineAll, or set VMVSTORTRANSPORT to something other than SAN, such as NBD. Then try the restore operation again.

ANS9354E The node or owner name '*node*' specified in the SET ACCESS command exceeds the maximum allowed length (64).

Explanation

An invalid node or owner name has been entered in the SET ACCESS command.

System action

Processing stops.

User response

Enter the SET ACCESS command using the correct node or owner name.

ANS9355E VMware vStorage VI Web Service API reported error message: vstorapi-msg

Explanation

The VMware vStorage VI Web Service API reported an error with the specified message text.

System action

Processing stops.

User response

Check the dsmerror log file for additional information, and contact the IBM Storage Protect administrator with the information provided in this message.

```
ANS9356E A VMware vStorage API error was reported.
```

Explanation

A VMware vStorage API was reported. See other messages displayed and logged for additional information about the problem.

System action

Processing stops.

User response

Check the dsmerror log file for additional information, and contact the IBM Storage Protect administrator with the information provided in this message.

ANS9357E HOTADD was chosen as the transport for at least one of the disks in the operation, but the SAN policy is not OfflineAll for this datamover. HOTADD cannot be used unless the SAN policy is OfflineAll.

Explanation

HOTADD was chosen as the transport because either the default transport setting was used, or it was specified in the VMVSTORTRANSPORT option. In order to use HOTADD as the transport mode, the SAN policy must be set to OfflineAll.

System action

Restore processing stops.

User response

Set the SAN policy to OfflineAll, or set VMVSTORTRANSPORT to something other than HOTADD, such as NBD. Then try the restore operation again.

ANS9359W program-name: file-system: high threshold high-threshold exceeds recommended maximum maxthreshold maximum percentage.

Explanation

System performance can be impacted. There can be delays from waiting for demand migration.

System action

Processing continues.

User response

Set the migration high threshold lower than the file system capacity.

ANS9360W program-name: file-system: configured low-threshold low threshold is below the recommended minimum floorpercent low threshold.

Explanation

IBM Storage Protect low threshold is not recommended to be less than teh minimum space required by this file system and may result in endless attempts to find migration candidates. Usage of the file system may be higher than the recommended minimum of low threshold on GPFS and Veritas because these types of file system allocate some space for metadata.

System action

Processing continues.

User response

Set the migration low threshold higher than the recommended-minimum size of the file system.

ANS9361W program-name: file-system: the configured pre-mig premigration is greater than the difference between the configured lowthreshold low threshold and the recommended-minimum size of the file system Min size.

Explanation

IBM Storage Protect premigration percentage below the low threshold may not leave sufficient space for the file system, and can result in endless attempts to find migration candidates. Usage of the file system may be higher than the recommended minimum of low threshold on GPFS and Veritas because these types of file system allocate some space for metadata.

System action

Processing continues.

User response

Lower the premigration setting.

ANS9362W	program-name: file-system:
	MAXFILES <i>max-files</i> is less than
	used inodes used inodes in the file
	system. MAXFILES will be set to
	the minimum possible value.

Explanation

The specified MAXFILES value is below the number of files already existing in the file system. The value will be ignored, and CFI will default to the minimum possible size according to the number of currently used inodes.

System action

Processing continues.

User response

Increase the value of MAXFILES.

ANS9363W	program-name: file-system:
	MAXFILES <i>max-files</i> is more than
	files total available inodes in the
	file system. MAXFILES will be set
	to the maximum possible value.

Explanation

The specified MAXFILES value is above the number of available inodes in the file system. The value will be ignored, and CFI will default to the maximum size that corresponds to the number of available inodes.

System action

Processing continues.

Decrease the value of MAXFILES.

ANS9364E Failure initializing virtual machine environment. Refer to dsmerror.log for detailed error messages.

Explanation

Failure initializing virtual machine environment. Refer to dsmerror.log for detailed error messages.

System action

The backup can not continue.

User response

Refer to dsmerror.log for detailed error message.

ANS9365E	VMware vStorage API error for
	virtual machine ' <i>VM-name</i> '.
	IBM Storage Protect function
	name : <i>function-name</i>
	IBM Storage Protect file : <i>file-</i>
	name (line-number)
	API return code : <i>TSM-rc</i>
	API error message : function-desc

Explanation

None.

System action

Processing stops.

User response

If virtual machine backup fails and the error message points to function ReadEnvironmentVariableInGuest(), verify the validity of guest virtual machine login credentials, update virtual machine login credentials on data mover if necessary. Contact the IBM Storage Protect administrator with the information provided in this message.

ANS9368W WARNING: VMware Host Userid <hostuserid> read from pwd file different than VMCUSER option value <*vmcuserid*>. Using VMCUSER option value.

Explanation

None.

System action

Processing stops.

User response

Contact the IBM Storage Protect administrator with the information provided in this message.

ANS9369W	WARNING: VMware VirtualCenter
	or ESX Server User Password
	for VMC Host < <i>host</i> > VMC Userid
	<userid> set in options file.</userid>

Explanation

None.

System action

Processing stops.

User response

Contact the IBM Storage Protect administrator with the information provided in this message.

ANS9370W	Use Preferences Editor or
	dsmc SET PASSWORD -type=VM
	'VirtualCenter hostname' 'userid'
	'password' to save encrypted
	password.

Explanation

The VMCPW option was found either in an option file or on the command line. While this method of entry is allowed, it presents a security risk because the password is in plain text and not encrypted.

System action

The option is accepted and the VMC password is used in the current session.

User response

To save the encrypted password, use the Preferences Editor VM Backup panel or the command: dsmc SET PASSWORD -type=VM 'VirtualCenter hostname' 'userid' 'password'

ANS9371I program-name: file-system: The specified MAXFILES value is 0. The CFI size will be calculated automatically now.

IBM Storage Protect The specified maxfiles value is 0, which means that the CFI size is managed automatically now.

System action

IBM Storage Protect continues.

User response

none.

ANS9372E Unable to create the virtual machine to be restored due to an invalid host name, datacenter name, or datastore name.

Explanation

IBM Storage Protect was unable to create the virtual machine to be restored because an invalid host name, datacenter name, or datastore name was specified. Check the dsmerror log file for information on the specific reason for the failure.

System action

Processing stops.

User response

Check the dsmerror log file for additional information, and contact the IBM Storage Protect administrator with the information provided in this message.

ANS9373E The backup of virtual machine 'vm-name' stopped because the backup operation was not progressing.

Explanation

IBM Storage Protect detected a deadlock, which prevents the backup operation of the virtual machine to finish. The backup operation was cancelled.

System action

The backup of the virtual machine was cancelled.

User response

Retry the backup of the virtual machine. If the problem persists, contact IBM Software Support.

ANS9374E	VMware vStorage virtual storage
	driver service is not running or
	could not be found.
	Make sure VMware 'vstor2-
	mntapi20-shared.sys' service is
	installed and running. Install the
	VMware vStorage API runtime
	files.

Explanation

Failure initializing VMware vStorage API environment.

System action

The backup can not continue.

User response

Make sure the VMware 'vstor2-mntapi20-shared.sys' service is installed and running. Install the VMware vStorage API runtime files.

ANS9376E	The Backup VM command domain
	keyword ' <i>domain-keyword</i> ' was
	specified, but this domain does
	not contain any virtual machines.
	This error can also occur if the
	value for the VMHOST parameter
	is not specified as an IP address or
	as a fully qualified domain name.

Explanation

The command cannot complete because the virtual machine could not be found.

System action

Processing stops.

User response

Try the operation again. Ensure that the value for the VMHOST parameter is specified as an IP address or as a fully qualified domain name. The host name that you specify must match the host name as it is displayed in the vCenter server in the Host and Clusters view. This could be the fully qualified host name (FQDN), the shortened domain name, or the host IP address.

ANS9377E No virtual machine is specified on the *string* command or the virtual machine domain list could not be processed.

No virtual machine found with name or specified in domain option.

System action

Processing stops.

User response

Specify a correct VM name or domain option.

ANS9378E Unexpected error while fingeprinting the data

Explanation

There was an error while fingerprinting the data. See the error log for more information.

System action

The object is not backed up.

User response

Retry the operation. Retry the operation without clientside deduplication. If the problem persists, contact IBM Storage Protect technical support.

ANS9379E	Unexpected error while
	deduplicating the data

Explanation

There was an error while deduplicating the data. See the error log for more information.

System action

The object is not backed up.

User response

Retry the operation. Retry the operation without clientside deduplication. If the problem persists, contact IBM Storage Protect technical support.

ANS9380E The virtual machine that was specified on the *string* command could not be found.

Explanation

The command cannot complete because the virtual machine could not be found.

System action

Processing stopped.

User response

Try the operation again. Specify a correct VM name or DOMAIN option. This error can also be caused by incorrect settings for the VMHOST, VMHOSTCLUSTER, VMFOLDER or VMDATASTORE options. The VMHOST option value must be specified as an IP address or as a server name that is in fully qualified domain name (FQDN) format. The host name that you specify must match the host name as it is displayed in the vCenter server in the Host and Clusters view. This could be the fully qualified host name (FQDN), the shortened domain name, or the host IP address.

ANS9381I The value set for *vmlist* option will be migrated to the new *domain* option.

Explanation

New option has been set.

System action

Processing continues.

User response

None.

ANS9383E The required files for the virtual machine operations were not found. The files are installed only if the client is defined as a data mover in IBM Storage Protect for Virtual Environments.

Explanation

A failure occurred when initializing the virtual machine environment.

System action

The operation cannot continue.

User response

Install IBM Storage Protect for Virtual Environments package to use the client to back up virtual machines.

ANS9384W Unable to get VMware Changed Block Tracking(CBT) data for virtual machine '*virtual machine* *name*'. Full VM backup continues, and includes both used and unused areas of the disk.

Explanation

IBM Storage Protect was unable to obtain Changed Block Tracking(CBT) data for the specified virtual machine. The backup continues, but instead of backing up just the used blocks (in the full VM backup case), or just the changed blocks (in the incremental VM backup case), the entire virtual machine is backed up. This backup includes both the used and unused blocks of the disk.

System action

The backup continues.

User response

See the error log dsmerror.log for information about why the changed block data is not obtained.

 ANS9385W
 Error returned from VMware

 vStorage API for virtual machine

 'VM-name' in vSphere API function

 __ns2__QueryChangedDiskAreas.

 RC=API return code, Detail

 message: API message

Explanation

None.

System action

CBT processing stops.

User response

Contact the IBM Storage Protect administrator with the information provided in this message.

ANS9386W Changed block tracking is not supported for virtual machine 'virtual machine name'. A FULL backup of the disk will be performed and will include both used and unused areas of the disk.

Explanation

IBM Storage Protect was unable to obtain Changed Block Tracking(CBT) data for the specified virtual machine because changed block tracking is not supported. RDM disks in physical mode, virtual disks attached to shared virtual SCSI bus, and VMs with hardware version 6 or earlier are not supported. The backup continues, but instead of backing up just the used blocks (in the full VM backup case), or just the changed blocks (in the incremental VM backup case), the entire virtual machine is backed up. This backup includes both the used and unused blocks of the disk.

System action

The backup continues.

User response

See the error log dsmerror.log for information about why the changed block data is not obtained.

ANS9387W	An incremental backup for virtual
	machine ' <i>virtual machine name</i> '
	is not possible because changed
	block information cannot be
	obtained. A full VM backup is
	attempted instead.

Explanation

Changed block information is required to perform an incremental backup, but the information could not be obtained from the virtual machine. The information can be missing if two nodes back up the same virtual machine. One node runs a daily incremental backup, and the other node runs a weekly full backup. After the weekly full backup runs, the next daily backup cannot obtain changed block information, so a full backup is run instead of an incremental backup. Subsequent daily backups will be incremental until the next weekly full backup.

System action

The backup continues as a full backup instead of an incremental backup.

User response

Search the IBM Storage Protect support site IBM Storage Protect Support Portal (https://www.ibm.com/mysupport/s/ topic/0T050000001QWvGAO/spectrum-protect) for this message number, for other possible causes of this error.

ANS9388E The management class 'management class name' specified for the 'option name' option is invalid, or does not have a backup copy group.

The management class name for the specified option does not exist, or it exists but does not have a valid backup copy group.

System action

Processing stops.

User response

Verify that the specified management class name is valid, and that it contains a valid backup copy group.

ANS9389W The DEDUP backup attempt was unsuccessful for virtual machine 'virtual machine name'. Retry #retry attempt number with DEDUP disabled.

Explanation

The attempt to backup the virtual machine with DEDUP enabled was unsuccessful. Instead of failing the backup right away, an attempt is being made to backup the virtual machine with DEDUP disabled.

System action

Processing continues with DEDUP disabled.

User response

Check the log files for messages as to why DEDUP failed. If future attempts to backup using DEDUP fail, contact your system administator.

ANS9390W The DEDUP backup attempt was unsuccessful for virtual machine 'virtual machine name'. Retry #retry attempt number with DEDUP still enabled.

Explanation

The attempt to backup the virtual machine with DEDUP enabled was unsuccessful. Instead of failing the backup right away, an attempt is being made to retry the backup of the virtual machine with DEDUP still enabled.

System action

Processing continues with DEDUP still enabled.

User response

Check the log files for messages as to why DEDUP failed. If future attempts to backup using DEDUP fail, contact your system administator.

ANS9391W Linux guest OS with EFI Boot enabled is not fully supported by IBM Storage Protect VMware backup. Manual steps may be required following restore to enable the virtual machine to power on correctly.

Explanation

A restored Linux guest OS with EFI boot enabled may not successfully start. Manual steps are required to successfully boot the guest OS.

System action

Restore processing continues.

User response

Following guest OS restore: remove and reattach the guest Linux boot disk, select Guest Boot Option to enter EFI setup configuration on next boot, power on the guest, enter EFI Boot Maintenance, add Boot Device, select unnamed volume, give it a label, save and commit changes, continue with boot.

ANS9392W No backupset name entered.

Explanation

You must provide a backupset for this operation.

System action

Processing stops.

User response

Specify a valid backupset name.

```
ANS9393W Incorrect backupset name 
entered.
```

Explanation

The backupset name provided was invalid. Wildcards are not allowed.

System action

Processing stops.

Specify a valid backupset name.

ANS9394W No backupset file or device name entered.

Explanation

You must provide a backupset file or device name for this operation.

System action

Processing stops.

User response

Specify a valid backupset file or device name.

ANS9395E The filespace has been migrated to the incremental forever model; MODE=FULL and MODE=INCR are not valid.

Explanation

You must run only incremental forever backup types (IFINCR or IFFULL) if the filespace has been migrated to the incremental forever type.

System action

Processing stops.

User response

Specify either MODE=IFFULL or MODE=IFINCR.

ANS9396W Virtual machine 'VM' is not running. IBM Storage Protect Application Protection will not be used while backing up this VM.

Explanation

IBM Storage Protect Application Protection can only protect VMs that are running.

System action

IBM Storage Protect Application Protection uses the VMWare tools to provide application consistency.

User response

Turn on the virtual machine or exclude it from IBM Storage Protect application protection by removing the INCLUDE.VMTSMVSS option for this virtual machine. If you want logs to be truncated use INCLUDE.VMTSMVSS to protect this machine.

ANS9397W IBM Storage Protect application protection cannot protect this machine. Virtual machine 'VM' does not have operating system or applications supported by IBM Storage Protect application protection.

Explanation

The application protection can be used only for virtual machines that have operating systems or applications that are supported by IBM Storage Protect application protection. Refer to the product documentation for the list of supported operating systems and applications.

System action

IBM Storage Protect will use the VMware Tools to provide application consistency.

User response

Exclude the virtual machine from application protection by removing the INCLUDE.VMTSMVSS option for this virtual machine.

ANS9398E IBM Storage Protect application protection failed to initialize on virtual machine 'VM'. See the error log for more details.

Explanation

IBM Storage Protect application protection encountered an error during initialization.

System action

Processing stops.

User response

See the error log for more details. Correct the error(s) and try the operation again.

ANS9399W program-name: lock file access error for operation value on path value value with errno text value.

Explanation

A lock file operation has failed.

IBM Storage Protect logs the condition and continues processing, or exits if directory not found.

User response

Correct the configuration.

ANS9400W Unable to restore NVRAM file for vm 'virtual machine name'. Manual steps may be required following restore to enable the virtual machine to power on correctly.

Explanation

IBM Storage Protect was unable to upload NVRAM file for the specified virtual machine. The restore continues, but a restored guest OS with EFI boot enabled may not successfully start. Manual steps may be required to successfully boot the guest OS.

System action

The restore continues.

User response

Following guest OS restore if guest OS fails to boot: remove and reattach the guest OS boot disk, select Guest Boot Option to enter EFI setup configuration on next boot, power on the guest, enter EFI Boot Maintenance, add Boot Device, select unnamed volume, give it a label, save and commit changes, continue with boot.

ANS9401E program-name: Cannot kill recall daemon.

Explanation

IBM Storage Protect A request for killing the recall daemon failed. This may occur during node failover.

System action

none.

User response

Continue with normal operation unless further errors occur.

ANS9402E program-name: Cannot notify process name to recover HSM operations on a failing node.

Explanation

In order to assume the functionality of a failing partner node, the dsmwatchd daemon must notify the local daemons.

System action

none.

User response

Communication cannot be established with the HSM daemon specified in this message. Check whether the target daemon is running. Start or restart the target daemon as appropriate. If the problem persists, restart the GPFS cluster.

```
ANS9403E IBM Storage Protect has detected
that the data to back up does
not match the list of data to
back up that was sent from the
virtual machine. The backup of
'VM-Name' cannot continue.
```

Explanation

The data that IBM Storage Protect would have backed up for a virtual machine would not match the data needed for a correct backup. The backup has been cancelled to prevent data loss.

System action

The backup is cancelled to prevent data loss.

User response

Retry the backup. If this error occurs again, contact IBM Software Support.

ANS9404E Error creating the specified Virtual Machine. See log files for more information.

Explanation

An error was encountered creating the Virtual Machine. Look in the dsmerror.log for additional information on why the Virtual Machine could not be created.

System action

Processing stops.

Check the dsmerror.log for more specific messages on why the virtual machine could not be created.

ANS9405I program-name: The takeover of filesystem file system started.

Explanation

The local activation of the specified file system started successfully.

System action

IBM Storage Protect on the local node will try to activate the file system that is space managed on another node.

User response

None.

ANS9410W VMware Tools are either not runnning or out-of-date on virtual machine 'VM'. IBM Storage Protect application protection cannot be used.

Explanation

IBM Storage Protect application protection requires that VMware tools are installed and running with an up-to-date version on the virtual machine.

System action

IBM Storage Protect will not provide application consistency. Application logs are not truncated.

User response

Install and/or upgrade and/or start VMware Tools on the virtual machine or exclude it from the application protection by removing the INCLUDE.VMTSMVSS option for this virtual machine.

ANS9411E VSS provider registration failed. Command '*command*' failed with Windows RC=*return code*

Explanation

IBM Storage Protect was unable to register the VSS provider on the virtual machine.

System action

Processing stops.

User response

Restart the virtual machine and try the operation again.

ANS9412E program-name: Failover is disabled on the local machine. Aborting failover ...

Explanation

IBM Storage Protect Failover operations were disabled either by the system or the user.

System action

None.

User response

Check failover policy if necessary.

ANS9413E	The instant restore or instant
	access operation failed because
	these operations do not support
	virtual machines that are in virtual
	volume (VVOL) datastores.

Explanation

The instant restore and instant access operations do not support restores of virtual machines that are in VVOL datastores. VVOL datastores do not support Raw Device Mapping (RDM), which is required for these operations.

System action

The operation fails.

User response

For instant restore operations, specify a datastore and temporary datastore that is not a VVOL datastore. For instant access operations, specify a datastore that is not a VVOL datastore.

ANS9414E Application protection is enabled for virtual machine 'VM-name', however, this virtual machine resides on a Virtual Volume (VVol) datastore. Application protection needs to be disabled in order to back up this virtual machine.

Explanation

Application protection is not supported for virtual machines that reside on VVol datastores.

The operation fails.

User response

Disable application protection by removing the include.vmtsmvss option from the options file and back up the virtual machine again.

ANS9415E Failed to copy 'source' to 'destination' with VMware RC=rc on virtual machine 'guest VM name'.

Explanation

IBM Storage Protect was unable to copy a file to the virtual machine.

System action

Processing stops.

User response

Verify that the source file exists and the destination is accessible. Restart the virtual machine and try the operation again.

ANS9416E Cannot create the directory 'source' on the virtual machine with Windows RC=rc

Explanation

IBM Storage Protect client was unable to create the specified directory on the virtual machine. It is possible that the directory exists and is locked by a process.

System action

Processing stops.

User response

Verify the the specified directory does not exist on the virtual machine. Restart the virtual machine and try the operation again.

ANS9417E IBM Storage Protect application protection could not freeze the VSS writers on the virtual machine named 'VM'. See the error log for more details.

Explanation

IBM Storage Protect application protection encountered an error while freezing the VSS writers.

System action

Processing stops

User response

Use the '**vssadmin list writers**' command to determine if any VSS writers detect errors on the virtual machine. Restart the VM. Retry the operation. If the retry fails, see the error log for details about the errors.

ANS9418E SAN was chosen as the transport for at least one of the disks in the operation, but VMware Changed Block Tracking (CBT) is enabled on the target VM. SAN cannot be used to update existing VM, when CBT is enabled.

Explanation

SAN was chosen as the transport because either the default transport setting was used, or it was specified in the VMVSTORTRANSPORT option. In order to use SAN as the transport mode, VMware Changed Block Tracking (CBT) has to be disabled on the target VM.

System action

Restore processing stops.

User response

Disable VMware Changed Block Tracking (CBT) on the target VM, or set VMVSTORTRANSPORT to something other than SAN, such as NBD. Then try the restore operation again.

ANS9419E	VM backup failed for virtual
	machine 'virtual machine name'
	because VMware Changed Block
	Tracking(CBT) cannot be enabled
	or reset due to an existing
	snapshot.

Explanation

VMware does not allow changing state of Changed Block Tracking(CBT), when a snapshot exists.

System action

The backup stops.

Delete snapshot on the target vm to allow CBT to be enabled or reset or set the VMNOCBTCONTINUE YES option then try the backup again. If you set VMNOCBTCONTINUE YES, then used and unused blocks on each disk of the VM are backed up.

ANS9420W VMware Changed Block Tracking(CBT) cannot be enabled or reset for virtual machine 'virtual machine name' due to an existing snapshot. Full VM backup continues, and includes both used and unused areas of the disk.

Explanation

VMware does not allow changing state of Changed Block Tracking(CBT), when a snapshot exists. The backup continues, but instead of backing up just the used blocks (in the full VM backup case), or just the changed blocks (in the incremental VM backup case), the entire virtual machine is backed up. This backup includes both the used and unused blocks of the disk.

System action

The backup continues.

User response

Delete snapshot on the target vm to allow CBT to be enabled or reset.

ANS9421E VM backup failed for virtual machine 'virtual machine name' because one of the disks has size that is not multiple of 1MB.

Explanation

VMware does not support backup of disks with size that is not multiple of 1MB. The backup fails.

System action

The backup fails.

User response

Increase the affected disk size to be a multiple of 1MB.

ANS9422I program-name: The rollback of filesystem file system started.

Explanation

The local activation of the specified file system started successfully.

System action

IBM Storage Protect on the local node will try to activate the file system that is space managed on another node.

User response

None.

The virtual machine ' <i>virtual</i>
machine name' disk 'virtual
<i>machine disk name</i> ' could not
be opened because none of
the allowed transports ('allowed
transport modes') is available.

Explanation

The disk can only be opened using one of the transport modes specified in the VMVSTORTRANSPORT option. However, none of the specified transport modes were available, so the disk cannot be opened.Since none of the specified transport modes was available, the disk could not be opened.

System action

The virtual machine is not backed up. Processing continues with the next virtual machine.

User response

Carry out one or more of the following actions and then try the backup again.

- Check the VMVSTORTRANSPORT option value and verify that the desired transport modes are available.
- Add NBD or NBDSSL to the VMVSTORTRANSPORT option.
- Check the "%TEMP%/VMWARE-%USER%" directory for leftover files from a previous backup. Leftover files can prevent the use of advanced transport modes. This directory can be safely deleted as long as no other VM operations are running.

ANS9428E program-name: The takeover of filesystem file system failed to start.

Explanation

The local activation of the specified file system failed to start. Please, note that only file systems which

are space managed on another node within the same cluster can be taken over. Additionally, the file system must be mounted locally.

System action

IBM Storage Protect will not take over the file system.

User response

Make sure the file system is mounted locally and managed with the IBM Storage Protect client for space management on another node within the same cluster and retry the operation.

ANS9431E IBM Storage Protect application protection failed to thaw VSS writers on virtual machine 'VM'. See the IBM Storage Protect error log for more details.

Explanation

IBM Storage Protect application protection encountered an error while thawing VSS writers.

System action

Processing stops

User response

See the error log for more details. Verify that all VSS writers are not reporitng errors by running command 'vssadmin list writers'. Restart the virtual machine and try the operation again. If the retry fails, see the error log for details about the errors.

ANS9432W IBM Storage Protect application protection failed to truncate application logs on virtual machine 'VM'.

Explanation

IBM Storage Protect application protection encountered an error while completing VSS backup operation. The applications were successfully quiesced, but their logs were not truncated.

System action

Application logs are not truncated.

User response

See the error log for more details. Verify that all VSS writers are not reporting errors by running command '**vssadmin list writers**'. Restart the virtual machine and try the operation again. If the retry fails, see the error log for details about the errors. On the guest VM, verify that a mounted volume is not online. Use the Recovery Agent to dismount and remove any existing mount directories. Then, try the backup operation again.

ANS9433E program-name: dm_send_msg failed with errno Errno.

Explanation

Unable to execute DMApi call.

System action

Aborting operation.

User response

Check consistency of the GPFS daemon.

ANS9443E	program-name: The operation
	cannot be executed in a
	deactivated failover environment.

Explanation

The operation relies on an active failover environment.

System action

Aborting operation.

User response

Run dsmmigfs enableFailover on the local node and repeat the operation.

ANS9447E The virtual machine 'virtual machine name' disk could not be opened because none of the allowed transports is available.

Explanation

The disk can only be opened using one of the transport modes specified in the VMVSTORTRANSPORT option. However, none of the specified transports modes was available, so the disk cannot be opened.

System action

The virtual machine is not backed up. Processing continues with the next virtual machine.

Carry out one or more of the following actions and then try the backup again.

- Check the console output and error logs for information about which transport modes are allowed.
- Check the VMVSTORTRANSPORT option value and verify that the desired transport modes are available.
- Add NBD or NBDSSL to the VMVSTORTRANSPORT option.
- Check the "%TEMP%/VMWARE-%USER%" directory for leftover files from a previous backup. Leftover files can prevent the use of advanced transport modes. This directory can be safely deleted as long as no other VM operations are running.

ANS9450W program-name: No eligible filesystem for takeover.

Explanation

None of the locally mounted GPFS filesystems matches with the remotely managed filesystems of the failure node.

System action

Aborting takeover operation.

User response

Check that the filesystems of the remote failure node get managed elsewhere within the node set.

ANS9451E program-name: GPFS or the SP switch is down locally. Aborting takeover activities ...

Explanation

IBM Storage Protect GPFS is not functional locally.

System action

Aborting takeover operation.

User response

Check switch and VSD status. The local system must be unfenced.

ANS9452E program-name: The DMApi is not functional locally. Aborting takeover activities ...

Explanation

The operation stopped because the DMApi interface is not accessible.

System action

Aborting takeover operation.

User response

Check GPFS status.

ANS9453E program-name: Could not determine the GPFS storage pool id for file 'file-path'. Reason: reason

Explanation

The processed file does not exist or is located on a file system without storage pool support.

System action

The requested operation stops.

User response

Please check the input parameters and if DMAPI is enabled on the file system.

ANS9457E program-name: Could not determine the storage pools of file system 'file-system'. Reason: reason

Explanation

The specified file system is not a GPFS file system or has an old GPFS version.

System action

The requested operation stops.

User response

Please update to a supported version of GPFS.

ANS9459E	Using the specified
	MAXCANDIDATES parameter would
	produce an out-of-space
	condition in the parent
	filesystem of /etc/adsm/
	SpaceMan/candidatesPool.
	Based on
	the current free space situation
	the maximum value for the

MAXCANDIDATES parameter is *value*.

Explanation

The automigration candidate pools for the selected filesystem require MAXCANDIDATES per 10 KB plus a safety buffer of 5 MB of memory under /etc/adsm/ SpaceMan/candidatesPool, which exceeds the available space.

System action

IBM Storage Protect Abort operation.

User response

Increase the filesystem size or choose a smaller value for the MAXCANDIDATES parameter. You may also create a dedicated filesystem with sufficient space for the migration pools under /etc/adsm/SpaceMan/ candidatesPool. Kill the dsmscout processes after performing this option.

ANS9462E Failover functionality is not supported with this HSM release.

Explanation

The IBM Storage Protect user ran **dsmmigfs** with the failover flag on an unsupported platform.

System action

IBM Storage Protect ends the operation.

User response

None.

ANS9469E Warning! Unable to write a complete migration candidate list due to low space in the parent filesystem of *name*.

Explanation

IBM Storage Protect Low space in filesystem which stores the migration candidates files.

System action

IBM Storage Protect The executable writes a partial migration candidates list.

User response

Increase the filesystem size or create a dedicated filesystem with sufficient size under the given path.

ANS9474E	program-name: Lost my session
	with errno: errno . Trying to
	recover.

Explanation

The DMAPI session is not valid.

System action

Trying to recover session.

User response

Check the failure node. You might have to recover the local GPFS daemon.

ANS9475W	IBM Storage Protect application
	protection failed to cleanup after
	a VSS backup on virtual machine
	VM.

Explanation

IBM Storage Protect application protection encountered an error while cleaning up after a VSS backup operation.

System action

None

User response

See the error log for more details. Restart the virtual machine and try the operation again. If the problem persists, contact IBM technical support for further assistance.

ANS9476I program-name: Recovered my DM session sid.

Explanation

DMAPI session is recovered.

System action

This message is for informational purposes only.

User response

No action is required.

ANS9480E	program-name: The rollback of filesystem file system failed to
	start.

The local activation of the specified file system failed to start. Please, note that a rollback can only be performed after the space management of the file system was moved from the local node to another node during failover. Additionally, the file system must be mounted locally.

System action

IBM Storage Protect will not roll back the file system.

User response

Make sure the file system is mounted locally and managed with the IBM Storage Protect client for space management on another node within the same cluster and retry the operation.

ANS9487W program-name: cannot query the right on session session for file handle = filehandle token = token. Reason : error

Explanation

The Space Management cannot query the right on a file.

System action

Processing of the file is interrupted.

User response

Continue with normal operation.

ANS9488E IBM Spectrum Protect uses the Java Runtime Environment (JRE), but either the JRE could not be found in the '*jrePath*' directory, or the JRE version could not be determined. Possible reasons are that there is a problem with the product installation, or the TEMP or TMP environment variables are set to a directory that is inaccessible by the user.

Explanation

JRE was not found in the IBM Storage Protect installation directory.

System action

Processing stops

User response

Re-install the product or install a required version of JRE and try again. If JRE is already installed on your machine, then make sure the PATH environment variable contains path to javaw.exe. In addition to that, verify that the TEMP and TMP environment variables each point to an existing directory, and that the user has sufficient permissions to access the directory.

ANS9489E Java Runtime Environment (JRE) was not found.

Explanation

JRE was not found.

System action

Processing stops

User response

If you have already installed JRE, verify that the \"java\" executable can be reached via an appropriate PATH environment variable setting. Otherwise, install the required JRE version. For more details on the hardware and software requirements, see the following technote: http://www-01.ibm.com/support/ docview.wss?uid=swg21505139 For more details on how to configure the data mover nodes in a vSphere environment, see "Advanced configuration tasks" appendix of the IBM Spectrum Protect for Virtual Environments "Data Protection for VMware Installation Guide".

```
ANS9490E Cannot find httpagent.jar in
the IBM Storage Protect client
installation directory.
```

Explanation

The required file was not found.

System action

Processing stops

User response

Re-install the product or install a required version of JRE and try again.

ANS9491E The password credentials for virtual machine 'guest VM name' could not be found. Use dsmc SET PASSWORD -type=VMGUEST 'VM guest name' 'userid' 'password' to save encrypted password.

The required password was not found.

System action

Processing stops

User response

Use dsmc SET PASSWORD -type=VMGUEST 'VM guest name' 'userid' 'password' to save encrypted password. And then retry the 'backup vm' operation.

ANS9492E Destination size is not equal to source

Explanation

The space allocation for the selected destination is not the same as the source.

System action

The restore operation is not performed.

User response

Choose a different destination which is equal in size to the source.

ANS9493E The credentials found for virtual machine 'guest VM name' are incorrect. Verify the credentials and use dsmc SET PASSWORD -type=VMGUEST 'VM guest name' 'userid' 'password' to update the username and password.

Explanation

The supplied credentials are incorrect. Failed to authenticate to guest VM using these credentials.

System action

Processing stops

User response

Use dsmc SET PASSWORD -type=VMGUEST 'VM guest name' 'userid' 'password' to update the username and password. And then retry the 'backup vm' operation.

ANS9494E Command '*command*' completed with RC=*return code* on virtual machine '*guest VM name*'.

Explanation

A remote command either timed out or failed.

System action

Processing stops

User response

Increase the value of VMTIMEOUT option and try the operation again.

ANS9495E Failed to login to virtual machine 'guest VM name' because the VMware Tools are not running in the guest machine. Verify that the VMware tools are running and that no other program has access or is making any changes to this VM.

Explanation

Failed to login to virtual machine because the VMware Tools are not running in the guest machine.

System action

Processing stops

User response

Make sure that the VMware tools are running and that no other program has access or is making changes to this VM. And then retry the 'backup vm' operation.

ANS9496E Unable to lock virtual machine VM for application protection.

Explanation

The virtual machine is being backed up by another process. Only one process is allowed to use IBM Storage Protect application protection during a backup of a virtual machine at a time.

System action

Processing stops

User response

There is already another virtual machine backup in process via another datamover. Please wait for the other virtual machine backup to complete and re-try the operation. Or there was a crash or CTRL+C during the previous virutal machine backup. Please wait 10 minutes and re-try the operation.

ANS9497W

Virtual machine 'VM' resides on an ESX Server or vCenter that is not supported by IBM Storage Protect application protection. IBM Storage Protect application protection will not be used.

Explanation

Refer to the product documentation for the list of supported ESX and vCenter versions.

System action

IBM Storage Protect will use the VMware Tools to provide application consistency.

User response

Exclude the virtual machine from application protection by removing the INCLUDE.VMTSMVSS option for this virtual machine.

ANS9498W A valid IBM Storage Protect for Virtual Environments license file (*license-file*) cannot be located. IBM Storage Protect application protection will not be used.

Explanation

The license file was not found, or cannot be opened because of permissions, or the file is corrupted.

System action

IBM Storage Protect will use the VMware Tools to provide application consistency.

User response

Check permissions on file. See if the license file is in the correct place.

ANS9499W VMware tools on virtual machine 'VM' need to be updated. IBM Storage Protect application protection will still be used.

Explanation

IBM Storage Protect application protection requires that VMware Tools are up to date.

System action

IBM Storage Protect will use the VMware Tools to provide application consistency.

User response

Update VMware Tools on the virtual machine

ANS9500W program-name: cannot disposition the mount event. Reason: error

Explanation

The system wide mount event could not be dispositioned. Mount events will not be received by this daemon.

System action

Processing continues.

User response

Try to resolve the problem and restart the recall daemon. If the problem cannot be resolved immediately, kill and restart the recall daemon after an Space Management supported file system has been added using dsmmigfs or after a file system has been mounted using the mount command.

ANS9501W program-name: cannot set event disposition on session session for file system mountdir token = token. Reason : error

Explanation

Events could not be dispositioned on the file system. No events will be received for this filesystem. HSM is not enabled for this file system.

System action

Processing continues.

User response

The file system must be one of the supported native file systems in order for the Space Management to support it. Verify that the mount options the file system are correct. Correct the problem and remount the file system.

ANS9502W program-name: cannot remove event disposition on session session for file system mountdir token = token. Reason : error

Explanation

Event dispositions could not be removed from the file system.

Processing continues.

User response

Verify that the file system is mounted and that dmapi is enabled on that file system. If the problem persists, unmount and remount the file system, then try the operation again. If the problem still persists, reboot the system.

ANS9503I program-name: events have been set and dispositioned on session session for file system filesystemname

Explanation

Setting events and dispositioning these on a DM session enables the file system for Space Management support.

System action

Processing continues.

User response

Continue with normal operation.

ANS9504W program-name: The file system filesystem-name is not mounted or is mounted with wrong options.

Explanation

Either the file system is not mounted or it has been mounted with incorrect options.

System action

IBM Storage Protect continues.

User response

Mount the file system or remount it with corrected mount options.

ANS9505E program-name: cannot initialize the DMAPI interface. Reason: error

Explanation

IBM Storage Protect client failed to perform implementation-defined initialization of the DMAPI interface.

System action

The dm_init_service() function failed.

User response

If you are running IBM Storage Protect as a nonroot user and you have IBM Storage Protect Space Management client installed, make sure that the **dsmrootd** daemon is up and running, then retry the operation. If you don't have the Space Management client installed, retry the operation under the root user authority.

ANS9506E program-name: The provided filespace argument 'argument' has an invalid format.

Explanation

Occurs if you are on a GPFS file system and the file system parameter was not in the correct format.

System action

The requested operation stops.

User response

See the dsmautomig documentation for the correct syntax.

ANS9507E program-name: cannot request the right on session session for file handle filehandle token = token. Reason : error

Explanation

Space Management cannot request the required right on a file.

System action

Processing of the file is interrupted.

User response

Continue with normal operation.

ANS9508W program-name: cannot release the right on session session for file handle = filehandle token = token. Reason : error

Explanation

Space Management cannot release the right on a file.

Processing of the file is interrupted.

User response

Continue with normal operation.

ANS9509W program-name: received an unexpected event of type eventtype on session session.

Explanation

The Space Management daemon received an unexpected event. This event has not been dispositioned.

System action

IBM Storage Protect ignores event and continues.

User response

Continue with normal operation.

ANS9510Eprogram-name: cannot get event
messages from session session,
expected max message-length =
msglen, returned message-length
= return-length. Reason : error

Explanation

Space Management encountered an error while trying to receive a message on a DM session.

System action

Processing continues.

User response

Continue with normal operation.

ANS9511E program-name: cannot read DM attributes on session session for file: name = name handle = handle token = token. Reason : error

Explanation

Space Management cannot read the DM attributes of a DM object, usually a file. If the file name is not available, it will be displayed as an empty string or as <NA>.

System action

Processing of the file is interrupted.

User response

Continue with normal operation.

ANS9512E program-name: cannot set DM attributes on session session for file handle = filehandle token = token. Reason : error

Explanation

Space Management cannot set DM attributes for a DM object, usually a file.

System action

Processing of the file is interrupted.

User response

Continue with normal operation.

ANS9513E	<i>program-name</i> : cannot remove DM attributes on session <i>session</i> for
	file handle = <i>filehandle</i> token =
	token. Reason : error

Explanation

Space Management cannot remove DM attributes for a DM object, usually a file.

System action

Processing of the file is interrupted.

User response

Continue with normal operation.

ANS9514E	program-name: cannot create a
	file handle from <i>path</i> . Reason:
	error

Explanation

Space Management cannot create a file handle from the given file.

System action

Processing of the file is interrupted.

User response

Continue with normal operation.

ANS9515E	program-name: cannot set the migration information. Reason:
	error

Space Management cannot set the migration information of a file, because Space Management cannot create a file handle from the file or from the file system.

System action

Processing of the file is interrupted.

User response

Continue with normal operation.

ANS9516E program-name: cannot create an user event message on session session. Reason: error

Explanation

Space Management cannot create an user event message, needed to reference rights on a file to be processed.

System action

Processing of the file is interrupted.

User response

Continue with normal operation.

ANS9518E

program-name: cannot respond to an event message on session *session* using token *token* Reason : *error*

Explanation

An event message could not be responded to (returned to the system).

System action

Space Management continues.

User response

If a user process is unexpectedly blocked and cannot be killed, see your system administrator.

ANS9519W program-name: cannot set eventlist for a file system on session session token = token fs-handle = fshandle. Reason : error

Explanation

An eventlist could not be set on a file system. None of the events will be generated by the system on this file system.

System action

Space Management continues.

User response

Try the operation again. If the problem persists, verify that the file system is mounted with dmapi enabled. If the problem still persists, reboot the system.

ANS9520E program-name: cannot set a managed region on session session for file handle = filehandle token = token. Reason : error

Explanation

A managed region could not be set on a file. No events will be generated for this file.

System action

Processing of the file is interrupted.

User response

Try the operation again. If the problem persists, verify that the file system is mounted with dmapi enabled. If the problem still persists, reboot the system.

ANS9521E program-name: cannot get the file attributes on session session for file handle = handle token = token. Reason : error

Explanation

Space Management cannot read the attributes of a file.

System action

Processing of the file is interrupted.

User response

Try the operation again. If the problem persists, verify that the file system is mounted with dmapi enabled. If the problem still persists, reboot the system.

ANS9522E program-name: can not create a file system handle from path. Reason: error

The program can not create a file system handle from the file system name. If Reason is Operation not permitted, the dmapi functionality may be disabled for the file system.

System action

Processing of the file system is interrupted.

User response

If Reason is Operation not permitted, enable dmapi functionality for the file system and retry.

ANS9523E program-name: is unable to verify the stub size for the file on session session file handle = filehandle token = token. Reason : error

Explanation

A correct stub size could not be determined by the system.

System action

The system stops migration of the file.

User response

Try the operation again. If the problem persists, verify that the file system is mounted with dmapi enabled. If the problem still persists, restart the system.

ANS9524W program-name: adjusted stubsize to an allowed value on session session file handle = filehandle token = token

> old stubsize = *old-size* new stubsize = *new-size*

Explanation

The predefined stubsize for the file should be corrected to accommodate to the boundary and rounding constraints imposed by the DMAPI implementation. Space Management can also change the stubsize during migration if the predefined stubsize value is larger than the logical file size.

System action

Space Management continues.

User response

Continue with normal operation.

ANS9525E program-name: is unable to create a stub file on session session for file handle = handle token = token. Reason : error

Explanation

An error occurred while creating a stub file.

System action

Processing of the file is interrupted.

User response

Continue with normal operation.

ANS9526E	program-name: cannot open the
	state file <i>filename</i> for writing.
	Reason: error

Explanation

The global or file system state file could not be opened.

System action

Processing stops.

User response

Try the operation again. If the problem persists, verify that the file system is mounted with dmapi enabled. If the problem still persists, restart the system.

ANS9527E program-name: cannot write to the state file filename. Reason: error

Explanation

Space Management could not write to the state file.

System action

Processing stops.

User response

Try the operation again. If the problem persists, verify that the file system is mounted with dmapi enabled. If the problem still persists, restart the system.

ANS9528W program-name: cannot read from the state file *filename*.

. The file is corrupted and will be recreated.

Explanation

Space Management could not read from the state file.

System action

Processing stops.

User response

Try the operation again. If the problem persists, verify that the file system is mounted with dmapi enabled. If the problem still persists, restart the system.

ANS9529W program-name: cannot obtain the handle of a file system state file

Explanation

IBM Storage Protect space management could not find the handle of a file system state file that is stored in the global state file. This can occur if either space management is querying a file system that has no HSM support added, or the file system state file is corrupted, or the global state file is corrupted.

System action

IBM Storage Protect continues or stops processing, depending on the situation.

User response

Try the operation again. If the problem persists, verify that the file system is mounted with dmapi enabled. If the problem still persists, restart the system.

ANS9530W program-name: cannot remove an entry for *file-system* from the global state file.

Explanation

The entry for the file system in the dmiFSGlobalState file cannot be removed. Possible reasons:

- There is not enough memory to create temporary file name for temporary file system table.
- There is not enough free space or inodes to create temporary file system table
- The real or temporary file system table files cannot be opened.

System action

IBM Storage Protect does not remove the entry from the global state file.

User response

Try the operation again. If the problem persists, verify that the file system is mounted with dmapi enabled. If the problem still persists, restart the system.

ANS9531E program-name: cannot create a DM session: old session = oldsession session info = session-info. Reason : error

Explanation

Space Management could not create a DM session.

System action

Processing stops.

User response

Try the operation again. If the problem persists restart the system.

ANS9532W	program-name: cannot destroy the
	session session. Reason: error

Explanation

Space Management could not destroy a DM session.

System action

Processing continues.

User response

Try the operation again. If the problem persists, verify that the file system is mounted with dmapi enabled. If the problem still persists, restart the system.

```
ANS9533W program-name: failed getting all sessions. Reason: error
```

Explanation

Space management could not get all DM sessions on the system.

System action

Processing stopped.

Try the operation again. If the problem persists, verify that the file system is mounted with dmapi enabled. If the problem still persists, restart the system.

ANS9534W program-name: cannot find existing DMAPI session for the program. Reason: error

Explanation

The Space Management program cannot find a previously used DMAPI session on the system

System action

The Space Management program will open a new DMAPI session

User response

Continue with normal operation if a new DMAPI session can be created. Issue error if a new DMAPI session cannot be created.

ANS9535E program-name: a file handle could not be created from the file descriptor file-descriptor. Reason: error

Explanation

Space management could not create a file handle.

System action

Processing of the file is interrupted.

User response

Try the operation again. If the problem persists, verify that the file system is mounted with dmapi enabled. If the problem still persists, restart the system.

ANS9536E program-name: cannot query an event message on session session. Reason: error

Explanation

The space management recall service was not able to identify whether a recall request was initiated from the NFS daemon.

System action

Processing of the file is interrupted.

User response

Verify the NFS daemon is properly running and retry the recall operation.

ANS9537E program-name: Invalid storage pool 'storagepool' for file system 'filesystem'.

Explanation

No storage pool with that name exists on the specified file system.

System action

The requested operation stops.

User response

Please make sure the storage pool exists on the specified file system.

ANS9538W	program-name: request request for
	DM file attributes not recognized

Explanation

An unknown request type has been encountered that cannot be handled.

System action

Processing continues.

User response

Continue with normal operation.

ANS9539E	<i>program-name</i> : cannot create a file system handle from the
	file handle = <i>filehandle</i> . Reason :
	error

Explanation

A file system handle could not be created from a file handle.

System action

Processing continues.

User response

Continue with normal operation.

ANS9542E program-name: the file attributes could not be set on session session

for file handle = *filehandle* token = *token* flag = *flag* Reason : *error*

Explanation

Space management could not update file attributes.

System action

Processing of the file is interrupted.

User response

Try the operation again. If the problem persists, verify that the file system is mounted with dmapi enabled. If the problem still persists, restart the system.

ANS9543W program-name: The IBM Storage Protect client needs blocks-num1 free file system blocks to be able to handle the nospace condition on file system filesystem-name, errno: error-num, reason: error-str. Currently blocks-num2 blocks with a block size of block-size bytes are available.

Explanation

Either the client is not able to get status information for the file system or there is insufficient space in the file system. The message reports zero blocks if the file system status information is not available.

System action

Processing continues.

User response

If there is insufficient space in the file system, free the required space or increase the file system capacity. If this is due to an input output error, perform an appropriate file system check (e.g. **fsck**). Then try the operation again.

ANS9545E program-name: cannot get a lock for lockdirlockfile to continue processing.

Explanation

Space management could not obtain a lock for a file.

System action

processing stops.

User response

Try the operation again. If problem persists, restart HSM. If problem still persists, restart the system.

ANS9546E IBM Storage Protect cannot perform instant restore because Microsoft Active Directory Domain Controller was detected on virtual machine.

Explanation

The virtual machine contains Microsoft Active Directory Domain Controller. It cannot be recovered using instant restore.

System action

Processing stops.

User response

Use a regular restore to recover the virtaul machine.

ANS9548W Cannot complete remote file access for inode:'*inode number*', alias:'*file name*'.

Explanation

Space management cannot complete the remote file access. The file may be migrated to an IBM Storage Protect migration server that could be temporarily unavailable. The file may be an orphan stub.

System action

Process terminates the current operation.

User response

Check to see whether the server has been disabled by the system administrator, then retry the operation. To check whether the file is an orphan stub or not, run **dsmreconcile** for the affected file system. Note: the file alias may be displayed as 'unavailable' if the connection to server is unavailable or 'orphan' if the appropriate file copy cannot be located on a particular migration server.

ANS9550W File recall has been discontinued.

Explanation

Recall stops because the file being recalled would cause the file system to run out of space.

Process terminates the current operation.

User response

Increase the file system space, or remove unneeded files, or wait until space management has migrated files off the file system by demand or threshold migration, or manually migrate files. Then retry the operation.

ANS9551E Incorrect use of the dsmmigrate command with the recover parameter. The filelist is not set.

Explanation

The filelist is not specified.

System action

Processing stopped.

User response

Ensure that you specified the filelist.

ANS9552E program-name: cannot add space management to file-system; path includes non-local file system.

Explanation

An attempt was made to add space management to a file system whose path contains non-local elements.

System action

Processing stopped.

User response

File system must be entirely local.

ANS9554E program-name: command for file system mountdir Reason : error

Explanation

An attempt to enable or disable xdsm api functionality on the file system failed. If the attempt was to enable HSM, then HSM is not enabled for this file system.

System action

Processing continues.

User response

The file system must be of type JFS2 in order for the Space Management to successfully set the managed attribute. Verify that the file system is of the correct type.

ANS9556E Number of CTL files on disk (number of CTLs on disk) do not match the expected value (number of CTLs in cache).

Explanation

The number of CTLs files counted in VCM lib cache should be equal to that in the local disks.

System action

Processing is aborted.

User response

None.

ANS9576E Not enough space in filesystem to create meta data file! At least *space* space required!

Explanation

A disk full error occurred attempting to create the metadata file. Please migrate some files in filesystem to free at least *space* kb.

System action

Processing stops.

User response

None.

ANS9577E An exception "*msg*"! Unable to use meta file!

Explanation

An internal error occurred. The dsmscout is unable to use the meta data file!

System action

Processing stops.

User response

None.

ANS9578E An unknown error occurred!

An internal error has occurred. The dsmscout is unable to use the meta data file! The file has been deleted. A new meta data file will be created.

System action

Processing stops.

User response

None.

ANS9590E The SOAP error information: message failed, reason: message

Explanation

The detailed SOAP error message is created from gSOAP communication module and does not exist in the chosen language!

System action

Processing continues.

User response

Verify your system and retry the operation.

ANS9591E A SOAP UDP connection error has happened!

Explanation

The SOAP communication system had an UDP error. Please see errorlog file for more detailed information!

System action

Processing ends.

User response

None.

ANS9592E A SOAP TCP connection error has happened!

Explanation

The SOAP communication system had an TCP error. Please see errorlog file for more detailed information!

System action

Processing ends.

User response

None.

```
ANS9593E A SOAP HTTP communication
error has happened!
```

Explanation

The SOAP communication system had an HTTP error. Please see errorlog file for more detailed information!

System action

Processing ends.

User response

None.

ANS9594E An internal SOAP error has happend!

Explanation

The SOAP communication system had an internal error. Please see errorlog file for more detailed information!

System action

Processing ends.

User response

None.

ANS9595E The SOAP communication system is out of memory!

Explanation

The SOAP communication system had an memory error. Please see errorlog file for more detailed information!

System action

Processing ends.

User response

None.

ANS9596E The SOAP communication ended unexpected!

The SOAP communication system had an EOF error. Please see errorlog file for more detailed information!

System action

Processing ends.

User response

None.

ANS9613E program-name: Stub size of stubsize bytes is not supported on filesystem.

Explanation

The given stub size value not a multiple of the file system block size and cannot be supported.

System action

The program aborts the operation.

User response

Use a correct stub size.

ANS9616E program-name: cannot get migration information for migrated-file-alias on file-systemname

Explanation

Space management cannot access the specified file system object using the system DMAPI functions. This condition might occur if DMAPI support is not enabled for the file system, or if there is an inconsistency in the file system. This message is typically preceded by other messages that have more specific information about the error.

System action

Processing of the file is interrupted. Processing continues with the next file.

User response

Review dsmerror.log for preceding messages that might have more specific information about the error. Verify that the file system is consistent and mounted with DMAPI support enabled. Then retry the operation. If the problem persists, contact IBM technical support for further assistance.

ANS9618W

The mount point of HSM managed file system has been changed from 'old mount point' to 'new mount point'.

Explanation

The mount event of HSM managed file system on a different mount point has been received.

System action

The dsmrecalld master process is going to proceed with mounting of the HSM managed file system.

User response

Ensure that the HSM file space is renamed on the IBM Storage Protect server in accordance with the new HSM managed file system mount point. Otherwise, a subsequent reconciliation job will report all previously migrated files (if any) as orphans.

```
ANS9645W The vApps backup operation
completed. However, one or more
vApp backups failed.
```

Explanation

There were successfull vApp backups but there were backup failures as well. The operation is considered successfull.

System action

The backup operation completed successfully.

User response

Check the console output and error logs for information about why the backups failed. Correct any issues and try backing up the failed vApps again.

```
ANS9669W program-name: file-system CFI is out of range.
```

Explanation

IBM Storage Protect CFI is out of range on the specified file system. The scout daemon could not insert a new file entry into the CFI during the file system scan. As a result, it may not provide enough candidates for the next automigration.

System action

Processing continues.

Please, reconsider the MAXFILES option setting for the file system. The CFI size should likely be increased via 'dsmmigfs update /fs -MAXFiles=n' command.

ANS9674W One or more of the required vApps could not be retreived.

Explanation

Not all of the vApps that were required by the given specification could be retreived. This can be caused by a change in the vCD vApps definition or a user mistake in the provided vApp spec.

System action

The operation will proceed, as there are still existing items to operate on.

User response

Check the provided vApps specification to make sure the specification matches the existing configuration. Correct any issues and try the operation again.

ANS9733E File: *File-name* excluded by the Include/Exclude list

Explanation

You tried to back up the named *file-name* that was specified to be excluded from backup.

System action

IBM Storage Protect did not back up the file.

User response

Specify the file using the Include option and retry the operation.

ANS9778E Error(s) were detected in options file: " Do you want IBM Storage Protect to comment out the line with errors and continue?

Explanation

Invalid options or option values were encountered while reading the options file.

System action

This message is displayed. Further action depends on your response.

User response

Click "Yes" to allow the process to turn the invalid line into comments. If you click "No", you will exit immediately.

ANS9779E Unable to open options file " for writing.

Explanation

An error occurred while tried to open options file for writing to update it.

System action

Program exits.

User response

Check file and directory access permissions or correct invalid entries in your options file manually.

ANS9780I	The vCenter does not have NSX-
	T setup, the virtual machine
	NIC cannot be restored. Use the
	VMDEFAULTNETWORK option to
	define the network to create the
	NIC in.

Explanation

The virtual machine NIC was defined as an opaque NSX-T device and NSX-T can not be found in the location the virtual machine is being restored to.

System action

The virtual machine can be restored but the NIC cannot be restored.

User response

After the virtual machine has been restored a new NIC card can be added.

ANS9782S The selected backupset was generated by a newer version of the backup server, and the new backupset version is not supported by this client; The backupset data cannot be restored by this version of the client.

Explanation

The backupset you are attempting to restore was generated by a newer server that has a different level of functionality. The client you are using does not recognize this newer format so it cannot restore the data from the backupset.

System action

Processing stopped.

User response

Restore the backupset with a client that is at the same or higher level as the server that was used to generate the backupset.

ANS9806W The sup

The file system type is not supported.

Explanation

The file system is not a type supported by space management.

System action

Unable to add space management to the file system.

User response

There is a mismatch between the HSM client and the file system type specified. If the file system type is consistent with the intent, install an HSM client that supports it, then try the operation again. Only one HSM client can be installed at a time.

ANS9807W The specified backupset file does not contain a backupset of type "file" for the specified nodename.

Explanation

Local backupset support is limited to backupsets that contain file data; Image backupsets are not supported locally. The specified backupset does not contain a backupset with file data for the node name specified.

System action

Processing stopped.

User response

Specify a different backupset file to restore file data from a backupset. To restore an image from a backupset, access the backupset from a IBM Storage Protect server.

ANS9827W

Error accessing the Recall daemon lock file: *file name*.

Explanation

There is a problem accessing the recall daemon lock file.

System action

Unable to determine if the recall daemon is running. Because the recall daemon is needed to perform file recalls, the recall fails.

User response

Check with the system administrator. The recall process needs read access to the /etc/adsm/ SpaceMan/dsmrecalld.pid file.

ANS9828W	File: <i>file-name</i> is skipped for migration: The file is either AFM
	uncached or dirty.

Explanation

If using GPFS Active file management, the file could either be uncached or dirty. Uncached (no file data available in cache. Access would cause replication from home) Dirty (changed file data in cache. No valid replication in home)

System action

The file is skipped from processing.

User response

Uncached (fetch the file from home to cache and rerun the processing) Dirty (replicate the file from cache to home and rerun the processing)

ANS9829W Recall daemon is not running.

Explanation

The recall daemon is not running.

System action

IBM Storage Protect recall fails.

User response

Ask the system administrator to start a recall daemon by issuing the dsmrecalld command.

ANS9842E The watch daemon is not running properly.

The watch daemon is either not running, has no dmapi session, or is not connected to group services.

System action

The IBM Storage Protect action fails.

User response

Ask the system administrator to check GPFS, the group services, and to restart a watch daemon by issuing the **dsmwatchd** command.

ANS9845E Space management action ends.

Explanation

The requested space management operation is ended because the watch daemon is not working properly.

System action

Processing Ends.

User response

Look for previous messages.

ANS9849W Local backupset cannot be expanded; Only full backupset restore is supported locally.

Explanation

Local backupsets cannot be expanded to show volumes, directories, and files. Only full backupset restore is supported from local backupsets.

System action

Processing stopped.

User response

To restore specific volumes, directories, and files from a backupset, restore the backupset from the IBM Storage Protect server.

ANS9850ETape read error; Max Blocksize
is blocksize. Attempted to
read blocksize blocksize. Run
dsmmaxsg to update scsi driver
max blocksize allowed and retry
operation.

Explanation

An attempt to read from tape at the specified blocksize failed; Tha maximum blocksize allowed for the scsi driver is shown.

System action

Processing stopped.

User response

If the maximum blocksize is less than the blocksize used by the operation, run the dsmmaxsg utility to update the maximum blocksize allowed for the scsi driver, and then retry the operation. If the maximum blocksize is greater than or equal to the blocksize used, then verify that the tape installed and operating correctly and retry the operation.

ANS9857W	The restored HSM for Windows
	stub file may be an orphan: <i>stub</i>
	file name

Explanation

The restored stub file may not be accessible in the HSM client archive and thus it possibly cannot be recalled.

System action

Stub file is restored.

User response

Check if the stub file can be accessed.

ANS9858E	The backup-archive operation
	did not run. The backup-archive
	operation involves stub files that
	were migrated with the HSM for
	Windows client. The installed HSM
	for Windows client version version.
	<i>release. level</i> is incompatible with
	installed backup-archive client
	version version. release. level.

Explanation

The backup-archive client uses the HSM for Windows client for backup-archive operations that involve migrated files. The HSM for Windows client and the backup-archive client must be at the same PTF level.

System action

The backup-archive operation does not run for any files. Migrated files and resident files are not processed.

User response

Uninstall the current HSM for Windows client and install an HSM for Windows client at the same PTF level as the backup-archive client.

ANS9890W program-name: The file system filesystem is already owned by that node.

Explanation

The file system is already owned by that node..

System action

None.

User response

None.

ANS9891E The release file for the Linux mount proxy node cannot be validated. A common reason is that the Linux distribution is not supported.

Explanation

IBM Storage Protect examines the Linux release file on the mount proxy node to determine if the mount proxy node is running on a supported Linux distribution. Either the release file for a supported Linux distribution could not be found, or the release file content could not be validated.

System action

The operation stops.

User response

Check the product requirements for the installed version of IBM Storage Protect to ensure that the Linux distribution is supported for use as a mount proxy node.

ANS9892E Unable to find snapshot(s) in the local repository.

Explanation

The requested volume snapshot(s) were not found in the local repository.

System action

Processing stops.

User response

Ensure the operation is issued with the proper nodename and/or server address. In a non-cluster environment perform the operation from a different host with the expected hostname. Retry the operation.

ANS9895W Space management in file system *file system* is not active.

Explanation

You tried to select a file in a file system for which space management is inactive.

System action

The process continues with normal operation.

User response

Reactivate space management for the file system, and then proceed with selecting files.

```
ANS9910E The stream of data to backup
guest vm name was sent in the
wrong order. The backup cannot
continue.
```

Explanation

The backup verification system detected the stream of data of the virtual machine was being sent to the server in the wrong order. The backup has ended to prevent data loss.

System action

The backup operation for this VM ends.

User response

Try the backup again. If the error persists, contact IBM Software Support.

ANS9911E	The backup verification system
	detected that some data was not
	sent during the backup of virtual
	machine <i>vm_name</i> . The backup
	has been halted.

The backup verification system detected that some data on one of the objects sent to the server is missing. The backup has been halted to prevent data loss.

System action

The backup operation for this virtual machine ends.

User response

Try the backup again. If the error persists, contact IBM Software Support.

ANS9912EAn error occurred when
attempting to create a VMware
vSphere Virtual Volume (VVol)
object. This could be the result
of an incompatibility between the
virtual machine and the datastore
or insufficient available storage
space.

Explanation

An error occurred when attempting to create an object in a VVol datastore.

System action

The operation fails.

User response

Specify a different destination datastore and retry the operation.

ANS9913W The VM backup operation that uses SAN transport mode failed.

Explanation

This issue typically occurs when the data mover that specifies the SAN transport mode does not have SAN access to the VMware datastore.

System action

The operation fails.

User response

Specify a different transport mode and retry the operation.

ANS9914W

The VM backup operation may fail because SAN transport mode is not supported for vVol datastores.

Explanation

The data mover specifies the SAN transport mode. This transport mode is not supported in an environment that contains VMware Virtual Volume (Vvol) datastores.

System action

The operation fails.

User response

Specify a different transport mode and retry the operation.

ANS9915E	The guest <i>vm name</i> is missing expected data files from the previous backups. The backup operation continues based on the setting of the VMVERIFYAction option.

Explanation

During the verify operation, the number of data files that were found on the server are insufficient to match the requirements of the control files.

System action

The backup operation for this VM continues based on the setting of the VMVERIFYIFAction option.

User response

Run a full VM backup for this virtual machine. Or, specify the VMVERIFYAction option to force a full VM backup.

ANS9916I	VMCUSER does not have one or
	more required vSphere privileges
	to create/update/cancel Tasks in
	vSphere related to this operation.
	The operation will continue.

Explanation

VMCUSER does not have one or more required vSphere privileges to create/update/cancel Tasks related to this operation. This is informational only and does not affect the Backup/Restore operation.

System action

A Task related to this operation may not show up in the vSphere Client due to missing privileges. The operation will continue.

User response

The vSphere Task provides additional information about IBM Storage Protect initiated VM Backup/ Restore operations including progress as well as the ability to cancel these tasks from the vSphere Client. Please refer to the 'VMware vCenter Server user privilege requirements' section of the 'IBM IBM Storage Protect for Virtual Environments: Data Protection for VMware User's Guide.'

ANS9917E Size estimates that correspond to the expected control files for *vm name* do not match.

Explanation

During the verify operation, the control files that were found on the server do not match the expected size estimate of the data files for one or more disks.

System action

The backup operation for this VM continues based on the setting of the VMVERIFYIFAction option.

User response

Run a full VM backup for this virtual machine. Or, specify the VMVERIFYAction option to force a full VM backup.

ANS9918E Cannot open migration candidates list for *file-system*.

Explanation

Cannot access the migration candidates list for the specified file system.

System action

The system continues normal operation.

User response

Select OK to return.

ANS9919E Failed to find the expected control files for *vm name*.

Explanation

During a verify operation, the number of control files that were found on the server do not match the expected amount for one or more disks.

System action

The backup operation for this VM continues based on the VMVERIFYIFAction option.

User response

Perform a full VM backup for this virtual machine or specify the VMVERIFYAction option to force a full VM backup.

ANS9920W	Forcing a full vm backup for vm
	name.

Explanation

During a verify operation, the number of control files that were found on the server do not match the expected amount for one or more disks. As a result, a full VM backup is performed.

System action

The backup operation for this VM is a full backup instead of an incremental backup.

User response

Ensure the VERIFYIFAction option is set to the wanted value.

ANS9921E	Virtual machine disk, <i>vm name</i>
	(disk label), verification check
	failed (<i>size on disk/ ctl size</i>). If the
	disk is on an NFS datastore and
	the disk size was recently changed
	or the disk was moved from non-
	NFS datastore to NFS datastore,
	the verification failure is expected
	and a full backup is required.

Explanation

During a verify operation, the number of control files that were found on the server do not match the expected number for this disk. For disks on NFS datastores: Because of how VMware processes disk size changes and because the Change Block Tracking (CBT) QueryChangedDiskAreas API does not support change ID "*", the backup operation cannot determine whether the the disk size was changed, the disk was moved to NFS datastore or some other error occurred.

System action

The backup operation for this VM proceeds based on the VMVERIFYIFAction option.

User response

Perform a full VM backup for this virtual machine or specify the VMVERIFYIFAction option to force a full VM backup.

ANS9922I VMVERIFYIFLatest is enabled for vm name (action: type).

Explanation

This VM operation verifies the control files from the previous backup to ensure that all expected files are on the server.

System action

The operation proceeds based on the value of the VMVERIFYIFAction option.

User response

Ensure the VERIFYIFAction option is set to the wanted value.

ANS9923W Forcing a full backup for *vm name*.

Explanation

The MAX capacity of MBLK is not enough for the disks in the incremental backup. A full backup will be performed.

System action

The backup operation for this VM is a full backup instead of an incremental backup.

User response

None.

ANS9924W A full backup for the *vm name* virtual machine will be performed because of added disk capacity.

Explanation

The disk capacity of the virtual machine has increased since the last backup. A full backup and a Changed Block Tracking (CBT) reset will be performed.

System action

The backup operation for this virtual machine is a full backup instead of an incremental backup.

User response

No action is required.

ANS9950W	Streaming and partial recall
	modes can not be set for files
	migrated using external backend.

Explanation

Streaming or partial recall modes are not supported for files in this mode.

System action

Operation aborted.

User response

Special recall modes are only available for files migrated using IBM Storage Protect Server as a backend.

```
ANS9951I File: file-name has already been migrated.
```

Explanation

You tried to migrate a file that is already migrated. Note that you may get this message if the file is hard linked with another, already migrated file.

System action

The file is skipped.

User response

None.

ANS9958E File '*file-namefile-namefile-name* has not yet reached the age for migration. File skipped.

Explanation

This file cannot be migrated because it has not yet reached the age for migration.

System action

The file resides in state resident.

The minimal age of a file to be eligible for migration is two minutes. Retry the migration operation after two minutes or use processing option HSMENABLEIMMediatemigrate YES to force the migration.

ANS9959W IBM Storage Protect acceptor received a non-critical network error *errno*, IBM Storage Protect return code : *TSM-rc*.

Explanation

The communication problem happened while listening for inbound connection but the IBM Storage Protect acceptor continues running.

System action

Processing continues.

User response

No further action is required, it can be safely ignored.

ANS9984W PFR plugin library was not found.

Explanation

PFR plugin library should have been installed when the client was installed, but it cannot be found.

System action

The selected operation is not performed.

User response

None.

ANS9987W Partial recall mode is not set for full-file-name

Explanation

Partial recall mode is not set for the specified file.

System action

The recall is not performed for the specified file. Processing stopped.

User response

Set the partial recall mode on the file ("dsmattr -recallmode=partialrecall" command) and re-try the operation.

ANS9989W

Management class *mcName* specified on the INCLUDE statement in *file-name* at line *line-number* does not exist.

Explanation

Management class named on the INCLUDE statement in the *file-name* file does not exist in your assigned policy set on the server.

System action

The object is bound to the default management class.

User response

- Update the INCLUDE statement so that it specifies a valid management class.
- Define the management class named on the INCLUDE statement (if it is intended to have a management class with that name).
- Verify that the node is in the correct policy domain (perhaps the node was accidentally put in the wrong policy domain, and the correct domain has the management class).
- Remove the INCLUDE statement if it is no longer necessary to bind the files to the management class.

ANS9990W Management class *mcName* specified on INCLUDE statement in client option set does not exist.

Explanation

Management class named on the INCLUDE statement in client option file does not exist in your assigned policy set on the server.

System action

The object is bound to the default management class.

User response

- Update the INCLUDE statement so that it specifies a valid management class.
- Define the management class named on the INCLUDE statement (if it is intended to have a management class with that name).
- Verify that the node is in the correct policy domain (perhaps the node was accidentally put in the wrong policy domain, and the correct domain has the management class).
- Remove the INCLUDE statement if it is no longer necessary to bind the files to the management class.

ANS9992E The following options must be set before running this operation: VMCHOST or VMCUSER.

Explanation

VMCHOST or VMCUSER is missing from the options file.

System action

Operation cannot continue without options being set.

User response

Manually edit the options file or use the preferences editor to set these options.

ANS9993E Not able to override options.

Explanation

The process can not override the options.

System action

The command is not processed.

User response

None.

ANS9994W Can not get response message, timeout reached.

Explanation

The timeout was reached before getting response message. The option override could be successful.

System action

The command processed.

User response

None.

ANS9995W The value of the VMMAXBACKUPSESSIONS option is '*ivmMaxBackupSessions*'. This value must be greater than or equal to the value of the VMMAXPARALLEL option, which is '*ivmMaxParallel*'. The value will be set to the value of the VMMAXPARALLEL option.

Explanation

The number of server sessions that are specified by the VMMAXBACKUPSESSIONS option must be equal to or greater than the number of virtual machines that are specified by the VMMAXPARALLEL option.

System action

The operation continues.

User response

Set the value of the VMMAXBACKUPSESSIONS option to a value that is greater than or equal to the value of the VMMAXPARALLEL option.

ANS9996W The node has exceeded the maximum tape mounts that are allowed. No new sessions will be added for '*vm-name*'.

Explanation

The node has exceeded the maximum tape mounts that are allowed. No new sessions will be added for the backup VM.

System action

The backup operation continues.

User response

Use the MAXNUMMP parameter for the UPDATE NODE command on the server to increase the number of allowed tape mounts for this node.

ANS9997W The dsmwatchd daemon failed to register failover mode: '*failovermode*' on nodeID: '*node-ID*'.

Explanation

The dsmwatchd daemon was unable to register an appropriate HSM failover callback on the mentioned node.

System action

The dsmwatchd daemon operation continues without HSM failover support.

User response

To register the HSM failover callback, restart the dsmwatchd daemon on the affected node: - on AIX: run "kill -15 dsmwatchd_pid" command; - on Linux: run "systemctl restart hsm" command.

ANS9998W

The DMAPI dm_punch_hole() function failed to discard local file data blocks during migration of '*file-name*' file.

Explanation

The migration operation succeeded, but it was unable to discard the file local file data blocks due to a DMAPI dm_punch_hole() function issue. As a result, the file system occupation didn't change upon such a migration.

System action

The migration operation continues.

User response

To re-stub the file, perform a subsequent normal recall operation, followed by one more migrate operation. If the cause of this message can not be determined or resolved, contact your support representative.

ANS9999E ():

Explanation

This message carries diagnostic text relating to a client process or algorithm. This information is intended for reporting processing exceptions and other nonstandard situations that occur on the IBM Storage Protect client. The (component), (code), and (text) will vary depending upon the cause of the message and the client process or algorithm that issues the message.

System action

Client processing may or may not continue depending upon the cause of this message.

User response

Examine error messages that may have been displayed before and/or after this message and correct any problems, if possible. If the cause of this message can not be determined or resolved, contact your support representative. If you contact your support representative, the entire text of this message should be reported.

IBM Storage Protect: Client Messages and Application Programming Interface Return Codes

Chapter 3. API return codes

IBM Storage Protect 8.1.19 API return codes are listed. The format of the return codes is described.

In addition, some messages that are issued for SSL processing include GSKit return codes. For more information, see IBM Global Security Kit return codes.

API return code format

This section explains the API (Application Programming Interface) return code format. For each return code, the following information is provided:

- The return code number. This number corresponds to the number in the dsmrc.h header file.
- The severity code. This letter is an indication of the severity that generated the return code. The severity codes and their meanings are:

Table 1. Severity code

S	Severe error	Processing cannot continue.
E	Error	Processing cannot continue.
W	Warning	Processing can continue, but problems might develop later. You should be cautious.
I	Information	Processing continues. User response is not necessary.

- The symbolic name. This name corresponds to the definition in the header file, **dsmrc.h**. Always use the symbolic name for a return code in your application rather than the return code number.
- The explanation. This field explains the circumstances under which this return code might be generated.
- The system action. This field describes what action IBM Storage Protect is going to take in response to the return code.
- The user response. This field explains how you should respond to the system action.

Many of the return codes describe errors that cause processing to stop. You can send a message to the end user that describes the problem and suggest a course of action. To identify different messages, use these return code values or develop your own numbering system.

API return codes

IBM Storage Protect 8.1.19 API return codes are listed in ascending numeric order. The complete return code is documented.

-452 E

DSM_RC_SHM_NOTAUTH Insufficient authority to connect to the shared memory region

Explanation

The user issuing the command does not have authority to connect to the shared memory segment. When the shared memory segment is created by the server, it will be owned by the effective uid of the server process (dsmserv). Only processes running under this uid or root will be allowed to connect to the segment (and thus to the server).

System action

The session is rejected and processing stops.

User response

Run the command under the uid of the processing running dsmserv, if possible. Otherwise contact your system administrator for further help.

-451 E DSM_RC_SHM_FAILURE An error occurred using the Shared Memory protocol

An error has occurred while reading or writing data through the Shared Memory communications protocol.

System action

IBM Storage Protect cannot complete the requested operation.

User response

Check the trace log for additional information and retry the operation. If the problem continues, see your system administrator for further help.

-450 E DSM_RC_SHM_TCPIP_FAILURE Session rejected: TCP/IP connection failure for Shared Memory

Explanation

An attempt to connect to the local server using the Shared Memory protocol has failed during initial TCP/IP communications. This error can occur if the server is not listening on the correct port, or if the server is down.

System action

Session rejected. Processing stopped.

User response

Retry the operation, or wait until the server comes back up and retry the operation. If the problem continues, see your system administrator for further help.

-365 E

DSM_RC_SSL_BAD_CERTIFICATE Bad server certificate.

Explanation

The process was unable to open SSL connection to server because of a bad certificate. This error usually occurs when the server certificate cannot be verified by the client.

System action

Processing stopped

User response

Make sure you have configured the key database for SSL communication as described in the documentation. Make sure to import the correct certificate from the IBM Storage Protect server you are trying to connect to.

DSM_RC_SSL_KEYFILE_BAD_ PASSWORD The key database password is incorrect or unavailable.

Explanation

-364 E

The client was unable to open the certificate key database using the stored password, or the stored password could not be read.

System action

Processing stops.

User response

Make sure that you configure the key database for SSL communication as described in the Client Installation and User's Guide. Also make sure that the stash file, dsmcert.sth, is readable by the current user.

```
-363 E DSM_RC_SSL_KEYFILE_OPEN_
FAILED Cannot open the key
database.
```

Explanation

The process was unable to open the keyfile that is expected to contain the server certificate for SSL communications.

System action

Processing stopped

User response

Make sure you have configured the key database for SSL communication as described in the documentation. If the problem persists, contact IBM Storage Protect customer support.

```
-362 E DSM_RC_SSL_INIT_FAILED Failed to initialize SSL protocol.
```

Explanation

The process was unable to initialize the SSL protocol. This could be because the node is in a strict 'sessionsecurity' state and the client certificate key database could not be found.

System action

Processing stopped

Check for GSKit related messages in the error log. Make sure you have configured the key database for SSL communication as described in the documentation. You must manually import the client certificate by using the dsmcert utility. If the problem persists, contact IBM Storage Protect customer support.

-361 E DSM_RC_SSL_NOT_SUPPORTED SSL protocol is not supported.

Explanation

SSL protocol is not supported on this platform.

System action

Processing stopped

User response

Refer to IBM Storage Protect documentation for the list of supported platforms.

-190 E DSM_RC_NP_ERROR Session rejected: Named Pipes connection failure.

Explanation

An attempt to connect to the server using Named Pipes communications failed. This might have occurred if an incorrect NAMEDPIPENAME was specified in the options files or if your system administrator canceled a backup operation.

System action

Processing stopped.

User response

Retry the operation, or wait until the server comes back up and retry the operation. Ensure that the value specified on the NAMEDPIPENAME option is the same as the one used by the server. If the problem continues, contact your system administrator for further help.

-057 E DSM_RC_TCPIP_LOADFAILURE The TCP/IP load function failed.

Explanation

An error occurred while locating a function. The TCP/IP load function failed.

System action

Processing stopped.

User response

Verify your TCP/IP installation.

```
-056 E DSM_RC_TCPIP_DLL_
LOADFAILURE An error occurred
while loading a library.
```

Explanation

An error occurred while loading a library. The TCP/IP DLL load failed.

System action

Processing stopped.

User response

Verify your TCP/IP installation.

-055 E DSM_RC_WINSOCK_MISSING The TCP/IP WINSOCK.DLL file cannot be found.

Explanation

The TCP/IP WINSOCK.DLL file cannot be found.

System action

Processing stopped.

User response

Verify your TCP/IP installation.

-054 E DSM_RC_NETWORK_UNREACHAB LE The specified TCP/IP host name is unreachable

Explanation

The TCP/IP host name specified in the TCPSERVERADDRESS statement cannot be reached.

System action

Processing stopped.

User response

Check your options file for the correct TCPSERVERADDRESS statement. See your administrator for the correct name of the server.

-053 E DSM_RC_BAD_HOST_NAME An invalid TCP/IP address was specified.

Explanation

The TCP/IP address specified by the IBM Storage Protect client's TCPSERVERADDRESS setting could not be found on the network. Common reasons for this error include:

- The TCPSERVERADDRESS client option specifies the wrong TCP/IP address for the IBM Storage Protect server".
- The machine that hosts the IBM Storage Protect server is not on the network.
- A network problem is preventing the IBM Storage Protect client from reaching the machine that hosts the IBM Storage Protect server.

System action

processing stops.

User response

Verify that the TCPSERVERADDRESS and TCPPORT settings have the correct values for your IBM Storage Protect server. Use your operating system's "ping" (or similar) utility to ensure that your machine can locate the machine that hosts the IBM Storage Protect server across the network. Try the operating again. If the problem persists, ask your IBM Storage Protect administrator for further assistance.

-052 E

DSM_RC_CONN_REFUSED An attempt to establish a TCP/IP connection was rejected by the host

Explanation

An attempt to establish a TCP/IP connection was rejected by the server.

System action

Processing stopped.

User response

The server was not fully initialized, is not currently running, was not enabled for TCP/IP communications, or an incorrect TCP/IP port number was specified. If the problem continues, see your system administrator.

-051 E DSM_RC_CONN_TIMEDOUT The attempt to establish a TCP/IP

Explanation

The Object of the connection attempt failed to respond within the the allotted wait time. In the case of the B/A client, this message is preceded in dsmerror.log by message ANS5216E that gives details of the connection that failed. The condition may be temporary.

System action

processing stops.

User response

- Restart the IBM Storage Protect client and retry the operation.
- Check the client options file and verify that TCPSERVERADDRESS and TCPPORT specify the correct TCP/IP address and port number for your IBM Storage Protect server.
- Verify that network connectivity exists between the IBM Storage Protect client machine and the IBM Storage Protect server machine.
- If the problem persists, see your IBM Storage Protect administrator for further assistance.

-050 E	DSM_RC_TCPIP_FAILURE Session
	rejected: TCP/IP connection
	failure.

Explanation

An attempt to connect to the server using TCP/IP communications failed. This can be a result of incorrect TCP/IP option settings in your client options file. This error can also occur if the LAN connection went down or if your system administrator canceled a backup operation.

System action

Session rejected. Processing stopped.

User response

Retry the operation, or wait until the server comes back up and retry the operation. If the problem continues, see your system administrator for further help.

0000 I DSM_RC_OK Successfully done.

The operation successfully completed.

System action

None.

User response

None.

0001 E DSM_RC_ABORT_SYSTEM_ERROR This operation cannot continue due to an error on the IBM Storage Protect server. See your IBM Storage Protect server administrator for assistance.

Explanation

The IBM Storage Protect server encountered an error condition that prevents the IBM Storage Protect client operation from continuing. Your IBM Storage Protect server administrator can review the IBM Storage Protect server activity log for more details about the error.

System action

Processing stopped.

User response

Contact your IBM Storage Protect server administrator for assistance. The administrator can review the IBM Storage Protect server activity log for further information about the conditions that lead to this error.

0002 E DSM_RC_ABORT_NO_MATCH No objects on server match query

Explanation

No objects on the server match the query operation being performed. If this object is part of a backupset generated on a node, and the node name is changed on the server, any backup set objects that were generated prior to the name change will not match the new node name.

System action

Processing stopped.

User response

Ensure the names are properly entered. If the object is part of a backupset generated prior to a node name

change, ensure that the node name is the same as the node for which the backup set was generated.

0003 E DSM_RC_ABORT_BY_CLIENT Client ended transaction

Explanation

The client system ended the operation with the server and ended the current transaction.

System action

Processing stopped.

User response

Restart the session.

0004 W	DSM_RC_ABORT_ACTIVE_NOT_
	FOUND An active backup version
	could not be found.

Explanation

An attempt was made to expire an object, but the IBM Storage Protect server was unable to find an active backup version of the object. This message is preceded by message ANS1228E which specifies the object name.

For instance, this message could be issued if two separate client processes are backing up the same file system at the same time. If one of the processes expires a file, then the IBM Storage Protect server will make that file inactive. If the second process subsequently attempts to expire that same file, the IBM Storage Protect server will not find an active version of the file, so the second process will issue this message for that file.

System action

The object is not expired. Processing continues with the next object.

User response

- Review the console output, schedule log, or error log and locate the ANS1228E message that immediately precedes this message. ANS1228E will identify the object that could not be expired.
- Examine the conditions under which the problem occurred and assess whether those conditions explain the occurrence of this message. For example, this message could appear if multiple instances of the client were attempting to back up the file system concurrently.

- If the reason this message occurred can not be determined and the message occurs when the operation is tried again, then contact IBM support for further assistance. Also try searching for this message number on http://www.ibm.com for possible solutions.
- 0005 E DSM_RC_ABORT_NO_DATA The IBM Storage Protect server has no data for the object.

IBM Storage Protect tried to do a restore or retrieve on an object that has no data associated with it. If a corrective action is possible, it is with the IBM Storage Protect server.

System action

IBM Storage Protect ends the current operation.

User response

Ask the IBM Storage Protect administrator to check the IBM Storage Protect activity log for any messages related to this error that might help identify the problem.

0006 E DSM_RC_ABORT_BAD_VERIFIER You entered an incorrect password.

Explanation

You entered an incorrect current password or you entered a new password that does not fulfill the password length requirements set on the server.

System action

Processing stops.

User response

Retry the session with the correct password. If this fails or you have forgotten your password, ask the IBM Storage Protect administrator to assign a new password.

0007 E DSM_RC_ABORT_NODE_IN_USE Node in use

Explanation

The node you are running on is in use by another operation on the server. This might be from another client or from some activity on the server.

System action

Processing stopped.

User response

Retry the operation, or see your system administrator to see what other operations are running for your node.

0008 E DSM_RC_ABORT_EXPDATE_TOO_ LOW Expiration date must be greater than today's date

Explanation

Archive expiration date is too low, the date must be greater than today's date.

System action

IBM Storage Protect canceled the current operation.

User response

Retry archiving the file with an expiration date that is higher than today's date.

0009 W	DSM_RC_ABORT_DATA_OFFLINE
	The requested data is offline.

Explanation

For the restore or retrieve operation, one or more of the requested files must be recalled from offline storage media (generally tape). The wait time depends on your site's offline storage management policies.

System action

IBM Storage Protect waits for offline storage media to become available and then continues.

User response

None.

```
0010 E DSM_RC_ABORT_EXCLUDED_BY_
SIZE Object too large for server
limits
```

Explanation

The object is too large. The configuration of the server does not have any data storage space that accepts the object.

System action

File skipped.

See your system administrator to determine the maximum file (object) size for which your site's server is configured.

0011 E DSM_RC_ABORT_NO_REPOSIT_ SPACE Server out of data storage space

Explanation

The server does not have any space available to store the object.

System action

Processing Ends.

User response

You can take any of the following actions:

- Request the system administrator to add space to the storage pool.
- For IBM Storage Protect client, set COMPRESSALWAYS=NO and COMPRESSIon=YES in the options file (DSM.OPT), then the file will be resent uncompressed if it grows during compression.
- For API Applications, consult the application's documentation for recommendations regarding compression.
- Turn off disk caching in the disk storage pool, and issue MOVE DATA commands to each disk pool volume to clear out the cached bitfiles.

0012 E DSM_RC_ABORT_MOUNT_NOT_ POSSIBLE Server media mount not possible

Explanation

Server media mount not possible. The server timed out waiting for a mount of an offline volume.

System action

File skipped.

User response

Retry later when server volumes can be mounted. Ensure that the MAXNUMMP (maximum number of mount points) defined on the server for this node is greater than 0.

0013 E DSM_RC_ABORT_SIZESTIMATE_ EXCEED Size estimate exceeded

Explanation

The total amount of data for a backup or archive operation exceeds the estimated size originally sent to the server for allocating data storage space. This happens when many files are growing by large amounts while the backup or archive operation is in session.

System action

Processing stopped.

User response

Retry the operation. If the problem continues, check what other processes are running on the client machine that are generating large amounts of data. Disable those operations while the backup or archive operation is taking place.

0014 E	DSM_RC_ABORT_DATA_
	UNAVAILABLE File data currently
	unavailable on server

Explanation

The file data is currently unavailable on the server. A retrieve or restore operation was attempted. Possible causes are:

- · Data was corrupted at the server
- Server found a read error
- File is temporarily involved in a reclaim operation at the server
- Server requested a tape volume that was marked unavailable.

System action

Processing stopped.

User response

0015 E

Retry the operation. If the problem continues, see your system administrator to determine the problem from the server console or the activity log. Check whether any requests were made for a tape volume that was unavailable. A tape volume may be marked unavailable if prior read errors were encountered or the volume is checked out of the tape library.

> DSM_RC_ABORT_RETRY Unexpected retry request. The IBM Storage Protect server found an error while writing the data.

None.

System action

If the current operation supports another attempt, the client tries the operation again. Otherwise, processing stops.

User response

None.

0016 E DSM_RC_ABORT_NO_LOG_SPACE The server does not have enough recovery log space to continue the current operation

Explanation

The server ran out of recovery log space.

System action

Processing ends.

User response

This error is a temporary problem. Retry later or see your system administrator.

0017 E

DSM_RC_ABORT_NO_DB_SPACE The server does not have enough database space to continue the current operation

Explanation

The server ran out of database space.

System action

Processing ends.

User response

See your system administrator.

0018 E DSM_RC_ABORT_NO_MEMORY The server does not have enough memory to continue the current operation.

Explanation

The server ran out of memory.

System action

Processing ends.

User response

This is a temporary problem. Retry later or see your system administrator.

0020 E	DSM_RC_ABORT_FS_NOT_
	DEFINED The specified file space
	does not exist on the server. The
	file space might have been deleted
	by another client or an
	administrator.

Explanation

The specified file space does not exist on the server. Your system administrator deleted the file space or another client using your client's node name deleted it.

System action

Current operation has been cancelled.

User response

Check the file space name to see if it is correct, and retry the operation.

DSM_RC_ABORT_NODE_ALREADY
_ DEFED Open Registration failed
because the specified node name
is defined in the server

Explanation

Open registration failed because a node is defined in the server with the same name.

System action

Current operation has been cancelled.

User response

Retry with another node name.

0022 S DSM_RC_ABORT_NO_DEFAULT_ DOMAIN Open Registration failed because no default domain exists

Explanation

Open registration failed because a default policy domain does not exist for you to place your node.

System action

Current operation has been cancelled.

User response

See your system administrator.

0023 S

DSM_RC_ABORT_INVALID_ NODENAME Open Registration failed because an invalid node name was specified

Explanation

Open registration failed because the specified node name contains invalid characters.

System action

Current operation has been cancelled.

User response

Retry with another node name that does not have any invalid characters.

0024 E DSM_RC_ABORT_NO_INVALID_ POL_BIND An object in the transaction has been bound to an invalid management class.

Explanation

One of the objects in the transaction is bound to a management class that is not part of this node's policy, or the management class type is not supported for this client level.

System action

The current operation ends.

User response

Make sure all objects are bound to a valid management class, or upgrade the client to the proper level.

0024 S DSM_RC_ABORT_INVALID_POL_ BIND A policy management problem has occurred on the IBM Storage Protect server.

Explanation

The client error log and IBM Storage Protect server activity log may contain additional information about this error.

System action

Processing is stops.

User response

Try the operation again. If the problem persists, examine the client error log and IBM Storage Protect server activity log for additional information about this error. If the problem cannot be resolved, then obtain a SERVICE trace that captures the problem and contact IBM technical support for additional assistance. Your IBM Storage Protect administrator can help you configure the trace.

```
0025 E DSM_RC_ABORT_DEST_NOT_
DEFINED Server problem:
Destination not defined.
```

Explanation

Server problem: Destination not defined.

System action

Processing stopped.

User response

Have your service representative check the error log.

```
0026 S DSM_RC_ABORT_WAIT_FOR_
SPACE The IBM Storage Protect
server does not currently have
space in the storage pool for this
file. This may be a temporary
condition.
```

Explanation

This message is typically issued when the storage pool in which the data is being placed does not have sufficient space to store the data, but the space will be available soon. For example, a storage pool migration might free up sufficient space to store the data.

System action

Current operation has been cancelled.

User response

Try the operation at a later time. If this fails, contact the IBM Storage Protect administrator and request more storage pool space.

0027 E DSM_RC_ABORT_NOT_ AUTHORIZED The file space cannot be deleted because this

node does not have permission to delete archived or backed up data.

Explanation

You cannot delete the file space data unless your IBM Storage Protect administrator has authorized your node to do so. Authorization permits you to delete backup data, archive data, or both.

System action

Delete processing fails.

User response

Use the DSMC QUERY SESSION command to verify your authorization. Ask your IBM Storage Protect administrator to provide the necessary authorization or to delete the file space for you.

0028 E DSM_RS_ABORT_RULE_ALREADY_ DEFED '*Access rule*' Access Rule already defined for node '*node*'. Old rule must be deleted before new one can be defined.

Explanation

You are trying to define authorization for the specified node, which already has authorization defined.

System action

IBM Storage Protect did not redefine authorization for the specified node.

User response

Update the authorization, or delete the old rule and define a new one, or use the current authorization.

0029 S DSM_RC_ABORT_NO_STOR_ SPACE_STOP Server out of data storage space

Explanation

The server does not have space available to store the object.

System action

Processing Ends.

User response

Report to your system administrator that a storage pool on the server is full.

0030 E	DSM_RC_ABORT_LICENSE_
	VIOLATION The operation is not permitted due to server licenses
	permitted due to server ticenses
	values.

Explanation

The node or user is trying to perform an operation that either exceeds license values, or is not licensed.

System action

The session is rejected or the transaction is cancelled, ending the current operation.

User response

See your system administrator.

0032 E	DSM_RC_ABORT_DUPLICATE_
	OBJECT A duplicate object was
	found, operation cannot complete.

Explanation

A duplicate object was found, operation cannot complete.

System action

The requested operation failed.

User response

Try the operation with a different file specification.

0033 E DSM_RC_ABORT_INVALID_ OFFSET partialObjOffset value for partial object retrieve is invalid.

Explanation

The partialObjOffset value for partial object retrieve is invalid.

System action

The system returns to the calling procedure.

User response

Specify a valid value.

0034 E	DSM_RC_ABORT_INVALID_
	LENGTH partialObjLength value for
	partial object retrieve is invalid.

partialObjLength value for partial object retrieve is invalid.

System action

The system returns to the calling procedure.

User response

Specify a valid value.

DSM_RC_END_NODE_NOT_ AUTHORIZED The node or user does not have proper authority to perform this operation

Explanation

0036 E

The node or user does not have proper authority to perform this operation.

System action

The transaction is ended.

User response

Check the authority for the specified object.

0041 E DSM_RC_ABORT_EXCEED_MAX_M P This node has exceeded its maximum number of mount points.

Explanation

Either no tape or sequential disk mount points are permitted for this operation, or the maximum number of mount points allowed are already in use. The operation can not be completed. The IBM Storage Protect administrator defines the maximum number of mount points with the **MAXNUMMP** property of your node definition.

System action

The object is skipped

User response

If you are performing any other operations that might be using mount points, wait until those operations are complete, then try the failed operation again. Otherwise contact your IBM Storage Protect administrator for further assistance

0045 E	DSM_RC_ABORT_MERGE_ERROR
	The specified objects failed the
	merge test.

Explanation

The specified objects failed the merge test, operation cannot complete.

System action

The requested operation failed.

User response

See documentation for the merge test parameters.

0047 E	DSM_RC_ABORT_INVALID_
	OPERATION An invalid operation
	was attempted on a node

Explanation

The operation is not valid.

System action

Current operation has ended.

User response

Contact your system administrator for more information.

0048 E DSM_RC_ABORT_STGPOOL_ UNDEFINED The specified target storage pool is not defined.

Explanation

The storage pool is not defined.

System action

Current operation has ended.

User response

Contact your system administrator for more information.

0049 E	DSM_RC_ABORT_INVALID_DATA_
	FORMAT A target storage pool
	does not have the correct data
	format for the given node type.

Explanation

none

System action

Current operation has ended.

User response

Contact your system administrator for more information.

0050 E DSM_RC_ABORT_DATAMOVER_ UNDEFINED No associated data mover is defined for the given node.

Explanation

none

System action

Current operation has ended.

User response

Contact your system administrator for more information.

0051 E DSM_RC_REJECT_NO_RESOURCE S Session rejected: All server sessions are currently in use

Explanation

IBM Storage Protect has all available sessions in use and cannot accept a new one at this time.

System action

Current operation has been cancelled.

User response

Retry the operation. If the problem continues, see your system administrator to increase the number of concurrently active sessions to the server.

0052 E DSM_RC_REJECT_VERIFIER_ EXPIRED The session is rejected. Your password has expired.

Explanation

The password for IBM Storage Protect user ID has expired. It can be either IBM Storage Protect node name password or administrative user ID password or both.

System action

Current operation has been cancelled. You are not allowed to connect to the server until the password is updated.

User response

Update your password. It may require updating the node name password or the corespondent administrative ID password or both. You may use the **SET PASSWORD** command, or have the IBM Storage Protect administrator update your node or your administrative ID.

0053 E DSM_RC_REJECT_ID_UNKNOWN Session rejected: User ID is incorrect, does not have admin authority, or is not known by the server

Explanation

The user ID, which is either IBM Storage Protect node name or administrative user ID, is not known by the server. Possible reasons for this include:

Your node name is not registered with the IBM Storage Protect server

The node name is correct but does not have a corresponding administrative ID with the same name and client owner authority you are attempting to access a file that was migrated to a different node.

System action

Current operation has been cancelled.

User response

Do the following checks:

Check that your IBM Storage Protect user ID is entered correctly.

Check the administrative ID associated with your IBM Storage Protect node and verify that the IBM Storage Protect node name has a matching administrative ID with client owner authority for the node. If it does not, your IBM Storage Protect administrator needs to create it.

Check that the server is using closed registration and that your node name is registered with the server.

If attempting to access a migrated file, your node name must be the same node that migrated the file. 0054 E

DSM_RC_REJECT_DUPLICATE_ID Session rejected: Duplicate ID entered

Explanation

Another process using this node name is active with the server.

System action

IBM Storage Protect cannot connect to the server. Current operation has been cancelled.

User response

If you are running a UNIX-based system, ensure that another process is not active with IBM Storage Protect under the same name. Also, ensure that your node name is unique to the server so that it cannot be used by another person. See your system administrator to identify the owner of that node name.

0055 E	DSM_RC_REJECT_SERVER_
	DISABLED Session rejected:
	Server disabled.

Explanation

The server is in a disabled state and cannot be accessed for normal activity.

System action

Current operation has been cancelled.

User response

On the IBM Storage Protect server, run the **ENABLE SESSIONS** administrative command. Try the operation again after the server returns to an enabled state. If the problem continues, see your system administrator.

0056 E	DSM_RC_REJECT_CLOSED_
	REGISTER The server is not
	configured to allow open
	registration

Explanation

No authorization. Registration is required by your system administrator. The server is not configured to allow open registration.

System action

Session not started.

User response

You must obtain a IBM Storage Protect node and password from your system administrator.

0057 S DSM_RC_REJECT_CLIENT_ DOWNLEVEL Session rejected: Downlevel client code version

Explanation

The server version and your client version do not match. The client code is downlevel.

System action

Current operation has been cancelled.

User response

See your system administrator to see what version of IBM Storage Protect to run for your location.

0058 S	DSM_RC_REJECT_SERVER_
	DOWNLEVEL Session rejected:
	Downlevel server code version

Explanation

The server version and your client version do not match. The server code is downlevel.

System action

Current operation has been cancelled.

User response

See your system administrator to see what version of IBM Storage Protect to run for your location.

0059 E DSM_RC_REJECT_ID_IN_USE Session Rejected: The specified node name is currently in use

Explanation

The node name you specified is in use on the server.

System action

Session was not started.

User response

The server is probably performing a task that prevents your node from establishing a session. Retry later or check with your system administrator.

0061 E

DSM_RC_REJECT_ID_LOCKED Session Rejected: The specified node name is currently locked.

Explanation

The node name you specified is currently locked on the server.

System action

Session was not started.

User response

Check with your system administrator to find out why your node name is locked.

0062 S DSM_RC_SIGNONREJECT_ LICENSE_MAX SLM LICENSE EXCEEDED: The client licenses for IBM Storage Protect are exceeded.

See your system administrator.

Explanation

Adding a new enrollment will exceed the product license count for IBM Storage Protect.

System action

Execution of the client enrollment or connection request ends.

User response

See your system administrator.

0063 E DSM_RC_REJECT_NO_MEMORY Session Rejected: The server does not have enough memory to allow a connection to be established.

Explanation

The server does not have enough memory to allow your client to establish a connection with the server.

System action

Session was not started.

User response

Retry later or see your system administrator.

0064 E

DSM_RC_REJECT_NO_DB_SPACE Session Rejected: The server does not have enough database space to allow a connection to be established.

Explanation

The server ran out of database space.

System action

Session was not started.

User response

See your system administrator.

0065 E	DSM_RC_REJECT_NO_LOG_SPACE
	Session Rejected: The server does
	not have enough recovery log
	space to allow a connection to be
	established.

Explanation

The server ran out of recovery log space.

System action

Session was not started.

User response

This error is a temporary problem. Retry later or see your system administrator.

0066 E	DSM_RC_REJECT_INTERNAL_
	ERROR The session is rejected.
	The IBM Storage Protect server
	has an internal error.

Explanation

The client cannot establish a connection to the IBM Storage Protect server because of an internal server error.

System action

The session was not started.

User response

Notify your IBM Storage Protect administrator of this error.

0067 S DSM_RC_SIGNONREJECT_ INVALID_CLI Session Rejected: The server is not licensed for this platform type. See your system administrator.

Explanation

The server is not licensed for the requesting client type.

System action

Execution of the client enrollment or connection request ends.

User response

See your system administrator.

0068 E DSM_RC_CLIENT_NOT_ ARCHRETPROT The session is rejected. The server does not allow a signon of a client that is not archive-retention protection enabled.

Explanation

The client cannot establish a connection to the server because the server is enabled for archive-retention protection enabled and the client is not.

System action

The session is not started.

User response

See your system administrator.

0069 E DSM_RC_SESSION_CANCELED Session Rejected: The session was canceled by the server administrator.

Explanation

The server administrator canceled the current client session.

System action

Execution of the client connection request ends.

User response

See your system administrator.

0073 E	DSM_RC_REJECT_INVALID_
	NODE TYPE An inconsistency was

detected between the client node and the node that is registered to the IBM Storage Protect server.

Explanation

The user has probably coded the node option incorrectly. For instance, the node that is registered to the IBM Storage Protect server might be a type of NAS, but the node is actually a non-NAS client.

System action

Operation ends.

User response

Ensure that the node name is correct in the client options file. Make sure to use a node of type NAS only with the nasnodename option.

DSM_RC_REJECT_INVALID_
SESSIONINIT Server does not
allow client-initiated connections
for this node.

Explanation

The node is not allowed to initiate connections due to the configuration parameters for this node on the server. Server is able to initiate connections to the client scheduler running in prompted mode.

System action

The IBM Storage Protect operation ends.

User response

Contact your systems administrator to enable clientinitiated sessions for your node or update the SESSIONINITIATION option and run the client scheduler.

```
0075 E
```

DSM_RC_REJECT_WRONG_PORT Wrong server port.

Explanation

You were trying to open a backup/archive client session on the server port set up for administrative sessions only.

System action

The IBM Storage Protect operation ends.

Contact your systems administrator and/or use the correct values for TCP port and TCP Admin Port.

0079 E DSM_RC_CLIENT_NOT_ SPMRETPROT The session is rejected. The server does not allow a signon of a client that is not enabled for spacemanagement retention-protection.

Explanation

The client cannot establish a connection to the server because the server is enabled for space-management retention-protection and the client is not.

System action

The session is not started.

User response

See your system administrator.

0101 W DSM_RC_USER_ABORT The operation was stopped by the user.

Explanation

The operation was stopped at the request of the user. This usually occurs when the 'Q' key is pressed two times.

System action

Processing stopped.

User response

None.

0102 E DSM_RC_NO_MEMORY *file name(line number)*The operating system refused a IBM Storage Protect request for memory allocation.

Explanation

IBM Storage Protect requires access to memory in order to store information as processing proceeds. In this case, more memory was requested than the operating system would allocate. Possible reasons include:

The system is low on memory. The process in which the program runs has exceeded the maximum allocated memory. Some other error condition occurred. No memory is available.

System action

IBM Storage Protect cannot complete the requested operation.

User response

Close all unneeded applications and try the operation again. If the operation still fails, try dividing the task into several smaller units. For example, if a file specification contains several high-level directories, run the IBM Storage Protect task serially for each directory. If the IBM Storage Protect task is an incremental backup, use the option "memoryefficientbackup=yes".

For UNIX systems that support resource limits, you can check if the memory resource limit is too low by entering the following command: ulimit -a

Based on the resulting data, you can ask the UNIX system root user to increase the resource limit above the current default limit. The UNIX system root user has the authority to increase resource limits.

```
0104 E DSM_RC_FILE_NOT_FOUND File
not found during Backup, Archive
or Migrate processing
```

Explanation

The file being processed for backup, archive or migrate no longer exists on the client. Another process deleted the file before it could be backed up, archived or migrated by IBM Storage Protect.

System action

File skipped.

User response

None.

0105 E DSM_RC_PATH_NOT_FOUND The specified directory path 'pathname' could not be found.

Explanation

An invalid or unreachable directory path was specified.

System action

Processing stopped.

Try the operation again using a valid directory path.

0106 E

DSM_RC_ACCESS_DENIED Access to the specified file or directory is denied

Explanation

Access to the specified file or directory is denied. You tried to read from or write to a file and you do not have access permission for either the file or the directory.

System action

Processing stopped.

User response

Ensure that you specified the correct file or directory name, correct the permissions, or specify a new location.

0106 E DSM_RC_ACCESS_DENIED The specified file is being used by another process

Explanation

The specified file is being used by another process. You tried to read from or write to a file that is currently being used by another process.

System action

Processing stopped.

User response

Ensure that you specified the correct file or directory name, correct the permissions, or specify a new location.

0107 E DSM_RC_NO_HANDLES No file handles available

Explanation

All file handles for your system are currently in use. No more are available.

System action

Processing stopped.

User response

Either free some file handles by ending other processes, or modify your system setup to allow for more files to be open at the same time.

0108 E DSM_RC_FILE_EXISTS The file exists and cannot be overwritten.

Explanation

The file being restored or retrieved exists and cannot be overwritten due to lack of authority or access permissions.

System action

The file is skipped.

User response

Verify that you have sufficient access permissions to overwrite the file, then try the operation again. If the problem persists, contact your system administrator or IBM Storage Protect administrator for further assistance.

```
0109 E DSM_RC_INVALID_PARM Invalid 
parameter was found.
```

Explanation

The system encountered an internal program error due to an invalid parameter.

System action

The system returns to the calling procedure.

User response

Ask your service representative to check the error log.

0110 E	DSM_RC_INVALID_HANDLE An
	invalid file handle was passed;
	system error.

Explanation

An internal system error occurred: A file operation failed because of an invalid file handle.

System action

processing stops.

User response

Try the operation again. If the failure persists, obtain a service trace that captures the problem and contact IBM technical support for additional assistance. Your IBM Storage Protect administrator can help you configure the trace.

0111 E DSM_RC_DISK_FULL Processing stopped; Disk full condition

Explanation

No more files can be restored or retrieved because the destination disk is full.

System action

Processing stopped.

User response

Free up disk space, or restore or retrieve the file to another disk.

0113 E DSM_RC_PROTOCOL_VIOLATION Protocol violation

Explanation

A communications protocol error occurred. The communication subsystem is not properly defined or is itself in error.

System action

Processing Ends.

User response

Verify that the communication processes are operating properly, and then retry the operation.

0114 E DSM_RC_UNKNOWN_ERROR An unknown system error has occurred from which IBM Storage Protect cannot recover.

Explanation

An unknown error occurred. This might be a lowlevel system or communication error from which IBM Storage Protect cannot recover.

System action

Processing stops.

User response

Try the operation again. If the problem persists, review the IBM Storage Protect error log for any related messages. Obtain a service trace that captures the problem and contact IBM technical support for additional assistance. Your IBM Storage Protect administrator can help you configure the trace.

0115 E DSM_RC_UNEXPECTED_ERROR An unexpected error occurred.

Explanation

This is usually caused by a low-level system error or communication error from which IBM Storage Protect cannot recover.

System action

Processing stopped.

User response

Examine the client error log for any additional messages that might be related to this problem. Try the operation again. If the problem persists, contact IBM Storage Protect technical support for further assistance.

```
0116 E DSM_RC_FILE_BEING_EXECUTED
File is in use; Write permission
denied.
```

Explanation

The current file cannot be opened to write to because it is currently being run by another operation.

System action

File skipped.

User response

Stop the operation that is running the file and retry the operation, or restore or retrieve the file to a different name or directory.

0117 E DSM_RC_DIR_NO_SPACE No more files can be restored or retrieved since the destination directory is full.

Explanation

No more files can be restored or retrieved since the destination directory is full.

System action

Processing stopped.

Free up disk space, or restore or retrieve the file to another disk.

0118 E DSM_RC_LOOPED_SYM_LINK Too many symbolic links were detected while resolving name

Explanation

While trying to resolve the file name, too many symbolic links were found.

System action

File skipped.

User response

Ensure that you do not have a looping symbolic link for the file.

0119 E DSM_RC_FILE_NAME_TOO_LONG The file name is too long and can not be processed by IBM Storage Protect

Explanation

The size limit for file names may vary by operating system. The most common limit is 256 characters. The file name being processed exceeds the limit supported by IBM Storage Protect on this system.

System action

The file is skipped.

User response

Enter HELP FILE SPEC or see the client manual for the operating system on which you are receiving this error. The "File specification syntax" section of the manual explains file name lengths supported by IBM Storage Protect.

0120 E DSM_RC_FILE_SPACE_LOCKED File system is locked by system

Explanation

File system cannot be accessed because it is locked by the system.

System action

The operation cannot be completed.

User response

See your system administrator.

0121 I DSM_RC_FINISHED The operation is finished.

Explanation

The operation is finished.

System action

The system returns to the calling procedure.

User response

Proceed with next function call.

0122 E	DSM_RC_UNKNOWN_FORMAT The
	file has an unknown format.

Explanation

The process tried to restore or retrieve a file, but it had an unknown format.

System action

The file is skipped.

User response

The file was either backed up by another application, or the data is invalid. If the file belongs to this system, try the operation again. If the problem persists, contact IBM technical support for further assistance.

```
0123 E DSM_RC_NO_AUTHORIZATION
Not authorized to restore the other
node's data.
```

Explanation

The client is not authorized to restore the other node's data.

System action

The system returns to the calling procedure.

User response

Get authorization from the other node.

0124 E	DSM_RC_FILE_SPACE_NOT_
	FOUND File space 'filespace-name'
	does not exist

The specified file space (domain) is incorrect or does not exist on the machine.

System action

Processing stopped.

User response

Retry the operation specifying an existing domain (drive letter or file system name).

0125 E DSM_RC_TXN_ABORTED Transaction aborted

Explanation

The current transaction between the server and the client stopped. A server, client, or communication failure cannot be recovered.

System action

Current operation has been cancelled.

User response

Retry the operation. If the problem continues, see your system administrator to isolate the problem.

0126 E DSM_RC_SUBDIR_AS_FILE IBM Storage Protect cannot build a directory path because a file exists with the same name as the directory.

Explanation

None

System action

Processing stopped.

User response

Remove or rename the file that has the same name as the directory. Alternatively, you can restore the directory to a different location.

0127 E DSM_RC_PROCESS_NO_SPACE Disk space limit for this process reached

Explanation

The disk space allocated for the client owner is full.

System action

Processing stopped.

User response

Free up disk space and retry the restore or retrieve operation.

0128 E	DSM_RC_PATH_TOO_LONG
	Destination directory path length
	exceeds system maximum

Explanation

The path name specified plus the path name in the restored file name combine to create a name whose length exceeds the system maximum.

System action

Processing stopped.

User response

Specify a destination path that, when combined, is less than the system maximum.

0129 E	DSM_RC_NOT_COMPRESSED File
	is not compressed; System failure.

Explanation

A file that was flagged as compressed was not compressed, and the system failed.

System action

Processing stopped.

User response

See your system administrator to report this problem. This error is a system failure.

0130 E DSM_RC_TOO_MANY_BITS File compressed on a different client machine that has more memory

Explanation

You are trying to restore a file that was backed up and compressed on another client workstation that had more memory than your client workstation. You cannot restore this file. When the file is restored, it is expanded and your workstation does not have enough memory.

System action

Current operation has been cancelled.

User response

Obtain a machine with more memory and retry the operation.

0131 S DSM_RC_SYSTEM_ERROR An internal program error occurred.

Explanation

An unexpected condition was encountered and the operation can not continue. This might be a programming error.

System action

processing stops.

User response

Try the operation again. If the problem persists, contact your IBM Storage Protect administrator or IBM technical support for further assistance.

0131 E DSM_RC_COMPRESSED_DATA_ CORRUPTED The compressed file is corrupted and cannot be expanded correctly.

Explanation

The compressed file cannot be expanded correctly due to one of the following reasons:

There is a problem on the tape.

There is a communications problem.

The compressed file was corrupted on the IBM Storage Protect Server.

System action

File skipped.

User response

1) The compressed file is corrupted because there is a problem on the tape. To know if this is the problem, please issue the following command on the IBM Storage Protect Server: audit volume <volume_name> fix=no If there is any problem reported, you could move the data from that volume to a new one (see command MOVE DATA) and try again the restore. 2) There are communications problems between the IBM Storage Protect Server and the IBM Storage Protect Client and the results is that the file is corrupted during the transmission. If you use a gigabit Ethernet adapter on the Server please upgrade the card driver (AIX platform) or add provided by SUN suggested changes to some system network options which have resolved this problem (SUN platform). 3) Please verify with your network support if during the restore there are no any problems between the IBM Storage Protect Client/ Server that is originating the file corruption.

0132 E DSM_RC_NO_SERVER_RESOURCE S The IBM Storage Protect server is out of resources.

Explanation

A lack of a storage resource or a maximum value condition does not allow any new activity.

System action

Current operation has been cancelled.

User response

Try the operation again at a later time. If the problem continues, contact your IBM Storage Protect administrator to isolate what resource is unavailable. The IBM Storage Protect administrator can check the IBM Storage Protect server activity log for messages that might explain the problem.

0133 E DSM_RC_FS_NOT_KNOWN The file space for domain '*domain-name*' could not be found on the IBM Storage Protect server.

Explanation

The specified file space was expected to be found on the server, but it no longer exists. It is possible that a command was issued to delete the file space from the server while the current operation was in progress.

System action

IBM Storage Protect processing stops.

User response

Try the operation again. If the problem recurs, check the error log for any other messages that might indicate a reason for the failure. Try to correct any indicated problems, then try the operation again. If the problem persists, contact IBM technical support for further assistance.

0134 E DSM_RC_NO_LEADING_DIRSEP The objName field has no leading directory separator.

The objName field does not have a leading directory separator.

System action

The system returns to the calling procedure.

User response

Correct the value for the objName.

0135 E DSM_RC_WILDCARD_DIR Wildcards are not allowed in the objName directory path.

Explanation

Wildcards are not allowed in the objName directory path.

System action

The system returns to the calling procedure.

User response

Correct the value for the objName.

0136 E DSM_RC_COMM_PROTOCOL_ERRO R The session is rejected: There was a communications protocol error.

Explanation

An unexpected network message was received by the client. This could be caused by network problems or a programming error.

System action

The current operation has been cancelled.

User response

Verify that your communication path is functioning properly and try the operation again. If the problem persists, contact your IBM Storage Protect administrator for further assistance.

0137 E DSM_RC_AUTH_FAILURE Session rejected: Authentication failure

Explanation

Authentication failure. You entered an incorrect user id or password.

System action

Current operation has been cancelled.

User response

Enter your correct user id and password. If you cannot remember the correct user id or password, see your system administrator to have new credentials assigned for your node name.

0138 E DSM_RC_TA_NOT_VALID The dsmtca execution/owner permissions are invalid.

Explanation

The dsmtca execution/owner permissions are invalid.

System action

Processing stopped.

User response

Have your system administrator check the installation instructions for the client to ensure that the dsmtca permissions are set correctly.

|--|

Explanation

Processing stopped. This is a programming failure and the client program ends.

System action

Processing stopped.

User response

Retry the operation. If the problem continues, contact your system administrator.

0145 S DSM_RC_WOULD_BLOCK The dsmtca would block the operation.

Explanation

The dsmtca blocks the operation. This is a programming failure and the client program ends.

System action

Processing stopped.

Retry the operation. If the problem continues, contact your system administrator.

0146 S DSM_RC_TOO_SMALL The area for the include/exclude pattern is too small.

Explanation

The area for the include/exclude pattern is too small. This is a programming failure and the client program ends.

System action

Processing stopped.

User response

Retry the operation. If the problem continues, contact your system administrator.

0147 S DSM_RC_UNCLOSED There is no closing bracket in the pattern.

Explanation

There is no closing bracket in the pattern. This is a programming failure and the client program ends.

System action

Processing stopped.

User response

Retry the operation. If the problem continues, contact your system administrator.

0148 S DSM_RC_NO_STARTING_ DELIMITER Include/Exclude pattern must start with a directory delimiter

Explanation

The include or exclude pattern must start with a directory delimiter.

System action

Processing stopped.

User response

Correct the syntax for the pattern.

0149 S

DSM_RC_NEEDED_DIR_ DELIMITER A beginning or ending directory delimiter is missing from the Include/Exclude pattern.

Explanation

- 1. The include/exclude pattern has a '...' without a beginning or ending directory delimiter.
- 2. For Windows, the drive seperator is not immediately followed by a directory delimiter.

System action

Processing stopped.

User response

Correct the syntax for the pattern.

0151 S	DSM_RC_BUFFER_OVERFLOW The
	data buffer overflowed.

Explanation

The data buffer overflowed. This is a programming failure and the client program ends.

System action

Processing stopped.

User response

Retry the operation. If the problem continues, contact your system administrator.

0154 E DSM_RC_NO_COMPRESS_MEMORY Insufficient memory for file compression/expansion

Explanation

Not enough memory is available to do data compression or expansion. For a restore or retrieve, the file cannot be recalled from the server until more storage is made available. For a backup or archive, try running without compression if storage cannot be made available.

System action

Processing stopped.

Free up extra storage for the operation to continue, or run the backup or archive process without compression enabled.

0155 T DSM_RC_COMPRESS_GREW Compressed Data Grew

Explanation

The size of the file after compression is greater than the size of the file before compressed.

System action

Even though the size of the file increased, the file is compressed.

User response

None.

0156 E	DSM_RC_INV_COMM_METHOD An
	unsupported communications
	method was specified.

Explanation

None.

System action

processing stops.

User response

Specify a communications interface that is supported by the IBM Storage Protect client on your operating system. See the IBM Storage Protect client manual for your operating system for further information on configuring IBM Storage Protect client communications.

0157 S	DSM_RC_WILL_ABORT The
	transaction will be aborted.

Explanation

The server encountered an error and will abort the transaction.

System action

The transaction will be aborted. The reason code is passed on the dsmEndTxn call.

User response

Issue the dsmEndTxn with a vote of DSM_VOTE_COMMIT and examine the reason code.

0158 E DSM_RC_FS_WRITE_LOCKED Destination file or directory is write locked

Explanation

The file or directory being restored or retrieved from the server cannot be written to because the destination is write locked. Another operation might have the file open and will not allow it to be updated.

System action

File skipped.

User response

Either determine which operation has the file write locked, or restore the file to another name or location.

0159 I	DSM_RC_SKIPPED_BY_USER A file
	was skipped during a restore
	operation because the file is
	off line and the application has
	chosen not to wait for a tape
	mount.

Explanation

A file was skipped during a restore operation because the file is off line and the application has chosen not to wait for a tape mount.

System action

File skipped.

User response

Verify the application sets the mountWait value correctly on dsmBeginGetData.

0160 E

DSM_RC_TA_NOT_FOUND Unable to find the dsmtca module.

Explanation

IBM Storage Protect was unable to find the dsmtca module in the specified directory.

System action

Processing ends.

Make sure the dsmtca module is in the directory specified by DSMI_DIR.

0162 E

DSM_RC_FS_NOT_READY File system/drive not ready

Explanation

The file system/drive was not ready for access.

System action

Processing stopped.

User response

Ensure that the drive is available , and then retry the operation.

0164 E

DSM_RC_FIO_ERROR File input/ output error

Explanation

An error was found while reading from or writing to the file.

System action

File or file system is skipped.

User response

Check your system to ensure that it is operating properly.

0165 E

DSM_RC_WRITE_FAILURE File write error

Explanation

An error was found while writing to the file.

System action

File skipped.

User response

Check your system to ensure that it is operating properly.

0166 E	DSM_RC_OVER_FILE_SIZE_LIMIT
	File exceeds system/user file
	limits

Explanation

A file being restored or retrieved exceeds system set limits for this user.

System action

File skipped.

User response

Ensure that the system limits are set properly.

0167 E DSM_RC_CANNOT_MAKE Cannot make file/directory

Explanation

The directory path for files being restored or retrieved cannot be created.

System action

File skipped.

User response

Ensure that you have the proper authorization to create the directory for file being restored or retrieved. Make sure that you have write access.

0168 E	DSM_RC_NO_PASS_FILE
	Password file is not available.

Explanation

The file containing the stored password for the specified *server-name* is unavailable.

System action

Processing ends.

User response

The root user must set and store a new password.

0169 E DSM_RC_VERFILE_OLD PASSWORDACCESS is GENERATE, but password needed for server 'server-name'. Either the password is not stored locally, or it was changed at the server.

Explanation

Either the password is not stored locally, or it was changed at the server.

System action

IBM Storage Protect prompts you for the password if IBM Storage Protect is running in the foreground.

User response

If IBM Storage Protect was running as a background process, issue any IBM Storage Protect command from the foreground. Enter the password in answer to the prompt. Then try your background IBM Storage Protect command again.

0173 E DSM_RC_INPUT_ERROR The process is running in a noninteractive mode, but requires user input.

Explanation

This process requires keyboard input, but noninteractive processes are unable to read input from keyboard.

System action

processing stops.

User response

Perform the following actions to resolve this error:

- Run the product in interactive mode.
- Ensure your password is set correctly.

0174 E DSM_RC_REJECT_PLATFORM_ MISMATCH Session rejected: Node type mismatch

Explanation

Your node name is associated with a different type of operating system and cannot be used on this system.

System action

Current operation has been cancelled.

User response

If you need a new node name, see your system administrator to assign a new one to you. Generally, you have a unique node name for each machine and operating system pair that requires access to the server.

0175 E DSM_RC_TL_NOT_FILE_OWNER Not file owner

Explanation

The file cannot be backed up because the client is not the file owner.

System action

The file is skipped.

User response

None.

0177 S DSM_RC_UNMATCHED_QUOTE Quotes are not matched

Explanation

The quotes specified in the pattern are not the same and do not make a set.

System action

Processing stopped.

User response

Correct the pattern by using matching quotes in the syntax.

0184 E	DSM_RC_TL_NOBCG The
	management class for this file
	does not have a valid backup copy
	group.
	This file will not be backed up.

Explanation

The management class for this file does not have a backup copy group specified. This file will not be backed up.

System action

Processing stopped.

User response

Add a valid backup copy group to the management class, and then retry the operation.

0185 W	DSM_RC_TL_EXCLUDED File 'file-
	namefile-namefile-name' excluded
	by Include/Exclude list

Explanation

You can not back up, archive, or migrate files that are excluded.

System action

The file can not be processed.

User response

If the file is intentionally excluded, then this message can be ignored. Otherwise modify the include/exclude list, restart the client, and try the operation again. Contact your IBM Storage Protect administrator for further assistance.

0186 E DSM_RC_TL_NOACG The management class for this file does not have a valid archive copy group. This file will not be archived.

Explanation

The management class for this file does not have an archive copy group specified. This file will not be archived.

System action

Processing stopped.

User response

Add a valid archive copy group to the management class, and then retry the operation.

0187 E DSM_RC_PS_INVALID_ARCHMC Invalid management class entered

Explanation

You entered an invalid management class.

System action

Requested operation is not possible.

User response

Retry the operation using a valid management class.

0188 S DSM_RC_NO_PS_DATA Either the node does not exist on the server or there is no active policy set for the node.

Explanation

This error occurs when you try to access another node's data. Either the node is not registered with the IBM Storage Protect server, or there is no active policy set for the node.

System action

Processing stops.

User response

Verify that the node whose data you are trying to access is registered with the IBM Storage Protect server. If you have more than one IBM Storage Protect server, make sure you are connecting to the correct server, then try the operation again. If the problem persists, contact your IBM Storage Protect administrator for further assistance.

```
0189 S DSM_RC_PS_INVALID_DIRMC The
management class assigned to
directories does not exist.
```

Explanation

The management class named on the DIRMC option does not exist in your assigned policy set on the server. The error log contains an entry showing the invalid management class name.

System action

processing stops.

User response

Remove the current DIRMC option from the client options file, then run DSMC QUERY MGMTCLASS -DETAIL to view information about available management classes. Make sure the management class you select has a backup copy group. If you have more than one IBM Storage Protect server, make sure you are connecting to the correct server. If you are unable to find a suitable management class, contact your IBM Storage Protect administrator for further assistance.

0190 S DSM_RC_PS_NO_CG_IN_DIR_MC There is no backup copy group in the management class used for directories.

Explanation

The DIRMC option names a management class that contains no backup copy group.

System action

processing stops.

Remove the current DIRMC option from the client options file, then run DSMC QUERY MGMTCLASS -DETAIL to view information about available management classes. Make sure the management class you select has a backup copy group. If you have more than one IBM Storage Protect server, make sure you are connecting to the correct server. If you are unable to find a suitable management class, contact your IBM Storage Protect administrator for further assistance.

0231 E DSM_RC_ABORT_MOVER_TYPE Unknown Remote Mover type

Explanation

The specified Remote Mover type is unknown.

System action

Current operation has ended.

User response

Contact your system administrator for more information.

0232 E DSM_RC_ABORT_ITEM_IN_USE An Operation for the requested node and file space is already in progress.

Explanation

A request has been made to use a data mover to perform an operation for the indicated node and file space. Since an operation for this node and file space is already in progress, the new operation cannot be performed.

System action

Current operation has ended.

User response

Retry the operation at a later time.

0233 E DSM_RC_ABORT_LOCK_CONFLICT System resource in use

Explanation

A required resource is in use by another command or process.

System action

Current operation has ended.

User response

Retry the operation at a later time.

```
0234 E DSM_RC_ABORT_SRV_PLUGIN_
COMM_ERROR Server plugin
communication error
```

Explanation

Communication between a server plugin module and a NAS filer failed.

System action

Current operation has ended.

User response

Contact your system administrator for more information.

```
0235 E DSM_RC_ABORT_SRV_PLUGIN_
OS_ERROR Server plugin detected
unsupported NAS filer operating
system.
```

Explanation

A plugin module detected that a NAS filer is running an unsupported operating system or operating system level.

System action

Current operation has ended.

User response

Contact your system administrator for more information.

0236E DSM_RC_ABORT_CRC_FAILED The CRC received from the Server does not match the CRC calculated by the client.

Explanation

The server sent a CRC for a buffer. The client calculated a CRC for the same buffer. These did not match. The mismatch indicates a communication failure.

System action

In some cases, the client can indicate the failure to the server and retry the operation.

User response

Check the trace log for additional information and retry the operation. If the problem persists, contact your system administrator.

0237E DSM_RC_ABORT_INVALID_ GROUP_ACTION An invalid operation was attempted on a group leader or group member.

Explanation

An invalid operation was attempted on a logical group.

System action

The current operation stops.

User response

Retry a valid operation.

0238E DSM_RC_ABORT_DISK_ UNDEFINED Remote disk not defined.

Explanation

An operation was attempted on a remote disk that is not defined.

System action

The current operation stops.

User response

Define the proper remote disk.

0239E

DSM_RC_ABORT_BAD_ DESTINATION Input destination does not match expected destination.

Explanation

Input destination does not match expected destination.

System action

The current operation stops.

User response

Retry operation with proper destination.

0240E	DSM_RC_ABORT_DATAMOVER_
	NOT_AVAILABLE Data mover is not
	available.

Explanation

Data mover is not available.

System action

The current operation stops.

User response

Retry operation with a proper Data mover.

0241E	DSM_RC_ABORT_STGPOOL_COPY_
	CONT_NO Operation failed
	because the copy continue option
	was set to NO.

Explanation

Operation failed because the copy continue option was set to NO.

System action

The current operation stops.

User response

This abort code indicates that a store operation, like backup or archive failed because the copy continue option was set to NO. The sysadmin will need to resolve the problem on the server end.

```
0242E DSM_RC_ABORT_RETRY_SINGLE_
TXN Transaction failed because
of a problem during a store
operation.
```

Explanation

Transaction failed because of a problem during a store operation. This error is typical when the next storage pool has a different copy storage pool list and we switch to this pool in the middle of a transaction.

System action

Transaction is aborted.

User response

Resend objects in separate transactions.

0245 E DSM_RC_ABORT_PATH_ RESTRICTED The current client configuration does not comply with the value of the DATAWRITEPATH or DATAREADPATH server option for this node.

Explanation

The values of the DATAWRITEPATH and DATAREADPATH server options specify where the client is allowed to send data, and where data is read from. The values for the specified node name should correspond with the client configuration. For example, you will get this error message if DATAWRITEPATH contains a LAN value and the client is configured to use LAN-free protocol, or vice versa.

System action

Processing stopped.

User response

Check the client, server, and storage agent logs to determine why the client was not able to send data LAN-free. Make sure the client configuration and server options are compatible.

0247 E DSM_RC_ABORT_INSERT_NOT_ ALLOWED This server does not support backup operations.

Explanation

This server only supports archive operations, backup is not allowed.

System action

The current operation ends.

User response

Use only archive operations with this server.

0248 E DSM_RC_ABORT_DELETE_NOT_ ALLOWED Deleting this object: "fshlll" is not allowed.

Explanation

The object is either under a hold and cannot be deleted, or it is on a retention-protection enabled server and has not expired.

System action

The object is skipped and processing continues.

User response

Check the status of the object through a query to see if it is held, or when it expires.

DSM_RC_ABORT_TXN_LIMIT_
EXCEEDED The number of
objects in this transaction exceed
TXNGROUPMAX values.

Explanation

There are too many objects in this transaction.

System action

The current operation ends.

User response

Try the operation again with fewer objects in the transaction, or increase the TXNGROUPMAX value on the server.

0250 E	DSM_RC_ABORT_OBJECT_
	ALREADY_HELD <i>fshlll</i> is already
	under hold.

Explanation

One of the objects in the transaction The specified object is already under hold, and it cannot be placed under a new hold.

System action

The current operation ends. This object is skipped and processing continues.

User response

Issue a query to see the status of the objects, and try the operation again, without the object that is already held.

0292 E DSM_RC_TCA_FORK_FAILED Error starting the dsmtca or dsmenc process.

Explanation

An error has occurred starting the dsmtca or dsmenc process; specifically, the fork() function has failed.

System action

Processing ends.

User response

Probable system error. If the problem persists, restart the workstation.

0295 E

DSM_RC_TCA_INVALID_REQUEST The IBM Storage Protect dsmtca received an invalid request.

Explanation

The dsmtca or dsmenc process was invoked by the backup-archive client and received an unknown request argument in the call.

System action

Processing ends.

User response

It is possible that the dsmtca or dsmenc process was mistakenly invoked by a process other than the backup-archive client. If that is not the case, then this is an internal error. If the problem recurs, contact your IBM service representative.

0296 E DSM_RC_TCA_NOT_ROOT This action requires IBM Storage Protect administrative authority on this system.

Explanation

An activity has been attempted that must be performed by the IBM Storage Protect administrator (for example, open registration, file space delete or password update).

System action

Processing ends.

User response

If the activity is required, the administrator for this system must perform it.

0297 E DSM_RC_TCA_SEMGET_ERROR Error allocating semaphores.

Explanation

An error has occurred because the semaphores you are attempting to allocate have become insufficient.

System action

Processing ends.

User response

Ask your system administrator for assistance, and possibly increase the number of semaphores in your system.

0298 E DSM_RC_TCA_SEM_OP_ERROR Error setting semaphore value or waiting on semaphore.

Explanation

An error has occurred while attempting to set or wait on a semaphore.

System action

Processing ends.

User response

Probable system error. If the problem persists, restart the workstation.

0400 E DSM_RC_INVALID_OPT An invalid option was found during option parsing.

Explanation

An invalid option was found.

System action

The system returns to the calling procedure.

User response

Verify the options in dsm.opt, dsm.sys, and the options string. Check the error log for more details about the error. on the AS/400 platform, verify the options in *LIB/QOPTIBM Storage Protect(APIOPT).

> DSM_RC_NO_HOST_ADDR TCPSERVERADDRESS not defined for this server in the System Options File

Explanation

0405 E

The TCPSERVERADDRESS for this server is not defined in the server name stanza in the system options file.

System action

IBM Storage Protect initialization fails and the program ends.

User response

See the IBM Storage Protect administrator for your system, and make sure that the server to which you are trying to connect, has a valid TCPSERVERADDRESS defined in the system options file.

0406 S DSM_RC_NO_OPT_FILE Options file '*file-name*' could not be found, or it cannot be read.

Explanation

Common reasons for this error include:

- The default options file does not exist.
- You specified the -OPTFILE option when starting the IBM Storage Protect client, but the options file you provided does not exist.
- The DSM_CONFIG (or DSMI_CONFIG if you are using the IBM Storage Protect API) environment variable specifies an options file that does not exist.
- You specified the -OPTFILE option when starting the IBM Storage Protect client, but the options file that you provided is not in the standard file encoding of the system. For example, on Windows the expected file encoding is ANSI.
- You specified the -OPTFILE option when starting the IBM Storage Protect client, but the options file that you provided does not have appropriate read permissions for the user that is running the operation.

System action

IBM Storage Protect client processing stops.

User response

Make sure that the options file you want to use exists, it has the read rights set for the user that is running the operation, and it is in the standard file encoding of the system. For example, on Windows the expected file encoding is ANSI. Review the configuration information in the IBM Storage Protect client manual specific to your operating system. If the problem persists, ask your IBM Storage Protect administrator for further assistance.

0408 E DSM_RC_MACHINE_SAME A virtual node name must not equal either a node name or the system host name.

Explanation

A VIRTUALNODENAME option was entered with a name the same as either a NODENAME option or the system host name.

System action

Initialization fails and the program ends.

User response

If the virtual node name entered was the same as the host name, remove the virtual node name option. If it was the same as the node name option, you can remove either one, depending upon the intended usage. Node name is used to assign an alternate name to your system. Virtual node name is used to access another system's server data.

0409 E	DSM_RC_INVALID_SERVER Server
	name not found in System Options File
	File

Explanation

The system options file does not contain the SERVERNAME option.

System action

IBM Storage Protect initialization fails and the program ends.

User response

See the IBM Storage Protect administrator for your system, and make sure that the system options file contains the server name.

Explanation

An invalid option keyword was found in the dsmInit configuration file, the option string, dsm.sys, or dsm.opt.

System action

The system returns to the calling procedure.

User response

Correct the spelling of the option keywords. Verify that the dsmInit configuration file only has a subset of the

⁰⁴¹⁰ E DSM_RC_INVALID_KEYWORD An invalid option keyword was found during option parsing.

dsm.sys options. Check the error log for more details about the error.

0411 S

DSM_RC_PATTERN_TOO_COMPLEX The include or exclude pattern cannot be parsed.

Explanation

The pattern is formatted incorrectly or is too complex to be interpreted.

System action

Processing stopped.

User response

Verify that the include or exclude pattern is specified correctly. If the pattern is correct, then contact IBM technical support for further assistance.

0412 S

DSM_RC_NO_CLOSING_BRACKET Include/Exclude pattern is missing a closing bracket

Explanation

The include or exclude pattern is incorrectly constructed. The closing bracket is missing.

System action

Processing stopped.

User response

Correct the syntax for the pattern.

0426 E DSM_RC_CANNOT_OPEN_ TRACEFILE Initialization functions cannot open the trace file specified.

Explanation

The file could not be opened during initialization. The specified path might be incorrect. It is also possible that the current user does not have permission to write to the tracefile in the directory specified. It is also possible that no space is available at the tracefile location.

System action

Processing stops.

User response

Make sure the tracefile option points to a valid path and that the user has proper permissions to write to the specified file.

0427 E DSM_RC_CANNOT_OPEN_LOGFILE Initialization functions cannot open the error log file specified.

Explanation

The error log file could not be opened during initialization. The specified path may be incorrect. It is also possible that the current user does not have permission to write to the logfile in the directory specified. It is also possible that no space is available at the given logfile location.

System action

Processing terminates.

User response

Make sure the logfile option points to a valid path and that the user has proper permissions to write to the file specified.

0600 E DSM_RC_DUP_LABEL A duplicate volume label exists. The operation cannot continue.

Explanation

For removable media, IBM Storage Protect uses the volume label as the file space name. To prevent data from different volumes being stored in the same file space on the IBM Storage Protect server, backup or archive of removable media volumes having duplicate volume labels is not allowed.

System action

The requested operation does not run.

User response

Change the volume labels on the removable media volumes so that there are no duplicate labels. Then restart IBM Storage Protect and try the operation again.

0601 E DSM_RC_NO_LABEL The drive has no label. The operation cannot continue.

Backup or archive of removable media requires that the media have a volume label. An attempt was made to back up or archive data on a removable volume that has no label.

System action

The requested operation does not run.

User response

Create a volume label on the removable media, then try the operation again.

0610 E DSM_RC_NLS_CANT_OPEN_TXT Unable to open message text file.

Explanation

The system is unable to open the message txt file (dscenu.txt or dsmclientV3.cat for AIX). On the AS/400 platform this file is QANSAPI/QAANSENU(TXT).

System action

The system returns to the calling procedure.

User response

Verify that the dscenu.txt file is in the directory pointed to by DSMI_DIR. For AIX, verify that the dsmclientV3.cat file has a symbolic link to /usr/lib/nls/msg/<locale>/dsmclientV3.cat.

0611 E DSM_RC_NLS_CANT_READ_HDR Unable to use message text file.

Explanation

The system is unable to use the message text file (dscenu.txt or dsmclientV3.cat for AIX) because of an invalid header. On the AS/400 platform this file is QANSAPI/QAANSENU(TXT).

System action

The system returns to the calling procedure.

User response

Install the message text file again.

0612 E	DSM_RC_NLS_INVALID_CNTL_
	REC Unable to use message text
	file.

Explanation

The system is unable to use the message txt file (dscenu.txt or dsmclientV3.cat for AIX) because of an invalid control record. On the AS/400 platform this file is QANSAPI/QAANSENU(TXT).

System action

The system returns to the calling procedure.

User response

Install the message text file again.

0613 E DSM_RC_NLS_INVALID_DATE_ FMT Invalid value for DATEFORMAT specified.

Explanation

An invalid value is specified for DATEFORMAT.

System action

The system returns to the calling procedure.

User response

Specify a valid value.

```
0614 E DSM_RC_NLS_INVALID_TIME_
FMT Invalid value for
TIMEFORMAT specified.
```

Explanation

An invalid value is specified for TIMEFORMAT.

System action

The system returns to the calling procedure.

User response

Specify a valid value.

0615 E DSM_RC_NLS_INVALID_NUM_FMT Invalid value for NUMBERFORMAT specified.

Explanation

An invalid value is specified for NUMBERFORMAT.

System action

The system returns to the calling procedure.

Specify a valid value.

0620 E

DSM_RC_LOG_CANT_BE_OPENED Unable to open error log file.

Explanation

The system is unable to open the error log file.

System action

The system returns to the calling procedure.

User response

Verify the DSMI_LOG value and access permission. On the AS/400 platform, verify the value specified for ERRORLOGNAME in the API options file.

0621 E DSM_RC_LOG_ERROR_WRITING_ TO_LOG The log file cannot be written to.

Explanation

There was an error writing to the log file.

System action

The system returns to the calling procedure.

User response

Verify the DSMI_LOG value and access permission. on the AS/400 platform, verify the value specified for ERRORLOGNAME in the API options file.

0622 E

DSM_RC_LOG_NOT_SPECIFIED The log file name was not specified.

Explanation

The system is unable to open the error log file.

System action

The system returns to the calling procedure.

User response

Verify the DSMI_LOG value and access permission. On the AS/400 platform, verify the value specified for ERRORLOGNAME in the API options file.

0927 E DSM_RC_NOT_ADSM_AUTHORIZE D Only a IBM Storage Protect

authorized user can perform this Action.

Explanation

User must be a IBM Storage Protect authorized user to perform this action. User is not password authorized and this action requires authorization.

System action

Processing stopped.

User response

User must be root user, or user must be the owner of the executable and the set effective user id bit is set to 'on' ('s' bit).

961 E	DSM_RC_DIRECT_STORAGE_
	AGENT_UNSUPPORTED Direct
	connection to the Storage Agent is
	not allowed.

Explanation

You cannot connect directly to the Storage Agent.

System action

Processing stopped.

User response

To perform Lanfree operations using the Storage Agent, specify the ENABLELANFREE option in your options file, and restart the process.

963 E	DSM RC FS NAMESPACE
	DOWNLEVEL The long namespace
	has been removed from the
	local file space. If you wish to
	proceed with the backup/archive
	operation, rename your file space
	on the server.

Explanation

The process has detected that the server namespace is NTW:LONG, but the local volume does not have long name support. If you would like to back up the volume using the short names, rename the file space on the server. If you would like to back up using long names, add the long namespace support back to the volume in question.

System action

Processing stopped.

Add the long namespace support to the volume or rename(remove) the corresponding server file space.

0996 E DSM_RC_SERVER_DOWNLEVEL_ FUNC The IBM Storage Protect server is downlevel and does not support the requested function. See error log for version information.

Explanation

The function being used requires a more current IBM Storage Protect Server.

System action

The operation fails.

User response

Upgrade your IBM Storage Protect Server to a level that supports this function. See error log for version information.

0997 E DSM_RC_STORAGEAGENT_ DOWNLEVEL The IBM Storage Protect Storage Agent is downlevel and does not support the requested function. See error log for version information.

Explanation

The function being used requires a more current IBM Storage Protect Storage Agent.

System action

The operation fails.

User response

0998 E

Upgrade your IBM Storage Protect Storage Agent to a level that supports this function. See error log for version information.

> DSM_RC_SERVER_AND_SA_ DOWNLEVEL The IBM Storage Protect Server and IBM Storage Protect Storage agent are downlevel and do not support the requested function. See error log for version information.

Explanation

The function being used requires a more current IBM Storage Protect Server and IBM Storage Protect Storage agent

System action

The operation fails.

User response

Upgrade your IBM Storage Protect Server and IBM Storage Protect Storage agent to a level that supports this function. See error log for version information.

2000 E DSM_RC_NULL_OBJNAME The object name pointer is NULL.

Explanation

There is no value provided for the object name pointer.

System action

The system returns to the calling procedure.

User response

Provide an address for the dsmObjName structure.

2001 E	DSM_F	RC_N	IULL_	DATABLKPTR The
	data b	lock	point	ter is NULL.

Explanation

There is no value provided for the data block pointer.

System action

The system returns to the calling procedure.

User response

Provide an address for the DataBlk structure.

2002 E DSM_RC_NULL_MSG msg parameter for dsmRCMsg is a NULL pointer.

Explanation

The message parameter for dsmRCMsg is a NULL pointer.

System action

The system returns to the calling procedure.

Allocate enough space for the message parameter.

2004 E DSM_RC_NULL_OBJATTRPTR The object attribute pointer is NULL.

Explanation

There is no value provided for the object attribute pointer.

System action

The system returns to the calling procedure.

User response

Provide an address for the ObjAttr structure.

2006 E	DSM_RC_NO_SESS_BLK There is
	no server session information.

Explanation

The server did not respond with the session information.

System action

The system returns to the calling procedure.

User response

Verify the server status.

2007 E DSM_RC_NO_POLICY_BLK There is no server policy information.

Explanation

The server did not respond with the policy information.

System action

The system returns to the calling procedure.

User response

Verify the server policy definitions.

2008 E DSM_RC_ZERO_BUFLEN The dataBlk bufferLen value is zero.

Explanation

The value for the dataBlk bufferLen is zero.

System action

The system returns to the calling procedure.

User response

Provide a non-zero value for the bufferLen.

```
2009 E DSM_RC_NULL_BUFPTR The 
dataBlk bufferPtr is NULL.
```

Explanation

There is no value provided for the dataBlk bufferPtr.

System action

The system returns to the calling procedure.

User response

Provide an address for the bufferPtr.

2010 E DSM_RC_INVALID_OBJTYPE The objType is invalid.

Explanation

The value for the objType is invalid.

System action

The system returns to the calling procedure.

User response

The value for dsmObjName.objType must be:

DSM_OBJ_FILE or DSM_OBJ_DIRECTORY for Backup, or DSM_OBJ_FILE for Archive.

2011 E DSM_RC_INVALID_VOTE The dsmEndTxn vote is invalid.

Explanation

The dsmEndTxn vote is invalid.

System action

The system returns to the calling procedure.

User response

The vote must be DSM_VOTE_COMMIT or DSM_VOTE_ABORT.

```
2012 E DSM_RC_INVALID_ACTION The update action is invalid.
```

The dsmUpdateFS or dsmUpdateObj action is invalid.

System action

The system returns to the calling procedure.

User response

Correct the action value. Valid values are defined in dsmapitd.h and documented in our Using the API book.

2014 E DSM_RC_INVALID_DS_HANDLE There was an error in the IBM Storage Protect API internals.

Explanation

The system encountered an error in the API internals.

System action

The system returns to the calling procedure.

User response

Shut down the process and retry the operation. Verify that any previous dsmInit calls were cleaned up and terminated by a dsmTerminate call. If the problem continues, contact your system administrator or service representative.

2015 E DSM_RC_INVALID_REPOS The repository type is invalid.

Explanation

The repository type is invalid.

System action

The system returns to the calling procedure.

User response

For dsmDeleteFS the repository must be one of the following:

- DSM_ARCHIVE_REP
- DSM_BACKUP_REP
- DSM_REPOS_ALL.

```
2016 E
```

DSM_RC_INVALID_FSNAME Filespace name should start with the directory delimiter.

Explanation

The filespace name is invalid.

System action

The system returns to the calling procedure.

User response

Filespace name should start with the directory delimiter.

2017 E DSM_RC_INVALID_OBJNAME The object name is either an empty string or has no leading delimiter.

Explanation

The object name is invalid because of an empty string or there is no leading delimiter.

System action

The system returns to the calling procedure.

User response

Verify the format of the dsmObjName full path.

2018 E DSM_RC_INVALID_LLNAME Low level qualifier of the object name should start with the directory delimiter.

Explanation

The low level qualifier for the object name is invalid.

System action

The system returns to the calling procedure.

User response

Start the low level qualifier of the object name with the directory delimiter.

2019 E DSM_RC_INVALID_OBJOWNER The object owner is invalid.

Explanation

The object owner must be either the root user, or the object owner must be the same as the session owner.

System action

The system returns to the calling procedure.

Verify the session owner and object owner.

2020 E DSM_RC_INVALID_ACTYPE The dsmBindMC sendType is invalid.

Explanation

The dsmBindMC sendType is invalid.

System action

The system returns to the calling procedure.

User response

The sendType must be one of the following:

stBackup stArchive stBackupMountWait stArchiveMountWait

2021 E

DSM RC INVALID RETCODE no text available for this return code.

Explanation

The dsmRC parameter for dsmRCMsg is an unsupported return code.

System action

The system returns to the calling procedure.

User response

Specify a valid value.

2022 E DSM RC INVALID SENDTYPE The dsmSendObj sendType is invalid.

Explanation

The dsmSendObj sendType is invalid.

System action

The system returns to the calling procedure.

User response

The sendType must be one of the following:

stBackup stArchive stBackupMountWait stArchiveMountWait

DSM_RC_INVALID_PARAMETER

The dsmDeleteObj delType is invalid.

Explanation

2023 E

The dsmDeleteObj delType is invalid.

System action

The system returns to the calling procedure.

User response

The delType must be dtBackup or dtArchive.

2024 E	DSM_RC_INVALID_OBJSTATE The
	query Backup objState is invalid.

Explanation

The query Backup objState is invalid.

System action

The system returns to the calling procedure.

User response

The qryBackupData.objState must be one of the following:

DSM_ACTIVE DSM_INACTIVE DSM_ANY_MATCH

2025 E DSM RC INVALID MCNAME The management class name was not found.

Explanation

A guery or send operation is unable to find the management class name.

System action

The system returns to the calling procedure.

User response

Verify the management class name.

2026 E DSM RC INVALID DRIVE CHAR The drive letter is not an alphabetic character.

The drive letter is not an alphabetic character. This return code is valid on Microsoft Windows only.

System action

The system returns to the calling procedure.

User response

Verify that the drive designation is an alphabetic character. The referenced field is dsmDosFSAttrib.driveLetter.

2027 E	DSM_RC_NULL_FSNAME The
	Register Filespace name is NULL.

Explanation

There is no value provided for the Register Filespace name.

System action

The system returns to the calling procedure.

User response

Provide a filespace name on dsmRegisterFS.

2028 E DSM_RC_INVALID_HLNAME High level qualifier of the object name should start with the directory delimiter.

Explanation

The high level qualifier for the object name is invalid.

System action

The system returns to the calling procedure.

User response

High level qualifier of the object name should start with the directory delimiter.

2029 E DSM_RC_NUMOBJ_EXCEED The number of objects on dsmBeginGetData exceeds DSM_MAX_GET_OBJ | DSM_MAX_PARTIAL_GET_OBJ.

Explanation

The number of objects (numObjId) specified on the dsmBeginGetData call exceeds DSM_MAX_GET_OBJ | DSM_MAX_PARTIAL_GET_OBJ.

System action

The system returns to the calling procedure.

User response

Check the number of objects before calling dsmBeginGetData. If it is greater than DSM_MAX_GET_OBJ | DSM_MAX_PARTIAL_GET_OBJ, then issue multiple Get call sequences.

2030 E DSM_RC_NEWPW_REQD The new password value is NULL or blank.

Explanation

There is no value provided for new password.

System action

The system returns to the calling procedure.

User response

Provide a new password on dsmChangePW.

2031 E	DSM_RC_OLDPW_REQD The old
	password value is NULL or blank.

Explanation

There is no value provided for old password.

System action

The system returns to the calling procedure.

User response

Provide an old password on dsmChangePW.

2032 E DSM_RC_NO_OWNER_REQD On dsmInit, the owner is not allowed to establish a session when PASSWORDACCESS=generate.

Explanation

PASSWORDACCESS=GENERATE establishes a session with the current login user as the owner. The application should set clientOwnerNameP to NULL when PASSWORDACCESS=GENERATE is in effect.

System action

The system returns to the calling procedure. Whether the application can continue processing depends on how the application handles the error.

This message applies to applications that utilize the IBM Storage Protect API, and is intended primarily for the vendor of the application for which the message is issued. Depending on the application, this could be a configuration issue.

Consult the documentation for the application and verify that the application is configured correctly. If the problem persists, contact the application vendor for further assistance.

2033 E DSM_RC_NO_NODE_REQD On dsmInit, the node is not allowed when PASSWORDACCESS=generate.

Explanation

PASSWORDACCESS=generate establishes a session with the current hostname as the node.

System action

The system returns to the calling procedure.

User response

When using PASSWORDACCESS=generate, set clientNodeNameP to NULL.

2034 E DSM_RC_KEY_MISSING The key file is missing.

Explanation

The key file for Data Protection for Oracle cannot be found.

System action

The system returns to the calling procedure.

User response

Ensure that you have ordered the Data Protection for Oracle, and install the key file.

2035 E DSM_RC_KEY_BAD The key file content is invalid.

Explanation

The key file content for Data Protection for Oracle is invalid.

System action

The system returns to the calling procedure.

User response

Ensure that you have ordered the Data Protection for Oracle, and install the key file.

2041 E DSM_RC_BAD_CALL_SEQUENCE The sequence of calls is invalid.

Explanation

Then API requires function calls to be made in a specific sequence. The function calls were not made in the expected sequence. The error can be triggered by the following issues:

- An error in the network.
- A bug in the IBM Storage Protect API.
- A bug in the IBM Storage Protect server.
- A bug in the application (IBM or third party) that uses the IBM Storage Protect API.

System action

The system returns to the calling procedure.

User response

An end user can respond in the following ways:

- Check the network for errors.
- Look for clues in the IBM Storage Protect server activity log file, client side dsierror.log log file, and log files that are specific to the problem application.
- Search the IBM support pages for APARs that match the problem. The support site is at IBM Storage Protect Support Portal (https://www.ibm.com/mysupport/s/ topic/0T050000000IQWvGAO/spectrum-protect)
- If the API application is developed by a third party (not IBM), search that third party's support pages for known issues that match the problem.

If none of the above actions resolve the problem, report the problem to the vendor of the application that uses the IBM Storage Protect API.

A developer of an application that uses the IBM Storage Protect API must investigate the reason for the problem, including reviewing the IBM Storage Protect API state diagram. The IBM Storage Protect API state diagram is in the product documentation at IBM Storage Protect product documentation (https:// www.ibm.com/docs/en/spectrum-protect/8.1.19)

2042 E DSM_RC_INVALID_TSMBUFFER The tsmBuffHandle is invalid, or the value of dataPtr is invalid.

An invalid value for a handle or dataPtr has been passed into the API.

System action

The system returns to the calling procedure.

User response

There is a problem with the calling application. Verify the values of the tsmBuffHandle and dataptr passed to the API.

2043 E DSM_RC_TOO_MANY_BYTES The number of bytes copied into the tsmBuffer is larger than the allowed value.

Explanation

An invalid number of bytes was copied to a tsmBuffer.

System action

The system returns to the calling procedure.

User response

There is a problem with the calling application. Verify the number of bytes copied into the tsmBuffer.

2044 E

DSM_RC_MUST_RELEASE_BUFFER dsmTerminate cannot finish because the application is holding on to 1 or more tsmBuffers.

Explanation

An application is trying to terminate a session, but is still holding some tsmBuffers.

System action

The system returns to the calling procedure.

User response

The application must return all buffers for this session by calling tsmReleaseBuffer, and then issue dsmTerminate.

2045 E	DSM_RC_BUFF_ARRAY_ERROR An
	internal error occurred in the
	tsmBuffer array.

Explanation

An internal API buffer array error occurred.

System action

The system returns to the calling procedure.

User response

Try the operation again. If the problem continues, contact your system administrator or service representative.

2046 E DSM_RC_INVALID_DATABLK When using useTsmBuffers, dataBlk must be NULL in calls to dsmSendObj and dsmGetObj.

Explanation

The value for dataBlk must be NULL when using useTsmBuffers.

System action

The system returns to the calling procedure.

User response

There is a problem with the calling application. Contact your application provider

2047 E	DSM_RC_ENCR_NOT_ALLOWED
	Encryption is not allowed when
	using useTsmBuffers.

Explanation

useTsmBuffers does not support encryption.

System action

The system returns to the calling procedure.

User response

Try the operation again, without using useTsmBuffers, or disable encryption for this operation.

2048 E DSM_RC_OBJ_COMPRESSED This object cannot be restored/ retrieved using useTsmBuffers, because it is compressed.

Explanation

useTsmBuffers does not support compression.

System action

The system returns to the calling procedure.

514 IBM Storage Protect: Client Messages and Application Programming Interface Return Codes

Try the operation again, without using useTsmBuffers.

2049 E DSM_RC_OBJ_ENCRYPTED This object cannot be restored/ retrieved using useTsmBuffers, because it is encrypted.

Explanation

useTsmBuffers does not support encryption.

System action

The system returns to the calling procedure.

User response

Try the operation again, without using useTsmBuffers.

2050 E DSM_RC_WILDCHAR_NOTALLOWE D On dsmSendObj, wildcards are not allowed for the objName.

Explanation

On dsmSendObj, wildcards are not allowed for the objName.

System action

The system returns to the calling procedure.

User response

Provide a fs, hl, and ll on the dsmObjName.

2051 E DSM_RC_POR_NOT_ALLOWED When using useTsmBuffers, a restore/retrieve with partial object restore is not allowed.

Explanation

useTsmBuffers does not support partial object restore.

System action

The system returns to the calling procedure.

User response

Make sure the calling application is either using Partial object restore or useTsmBuffers.

2052 E DSM_RC_NO_ENCRYPTION_KEY No encryption key was found. If you are using -encryptkey=prompt make sure there is a value in the

encryptionPasswordP field and that bEncryptKeyEnabled is set to true.

Explanation

There was no encryption key found in the password file, or no key was provided by the application.

System action

The system returns to the calling procedure.

User response

If you are using -encryptkey=prompt, make sure there is a value in encryptionPasswordP and that bEncryptKeyEnabled is set to true.

2053 E	DSM_RC_ENCR_CONFLICT
	Conflicting encryption key options
	have been specified.

Explanation

When using the ENABLEENCRYPTKEY option, the parameter bEncryptKeyEnabled for the IBM Storage Protect API dsmInitExIn_t and tsmInitExIn_t structures cannot be set to bTrue.

System action

The system returns to the calling procedure.

User response

Either remove the ENABLEENCRYPTKEY option from the options file, or set the parameter bEncryptKeyEnabled to bFalse in the program using the IBM Storage Protect API.

```
2060 E DSM_RC_FSNAME_NOTFOUND
The filespace to delete/set access
cannot be found.
```

Explanation

The filespace to delete cannot be found.

System action

The system returns to the calling procedure.

User response

Verify the filespace name.

2061 E	DSM_RC_FS_NOT_REGISTERED
	On dsmSendObj, dsmDeleteObj, or

On dsmSendObj, dsmDeleteObj, or dsmUpdateFS, the filespace is not registered.

System action

The system returns to the calling procedure.

User response

Verify the filespace name.

2062 W

DSM_RC_FS_ALREADY_REGED On dsmRegisterFS the filespace is already registered.

Explanation

On dsmRegisterFS the filespace is already registered.

System action

The system returns to the calling procedure.

User response

Verify the filespace name.

2063 E DSM_RC_OBJID_NOTFOUND On dsmBeginGetData the objID is NULL.

Explanation

On dsmBeginGetData, the objID is NULL.

System action

The system returns to the calling procedure.

User response

Verify the following:

The dsmGetList is not NULL. Each objID is not NULL. The dsmGetList numObjId is not zero.

2064 E DSM_RC_WRONG_VERSION On dsmInit, the caller API version is different than the IBM Storage Protect library version.

Explanation

On dsmInit, the caller API version is later than the IBM Storage Protect library version.

System action

The system returns to the calling procedure.

User response

Install the latest IBM Storage Protect API library.

2065 E DSM_RC_WRONG_VERSION_PAR M The caller's structure version is different than the IBM Storage Protect library version.

Explanation

The caller's structure version is different than the IBM Storage Protect library version.

System action

The system returns to the calling procedure.

User response

Ensure that the stVersion field is set with the value in the header file. Recompile the application with the latest header files.

2070 E DSM_RC_NEEDTO_ENDTXN Issue dsmEndTxn and then begin a new transaction session.

Explanation

This transaction must be ended and a new one must be started due to one of the following reasons:

The destination changed. The byte limit is exceeded The maximum number of objects is exceeded.

System action

The system returns to the calling procedure.

User response

Issue dsmEndTxn and start a new transaction session.

2080 E	DSM_RC_OBJ_EXCLUDED The
	backup or archive object is
	excluded from processing.

The backup or archive object is excluded from processing.

System action

The system returns to the calling procedure.

User response

Verify the objName and Exclude lists.

2081 E DSM_RC_OBJ_NOBCG The backup object does not have a copy group.

Explanation

The backup object does not have a copy group.

System action

The system returns to the calling procedure.

User response

Verify server policy definitions.

2082 E DSM_RC_OBJ_NOACG The archive object does not have a copy group.

Explanation

The archive object does not have a copy group.

System action

The system returns to the calling procedure.

User response

Verify server policy definitions.

2090 E DSM_RC_APISYSTEM_ERROR Memory used by the IBM Storage Protect API has been corrupted.

Explanation

Memory used by the IBM Storage Protect API has been corrupted.

System action

The system returns to the calling procedure.

User response

Retry the operation. If the problem continues, contact your system administrator or service representative.

2100 E	DSM_RC_DESC_TOOLONG The
	sendObj Archive description is too
	long.

Explanation

The sendObj Archive description is too long.

System action

The system returns to the calling procedure.

User response

The sndArchiveData.descr string must be less than or equal to DSM_MAX_DESCR_LENGTH.

2101 E	DSM_RC_OBJINFO_TOOLONG The
	sendObj ObjAttr.objInfo is too
	long.

Explanation

The sendObj ObjAttr.objInfo is too long.

System action

The system returns to the calling procedure.

User response

The objInfo field must be less than or equal to DSM_MAX_OBJINFO_LENGTH.

2102 E DSM_RC_HL_TOOLONG The sendObj dsmObjName.hl is too long.

Explanation

The sendObj dsmObjName.hl is too long.

System action

The system returns to the calling procedure.

User response

The hl field must be less than or equal to DSM_MAX_HL_LENGTH.

2103 E DSM_RC_PASSWD_TOOLONG The password, or encryptionPassword string provided is too long.

Explanation

The value provided for password or encryptionPassword is too long.

System action

The system returns to the calling procedure.

User response

The password or encrypionPassword field must be less than DSM_MAX_VERIFIER_LENGTH.

2104 E DSM_RC_F The sendO

DSM_RC_FILESPACE_TOOLONG The sendObj dsmObjName.fs is too long.

Explanation

The sendObj dsmObjName.fs is too long.

System action

The system returns to the calling procedure.

User response

The fs field must be less than or equal to DSM_MAX_FS_LENGTH.

2105 E

DSM_RC_LL_TOOLONG The sendObj dsmObjName.ll is too long.

Explanation

The sendObj dsmObjName.ll is too long.

System action

The system returns to the calling procedure.

User response

The ll field must be less than or equal to DSM_MAX_LL_LENGTH.

2106 E DSM_RC_FSINFO_TOOLONG On RegisterFS or UpdateFS the fsAttr's fsInfo is too long.

Explanation

On RegisterFS or UpdateFS the fsAttr's fsInfo is too long.

System action

The system returns to the calling procedure.

User response

The fsInfo field must be less than or equal to DSM_MAX_FSINFO_LENGTH.

2107 E

DSM_RC_SENDDATA_WITH_ZERO _ SIZE Cannot Send data with a zero byte sizeEstimate.

Explanation

You cannot send data for an object with size estimate = 0.

System action

The system returns to the calling procedure.

User response

Set size estimate greater than 0 in dsmSendObj.

2110 E	DSM_RC_INVALID_ACCESS_TYPE
	The dsmSetAccess access Type is
	invalid.

Explanation

The dsmSetAccess accessType is invalid.

System action

The system returns to the calling procedure.

User response

The accessType must be one of the following:

atBackup atArchive

```
2111 E DSM_RC_QUERY_COMM_FAILURE
Communications error with server
during object query
```

Explanation

An unexpected communications error occurred during an object query to the server.

System action

Processing stopped.

User response

Verify that communications are active between the client and server machines. Server outages, processor outages, and communication controller outages can cause this error.

2112 E	DSM_RC_NO_FILES_BACKUP No
	files have been previously backed
	up for this filename/filespace.

518 IBM Storage Protect: Client Messages and Application Programming Interface Return Codes

You tried to set access to files when no files for the specified filename, drive or file system were previously backed up.

System action

Processing stopped.

User response

Ensure that the correct drive or file system was specified and that files are backed up for you to set access.

2113 E DSM_RC_NO_FILES_ARCHIVE No files have been previously archived for this filename/ filespace.

Explanation

You tried to set access to files when no files for the specified filename, drive or file system were previously archived.

System action

Processing stopped.

User response

Ensure that the correct drive or file system was specified and that files are archived for you to set access.

2114 E DSM_RC_INVALID_SETACCESS Invalid format for Set Access command.

Explanation

The SET ACCESS command must have at least three operands, the first of which must be either BACKUP or ARCHIVE. A validly formed file specification must follow.

System action

Processing stopped, the command is not executed.

User response

Use the HELP SET ACCESS command for complete details of usage, then enter the SET ACCESS command using the correct syntax.

2120 E

DSM_RC_STRING_TOO_LONG The following message was too long to log to the server: 'shortened message with message number'

Explanation

The message text and inserts are too large to send to the server in the available internal buffer.

System action

The *message number* message is written to the local client error log, then shortened and sent to the server as a part of this message. The message is reduced in length by substituting '...' in the middle of the original message.

User response

The message referred to has been shortened, but describes the error that occurred. See the documentation for that message for more information.

2200 I DSM_RC_MORE_DATA On dsmGetNextQObj or dsmGetData there is more available data.

Explanation

On dsmGetNextQObj or dsmGetData there is more available data.

System action

The system returns to the calling procedure.

User response

Call the function again.

```
2210 E DSM_RC_BUFF_TOO_SMALL The
dataBlk buffer is too small for the
query response.
```

Explanation

The dataBlk buffer is too small for the query response.

System action

The system returns to the calling procedure.

User response

On dsmGetNextQObj ensure that the dataBlk buffer is at least as big as the query response structure.

2228 E DSM_RC_NO_API_CONFIGFILE The configuration file specified on dsmInit cannot be opened.

Explanation

The configuration file specified on dsmInit cannot be opened.

System action

The system returns to the calling procedure.

User response

Verify the file name.

2229 E DSM_RC_NO_INCLEXCL_FILE The Include/Exclude definition file was not found.

Explanation

The Include/Exclude definition file was not found.

System action

The system returns to the calling procedure.

User response

Verify the file name on the Inclexcl option.

2230 E DSM_RC_NO_SYS_OR_INCLEXCL Either the dsm.sys file was not found, or the Inclexcl file specified in dsm.sys was not found.

Explanation

Either the dsm.sys file was not found, or the Inclexcl file specified in dsm.sys was not found.

System action

The system returns to the calling procedure.

User response

The dsm.sys file must be in the directory referenced by the environment variable DSMI_DIR. Verify the file name on the Inclexcl option in the dsm.sys file.

2231 E DSM_RC_REJECT_NO_POR_ SUPPORT Partial Object Retrieve is not supported on this server.

Explanation

The IBM Storage Protect server specified by the user does not support partial object retrieve.

System action

The system returns to the calling procedure.

User response

Specify a IBM Storage Protect server which supports the partial object retrieve function.

2300 E DSM_RC_NEED_ROOT Only a UNIX root user can execute dsmChangePW or dsmDeleteFS.

Explanation

Only a UNIX root user can execute dsmChangePW or dsmDeleteFS.

System action

The system returns to the calling procedure.

User response

Run this program as a root user.

2301 E	DSM_RC_NEEDTO_CALL_BINDMC
	You must issue dsmBindMC before
	dsmSendObj.

Explanation

You must issue dsmBindMC before dsmSendObj.

System action

The system returns to the calling procedure.

User response

Modify your program.

2302 I

DSM_RC_CHECK_REASON_CODE The dsmEndTxn vote is ABORT, so check the reason field.

Explanation

After a dsmEndTxn call, the transaction is aborted by either the server or client with a DSM_VOTE_ABORT and the reason is returned.

System action

The system returns to the calling procedure.

Check the reason field for the code which explains why the transaction has been aborted.

2400 E DSM_RC_ALMGR_OPEN_FAIL License file could not be opened.

Explanation

The license file was not found, or could not be opened because of permissions or the file is corrupted.

System action

The system returns to the calling procedure.

User response

Check permissions on file. See if the license file is in the correct place.

2401 E DSM_RC_ALMGR_READ_FAIL Read failure on the license file.

Explanation

The license file was not found, or could not be opened because of permissions, or the file is corrupted.

System action

The system returns to the calling procedure.

User response

Check permissions on file. See if the license file is in the correct place.

2402 E DSM_RC_ALMGR_WRITE_FAIL Write failure on the license file.

Explanation

The license file was not found, or could not be opened because of permissions or the file is corrupted.

System action

The system returns to the calling procedure.

User response

Check permissions on file. See if license file is in the correct place.

2403 E DSM_RC__ALMGR_DATA_FMT Data in the license file is not in a valid format.

Explanation

The license file is not valid.

System action

The system returns to the calling procedure.

User response

User needs to obtain a new license.

2404 E DSM_RC_ALMGR_CKSUM_BAD The checksum in the license file does not match the licenseregistration string.

Explanation

The registration string is not valid.

System action

The system returns to the calling procedure.

User response

User needs to obtain a new license.

2405 E	DSM_RC_ALMGR_TRIAL_EXPRD
	This is an expired try and buy
	license.

Explanation

The registration string is not valid.

System action

The system returns to the calling procedure.

User response

User needs to obtain a new license.

4580 E DSM_RC_ENC_WRONG_KEY Error processing 'filespace namepathnamefile-name'; invalid encryption key.

Explanation

The key you entered does not match the key that was used to encrypt the file during backup. The file can not be restored unless the matching key is entered.

System action

processing stops.

Try the restore operation again and provide the correct key.

4582 E DSM_RC_ENC_NOT_AUTHORIZED User is not authorized to encrypt *file-space namedirectory_pathfile_name*.

Explanation

The user is not authorized to encrypt the file. Normally, only a IBM Storage Protect authorized user or a root user can use IBM Storage Protect encryption. However, a certain combination of PASSWORDACCESS and ENCRYPTKEY options may allow encryption operations by a non-authorized user.

System action

The file is not backed up or restored.

User response

Log in as a root or IBM Storage Protect authorized user and try the operation again. See IBM Storage Protect Backup-Archive Client Installation and User's Guide for the correct usage of the ENCRYPTKEY option.

4584 E DSM_RC_ENC_TYPE_UNKOWN Error processing 'filespace namepath-namefile-name': unsupported encryption type.

Explanation

The files you are trying to restore or retrieve have been backed up or archived by a later version of the IBM Storage Protect client. The file encryption method is not supported by the current client.

System action

Object skipped.

User response

Restore or retrieve the file with the most recent version of the IBM Storage Protect client.

4600 E DSM_RC_CLUSTER_INFO_ LIBRARY_NOT_LOADED CLUSTERNODE is set to YES but the Cluster Information Daemon is not started.

Explanation

The HACMP Cluster Information Daemon must be started in order to specify the CLUSTERNODE option.

System action

Processing ends.

User response

Start the HACMP Cluster Information Dameon.

4601 E DSM_RC_CLUSTER_LIBRARY_ INVALID CLUSTERNODE is set to YES but the cluster load library is not valid.

Explanation

The load library that the operating system provides to obtain the cluster name is not valid. A possible cause is an out-of-date load library which does not contain the proper routines this product expects.

System action

Processing ends.

User response

Ensure that the latest cluster software is installed on the system.

4602 E DSM_RC_CLUSTER_LIBRARY_ NOT_LOADED CLUSTERNODE is set to YES but the cluster software is not available on this system.

Explanation

The load library that the operating systems provides to obtain the cluster name is not available on this system.

System action

Processing ends.

User response

Ensure that the cluster software is installed on the system.

4603 E	DSM RC CLUSTER NOT MEMBER
	OF CLUSTER CLUSTERNODE is
	set to YES but this machine is not
	a member of a
	cluster.

This machine is not a member of a cluster node. Possible causes are that the cluster service has not been configured correctly, or that the cluster is in the process of initialization.

System action

Processing ends.

User response

Ensure that the cluster software is configured properly. If the cluster is in the process of initialization, retry the operation at a later time.

4604 E

DSM_RC_CLUSTER_NOT_ENABLED CLUSTERNODE is set to YES but the cluster service is not enabled on this system.

Explanation

The cluster service has not been enabled on this system.

System action

Processing ends.

User response

Enable the cluster service on the system.

4605 E

DSM_RC_CLUSTER_NOT_ SUPPORTED The CLUSTERNODE option is not supported on this system.

Explanation

This option is not supported on this system.

System action

Processing ends.

User response

Disable the CLUSTERNODE option in the local options file.

4606 E DSM_RC_CLUSTER_UNKNOWN_ ERROR An unexpected error (*retcode*) occurred while the program was trying to obtain the cluster name from the system.

Explanation

An unknown error occurred while the program was trying to obtain the cluster name from the cluster service. The error code is the reason code provided directly from the cluster service being used in this operating system environment.

System action

Processing ends.

User response

Consult the documentation for your clustering software for an explanation of the reason code. Insure that your clustering service is operational, then try the IBM Storage Protect operation again.

5200 E	DSM_RC_ABORT_CERTIFICATE_
	NOT_FOUND The remote node is
	not properly configured on the IBM
	Storage Protect server.

Explanation

The remote node is not properly configured on the IBM Storage Protect server.

System action

Processing stopped.

User response

Ensure that the remote node is properly configured and connected to the IBM Storage Protect server by using TLS. This validates the remote node configuration and ensures that the information that is related to the remote node is sent to the server.

> DSM_RC_PROXY_REJECT_NO_ RESOURCES Proxy Rejected: The IBM Storage Protect server has run out of memory.

Explanation

5702 E

There is not enough memory available to allow this operation to continue.

System action

Current operation has been cancelled.

Try the operation again. If the problem continues, see your system administrator to increase the amount of memory of the server.

5705 E DSM_RC_PROXY_REJECT_ DUPLICATE_ID Proxy Rejected: The ASNODENAME and NODENAME options have the same value.

Explanation

The **ASNODENAME** and **NODENAME** options cannot have the same value.

System action

The current operation is cancelled.

User response

Use the **ASNODENAME** option only to access another node. It is not necessary to set the **ASNODENAME** option to access your own node. Remove the **ASNODENAME** option from your option file unless you are actually trying to access a node that you have been granted authority to access with the administrative command "Grant Proxynode".

5710 E	DSM_RC_PROXY_REJECT_ID_IN_
	USE Proxy Rejected: The node
	name you specified in the
	ASNODENAME option is locked.

Explanation

The IBM Storage Protect administrator has locked the node you specified as the ASNODENAME option.

System action

The IBM Storage Protect operation ends.

User response

The IBM Storage Protect server administrator must unlock the node before you can access it. Try the operation later, or check with your IBM Storage Protect administrator.

5717 E DSM_RC_PROXY_REJECT_ INTERNAL_ERROR Proxy Rejected: The server has an internal error.

Explanation

The client cannot proxy to the node named by the **ASNODENAME** option because of an internal server error.

System action

Current operation has been cancelled.

User response

See your system administrator immediately.

5722 E DSM_RC_PROXY_REJECT_NOT_ AUTHORIZED Proxy Rejected: Proxy authority has not been granted to this node.

Explanation

The node has not been granted proxy authority to access the node named by the ASNODENAME option. The IBM Storage Protect administrator must first grant proxy authority.

System action

The IBM Storage Protect operation ends.

User response

The IBM Storage Protect server administrator must grant proxy authority for this node. See the administrator command "Grant Proxynode".

```
5746 E DSM_RC_PROXY_INVALID_
FROMNODE The ASNODENAME
option is not valid with the
FROMNODE option.
```

Explanation

None.

System action

Processing stops.

User response

Remove the ASNODENAME option from the options file or do not use the FROMNODE option.

5748 E DSM_RC_PROXY_INVALID_ CLUSTER The ASNODENAME option cannot be used with the CLUSTERNODE option.

None.

System action

Processing stops.

User response

Remove the ASNODENAME option and retry the operation.

5749 E DSM_RC_PROXY_INVALID_FUNCT ION The operation that is being attempted cannot be invoked using the ASNODENAME option.

Explanation

None.

System action

Processing stops.

User response

Remove the ASNODENAME option and retry the operation.

5801 E DSM_RC_CRYPTO_ICC_ERROR Unexpected error in cryptography library.

Explanation

There was an unexpected error in the cryptography library. See the error log for more information.

System action

processing stops.

User response

Check the error log for ANS1467E to determine the cause of failure. Verify you IBM Storage Protect client is installed properly. If needed, reinstall client and/or API. If the problem still exists, contact IBM Storage Protect technical support.

5802 S	DSM_RC_CRYPTO_ICC_CANNOT_
	LOAD Cannot load ICC encryption
	library.

Explanation

The process is using a cryptography library which is installed automatically with the client and is being

loaded at runtime. The client cannot proceed if the library is not loaded.

System action

Client exits.

User response

Check the error log for ANS1467E to determine the cause of failure. Verify your IBM Storage Protect client is installed properly. If needed, reinstall the client and/or API. If the problem still exists, contact IBM Storage Protect technical support.

6300 E

DSM_RC_DIGEST_VALIDATION_ ERROR Error processing 'filespace name path-namefile-name'; endto-end digest validation failed.

Explanation

Cryptographic digest of the restored or retrieved data did not match the digest generated during the backup or archive operation. Possible causes are a transmission error, data corruption, or a hash collision.

System action

Processing stops

User response

Try the restore operation again. If the problem persists, contact IBM technical support for additional assistance.

6301 E DSM_RC_DATA_FINGERPRINT_ ERROR Unexpected error while fingeprinting the data

Explanation

There was an error while fingerprinting the data. See the error log for more information.

System action

The object is not backed up.

User response

Retry the operation. Retry the operation without clientside deduplication. If the problem persists, contact IBM Storage Protect technical support.

6302 E	DSM_RC_DATA_DEDUP_ERROR
	Unexpected error while
	deduplicating the data

There was an error while deduplicating the data. See the error log for more information.

System action

The object is not backed up.

User response

Retry the operation. Retry the operation without clientside deduplication. If the problem persists, contact IBM Storage Protect technical support.

Appendix A. Accessibility features for the IBM Storage Protect product family

Accessibility features assist users who have a disability, such as restricted mobility or limited vision, to use information technology content successfully.

Overview

The IBM Storage Protect family of products includes the following major accessibility features:

- Keyboard-only operation
- · Operations that use a screen reader

The IBM Storage Protect family of products uses the latest W3C Standard, WAI-ARIA 1.0 (www.w3.org/TR/wai-aria/), to ensure compliance with US Section 508 and Web Content Accessibility Guidelines (WCAG) 2.0 (www.w3.org/TR/WCAG20/). To take advantage of accessibility features, use the latest release of your screen reader and the latest web browser that is supported by the product.

The product documentation in IBM Documentation is enabled for accessibility.

Keyboard navigation

This product uses standard navigation keys.

Interface information

User interfaces do not have content that flashes 2 - 55 times per second.

Web user interfaces rely on cascading style sheets to render content properly and to provide a usable experience. The application provides an equivalent way for low-vision users to use system display settings, including high-contrast mode. You can control font size by using the device or web browser settings.

Web user interfaces include WAI-ARIA navigational landmarks that you can use to quickly navigate to functional areas in the application.

Vendor software

The IBM Storage Protect product family includes certain vendor software that is not covered under the IBM license agreement. IBM makes no representation about the accessibility features of these products. Contact the vendor for accessibility information about its products.

Related accessibility information

In addition to standard IBM help desk and support websites, IBM has a TTY telephone service for use by deaf or hard of hearing customers to access sales and support services:

TTY service 800-IBM-3383 (800-426-3383) (within North America)

For more information about the commitment that IBM has to accessibility, see <u>IBM Accessibility</u> (www.ibm.com/able).

528 IBM Storage Protect: Client Messages and Application Programming Interface Return Codes

Notices

This information was developed for products and services offered in the US. This material might be available from IBM in other languages. However, you may be required to own a copy of the product or product version in that language in order to access it.

IBM may not offer the products, services, or features discussed in this document in other countries. Consult your local IBM representative for information on the products and services currently available in your area. Any reference to an IBM product, program, or service is not intended to state or imply that only that IBM product, program, or service may be used. Any functionally equivalent product, program, or service that does not infringe any IBM intellectual property right may be used instead. However, it is the user's responsibility to evaluate and verify the operation of any non-IBM product, program, or service.

IBM may have patents or pending patent applications covering subject matter described in this document. The furnishing of this document does not grant you any license to these patents. You can send license inquiries, in writing, to:

IBM Director of Licensing IBM Corporation North Castle Drive, MD-NC119 Armonk, NY 10504-1785 US

For license inquiries regarding double-byte character set (DBCS) information, contact the IBM Intellectual Property Department in your country or send inquiries, in writing, to:

Intellectual Property Licensing Legal and Intellectual Property Law IBM Japan Ltd. 19-21, Nihonbashi-Hakozakicho, Chuo-ku Tokyo 103-8510, Japan

INTERNATIONAL BUSINESS MACHINES CORPORATION PROVIDES THIS PUBLICATION "AS IS" WITHOUT WARRANTY OF ANY KIND, EITHER EXPRESS OR IMPLIED, INCLUDING, BUT NOT LIMITED TO, THE IMPLIED WARRANTIES OF NON-INFRINGEMENT, MERCHANTABILITY OR FITNESS FOR A PARTICULAR PURPOSE. Some jurisdictions do not allow disclaimer of express or implied warranties in certain transactions, therefore, this statement may not apply to you.

This information could include technical inaccuracies or typographical errors. Changes are periodically made to the information herein; these changes will be incorporated in new editions of the publication. IBM may make improvements and/or changes in the product(s) and/or the program(s) described in this publication at any time without notice.

Any references in this information to non-IBM websites are provided for convenience only and do not in any manner serve as an endorsement of those websites. The materials at those websites are not part of the materials for this IBM product and use of those websites is at your own risk.

IBM may use or distribute any of the information you supply in any way it believes appropriate without incurring any obligation to you.

Licensees of this program who wish to have information about it for the purpose of enabling: (i) the exchange of information between independently created programs and other programs (including this one) and (ii) the mutual use of the information which has been exchanged, should contact:

IBM Director of Licensing IBM Corporation North Castle Drive, MD-NC119 Armonk, NY 10504-1785 US Such information may be available, subject to appropriate terms and conditions, including in some cases, payment of a fee.

The licensed program described in this document and all licensed material available for it are provided by IBM under terms of the IBM Customer Agreement, IBM International Program License Agreement or any equivalent agreement between us.

The performance data discussed herein is presented as derived under specific operating conditions. Actual results may vary.

Information concerning non-IBM products was obtained from the suppliers of those products, their published announcements or other publicly available sources. IBM has not tested those products and cannot confirm the accuracy of performance, compatibility or any other claims related to non-IBM products. Questions on the capabilities of non-IBM products should be addressed to the suppliers of those products.

This information contains examples of data and reports used in daily business operations. To illustrate them as completely as possible, the examples include the names of individuals, companies, brands, and products. All of these names are fictitious and any similarity to the names and addresses used by an actual business enterprise is entirely coincidental.

COPYRIGHT LICENSE:

This information contains sample application programs in source language, which illustrate programming techniques on various operating platforms. You may copy, modify, and distribute these sample programs in any form without payment to IBM, for the purposes of developing, using, marketing or distributing application programs conforming to the application programming interface for the operating platform for which the sample programs are written. These examples have not been thoroughly tested under all conditions. IBM, therefore, cannot guarantee or imply reliability, serviceability, or function of these programs. The sample programs are provided "AS IS", without warranty of any kind. IBM shall not be liable for any damages arising out of your use of the sample programs.

Each copy or any portion of these sample programs or any derivative work must include a copyright notice as follows: [©] (your company name) (year). Portions of this code are derived from IBM Corp. Sample Programs. [©] Copyright IBM Corp. _enter the year or years_.

Trademarks

IBM, the IBM logo, and ibm.com[®] are trademarks or registered trademarks of International Business Machines Corp., registered in many jurisdictions worldwide. Other product and service names might be trademarks of IBM or other companies. A current list of IBM trademarks is available on the Web at "Copyright and trademark information" at www.ibm.com/legal/copytrade.shtml.

Adobe is a registered trademark of Adobe Systems Incorporated in the United States, and/or other countries.

Linear Tape-Open, LTO, and Ultrium are trademarks of HP, IBM Corp. and Quantum in the U.S. and other countries.

Intel and Itanium are trademarks or registered trademarks of Intel Corporation or its subsidiaries in the United States and other countries.

The registered trademark Linux is used pursuant to a sublicense from the Linux Foundation, the exclusive licensee of Linus Torvalds, owner of the mark on a worldwide basis.

Microsoft, Windows, and Windows NT are trademarks of Microsoft Corporation in the United States, other countries, or both.

Java[™] and all Java-based trademarks and logos are trademarks or registered trademarks of Oracle and/or its affiliates.

Red Hat[®], OpenShift[®], Ansible[®], and Ceph[®] are trademarks or registered trademarks of Red Hat, Inc. or its subsidiaries in the United States and other countries.

UNIX is a registered trademark of The Open Group in the United States and other countries.

VMware, VMware vCenter Server, and VMware vSphere are registered trademarks or trademarks of VMware, Inc. or its subsidiaries in the United States and/or other jurisdictions.

Terms and conditions for product documentation

Permissions for the use of these publications are granted subject to the following terms and conditions.

Applicability

These terms and conditions are in addition to any terms of use for the IBM website.

Personal use

You may reproduce these publications for your personal, noncommercial use provided that all proprietary notices are preserved. You may not distribute, display or make derivative work of these publications, or any portion thereof, without the express consent of IBM.

Commercial use

You may reproduce, distribute and display these publications solely within your enterprise provided that all proprietary notices are preserved. You may not make derivative works of these publications, or reproduce, distribute or display these publications or any portion thereof outside your enterprise, without the express consent of IBM.

Rights

Except as expressly granted in this permission, no other permissions, licenses or rights are granted, either express or implied, to the publications or any information, data, software or other intellectual property contained therein.

IBM reserves the right to withdraw the permissions granted herein whenever, in its discretion, the use of the publications is detrimental to its interest or, as determined by IBM, the above instructions are not being properly followed.

You may not download, export or re-export this information except in full compliance with all applicable laws and regulations, including all United States export laws and regulations.

IBM MAKES NO GUARANTEE ABOUT THE CONTENT OF THESE PUBLICATIONS. THE PUBLICATIONS ARE PROVIDED "AS-IS" AND WITHOUT WARRANTY OF ANY KIND, EITHER EXPRESSED OR IMPLIED, INCLUDING BUT NOT LIMITED TO IMPLIED WARRANTIES OF MERCHANTABILITY, NON-INFRINGEMENT, AND FITNESS FOR A PARTICULAR PURPOSE.

Privacy policy considerations

IBM Software products, including software as a service solutions, ("Software Offerings") may use cookies or other technologies to collect product usage information, to help improve the end user experience, to tailor interactions with the end user, or for other purposes. In many cases no personally identifiable information is collected by the Software Offerings. Some of our Software Offerings can help enable you to collect personally identifiable information. If this Software Offering uses cookies to collect personally identifiable information about this offering's use of cookies is set forth below.

This Software Offering does not use cookies or other technologies to collect personally identifiable information.

If the configurations deployed for this Software Offering provide you as customer the ability to collect personally identifiable information from end users via cookies and other technologies, you should seek your own legal advice about any laws applicable to such data collection, including any requirements for notice and consent.

For more information about the use of various technologies, including cookies, for these purposes, see IBM's Privacy Policy at http://www.ibm.com/privacy and IBM's Online Privacy Statement at http://www.ibm.com/privacy and IBM's Online Privacy Statement at http://www.ibm.com/privacy and IBM's Online Privacy Statement at http://www.ibm.com/privacy and IBM's Online Privacy Statement at http://www.ibm.com/privacy/details in the section entitled "Cookies, Web Beacons and Other Technologies," and the "IBM Software Products and Software-as-a-Service Privacy Statement" at http://www.ibm.com/software-as-a-Service Privacy Statement" at http://www.ibm.com/software-as-a-Service Privacy Statement" at http://www.ibm.com/software/info/product-privacy.

532 IBM Storage Protect: Client Messages and Application Programming Interface Return Codes

Glossary

A glossary is available with terms and definitions for the IBM Storage Protect family of products. See the IBM Storage Protect glossary.

534 IBM Storage Protect: Client Messages and Application Programming Interface Return Codes



Product Number: 5725-W98 5725-W99 5725-X15 5725-X18 5725-X04