$MQSeries^{\circledR}$



Using Java TM

 $MQSeries^{\circledR}$



Using Java TM

ore using this information acces" on page 289.	and the product it suppor	ts, be sure to read th	e general informatior	under "Appendix E.

Sixth edition (September 2000)

This edition applies to MQSeries classes for Java Version 5.1.2 and MQSeries classes for Java Message Service (JMS) Version 1.1 on MQSeries for Windows NT $^{\otimes}$ Version 5 Release 1 and to all subsequent releases and modifications until otherwise indicated in new editions.

© Copyright International Business Machines Corporation 1997, 2000. All rights reserved. US Government Users Restricted Rights – Use, duplication or disclosure restricted by GSA ADP Schedule Contract with IBM Corp.

Contents

Figures vii	Additional setup for Pub/Sub mode
Tables ix	Point-to-point verification without JNDI 23 Point-to-point verification with JNDI 23
	IVT error recovery
About this book xi	The Publish/Subscribe Installation Verification Test 25
Abbreviations used in this book xi	Pub/Sub verification without JNDI 25
Who this book is for xi	Pub/Sub verification with JNDI 26
What you need to know to understand this book xi	PSIVT error recovery
How to use this book xii	Running your own programs 28
	Solving problems
Summary of changes xiii	Tracing programs 28
Changes to this edition (SC34-5456-05) xiii	Logging
Changes for the previous edition (SC34-5456-04) xiii	
Changes for the fourth edition (SC34-5456-03) xiii	Chapter 5. Using the MQ JMS
	administration tool
Part 1. Guidance for users 1	Invoking the Administration tool
Tart I. Galdanice for ascis	Configuration
	Configuring for Websphere
Chapter 1. Getting started 3	Security
What is MQSeries classes for Java?	Administration commands
What is MQSeries classes for Java Message Service	Manipulating subcontexts
(JMS)?	Administering JMS objects
Who should use MQ Java?	Object types
Connection options 4	Verbs used with JMS objects
Client connection	Creating objects
Using VisiBroker for Java 5	Properties
Bindings connection 5	Property dependencies
Prerequisites 6	The ENCODING property
	Sample error conditions
Chapter 2. Installation procedures 7	Sample error conditions
Installing MQ base Java Version 5.1	
Installing MQSeries classes for Java and MQSeries	Part 2. Programming with MQ base
classes for Java Message Service (JMS) 9	Java 43
Web server configuration	
· ·	Chapter 6. Introduction for
Chapter 3. Using MQ base Java 13	
Using the sample applet to verify the TCP/IP client 13	programmers
Using the sample applet on AS/400	Why should I use the Java interface?
Configuring your queue manager to accept client	The MQSeries classes for Java interface
connections	Java Developer's Kit
Running from appletviewer	MQSeries classes for Java class library 46
Running from a Web browser	
Customizing the verification applet	Chapter 7. Writing MQ base Java
Verifying with the sample application 16	programs 49
Using VisiBroker connectivity	Should I write applets or applications? 49
Using CICS Transaction Server for OS/390 17	Connection differences
Running your own programs	Client connections
Solving MQ base Java problems	Bindings mode 50
Tracing the sample applet	Defining which connection to use 50
Tracing the sample application	Example code fragments 50
Error messages	Example applet code 50
Ziioi nicosages 10	Example application code
Chapter 4 Using MO IMS 21	Operations on queue managers
Chapter 4. Using MQ JMS 21	Setting up the MQSeries environment 57
Post installation setup	Connecting to a queue manager
	0 1

Accessing queues and processes	Constructors
Handling messages	MQQueue
Handling errors 60	Constructors
Getting and setting attribute values 60	Methods
Multithreaded programs 61	MQQueueManager
Writing user exits 61	Variables
Compiling and testing MQSeries classes for Java	Constructors
programs	Methods
Running MQSeries classes for Java applets 63	MQC
Running MQSeries classes for Java applications 63	MQReceiveExit
Running MQSeries classes for Java applications	Methods
under CICS Transaction Server for OS/390 63	MQSecurityExit
Tracing MQSeries Java programs 63	Methods
indenig ingeenee juvu programs	MQSendExit
Chantar 9 Environment dependent	Methods
Chapter 8. Environment-dependent	Withous
behavior 65	D 10 D 1 11 110 1100 444
Core details	Part 3. Programming with MQ JMS 141
Restrictions and variations for core classes 66	
Version 5 extensions operating in other	Chapter 10. Writing MQ JMS programs 143
environments	The JMS model
	Building a Connection
Chapter 9. The MQSeries classes for	Retrieving the factory from JNDI
Java classes and interfaces 71	Using the factory to create a connection 145
MQChannelDefinition	Creating factories at runtime
Variables	Choosing client or bindings transport 146
Constructors	Obtaining a Session
MQChannelExit	Sending a message
Variables	Setting properties with the 'set' method 148
Constructors	Message types
MQDistributionList	Receiving a message
Constructors	Message Selectors
Methods	Asynchronous Delivery
MQDistributionListItem	Closing down
Variables	JVM hang at shutdown
Constructors	Handling errors
MQEnvironment	Exception listener
Variables	2.teep taatt lasterier 1 1 1 1 1 1 1 1 1 1 1 1 1 2
Constructors	Chapter 11. Programming
Methods	
MQException	Publish/Subscribe applications 153
Variables	Writing a simple Pub/Sub application
Constructors	Import required packages
MQGetMessageOptions	Obtain or create JMS objects
Variables	Publish messages
Constructors	Receive subscriptions
MQManagedObject	Close down unwanted resources
Variables	Using Topics
Constructors	Topic Names
Methods	Creating topics at runtime
MQMessage	Subscriber options
Variables	Creating non-durable subscribers
Constructors	Creating durable subscribers
Methods	Using Message Selectors
MQMessageTracker	Suppressing local publications
Variables	Combining the subscriber options
	Solving Pub/Sub problems
MQProcess	Incomplete Pub/Sub close down
Constructors	Handling broker reports
Methods	
MQPutMessageOptions	Chapter 12. JMS messages 161
variables	Message selectors

The MQRFH2 Header	164 165	Constructors. <
JMS Fields and Properties with corresponding MQMD Fields	168	QueueSender
Mapping JMS fields onto MQSeries fields	100	QueueSession
(Outgoing Messages)	160	Methods
Mapping MQSeries fields onto JMS Fields	10)	Session
(Incoming Messages)	173	Fields
Mapping JMS to a Native MQSeries Application		Methods
Message Body		StreamMessage
Wessage Body	175	Methods
Chanter 12 IMC interference and		TemporaryQueue
Chapter 13. JMS interfaces and		Methods
classes		TemporaryTopic
	177	MQSeries constructor
MQSeries JMS classes		Methods
BytesMessage		TextMessage
Methods		Methods
Connection		Topic
Methods		MQSeries constructor
ConnectionFactory		Methods
MQSeries constructor		TopicConnection
Methods	192	Methods
ConnectionMetaData	195	TopicConnectionFactory
MQSeries constructor		
Methods	195	MQSeries constructor
DeliveryMode	197	Methods
Fields		TopicPublisher
Destination	198	Methods
MQSeries constructors	198	TopicRequestor
Methods	198	Constructors
ExceptionListener		Methods
Methods		TopicSession
MapMessage	201	MQSeries constructor
Methods	201	Methods
Message		TopicSubscriber
Fields		Methods
Methods		
MessageConsumer		Part 4. Appendixes 279
Methods	222	• •
MessageListener		Appendix A. Mapping between
Methods	224	
MessageProducer		Administration tool properties and
MQSeries constructors		programmable properties 281
Methods	225	
MQQueueEnumeration *	229	Appendix B. Scripts provided with
Methods	229	MQSeries classes for Java Message
ObjectMessage	230	Service (JMS) 283
Methods		COIVICO (CIIIO)
Queue		Annandiy C. I. DAD comyor
MQSeries constructors		Appendix C. LDAP server
Methods		configuration for Java objects 285
QueueBrowser	233	Checking your LDAP server configuration 285
Methods		Configuration procedures 285
QueueConnection		
Methods		Appendix D. Connecting to MQSeries
QueueConnectionFactory		Integrator V2 287
MQSeries constructor		
Methods		Annandiy E Nations
QueueReceiver		Appendix E. Notices 289
Methods		Trademarks
QueueRequestor		

Glossary of terms and abbreviations 291	PostScript format
Bibliography 293	MQSeries information available on the Internet 295
MQSeries cross-platform publications 293 MQSeries platform-specific publications 293	
Softcopy books	
HTML format	
Portable Document Format (PDF) 294	
BookManager [®] format	

Figures

1.	MQSeries classes for Java example applet	51	4.	JMS to MQSeries mapping model.		. 165
2.	MQSeries classes for Java example application	55	5.	JMS to MQSeries mapping model.		. 174
3.	Topic name hierarchy	156	6.	MQSeries Integrator message flow		. 287

Tables

1.	Platforms and connection modes	4 15	. Core classes restrictions and variations 66
2.	MQ base Java V 5.1 installation directories	7 16	. Character set identifiers
3.	Sample CLASSPATH statements for the client	17	. Set methods on MQQueueConnectionFactory 145
	and server	8 18	Property names for queue URIs 148
4.	Environment variables for client and server	8 19	. Symbolic values for queue properties 148
5.	Product installation directories	9 20	. MQRFH2 folders and properties used by JMS 167
6.	Sample CLASSPATH statements for the	21	Property datatypes and values 168
	product	10 22	. JMS properties mapping to MQMD fields 168
7.	Environment variables for the product 1	10 23	. Outgoing message field mapping 169
8.	Classes required by JMS		. Incoming message field mapping 173
9.	Administration verbs		. Interface Summary
10.	Syntax and description of commands used to	26	
	manipulate subcontexts	34 27	
11.	The JMS object types that are handled by the	28	. Package 'com.ibm.jms' class summary 180
	administration tool	35 29	. Comparison of representations of properties
12.	Syntax and description of commands used to		within the administration tool, and the
	manipulate administered objects	35	programmable equivalents 281
13.	Property names and valid values		. Utilities suppled with MQSeries classes for
14.	The valid combinations of property and object		Java Message Service (JMS) 283
		20	-

About this book

This book describes:

- MQSeries classes for Java, which can be used to access MQSeries systems
- MQSeries classes for Java Message Service (JMS), which can be used to access both Java Message Service and MQSeries applications.

Note: This documentation is available in softcopy format only (PDF and HTML) as part of the product and from the MQSeries family website at:

http://www.ibm.com/software/mqseries/

It cannot be ordered as a printed book.

Abbreviations used in this book

The following abbreviations are used throughout this book:

MQ Java

MQSeries classes for Java and MQSeries classes for Java Message Service (JMS) combined

MQ base Java

MQSeries classes for Java

MQ JMS

MQSeries classes for Java Message Service (JMS)

Who this book is for

This information is written for programmers who are familiar with the procedural MQSeries application programming interface as described in the *MQSeries Application Programming Guide,* and shows how to transfer this knowledge to become productive with the MQ Java programming interfaces.

What you need to know to understand this book

You should have:

- Knowledge of the Java programming language
- Understanding of the purpose of the Message Queue Interface (MQI) as described in Chapter 6, "Introducing the Message Queue Interface" in the MQSeries Application Programming Guide and in Chapter 3, "Call descriptions" in the MQSeries Application Programming Reference book
- Experience of MQSeries programs in general, or familiarity with the content of the other MQSeries publications

Users intending to use the MQ base Java with CICS® Transaction Server for OS/390® should also be familiar with:

- CICS concepts
- Using the CICS Java API
- Running Java programs from within CICS

About this book

Users intending to use VisualAge® for Java to develop OS/390 UNIX® System Services High Performance Java (HPJ) applications should be familiar with the Enterprise Toolkit for OS/390 (supplied with VisualAge for Java Enterprise Edition for OS/390, Version 2).

How to use this book

Part 1 of this book describes the use of MQ Java and MQ JMS, Part 2 provides assistance for programmers wanting to use MQ base Java, and Part 3 provides assistance for programmers wanting to use MQ JMS.

First read the chapters in Part 1 that introduce you to MQ base Java and MQ JMS Then use the programming guidance in Part 2 or 3 to understand how to use the classes to send and receive MQSeries messages in the environment you wish to use.

There is a glossary and bibliography at the back of this book.

Summary of changes

This section describes changes in this edition of *MQSeries Using Java*. Changes since the previous edition of the book are marked by vertical lines to the left of the changes.

Changes to this edition (SC34-5456-05)

Support for Linux included.

Changes for the previous edition (SC34-5456-04)

Support for Websphere[™] and MQSeries Integrator V2

MQ base Java version 5.1.2 is now available as a Product Extension. It provides the ability to:

- Connect to MQSeries Integrator for Windows NT, Version 2.0 to provide Publish/Subscribe support. See "Appendix D. Connecting to MQSeries Integrator V2" on page 287 for further details.
- Use Websphere's CosNaming JNDI service provider. See "Configuration" on page 32 for further details.

Changes for the fourth edition (SC34-5456-03)

Enhanced support for AS/400®

MQ base Java version 5.1.1 is now available as a Product Extension for the AS/400 platform. The Product Extension includes MQSeries client and bindings files.

Changes

Part 1. Guidance for users

	Chapter 1. Getting started	. 3
	What is MQSeries classes for Java?	. 3
	What is MQSeries classes for Java Message Service	
		3
	(JMS)?	. 3
	who should use MQ Javas	. 3
	Connection options	. 4
	Client connection	. 5
	Using VisiBroker for Java	. 5
	Bindings connection	. 5
	Prerequisites	. 6
	-	
	Chapter 2. Installation procedures	. 7
I	Installing MQ base Java Version 5.1	. 7
i	Installing MOSeries classes for Java and MOSeries	
i	Installing MQSeries classes for Java and MQSeries classes for Java Message Service (JMS)	Q
i	Web server configuration	10
'	web server configuration	. 10
	Chanter 2 Hairs MO hass lave	40
	Chapter 3. Using MQ base Java	
	Using the sample applet to verify the TCP/IP client	
	Using the sample applet on AS/400	
	Configuring your queue manager to accept client	
	connections	
	TCP/IP client	13
	Running from appletviewer	14
		15
	Customizing the verification applet	
	Customizing the verification applet	16
	Using VisiBroker connectivity	17
	Using CICS Transaction Server for OS/390	
	Running your own programs	. 17
	Solving MQ base Java problems	. 17
	Tracing the sample applet	. 17
	Tracing the sample applet	. 18
	Tracing with CICS Transaction Server for	
	OS/390	18
	Error messages	
	Ü	
	Chapter 4. Using MQ JMS	21
	Post installation setup	21
	Post installation setup	22
	Running the point-to-point IVT	
	Point-to-point verification without JNDI	
	Point-to-point verification with JNDI	
		25
	The Publish/Subscribe Installation Verification Test	
	Pub/Sub verification without JNDI	25
	Pub/Sub verification with JNDI	26
		27
	Running your own programs	28
	Solving problems	28
	01	28
	Logging	
	годдица	. 29
	Chapter E. Heiner the MO. 1840 educinistantia	0.4
	Chapter 5. Using the MQ JMS administration tool	
	Invoking the Administration tool	31

Lonfiguration						32
Configuring for Websphere						
Security						33
Administration commands .						33
Manipulating subcontexts .						34
Administering JMS objects .						35
Object types						35
Verbs used with JMS objects						35
Creating objects						36
LDAP naming considerat	ion	S				36
Properties						37
Property dependencies .						40
The ENCODING property						40
Sample error conditions .						41

Chapter 1. Getting started

This chapter gives an overview of MQSeries classes for Java and MQSeries classes for Java Message Service (JMS), and their uses.

What is MQSeries classes for Java?

MQSeries classes for Java (MQ base Java) allows a program written in the Java programming language to connect to MQSeries as an MQSeries client, or directly to an MQSeries server. It enables Java applets, applications, and servlets to issue calls and queries to MQSeries giving access to mainframe and legacy applications, typically over the Internet, without necessarily having any other MQSeries code on the client machine. With MQ base Java the user of an Internet terminal can become a true participant in transactions, rather than just a giver and receiver of information.

What is MQSeries classes for Java Message Service (JMS)?

MQSeries classes for Java Message Service (JMS) (MQ JMS) is a set of Java classes, that implement Sun's Java Message Service(JMS) interfaces to enable JMS programs to access MQSeries systems. Both the point-to-point and publish-and-subscribe models of JMS are supported.

There are a number of benefits that arise from using MQ JMS as the API for writing MQSeries applications. Some advantages derive from JMS being an open standard with multiple implementations, others result from additional features that are present in MQ JMS but not in MQ base Java.

Benefits arising from the use of an open standard include:

- The protection of investment both in skills and application code
- The availability of people skilled in IMS application programming
- The ability to plug in different IMS implementations to fit different requirements

More information about the benefits of the JMS API can be found on Sun's web site at http://java.sun.com.

The extra function provided over MQ base Java includes:

- Asynchronous message delivery
- Message selectors
- Support for pub/sub messaging
- Structured message classes

Who should use MQ Java?

If your enterprise fits any of the following scenarios, you can gain significant advantage by using MQSeries classes for Java and MQSeries classes for Java Message Service (JMS):

- A medium or large enterprise that is introducing intranet-based client/server solutions. Here Internet technology provides low cost easy access to global communications, while MQSeries connectivity provides high integrity with assured delivery and time independence.
- A medium or large enterprise with a need for reliable business-to-business communications with partner enterprises. Here again, the Internet provides

Who should use Java

low-cost easy access to global communications, while MQSeries connectivity provides high integrity with assured delivery and time independence.

- A medium or large enterprise that wishes to provide access from the public
 Internet to some of its enterprise applications. Here the Internet provides global
 reach at a low cost, while MQSeries connectivity provides high integrity through
 the queuing paradigm. In addition to low cost, the business can achieve
 improved customer satisfaction through 24 hour a day availability, fast response,
 and improved accuracy.
- An Internet Service provider, or other Value Added Network provider. These
 companies can exploit the low cost and easy communications provided by the
 Internet and add the value of high integrity provided by MQSeries connectivity.
 An Internet Service provider that exploits MQSeries can immediately
 acknowledge receipt of input data from a Web browser, guarantee delivery, and
 provide an easy way for the user of the Web browser to monitor the status of
 the message.

MQSeries and MQSeries classes for Java Message Service (JMS) provide an excellent infrastructure for access to enterprise applications and for development of complex Web applications. A service request from a Web browser can be queued and processed when possible, thus allowing a timely response to be sent to the end user regardless of system loading. By placing this queue 'close' to the user in network terms, the timeliness of the response is not impacted by network loading. In addition, the transactional nature of MQSeries messaging means that a simple request from the browser can be expanded safely into a sequence of individual back-end processes in a transactional manner.

MQSeries classes for Java also enables application developers to exploit the power of the Java programming language to create applets and applications that can run on any platform that supports the Java run-time environment. These factors combine to reduce significantly the development time for multi-platform MQSeries applications, and future enhancements to applets are automatically picked up by end users as the applet code is downloaded.

Connection options

Programmable options allow MQ Java to connect to MQSeries in either of the following ways:

- As an MQSeries client using TCP/IP
- In bindings mode, connecting directly to MQSeries

MQ base Java on Windows NT can also connect using VisiBroker for Java. Table 1 shows the connection modes that can be used for each platform.

Table 1. Platforms and connection modes

Server platform	Connection n	Connection mode					
	Client		Bindings				
	Standard	VisiBroker					
Windows NT	yes	yes	yes				
Windows 2000	yes	yes	yes				
AIX®	yes	no	yes				
Sun OS (v4.1.4 and earlier)	yes	no	no				
Solaris (v2.6, v2.8, V7, or SunOS v5.6, v5.7)	yes	no	yes				

Table 1. Platforms and connection modes (continued)

Server platform	Connection m	Connection mode				
	Client		Bindings			
	Standard	Standard VisiBroker				
OS/2®	yes	no	yes			
OS/400®	yes	no	yes			
HP-UX	yes	no	yes			
AT&T GIS UNIX	yes	no	no			
SINIX and DC/OSx	yes	no	no			
OS/390	no	no	yes			
Linux	yes	no	no			

Note: HP-UX Java bindings support is only available for HP-UXv11 systems running the POSIX draft10 pthreaded version of MQSeries. You also require the HP-UX Developer's Kit for Java 1.1.7 (JDK $^{\text{\tiny TM}}$), Release C.01.17.01 or above.

These options are described in more detail below.

Client connection

If you are using MQ Java as an MQSeries client, it can be installed either on the MQSeries server machine, which may also contain a Web server, or on a separate machine. Installation on the same machine as a Web server has the advantage of allowing you to download and run MQSeries client applications on machines that do not have MQ Java installed locally.

Wherever you choose to install the client, it can be run in three different modes:

From within any Java-enabled Web browser

When running in this mode, the locations of the MQSeries queue managers that can be accessed may be constrained by the security restrictions of the browser being used.

Using an applet viewer

To use this method you must have the Java Developer's Kit (JDK) or Java Runtime Environment (JRE) installed on the client machine.

As a stand-alone Java program or in a Web application server

To use this method you must have the Java Developer's Kit (JDK) or Java Runtime Environment (JRE) installed on the client machine.

Using VisiBroker for Java

Connection through Visibroker is provided on the Windows[®] platform, as an alternative to using the standard MQSeries client protocols. This support is provided by VisiBroker for Java in conjunction with Netscape Navigator, and requires VisiBroker for Java and an MQSeries object server on the MQSeries server machine. A suitable object server is provided with MQ base Java.

Bindings connection

When used in bindings mode, MQ Java uses the JNI to call directly into the existing queue manager API rather than communicating through a network. This

Connections

provides better performance for MQSeries applications than using network connections. Unlike the client mode, applications written using the bindings mode cannot be downloaded as applets.

To use the bindings connection, MQ Java must be installed on the MQSeries server.

Prerequisites

The following software is required to run MQ base Java:

- MQSeries for the server platform you wish to use.
- Java Developers Kit (JDK) for the server platform.
- Java Developers Kit, or Java Runtime Environment (JRE), or Java-enabled Web browser for client platforms. (See "Client connection" on page 5.)

Note: To run MQ base Java applets (for example the installation verification program) inside a Web browser, you need a browser that can run Java 1.1.6 applets. Sun System's HotJava[™], Netscape Navigator 4, and Microsoft[®] Internet Explorer 4 are examples of browsers that meet this requirement.

- VisiBroker for Java. (Only if running on Windows with a VisiBroker connection.)
- For OS/390, OS/390 Version 2 Release 5 with UNIX System Services.
- For OS/400, the AS/400 Developer Kit for Java, 5769-JV1 and the Qshell Interpreter, OS/400 (5769-SS1) Option 30.

MQ base Java must be installed on your machine before you install and run MQ JMS. The following additional software is required if you want to use the Administration Tool (see "Chapter 5. Using the MQ JMS administration tool" on page 31):

- At least one of the following service provider packages:
 - Lightweight Directory Access Protocol (LDAP) ldap.jar, providerutil.jar.
 - File system fscontext.jar, providerutil.jar.
- A JNDI service provider. This is the resource in which physical representations
 of the administered objects is stored. It is expected that users of MQ JMS will
 use an LDAP server for this purpose, but the tools also supports the use of the
 file system context service provider. If an LDAP server is used, it must be
 configured to store JMS objects. Information to assist with this configuration is
 provided in "Appendix C. LDAP server configuration for Java objects" on
 page 285.

Chapter 2. Installation procedures

This section describes the installation of:

- MQ base Java Version 5.1
- the MQSeries classes for Java and MQSeries classes for Java Message Service (JMS) product, which comprises MQ base Java 5.1.2 and MQ JMS Version 1.1.

Go to the relevant section to find the information you require.

Installing MQ base Java Version 5.1

The MQ base Java Version 5.1, for all platforms except OS/390 and AS/400 can be installed from either the MQSeries Version 5.1 Software Server CD or the MQSeries Version 5.1 Software Client CD. Follow the installation instructions provided with the CD. If you choose the typical installation, MQ base Java is included in the installation. If you choose to customize your installation, make sure that MQSeries classes for Java is checked.

Notes:

- 1. If you want to use the native connection (bindings) mode, you must install from the server CD
- 2. On an OS/2 system, MQ base Java must be installed in an HPFS partition.

For OS/390, MQ base Java is supplied as a downloadable MQSeries SupportPac[™], available from http://www.ibm.com/software/mqseries/.

For AS/400, MQ base Java can only be downloaded as a client.

The MQ base Java Version 5.1 files, documentation, and samples are installed in the directories shown in Table 2 and Table 5 on page 9.

Table 2. MQ base Java V 5.1 installation directories

langdir is the language directory for your installation

Platform	Files	Directory
AIX	code Documentation Samples	usr/mqm/java/lib usr/mqm/html/mqjava usr/mqm/samp/javaclnt/ <i>langdir</i>
HP-UX Solaris	code Documentation Samples	opt/mqm/java/lib opt/mqm/html/mqjava opt/mqm/samp/javaclnt/ <i>langdir</i>
OS/2 Windows NT	code Documentation Samples	<pre>install_dir\java\lib install_dir\html\mqjava\ install_dir\tools\javacInt\samples\langdir</pre>
OS/390	code Samples	install_dir/java/lib install_dir/samp/mqjava

Note: *install_dir* is the directory in which you chose to install MQ base Java

7

Installing MQ base Java V5.1

MQSeries Java is contained in the following Java .jar files:

com.ibm.mq.jar

This code includes support for all the connection options.

com.ibm.mq.iiop.jar

This code supports only the Visibroker connection.

com.ibm.mqbind.jar

This code supports only the bindings connection and is not supplied or supported on all platforms You are recommended not to use it in any new applications.

Notes:

- 1. **com.ibm.mq.iiop.jar** is supplied only on the Windows platform.
- 2. On OS/390, only the **com.ibm.mq.jar** file is supplied. This file supports the bindings connection to MQSeries from both UNIX System Services and CICS Transaction Server for OS/390.

After installation, you must update your CLASSPATH environment variable to include the MQSeries Java code and samples directories. Table 3 and Table 6 on page 10 show typical CLASSPATH settings for the various platforms

Table 3. Sample CLASSPATH statements for the client and server

Platform	Sample CLASSPATH	
AIX	CLASSPATH=jdk_dir/lib/classes.zip: /usr/mqm/java/lib/com.ibm.mq.jar: /usr/mqm/java/lib/com.ibm.mqbind.jar: /usr/mqm/java/lib: /usr/mqm/samp/javaclnt/lang_dir:	
HP-UX Solaris	CLASSPATH=jdk_dir/lib/classes.zip: /opt/mqm/java/lib/com.ibm.mq.jar: /opt/mqm/java/lib/com.ibm.mqbind.jar: /opt/mqm/java/lib /opt/mqm/samp/javacInt/lang_dir:	
OS/2	CLASSPATH=jdk_dir\lib\classes.zip; install_dir\java\lib\com.ibm.mq.jar; install_dir\java\lib\com.ibm.mqbind.jar; install_dir\java\lib; install_dir\tools\javacInt\samples\lang_dir;	
Windows NT	CLASSPATH=C:jdk_dir\lib\classes.zip; install_dir\java\lib\com.ibm.mq.jar; install_dir\java\lib\com.ibm.mq.iiop.jar; install_dir\java\lib\com.ibm.mqbind.jar; install_dir\java\lib\; install_dir\tools\javaclnt\samples\lang_dir;	
OS/390	CLASSPATH=/usr/lpp/J1.1/lib/classes.zip: install_dir/java/lib: install_dir/java/lib/com.ibm.mq.jar: install_dir/samp/mqjava	

jdk_dir is the directory in which the JDK is installed.
install_dir is the directory in which you chose to install MQSeries.
lang_dir is the language directory for your installation

Additional environment variables need to be updated on some platforms as shown in Table 4 on page 9 and Table 7 on page 10.

Iahla 1	Environmen	t variablec	tor client	and carvar
I avic +.		ı vanavicə	IUI UIIGIIL	allu selvel

Platform	Environment variable
AIX	LD_LIBRARY_PATH=/usr/mqm/lib
HP-UX	SHLIB_PATH=/opt/mqm/lib
Solaris	LD_LIBRARY_PATH=/opt/mqm/lib
OS/390	LIBPATH=install_dir/java/lib STEPLIB=hlq.SCSQAUTH:hlq.SQCSQANLE
Note: <i>hlq</i> is the high level qualifier for the MQSeries installation.	

Installing MQSeries classes for Java and MQSeries classes for Java Message Service (JMS)

This product is available for AIX, AS/400, HP-UX, Linux, Solaris, and Windows platforms. It contains:

• MQ base Java Version 5.1.2

• MQ JMS Version 1.1 (except AS/400 and Linux)

You can install MQ base Java Version 5.1.2 alone if you only want the latest versions of the MQ base Java classes, or both packages if you want to use MQ JMS applications.

Note: If you install the product and subsequently install or reinstall base MQSeries, make sure that you do not install the base MQ Java version 5.1 because this will cause your MQSeries Java support to be back level.

Table 5. Product installation directories

Platform	Files	Directory
AIX	code Documentation Samples	usr/mqm/java/lib usr/mqm/java/doc usr/mqm/java/samples
HP-UX and Solaris	code Documentation Samples	opt/mqm/java/lib opt/mqm/java/doc opt/mqm/java/samples
Windows 95, 98, 2000, and NT	code Documentation Samples	<pre>install_dir\lib install_dir\doc install_dir\samples</pre>
AS/400	code Documentation Samples	/QIBM/ProdData/mqm/java/lib /QIBM/ProdData/mqm/java/doc /QIBM/ProdData/mqm/java/samples
Linux	code Documentation Samples	<pre>install_dir/mqm/java/lib install_dir/mqm/java/doc install_dir/mqm/java/samples</pre>

Note

install_dir is the directory in which you chose to install the product. On Linux, this is likely to be /opt.

Table 6. Sample CLASSPATH statements for the product

Platform	Sample CLASSPATH
AIX	CLASSPATH=jdk_dir/lib/classes.zip: /usr/mqm/java/lib/com.ibm.mq.jar: /usr/mqm/java/lib: /usr/mqm/java/samples:
HP-UX and Solaris	CLASSPATH=jdk_dir/lib/classes.zip: /opt/mqm/java/lib/com.ibm.mq.jar: /opt/mqm/java/lib: /opt/mqm/java/samples:
Windows 95, 98, 2000, and NT	CLASSPATH=C:jdk_dir\lib\classes.zip; install_dir\lib\com.ibm.mq.iar; install_dir\lib\com.ibm.mq.iiop.jar; install_dir\lib\; install_dir\samples\;
AS/400	CLASSPATH=/QIBM/ProdData/mqm/java/lib/com.ibm.mq.jar: /QIBM/ProdData/mqm/java/lib: /QIBM/ProdData/mqm/java/samples:
Linux	CLASSPATH=jdk_dir/lib/classes.zip: install_dir/mqm/java/lib/com.ibm.mq.jar: install_dir/mqm/java/lib: install_dir/mqm/java/samples:
Note:	

jdk_dir is the directory in which the JDK is installed.

install_dir is the directory in which you chose to install the product.

If you have existing applications that have a dependency on the deprecated bindings package, com.ibm.mqbind, you also need to add the com.ibm.mqbind.jar file to your classpath.

Table 7. Environment variables for the product

Platform	Environment variable
AIX	LD_LIBRARY_PATH=/usr/mqm/java/lib
HP_UX	SHLIB_PATH=/opt/mqm/java/lib
Solaris	LD_LIBRARY_PATH=/opt/mqm/java/lib
Windows 95, 98, 2000, and NT	PATH=install_dir\lib
Note: <i>install_dir</i> is the installation directory for the product	

Note: In order to use the MQSeries bindings for Java on OS/400, you must ensure that the library QMQMJAVA is in your library list.

Web server configuration

If you install MQSeries Java on a Web server, you can download and run MQSeries Java applications on machines that do not have MQSeries Java installed locally. To make the MQSeries Java files accessible to your Web server, you must set up your Web server configuration to point to the directory where the client is installed. Consult your Web server documentation for details of how to configure this.

Web server configuration

Note: On OS/390, the installed classes do not support client connection and cannot be usefully downloaded to clients. However, jar files from another platform can be transferred to OS/390 and served to clients.

Web server configuration

Chapter 3. Using MQ base Java

This chapter describes how to configure your system to run the sample applet and application programs to verify your MQ base Java installation and how to modify the procedures to run your own programs.

The procedures depend on the connection option you want to use. Follow the instructions in the section that is appropriate for your requirements.

Using the sample applet to verify the TCP/IP client

An installation verification applet, mqjavac.html, is provided as part of MQ base Java. The applet can be used to verify the TCP/IP connected client mode of MQ base Java. (See also "Verifying with the sample application" on page 16.)

The applet connects to a given queue manager, exercises all the MQSeries calls, and produces diagnostic messages in the event of any failures.

The applet can be run from the applet viewer supplied with your JDK (v1.1.6 or later), or any Java 1.1.6 enabled browser (except for AS/400, see "Using the sample applet on AS/400"). When using the applet viewer you will be able to access a queue manager on any host. When using a Web browser, you will be able to access a queue manager only on the host from which the applet was loaded. This is your local machine if you have MQ base Java installed, or the machine on which your Web server is running if you download the applet from a Web server.

Note: When loading applets from a local installation, some Web browsers allow you to specify only the literal string "localhost" as the name of the host to connect to. Consult your Web browser documentation for further information.

In all cases, if the applet does not complete successfully, follow the advice given in the diagnostic messages and try to run the applet again.

Using the sample applet on AS/400

The OS/400 operating system does not have a native Graphical User Interface (GUI). To run the sample applet you need to use the Remote Abstract Window Toolkit for Java (AWT) or the Class Broker for Java (CBJ) on graphics capable hardware. The client can also be verified from the command line (see "Verifying with the sample application" on page 16).

Configuring your queue manager to accept client connections

Use the following procedures to configure your queue manager to accept incoming connection requests from the clients.

TCP/IP client

1. Define a server connection channel using the following procedures:

For platforms other than AS/400:

- a. Start your queue manager using the strmqm command
- b. Type runmgsc

Verifying client mode

to start the runmqsc program

c. Define a sample channel called JAVA.CHANNEL by typing: DEF CHL('JAVA.CHANNEL') CHLTYPE(SVRCONN) TRPTYPE(TCP) MCAUSER(' ') + DESCR('Sample channel for MQSeries Client for Java')

For the AS/400 platform:

- a. Start your queue manager using the STRMQM command
- b. Define a sample channel called JAVA.CHANNEL by typing: CRTMQMCHL CHLNAME(JAVA.CHANNEL) CHLTYPE(*SVRCN) MQMNAME(QMGRNAME) MCAUSERID(SOMEUSERID) TEXT('Sample channel for MQSeries Client for Java')

where QMGRNAME is the name of your queue manager and SOMEUSERID is an AS/400 user id with appropriate authority to the MQSeries resources.

2. Start a listener program with the following commands:

For OS/2 and NT operating systems:

Issue the command:

```
runmqlsr -t tcp [-m QMNAME] -p 1414
```

Note: If you use the default queue manager, the -m flag is not required.

Using VisiBroker for Java on the Windows NT operating system:

Start the IIOP server with the following command:

```
java com.ibm.mq.iiop.Server
```

Note: To stop the IIOP server, issue the following command: java com.ibm.mq.iiop.samples.AdministrationApplet shutdown

For UNIX operating systems:

Configure the inetd daemon, so that the inetd starts the MQSeries channels. See MQSeries Clients for instructions on how to do this.

For the OS/400 operating system:

Issue the command:

STRMOMLSR MOMNAME (QMGRNAME)

where QMGRNAME is the name of your queue manager.

Running from appletviewer

To use this method you must have the Java Developer's Kit (JDK) installed on your machine.

Local installation procedure

- 1. Change to your samples directory for your language
- 2. Type:

appletviewer mqjavac.html

Web server installation procedure:

Enter the command:

appletviewer http://Web.server.host/MQJavaclient/mqjavac.html

Notes:

1. On some platforms the command is 'applet', and not 'appletviewer'.

Verifying client mode

2. On some platforms, you may need to select 'Properties' from the 'Applet' menu at the top left of your screen, and then set 'Network Access' to 'Unrestricted'.

Using this technique you should be able to connect to any queue manager running on any host to which you have TCP/IP access.

Running from a Web browser

To run the applet from a Web browser, first copy the contents of the samples directory (for your chosen language) into the directory that contains the MQ base Java code. This is necessary because browsers may not make use of your local CLASSPATH setting and so require all the files used by the applet to be in a single directory tree.

Local installation procedure

Note: This method requires a Java 1.1 capable browser.

Open your copied version of the file mqjavac.html in your Web browser. The file open procedure varies from between browsers, but the function is usually found on the 'File' menu and is likely to be called 'open', or 'open page'.

Web server installation procedure

- 1. Configure your Web server so that it can serve files located in this directory. (Consult your Web server documentation for details on how to do this.)
- 2. Open the URL: http://Web.server.hostname/MQJavaclient/mqjavac.html

Note: Because of security restrictions imposed by your browser, you will be able to connect only to a queue manager running on the same host as the Web server.

Customizing the verification applet

Optional parameters are included in the mqjavac.html file. These parameters allow you to modify the applet to suit your requirements. Each parameter is defined in a line of HTML which looks like the following:

```
<!PARAM name="xxx" value="yyy">
```

To specify a parameter value, remove the initial exclamation mark, and edit the value as desired. The following parameters can be specified:

hostname

Prefills the hostname edit box with the supplied value.

port Prefills the port number edit box with the supplied value.

channel

Prefills the channel edit box with the supplied value.

queueManager

Prefills the queue manager edit box with the supplied value.

userID:

Uses the specified user ID when connecting to the queue manager.

password

Uses the specified password when connecting to the queue manager.

Verifying client mode

Causes MQ base Java to write a trace log. Use this option only at the trace direction of IBM[®] service.

Verifying with the sample application

An installation verification program MQIVP is supplied with MQ base Java. You can use this application to test all the connection modes of MQ base Java. The program prompts for a number of choices and data to determine which connection mode you want to verify. Use the following procedure to verify your installation:

1. If you want to test a client connection:

Configure your queue manager as described in "Configuring your queue manager to accept client connections" on page 13.

Note: Carry out the rest of the procedure on the client machine if you are testing a client connection. For a bindings connection it should be carried out on the MQSeries server machine.

- 2. Change to your samples directory.
- 3. Type

java MQIVP

The program tries to:

- a. Connect to, and disconnect from the named queue manager
- b. Open, put, get, and close the system default local queue
- c. Return a message if the operations are successful

Here is an example of the prompts and responses you may see. The actual prompts and your responses depend on your MQSeries network.

```
(1) Please enter the type of connection (MQSeries)
                                                                 : (MQSeries)
^{(2)}Please enter the IP address of the MQSeries server
                                                                : myhost
(3)Please enter the port to connect to
                                                               : (1414)
(3)Please enter the server connection channel name
                                                                : JAVA.CHANNEL
 Please enter the queue manager name
 Success: Connected to queue manager.
 Success: Opened SYSTEM.DEFAULT.LOCAL.QUEUE
 Success: Put a message to SYSTEM.DEFAULT.LOCAL.QUEUE
 Success: Got a message from SYSTEM.DEFAULT.LOCAL.QUEUE
 Success: Closed SYSTEM.DEFAULT.LOCAL.QUEUE
 Success: Disconnected from queue manager
 Tests complete -
 SUCCESS: This transport is functioning correctly.
 Press Enter to continue...
```

4. At prompt ⁽¹⁾:

Leave the default 'MQSeries'.

- 5. At prompt ⁽²⁾:
 - If you want to use TCP/IP connection, enter an MQSeries server hostname.
 - If you want to use native connection (bindings mode), leave the field blank. (Do not enter a name.)

Notes:

- 1. If you choose server connection, you do not see the prompts marked ⁽³⁾.
- 2. On OS/390 you do not see prompts (1), (2), or (3)
- 3. On OS/400 the command java MQIVP can only be run from the Qshell interactive interface (the Qshell is option 30 of OS/400, 5769-SS1). Alternatively, you can execute the application by using the CL command RUNJVA CLASS (MQIVP).

Sample application

4. In order to use the MQSeries bindings for Java on OS/400, you must ensure that the library QMQMJAVA is in your library list.

Using VisiBroker connectivity

If you are running with VisiBroker, the procedures described in "Configuring your queue manager to accept client connections" on page 13 are not required.

To test an installation using VisiBroker, use the procedures described in "Verifying with the sample application" on page 16, but at prompt (1), type VisiBroker using the exact case.

Using CICS Transaction Server for OS/390

- 1. Define the sample application program to CICS
- 2. Define a transaction to run the sample application
- 3. Put the queue manager name into the file used for standard input
- 4. Execute the transaction

The program output is placed in the files used for standard and error output.

Refer to CICS documentation for more information on running Java programs and setting the input and output files.

Running your own programs

To run your own Java applets or applications, use the procedures described for the verification programs, substituting your application name in place of 'mgjavac.html' or 'MQIVP'.

For information on writing MQ base Java applications and applets, see "Part 2. Programming with MQ base Java" on page 43.

Solving MQ base Java problems

If a program does not complete successfully, try running the installation verification applet or installation verification program, both of which are described in "Chapter 3. Using MQ base Java" on page 13, and follow the advice given in the diagnostic messages.

If you continue to have problems and need to contact the IBM service team, you may be asked to turn on the trace facility. The method of doing this depends on whether you are running the client or the bindings. Choose the appropriate section below to find the procedures for your system.

Tracing the sample applet

To run trace with the sample applet, edit the mqjavac.html file as follows:

```
In the line
<!PARAM name="trace" value="1">
```

remove the exclamation mark, and change the value from 1 to a number from 1 to 5 depending on the level of detail required. (The higher the number, the more information will be gathered.)

```
The line should then read:
<PARAM name="trace" value="n">
```

Tracing

where 'n' is a number between 1 and 5.

The trace output appears in the Java console or in your Web browser's Java log

Tracing the sample application

To trace the MQIVP program enter the following: java MQIVP -trace n

where 'n' is a number between 1 and 5, depending on the level of detail required. (The higher the number, the more information is gathered.)

For more information on using trace, and how to find and use the output on your platform, see MQSeries System Administration.

Tracing with CICS Transaction Server for OS/390

When using CICS Transaction Server for OS/390 it is not possible to supply command line arguments directly to the program. It is necessary to write a small wrapper program which invokes MQIVP.main() with the appropriate arguments.

Error messages

Here are some of the more common error messages that you may see:

Unable to identify local host IP address

The server is not connected to the network.

Recommended Action: Connect the server to the network and retry.

Unable to load file gatekeeper.ior

This failure can occur on a web server deploying VisiBroker applets, when the gatekeeper.ior file is not located in the correct place.

Recommended Action: Restart the VisiBroker Gatekeeper from the directory in which the applet is deployed. The gatekeeper file will be written to this directory.

Failure: Missing software, may be MQSeries, or VBROKER_ADM variable

This failure occurs in the MQIVP sample program if your Java software environment is incomplete.

Recommended Action: On the client, ensure that the VBROKER_ADM environment variable is set to address the VisiBroker for Java administration (adm) directory, and retry.

On the server, ensure that MQ base Java from MQSeries Version 5.1 is installed and retry.

NO IMPLEMENT

There is a communications problem involving VisiBroker Smart Agents.

Recommended Action: Consult your VisiBroker documentation.

COMM FAILURE

There is a communications problem involving VisiBroker Smart Agents.

Recommended Action: Use the same port number for all VisiBroker Smart Agents and retry. Consult your VisiBroker documentation.

MQRC_ADAPTER_NOT_AVAILABLE

If you get this error when you are trying to use Visibroker, it is likely that the JAVA class org.omg.CORBA.ORB cannot be found in the CLASSPATH.

Error messsages

Recommended action: Ensure that your CLASSPATH statement includes the path to the Visibroker vbjorb.jar and vbjapp.jar files.

MQRC_ADAPTER_CONN_LOAD_ERROR

If you see this error while running on OS/390, ensure that the MQSeries SCSQANLE, and SCSQAUTH datasets are in your STEPLIB statement.

Error messsages

Chapter 4. Using MQ JMS

This chapter describes the following tasks:

- Setting up your system to use the Test and sample programs
- Running the point-to-point Installation Verification Test (IVT) program to verify your MQSeries classes for Java Message Service (JMS) installation
- Running the sample Pub/Sub Installation Verification Test (PSIVT) program to verify your Pub/Sub installation
- Running your own programs

Post installation setup

To make all the necessary resources available to MQ JMS programs, the following system variables need to be updated:

Classpath

Successful operation of JMS programs requires a number of Java packages to be available to the JVM. These need to be specified on the classpath after the necessary packages have been obtained and installed.

Table 8 lists the classes that are required, and the package that they come from:

Class	Jar file	Notes
MQSeries JMS classes	com.ibm.mqjms.jar	Provided with MQ JMS in the java/lib directory
com.ibm.mq.MQMessage	com.ibm.mq.jar	Provided with MQSeries 5.1, in the java/lib subdirectory.
javax.jms.Message	jms.jar	Provided with MQ JMS in the java/lib directory
javax.naming.InitialContext	jndi.jar	Provided with MQ JMS in the java/lib directory
com/sun/jndi/toolkit/ComponentDirContext	providerutil.jar	Provided with MQ JMS in the java/lib directory
com.sun.jndi.ldap.LdapCtxFactory	ldap.jar	Provided with MQ JMS in the java/lib directory. (This is the default service used by the IVT. Other services may be specified using the -icf parameter.)

Environment variables

There are a number of scripts provided in the bin subdirectory of the MQ JMS installation. These are intended as convenient shortcuts for a number of common actions. Many of these scripts assume that there is an environment variable named MQ_JAVA_INSTALL_PATH defined which points to the directory in which MQ JMS is installed. Setting this variable isn't mandatory, but if it is not set, the scripts in the bin directory must be edited accordingly.

On Windows NT the classpath and new environment variable can be set using the **Environment** tab of the **System Properties**. On Unix they would normally be set

from each user's logon scripts. On any platform, you can choose to use scripts to maintain different classpaths and other environment variables for different projects.

Additional setup for Pub/Sub mode

Before the MQ JMS implementation of JMS Pub/Sub can be used, some additional setup is required:

Ensure the Broker is Running

To verify that the MQSeries Pub/Sub broker has been installed and is running, use the command:

dspmqbrk -m MY.QUEUE.MANAGER

where:

MY.QUEUE.MANAGER

is the name of the queue manager on which the broker is running.

If the broker is running, then a message similar to the following is displayed:

MQSeries message broker for queue manager MY.QUEUE.MANAGER running.

If the operating system reports that it cannot execute the dspmqbrk command, ensure that the MQSeries Pub/Sub broker has been installed properly.

If the operating system reports that the broker is not active, start it using the command:

strmgbrk -m MY.QUEUE.MANAGER

Create the MQ JMS System Queues

For the MQ JMS Pub/Sub implementation to work correctly, a number of system queues must be created. A script has been suppled in the bin subdirectory of the MQ JMS installation to assist with this task. To use the script, enter the following command:

runmqsc MY.QUEUE.MANAGER < MQJMS_PSQ.mqsc</pre>

If an error occurs, check that you have typed the queue manager name correctly, and verify that it is running.

Running the point-to-point IVT

This section describes the running of the point-to-point installation verification test program (IVT) that is supplied with MQ JMS.

The IVT attempts to verify the installation by connecting to the default queue manager on the local machine using the MQ JMS in bindings mode. It then sends a message to the SYSTEM.DEFAULT.LOCAL.QUEUE queue and reads it back again.

The program can be run in one of two possible modes.

Using JNDI lookup of administered objects

JNDI mode forces the program to obtain its administered objects (see "Administering JMS objects" on page 35 for a description of administered objects) from a JNDI namespace, which is the expected operation of JMS client applications. This invocation method has the same prerequisites as the administration tool (see "Chapter 5. Using the MQ JMS administration tool" on page 31).

With no JNDI lookup of administered objects

If the user does not wish to use JNDI, the administered objects can be created at run-time by running the IVT in no-JNDI mode. Since a JNDI based repository is relatively complex to set up, it is recommended that the IVT is first run without JNDI.

Point-to-point verification without JNDI

A script, named IVTRun on Unix or IVTRun.bat on Windows NT, is provided to run the IVT. This file is installed in the bin subdirectory of the installation.

```
To run the test without JNDI issue the following command:
```

IVTRun -nojndi

```
If the test completes successfully, output similar to the following should be seen:
```

```
5648-C60 (c) Copyright IBM Corp. 1999. All Rights Reserved.
MQSeries Classes for Java(tm) Message Service - Installation Verification Test
```

```
Creating a Connection
Creating a Session
Creating a Queue
Creating a QueueSender
Creating a QueueReceiver
Creating a TextMessage
Sending the message to SYSTEM.DEFAULT.LOCAL.QUEUE
Reading the message back again
```

Got message: Message Class: jms text JMSType: nu11 JMSDeliveryMode: 2 JMSExpiration: Θ

JMSMessageID: ID:414d5120716 JMSPriority:

d312020202020202020203000c43713400000

Creating a QueueConnectionFactory

JMSCorrelationID: null JMSTimestamp: 935592657000

JMSDestination: queue:///SYSTEM.DEFAULT.LOCAL.QUEUE

JMSReplyTo: null JMSRedelivered: false

JMS IBM Format:MQSTR JMS IBM PutApplType:11 JMSXGroupSeq:1 JMSXDeliveryCount:0 JMS IBM MsgType:8 JMSXUserID:kingdon

JMSXApplID:D:\jdk1.1.8\bin\java.exe

A simple text message from the MQJMSIVT program

Reply string equals original string

Closing QueueReceiver Closing QueueSender Closing Session Closing Connection IVT completed OK IVT finished

Point-to-point verification with JNDI

In order for the IVT to run correctly using JNDI, the following administered objects must be retrievable from a JNDI namespace.

- MQQueueConnectionFactory
- MQQueue

A script, named IVTSetup on Unix or IVTSetup.bat on Windows NT, is provided to automate the task of creating these objects. Enter the command:

IVTSetup

The script invokes the MQ JMS Administration tool (see "Chapter 5. Using the MQ JMS administration tool" on page 31) and creates the objects in a JNDI namespace.

Running the IVT

The MQQueueConnectionFactory is bound under the name ivtQCF (for LDAP, cn=ivtQCF). All the properties are default values:

```
TRANSPORT (BIND)
PORT (1414)
HOSTNAME (localhost)
CHANNEL (SYSTEM. DEF. SVRCONN)
VERSION(1)
CCSID(819)
TEMPMODEL (SYSTEM. DEFAULT. MODEL. QUEUE)
QMANAGER()
```

The MQQueue is bound under the name ivtQ (cn=ivtQ). The QUEUE property is given the value QUEUE (SYSTEM. DEFAULT. LOCAL. QUEUE). All other properties have default values:

```
PERSISTENCE (APP)
QUEUE (SYSTEM. DEFAULT. LOCAL. QUEUE)
EXPIRY (APP)
TARGCLIENT (JMS)
ENCODING (NATIVE)
VERSION(1)
CCSID(1208)
PRIORITY (APP)
QMANAGER()
```

When the administered objects have been created in the JNDI namespace, run the IVTRun (IVTRun.bat on Windows NT) script using the following command:

```
IVTRun [ -t ] [ -url <"providerURL"> [ -icf <initCtxFact> ] ]
```

where:

= turn tracing on (default: tracing off)

providerURL

= JNDI location of the administered objects. If the default initial context factory is in use, this is an LDAP URL of the form:

```
ldap://hostname.company.com/contextName
```

If a file system service provider is being used, (see initCtxFact below), the URL is of the form:

```
file://directorySpec
```

Note: The *providerURL* string should be enclosed in quotation marks (").

initCtxFact

= classname of initial context factory. The default is for an LDAP service provider, and has the value:

```
com.sun.jndi.ldap.LdapCtxFactory
```

If a file system service provider is being used, this parameter should be set

```
com.sun.jndi.fscontext.RefFSContextFactory
```

If the test completes successfully, output similar to that from the non-JNDI output should be seen, except that the 'create' QueueConnectionFactory and Queue lines should indicate retrieval of the object from JNDI instead, as shown in the following code fragment:

```
5648-C60 (c) Copyright IBM Corp. 1999. All Rights Reserved.
MQSeries Classes for Java(tm) Message Service - Installation Verification Test
```

Using administered objects, please ensure that these are available

```
Retrieving a QueueConnectionFactory from JNDI
Creating a Connection
Creating a Session
Retrieving a Queue from JNDI
Creating a QueueSender
. . .
```

Although not strictly necessary, it is good practice to remove objects created by the IVTSetup script from the INDI namespace the . A script called IVTTidy (IVTTidy.bat on Windows NT) is provided for this purpose.

IVT error recovery

If the test is not successful, the following notes may be helpful:

- For assistance with any error messages involving classpath, check that your classpath is set correctly as described in "Post installation setup" on page 21.
- If the IVT fails with a message 'failed to create MQQueueManager' with an additional message including the number 2059, this is an indication that MQSeries failed to connect to the default local queue manager on the machine on which the IVT was run. Check that the queue manager is running and that it is marked as the default queue manager.
- A message of 'failed to open MQ queue' indicates that a connection to the default queue manager was obtained, but that the 'SYSTEM.DEFAULT.LOCAL.QUEUE' could not be opened. This may indicate that the queue does not exist on your default queue manager, or that it is not enabled for PUT and GET. Add or enable the queue for the duration of the test.

The Publish/Subscribe Installation Verification Test

The Publish/Subscribe Installation Verification Test (PSIVT) is supplied in compiled form only, and can be found in the com.ibm.mq.jms package.

The PSIVT attempts to perform the following tasks:

- 1. Create a publisher, p, publishing on the topic MQJMS/PSIVT/Information
- 2. Create a subscriber, s, subscribing on the topic MQJMS/PSIVT/Information
- 3. Use p to publish a simple text message
- 4. Use s to receive a message waiting on its input queue

When the PSIVT is run, the message is published by the publisher and is received and displayed by the subscriber. The publisher publishes to the broker's default stream. The subscriber is non-durable, doesn't perform message selection, accepts messages from local connections, and performs a synchronous receive, waiting a maximum of 5 seconds for a message to arrive.

The PSIVT, like the IVT, may be run in either JNDI-mode or standalone-mode. JNDI mode uses JNDI to retrieve a TopicConnectionFactory and a Topic from a JNDI namespace. If JNDI is not used, these objects are created at runtime.

Pub/Sub verification without JNDI

A 'PSIVTRun' script named PSIVTRun (PSIVTRun.bat on Windows NT) is provided to run PSIVT. The file is installed in the bin subdirectory of the installation.

To run the test without JNDI issue the following command:

```
PSIVTRun -nojndi [-m <qmgr>] [-t]
where:
       turn tracing on (default: tracing off)
-nojndi
       JNDI lookup of the administered objects
-m <qmgr>
       specify queue manager to connect to.
If the test completes successfully, output similar to the following should be seen:
5648-C60 (c) Copyright IBM Corp. 1999. All Rights Reserved.
MQSeries Classes for Java(tm) Message Service
Publish/Subscribe Installation Verification Test
Creating a TopicConnectionFactory
Creating a Topic
Creating a Connection
Creating a Session
Creating a TopicPublisher
Creating a TopicSubscriber
Creating a TextMessage
Adding Text
Publishing the message to topic://MQJMS/PSIVT/Information
Waiting for a message to arrive...
Got message:
JMS Message class: jms_text
 JMSType:
                 nu11
 JMSDeliveryMode: 2
 JMSExpiration: 0
 JMSPriority:
                 4
 JMSMessageID:
                 ID:414d5120514d2e504f4c415249532e4254b7dc3753700000
 JMSTimestamp:
                 937232048000
 JMSDestination: topic
 ://MQJMS/PSIVT/Information
 JMSReplyTo:
                 nu11
 JMSRedelivered: false
 JMS IBM Format:MQSTR
 UNIQUE CONNECTION ID:937232047753
 JMS IBM PutApplType:26
 JMSXGroupSeq:1
 JMSXDeliveryCount:0
 JMS IBM MsgType:8
 JMSXUserID:hollingl
 JMSXApplID:QM.POLARIS.BROKER
A simple text message from the MQJMSPSIVT program
Reply string equals original string
Closing TopicSubscriber
Closing TopicPublisher
Closing Session
Closing Connection
PSIVT completed OK
PSIVT finished
```

Pub/Sub verification with JNDI

To run the PSIVT in INDI-mode, two administered objects must be retrievable from a JNDI namespace:

- A TopicConnectionFactory bound under the name ivtTCF
- A Topic bound under the name ivtT

These objects may be defined using the MQ JMS Administration Tool (see "Chapter 5. Using the MQ JMS administration tool" on page 31) using the following commands:

```
DEFINE TCF(ivtTCF)
```

```
to define the TopicConnectionFactory, and:
DEFINE T(ivtT) TOPIC(MQJMS/PSIVT/Information)
```

to define the Topic.

These definitions assume that a default queue manager is available, on which the broker is running. For details on configuring these objects to use a non-default queue manager, see "Administering JMS objects" on page 35. These objects should reside in a context pointed to by the -url command-line parameter described below.

To run the test using the JNDI, enter the following command:

```
PSIVTRun -url <purl> [-icf <initcf>] [-t]
```

where:

```
= turn tracing on (default: tracing off)
-t
```

-url <purl>

= specify the URL of the JNDI location in which the administered objects reside

-icf <initcf>

```
= specify the initialContextFactory for INDI
[com.sun.jndi.ldap.LdapCtxFactory]
```

If the test completes successfully, output similar to that from the non-JNDI output should be seen, except that the 'create' QueueConnectionFactory and Queue lines should indicate retrieval of the object from JNDI instead.

PSIVT error recovery

If the test is not successful, the following notes may be helpful:

If you see the message:

```
*** The broker is not running! Please start it using 'strmqbrk' ***
```

this indicates that the broker is installed on the target queue manager, but its control queue contains outstanding messages. This indicates that the broker is not running, and it should be started using the strmqbrk command. (See "Additional setup for Pub/Sub mode" on page 22.)

• If the following message is displayed:

```
Unable to connect to queue manager: <default>
```

ensure that your MQSeries system has configured a default queue manager.

• If the following message is displayed:

```
Unable to connect to queue manager: ...
```

ensure that the administered TopicConnectionFactory the PSIVT uses is configured with a valid queue manager name (or, if you are using the -nojndi option, you have supplied a valid queue manager using the -m option).

• If the following message is displayed:

Pub/Sub IVT

Unable to access broker control queue on queue manager: ... Please ensure the broker is installed on this queue manager

ensure that the administered TopicConnectionFactory the PSIVT uses is configured with the name of the queue manager on which the broker is installed (or, if you are using the -nojndi option, you have supplied a queue manager name using the -m option).

Running your own programs

For information on writing your own MQ JMS programs, see "Chapter 10. Writing MQ JMS programs" on page 143.

MQ JMS includes a utility file,runjms(runjms.bat on Windows NT) to help you to run programs that have been provided for you, or that you have written.

The utility provides default locations for the trace and log files and enables you to add any application runtime parameters that your application needs. As supplied, the script assumes that the environment variable MQ_JAVA_INSTALL_PATH has been set to the directory in which the MQ JMS is installed, and that the subdirectories trace and log within that directory are to be used for trace and log output. These are only suggested locations and the script can be edited to use any directory you choose.

Use the following command to run your application: runjms <classname of application> [application specific arguments]

For information on writing MQ JMS applications and applets, see "Part 3. Programming with MQ JMS" on page 141.

Solving problems

If a program does not complete successfully, try running the installation verification program, which is described in "Chapter 4. Using MQ JMS" on page 21, and follow the advice given in the diagnostic messages.

Tracing programs

The MQJMS trace facility is provided to assist IBM staff diagnose customer problems.

Trace is disabled by default since the output rapidly becomes large, and is unlikely to be of use to the customer under normal circumstances. If you are asked to provide trace output it can be enabled by setting the Java property MQJMS_TRACE_LEVEL to one of the following values:

off no tracing

on traces MQ JMS calls only

base traces both MQ JMS calls and the underlying MQ base Java calls

For example:

```
java -DMQJMS TRACE LEVEL=base MyJMSProg
```

By default, trace is output to a file named mqjms.trc in the current working directory. It can be redirected to a different directory using the Java property MQJMS TRACE DIR. For example:

```
java -DMQJMS TRACE LEVEL=base -DMQJMS TRACE DIR=/somepath/tracedir MyJMSProg
```

The runjms utility script sets these properties using environment variables MQJMS_TRACE_LEVEL and MQ_JAVA_INSTALL_PATH: as follows:

```
java -DMQJMS_LOG_DIR=%MQ_JAVA_INSTALL_PATH%\log
-DMQJMS-TRACE_DIR=%MQ_JAVA_INSTALL_PATH%\trace
-DMQJMS_TRACE_LEVEL=%MQJMS_TRACE_LEVEL% %1 %2 %3 %4 %5 %6 %7 %8 %9
```

This is only a suggestion and can be modified as required.

Logging

The MQ JMS log facility is provided to report serious problems, particularly those that may indicate configuration errors rather than programming errors. By default, log output is sent to the System.err stream, which usually appears on the stderr of the console in which the JVM is run.

The output may be redirected to a file using a Java property which specifies the new location, for example:

```
java -DMQJMS_LOG_DIR=/mydir/forlogs MyJMSProg
```

The utility script runjms in the bin directory of the MQJMS installation sets this property to

```
<MQ JAVA INSTALL PATH>/log
```

(Where MQ_JAVA_INSTALL_PATH is the path to your MQ JMS installation.) This is a suggestion, and can be modified as required.

When redirected to a file the log is output in a binary form. In order to view the log, the utility formatLog.bat on Windows NT) is provided to convert the file to plain text format. The utility is stored in the bin directory of your MQ JMS installation. Run the conversion as follows:

```
formatLog <inputfile> <outputfile>
```

Logging

Chapter 5. Using the MQ JMS administration tool

The administration tool enables administrators to define the properties of four types of MQ JMS object and to store them within a JNDI namespace. JMS clients can then retrieve these administered objects from the namespace using JNDI, and use them.

The JMS objects that can be administered by the tool are:

- MQQueueConnectionFactory
- MQTopicConnectionFactory
- MQQueue
- MQTopic

These objects are described in more detail in "Administering JMS objects" on page 35.

The tool also allows administrators to manipulate directory namespace subcontexts within the JNDI. See "Manipulating subcontexts" on page 34.

Invoking the Administration tool

The administration tool has a command line interface which can be used interactively or to start a batch process. The interactive mode provides a command prompt where administration commands can be entered. In the batch mode, the command to start the tool includes the name of a file which contains an administration command script.

To start the tool in interactive mode, enter the command: JMSAdmin [-t] [-v] [-cfg config_filename]

where:

InitCtx>

- **-t** Enables trace (default is trace off)
- -v Produces verbose output (default is terse output)

-cfg config_filename

The name of an alternative configuration file (see "Configuration" on page 32)

A command prompt is displayed indicating that the tool is ready to accept administration commands. This prompt initially appears as:

indicating that the current context (that is, the JNDI context to which all naming and directory operations currently refer) is the initial context defined in the PROVIDER_URL configuration parameter (see "Configuration" on page 32). As the user traverses the directory namespace, the prompt changes to reflect this, so that

To start the tool in batch mode, enter the command: JMSAdmin <test.scp

the current context is always displayed in the prompt.

Invoking the Administration tool

where *test.scp* is a script file containing administration commands (see "Administration commands" on page 33). The last command in the file must be the END command.

Configuration

The administration tool needs to be configured with values for the following three parameters:

INITIAL CONTEXT FACTORY

This indicates the service provider being used by the tool. There are currently three supported values for this property:

- com.sun.jndi.ldap.LdapCtxFactory (for LDAP)
- com.sun.jndi.fscontext.RefFSContextFactory (for file system context)
- com.ibm.ejs.ns.jndi.CNInitialContextFactory (to work with Websphere's CosNaming repository)

PROVIDER_URL

This indicates the URL of the session's initial context, the root of all JNDI operations carried out by the tool. Three forms of this property are currently supported:

- ldap://hostname/contextname (for LDAP)
- file:[drive:]/pathname (for file system context)
- iiop://hostname[:port] /[?TargetContext=ctx] (to access "base" Websphere CosNaming namespace

SECURITY_AUTHENTICATION

This indicates whether security credentials are passed over to your service provider by INDI. This parameter is used only if an LDAP service provider is being used. This property can currently take one of three values:

- none (anonymous authentication)
- simple (simple authentication)
- CRAM-MD5 (CRAM-MD5 authentication mechanism)

If a valid value is not supplied, then the property defaults to none. See "Security" on page 33 for more details about security with the administration tool.

These parameters are set in a configuration file, the name of which may be supplied with the -cfg command-line parameter, as described in "Invoking the Administration tool" on page 31. If no configuration filename is specified the tool attempts to load the default configuration file (JMSAdmin.config), looking first in the current directory, and then in the <MQ_JAVA_INSTALL_PATH>/bin directory. (Where MQ JAVA INSTALL PATH is the path to your MQ JMS installation.)

The configuration file is a plain-text file consisting of a set of key-value pairs, separated by an '=' as shown in the following example:

```
#Set the service provider
    INITIAL CONTEXT FACTORY=com.sun.jndi.ldap.LdapCtxFactory
#Set the initial context
    PROVIDER_URL=1dap://polaris/o=ibm_us,c=us
#Set the authentication type
    SECURITY AUTHENTICATION=none
```

(A '#' in the first column of the line indicates a comment, or a line that will not be used.)

The installation comes with a sample configuration file that is called JMSAdmin.config, and is found in the <MQ_JAVA_INSTALL_PATH>/bin directory. This file should be edited to suit the setup of your system.

Configuring for Websphere

The following configuration is required for the administration tool (or any client application that needs to do subsequent lookups) to work with Websphere's CosNaming repository:

- CLASSPATH must include Websphere's JNDI-related jar files:
 - For Websphere V3.02:
 <WSAppserver>\lib\ujc.jar
- PATH for Websphere V.3.5 must include: «WSAppserver»\jdk\jre\bin

where <WSAppserver> is the install path for Websphere.

Security

Administrators need to be aware of the effect of the SECURITY_AUTHENTICATION property described in "Configuration" on page 32.

- If this parameter is set to *none*, then no security credentials are passed to the service provider by JNDI and "anonymous authentication" is performed.
- If the parameter is set to either simple or CRAM-MD5, security credentials in the form of a user distinguished name (User DN) and password are passed through JNDI to the underlying service provider.

If security credentials are required, then the user will be prompted for these when the tool initializes.

Note: The text typed is echoed to the screen, and this includes the password. Care should therefore be taken to ensure that passwords are not disclosed to unauthorized users.

The tool does no authentication itself, the task is delegated to the LDAP server. It is the responsibility of the LDAP server administrator to set up and maintain access privileges to different parts of the directory. If authentication fails, then the tool displays an appropriate error message and terminates.

Administration commands

More detailed information about security and JNDI can be found in the documentation at Sun's Java website (http://java.sun.com). When the command prompt is displayed, the tool is ready to accept commands. Administration commands are generally of the following form:

verb [param] *

where *verb* is one of the administration verbs listed in Table 9 on page 34. All valid commands consist of at least one (and only one) verb, which appears at the beginning of the command in either its standard or short form.

The parameters a verb may take depend on the verb. For example, the END verb cannot take any parameters but the DEFINE verb may take anything between 1 and 20 parameters. Details of the verbs which take at least one parameter are discussed in later sections of this chapter.

Administration commands

Table 9. Administration verbs

Verb		Description	
Standard	Shortform		
ALTER	ALT	Change at least one of the properties of a given administered object	
DEFINE	DEF	Create and store an administered object, or create a new subcontext	
DISPLAY	DIS	Display the properties of one or more stored administered objects, or the contents of the current context	
DELETE	DEL	Remove one or more administered objects from the namespace, or remove an empty subcontext	
CHANGE	CHG	Alter the current context, allowing the user to traverse the directory namespace anywhere below the initial context (pending security clearance)	
СОРҮ	СР	Make a copy of a stored administered object, storing it under an alternative name	
MOVE	MV	Alter the name under which an administered object is stored	
END		Close the administration tool	

Verb names are not case sensitive.

Commands are usually terminated using the carriage return key, but this can be over-ridden by keying the '+' symbol directly before the carriage return. This allows the entering of multi-line commands as shown in the following example:

```
DEFINE Q(BookingsInputQueue) +
       QMGR(QM.POLARIS.TEST) +
      QUEUE(BOOKINGS.INPUT.QUEUE) +
      PORT(1415) +
      CCSID(437)
```

Lines beginning with one of the characters *,#, or / are treated as comments, or lines that should be ignored.

Manipulating subcontexts

The verbs CHANGE, DEFINE, DISPLAY and DELETE allow the user to manipulate directory namespace subcontexts and their use is described in Table 10.

Table 10. Syntax and description of commands used to manipulate subcontexts

Command syntax	Description
DEFINE CTX(ctxName)	Attempts to create a new child subcontext of the current context, having the name ctxName. Fails if there is a security violation, if the subcontext already exists, or if the name supplied is invalid.
DISPLAY CTX	Displays the contents of the current context. Administered objects are annotated with a, subcontexts with [D]. The Java type of each object is also displayed.
DELETE CTX(ctxName)	Attempts to delete the current context's child context having the name ctxName. Fails if the context is not found, is non-empty, or if there is a security violation.

Manipulating subcontexts

Table 10. Syntax and description of commands used to manipulate subcontexts (continued)

Command syntax	Description	
CHANGE CTX(ctxName)	Alters the current context, so that it now refers to the child context having the name ctxName. One of two special values of ctxName may be supplied: =UP which moves to the current context's parent =INIT which moves directly to the initial context Fails if the specified context does not exist, or if there is a	
	security violation.	

Administering JMS objects

This section describes the four types of objects the administration tool can handle. It includes details about each of their configurable properties and the verbs that can be used to manipulate them.

Object types

The four type of administered objects are shown in Table 11.

Table 11. The JMS object types that are handled by the administration tool

Object Type		Description
Java	Keyword	
MQQueueConnectionFactory	QCF	The MQSeries implementation of the JMS QueueConnectionFactory interface. This represents a factory object for creating connections in the point-to-point domain of JMS.
MQTopicConnectionFactory	TCF	The MQSeries implementation of the JMS TopicConnectionFactory interface. This represents a factory object for creating connections in the publish/subscribe domain of JMS.
MQQueue	Q	The MQSeries implementation of the JMS Queue interface. This represents a destination for messages in the point-to-point domain of JMS.
MQTopic	Т	The MQSeries implementation of the JMS Topic interface. This represents a destination for messages in the publish/subscribe domain of JMS.

The 'keyword' column indicates the strings that can be substituted for TYPE in the commands shown in Table 12 on page 36.

Verbs used with JMS objects

The verbs ALTER, DEFINE, DISPLAY, DELETE, COPY, and MOVE allow the user to manipulate administered objects in the directory namespace and their use is summarized in Table 12 on page 36.

Table 12. Syntax and description of commands used to manipulate administered objects

Command syntax	Description
ALTER TYPE(name) [property]*	Attempts to update the given administered object's properties with the ones supplied. Fails if there is a security violation, if the specified object cannot be found, or if the new properties supplied are invalid.
DEFINE TYPE(name) [property]*	Attempts to create an administered object of type TYPE with the supplied properties, and tries to store it under the name name in the current context. Fails if there is a security violation, if the supplied name is invalid or already exists, or if the properties supplied are invalid.
DISPLAY TYPE(name)	Displays the properties of the administered object of type TYPE, bound under the name name in the current context. Fails if the object does not exist, or if there is a security violation.
DELETE TYPE(name)	Attempts to remove the administered object of type TYPE, having the name name, from the current context. Fails if the object does not exist, or if there is a security violation.
COPY TYPE(nameA) TYPE(nameB)	Makes a copy of the administered object of type TYPE, having the name nameA, naming the copy nameB. This all occurs within the scope of the current context. Fails if the object to be copied does not exist, if an object of name nameB already exists, or if there is a security violation.
MOVE TYPE(nameA) TYPE(nameB)	Moves (renames) the administered object of type TYPE, having the name nameA, to nameB. This all occurs within the scope of the current context. Fails if the object to be moved does not exist, if an object of name nameB already exists, or if there is a security violation.

Creating objects

Objects are created and stored in a JNDI namespace using the following command syntax:

DEFINE TYPE(name) [property]*

That is, the DEFINE verb, followed by a TYPE(name) administered object reference, followed by zero or more properties (see "Properties" on page 37).

LDAP naming considerations

If you want to store your objects in an LDAP environment, their names must comply with certain conventions. One of these is that object and subcontext names must include a prefix such as cn= (common name), or ou= (organizational unit).

The administration tool simplifies the use of LDAP service providers by allowing the user to refer to object and context names without a prefix. If a prefix is not supplied, then the tool automatically adds a default prefix (currently cn=) to the name supplied by the user, as shown in the following example:

InitCtx> DEFINE Q(testQueue)

InitCtx> DISPLAY CTX

Contents of InitCtx

```
a cn=testQueue com.ibm.mq.jms.MQQueue

1 Object(s)
0 Context(s)
```

1 Binding(s), 1 Administered

Note that although the object name supplied (testQueue) is without a prefix, the tool automatically adds one to ensure compliance with the LDAP naming convention. Likewise, submitting the command DISPLAY Q(testQueue) also causes this prefix to be added.

You may need to configure your LDAP server to store Java objects. Information to assist with this configuration is provided in "Appendix C. LDAP server configuration for Java objects" on page 285.

Properties

A property consists of a name-value pair in the format: PROPERTY_NAME(property_value)

Property names are case-insensitive, and are restricted to the set of recognized names shown in Table 13. Valid property values depend on the property and are also indicated in the table.

Table 13. Property names and valid values

Property		Valid values (defaults in bold)	
Standard	Shortform		
DESCRIPTION	DESC	Any string	
TRANSPORT	TRAN	BIND - Connections use MQSeries bindings.CLIENT - Client connection is used	
CLIENTID	CID	Any string	
QMANAGER	QMGR	Any string	
HOSTNAME	HOST	Any string	
PORT		Any positive integer	
CHANNEL	CHAN	Any string	
CCSID	CCS	Any positive integer	
RECEXIT	RCX	Any string	
RECEXITINIT	RCXI	Any string	
SECEXIT	SCX	Any string	
SECEXITINIT	SCXI	Any string	
SENDEXIT	SDX	Any string	
SENDXITINIT	SDXI	Any string	
TEMPMODEL	TM	Any string	
BROKERVER	BVER	V1 - The broker contained in SupportPac ma0c is used.	
BROKERPUBQ	BPUB	Any string (default is SYSTEM.BROKER.DEFAULT.STREAM)	
BROKERQMGR	BQM	Any string	
BROKERCONQ	BCON	Any string	

Table 13. Property names and valid values (continued)

Property		Valid values (defaults in bold)	
Standard	Shortform		
EXPIRY	EXP	 APP - Expiry may be defined by the JMS application. UNLIM - No expiry occurs. Any positive integer representing expiry in milliseconds. 	
PRIORITY	PRI	 APP - Priority may be defined by the JMS application. QDEF - Priority takes the value of the queue default. Any integer in the range 0-9. 	
PERSISTENCE	PER	 APP - Persistence may be defined by the JMS application. QDEF - Persistence takes the value of the queue default. PERS - Messages are persistent. NON - messages are non-persistent. 	
TARGCLIENT	TC	 JMS - Client is a JMS application. MQ - Client is a non-JMS, traditional MQSeries application. 	
ENCODING	ENC	See "The ENCODING property" on page 40	
QUEUE	QU	Any string	
TOPIC	TOP	Any string	

Many of the properties are only relevant to a specific subset of the object types. Table 14 shows which property-object type combinations are valid, and brief descriptions of each property.

Table 14. The valid combinations of property and object type

Property	Valid	object ty	pes		Description
	QCF TCF Q T				
DESCRIPTION	Y	Y	Y	Y	A description of the stored object
TRANSPORT	Y	Y			Whether connections will use the MQ Bindings, or a client connection
CLIENTID	Y	Y			A string identifier for the client
QMANAGER	Y	Y	Y		The name of the queue manager to connect to
PORT	Y	Y			The port to connect to
HOSTNAME	Y	Y			The name of the host on which the queue manager resides
CHANNEL	Y	Y			The name of the channel being used
CCSID	Y	Y	Y	Y	The coded-character-set-ID in use on connections
RECEXIT	Y	Y			Fully-qualified class name of the receive exit being used
RECEXITINIT	Y	Y			Receive exit initialization string

Table 14. The valid combinations of property and object type (continued)

Property	Valid object types				Description
	QCF	TCF	Q	T	
SECEXIT	Y	Y			Fully-qualified class name of the security exit being used
SECEXITINIT	Y	Y			Security exit initialization string
SENDEXIT	Y	Y			Fully-qualified class name of the send exit being used
SENDEXITINIT	Y	Y			Send exit initialization string
TEMPMODEL	Y				Name of the model queue from which temporary queues are created
BROKERVER		Y			The version of the broker being used
BROKERPUBQ		Y			The name of the queue onto which published messages are put
BROKERQMGR		Y			The queue manager on which the broker is running
BROKERCONQ		Y			Broker's control queue name
EXPIRY			Y	Y	The period after which messages at a destination expire
PRIORITY			Y	Y	The priority for messages sent to a destination
PERSISTENCE			Y	Y	The persistence of messages sent to a destination
TARGCLIENT			Y	Y	Field indicates whether the MQSeries RFH2 format is used to exchange information with target applications
ENCODING			Y	Y	The encoding scheme used for this destination
QUEUE			Y		The underlying name of the queue representing this destination
TOPIC				Y	The underlying name of the topic representing this destination

Notes:

- 1. "Appendix A. Mapping between Administration tool properties and programmable properties" on page 281 shows the relationship between properties set by the tool and programmable properties.
- 2. The TARGCLIENT property indicates whether the MQSeries RFH2 format is used to exchange information with target applications.

The MQJMS_CLIENT_JMS_COMPLIANT constant indicates that the RFH2 format is used to send information. MQSeries JMS applications understand the RFH2 format; the MQJMS_CLIENT_JMS_COMPLIANT constant should be set when exchanging information with a target MQSeries JMS application.

The MQJMS_CLIENT_NONJMS_MQ constant indicates that the RFH2 format is not used to send information. This value is, typically, used for an existing MQSeries application (that is, one that does not handle RFH2).

Property dependencies

Some properties have dependencies on each other. This may mean, that supplying a property is meaningless unless another property has been set to a particular value. The two specific property groups where this can occur are Client properties and Exit initialization strings.

Client properties

If the TRANSPORT (CLIENT) property has not been explicitly set on a connection factory, then the transport used on connections provided by the factory is MQ Bindings. Consequently, none of the client properties on this connection factory can be configured. These are:

- HOST
- PORT
- CHANNEL
- CCSID
- RECEXIT
- RECEXITINIT
- SECEXIT
- SECEXITINIT
- SENDEXIT
- SENDEXITINIT

Attempting to set any of these properties without setting the TRANSPORT property to CLIENT causes an error.

Exit initialization strings

Setting of any of the exit initialization strings is invalid unless the corresponding exit name has been supplied. The exit initialization properties are:

- RECEXITINIT
- SECEXITINIT
- SENDEXITINIT

For example, specifying RECEXITINIT (myString) without specifying RECEXIT(some.exit.classname) causes an error.

The ENCODING property

The valid values that the ENCODING property can take are more complex than the rest of the properties. The encoding property is constructed from three sub-properties:

integer encoding

which is either normal or reversed

decimal encoding

which is either normal or reversed

floating-point encoding

which is either IEEE normal, IEEE reversed or System/390[®].

The ENCODING is expressed as a three-character string with the following syntax: $\{N|R\}\{N|R\}\{N|R|3\}$

where the first character represents integer encoding, the second decimal encoding, and the third *floating-point encoding*. This gives us a set of 12 possible values for the **ENCODING** property.

There is an additional value, the string NATIVE, which sets appropriate encoding values for the Java platform

The following examples show valid combinations for ENCODING:

ENCODING(NNR)
ENCODING(NATIVE)
ENCODING(RR3)

Sample error conditions

This section provides examples of the error conditions that may arise during object creation.

Unknown property

InitCtx/cn=Trash> DEFINE QCF(testQCF) PIZZA(ham and mushroom)
 Unable to create a valid object, please check the parameters supplied
 Unknown property: PIZZA

Invalid property for object

InitCtx/cn=Trash> DEFINE QCF(testQCF) PRIORITY(4)
 Unable to create a valid object, please check the parameters supplied
 Invalid property for a QCF: PRI

Invalid type for property value

InitCtx/cn=Trash> DEFINE QCF(testQCF) CCSID(english)
Unable to create a valid object, please check the parameters supplied
Invalid value for CCS property: English

Property value outside valid range

InitCtx/cn=Trash> DEFINE Q(testQ) PRIORITY(12)
Unable to create a valid object, please check the parameters supplied
Invalid value for PRI property: 12

Property clash - client/bindings

InitCtx/cn=Trash> DEFINE QCF(testQCF) HOSTNAME(polaris.hursley.ibm.com)
 Unable to create a valid object, please check the parameters supplied
 Invalid property in this context: Client-bindings attribute clash

Property clash - Exit initialization

InitCtx/cn=Trash> DEFINE QCF(testQCF) SECEXITINIT(initStr)
Unable to create a valid object, please check the parameters supplied
Invalid property in this context: ExitInit string supplied
without Exit string

Part 2. Programming with MQ base Java

Chapter 6. Introduction for programmers 45	Variables
Why should I use the Java interface? 45	Constructors
The MQSeries classes for Java interface 45	Methods
Java Developer's Kit 46	MQException
MQSeries classes for Java class library 46	Variables
	Constructors
Chapter 7. Writing MQ base Java programs 49	MQGetMessageOptions
Should I write applets or applications? 49	Variables
Connection differences	Constructors
Client connections	MQManagedObject 90
Bindings mode 50	Variables
Defining which connection to use 50	Constructors
Example code fragments 50	Methods
Example applet code 50	MQMessage
Changing the connection to use VisiBroker for	Variables
Java	Constructors
Example application code	Methods
Operations on queue managers	MQMessageTracker
Setting up the MQSeries environment 57	Variables
Connecting to a queue manager 57	MQProcess
Accessing queues and processes	Constructors
Handling messages	Methods
Handling errors	MQPutMessageOptions
Getting and setting attribute values 60	Variables
Multithreaded programs 61	Constructors
Writing user exits 61	MQQueue
Compiling and testing MQSeries classes for Java	Constructors
programs	Methods
Running MQSeries classes for Java applets 63	MQQueueManager 126
Running MQSeries classes for Java applications 63	Variables
Running MQSeries classes for Java applications	Constructors
under CICS Transaction Server for OS/390 63	Methods
Tracing MQSeries Java programs 63	MQC
	MQReceiveExit
Chapter 8. Environment-dependent behavior 65	Methods
Core details	MQSecurityExit
Restrictions and variations for core classes 66	Methods
Version 5 extensions operating in other	MQSendExit
environments	Methods
Chapter 9. The MQSeries classes for Java	
classes and interfaces	
MQChannelDefinition	
Variables	
Constructors	
MQChannelExit	
Variables	
Constructors	
MQDistributionList	
Constructors	
Methods	
MQDistributionListItem	
Variables	
Constructors	
MQEnvironment	

Chapter 6. Introduction for programmers

This chapter contains general information for programmers. For more detailed information about writing programs see "Chapter 7. Writing MQ base Java programs" on page 49.

Why should I use the Java interface?

The MQSeries classes for Java programming interface makes the many benefits of Java available to you as a developer of MQSeries applications:

- The Java programming language is **easy to use**. There is no need for header files, pointers, structures, unions, and operator overloading. Programs written in Java are easier to develop and debug than their C and C++ equivalents.
- Java is **object-oriented**. The object-oriented features of Java are comparable to those of C++, but there is no multiple inheritance. Instead, Java uses the concept of an interface.
- Java is inherently **distributed**. The Java class libraries contain a library of routines for coping with TCP/IP protocols like HTTP and FTP. Java programs can access URLs as easily as accessing a file system.
- Java is robust. Java puts a lot of emphasis on early checking for possible problems, dynamic (runtime) checking, and the elimination of situations that are error prone. Java uses a concept of references that eliminates the possibility of overwriting memory and corrupting data.
- Java is secure. Java is intended to be run in networked/distributed environments, and a lot of emphasis has been placed on security. Java programs cannot overrun their run-time stack, cannot corrupt memory outside of their process space, and when downloaded from the Internet cannot even read or write local files.
- Java programs are **portable**. There are no "implementation-dependent" aspects of the Java specification. The Java compiler generates an architecture neutral object file format. The compiled code is executable on many processors, as long as the Java run-time system is present.

If you write your application using MQSeries classes for Java, users can download the Java byte codes for your program (called *applets*) from the Internet and run them on their own machines. This means that users with access to your Web server can load and run your application with no prior installation needed on their machines. When an update to the program is required, you update the copy on the Web server and users automatically receive the latest version the next time they access the applet. This can significantly reduce the costs involved in installing and updating traditional client applications where a large number of desktops are involved. If you place your applet on a Web server that is accessible outside the corporate firewall, anyone on the Internet can download and use your application. This means that you can get messages into your MQSeries system from anywhere on the internet. This opens the door to building a whole new set of Internet accessible service, support and electronic commerce applications.

The MQSeries classes for Java interface

The procedural MQSeries application programming interface is built around the following verbs:

```
MQBACK, MQBEGIN, MQCLOSE, MQCMIT, MQCONN, MQCONNX,
MQDISC, MQGET, MQINQ, MQOPEN, MQPUT, MQPUT1, MQSET
```

These verbs all take, as a parameter, a handle to the MQSeries object on which they are to operate. Because Java is object-oriented, the Java programming interface turns this round. Your program consists of a set of MQSeries objects, which you act upon by calling methods on those objects, as in the following example.

Using the procedural interface, you disconnect from a queue manager using the call MQDISC(Hconn, CompCode, Reason), where Hconn is a handle to the queue manager.

In the Java interface, the queue manager is represented by an object of class MQQueueManager and you disconnect from it by calling the disconnect() method on that class.

```
// declare an object of type queue manager
MQQueueManager queueManager=new MQQueueManager();
// do something...
// disconnect from the queue manager
queueManager.disconnect();
```

Java Developer's Kit

Before you can compile any applets or applications that you write, you must have access to the Java Developers Kit (JDK) for your development platform. The JDK contains all the standard Java classes, variables, constructors, and interfaces on which the MQSeries classes for Java classes depend, and the tools required to compile and run the applets and programs on each supported platform.

MQSeries classes for Java requires JDK 1.1.6 or higher.

If you do not have the right JDK, go to the IBM Software Download Catalog which is available on the World Wide Web at location:

http://www.ibm.com/software/download

You can also develop applications using the JDK included with the integrated development environment of IBM Visual Age for Java.

If you wish to compile java applications on the AS/400 platform, you must first install:

- The AS/400 Developer Kit for Java, 5769-JV1
- The Qshell Interpreter, OS/400 (5769-SS1) Option 30

MQSeries classes for Java class library

MQSeries classes for Java is a set of Java classes that enable Java applets and applications to interact with MQSeries.

The following classes are provided:

- MQChannelDefinition
- MQChannelExit
- MQDistributionList
- MQDistributionListItem
- MQEnvironment
- MQException

MQSeries classes

- MQGetMessageOptions
- MQManagedObject
- MQMessage
- MQMessageTracker
- MQPutMessageOptions
- MQProcess
- MQQueue
- MQQueueManager

and the following Java interfaces:

- MQC
- MQReceiveExit
- MQSecurityExit
- MQSendExit

In Java, a *package* is a mechanism for grouping sets of related classes together. The MQSeries classes and interfaces are shipped as a Java package called com.ibm.mq. To include the MQSeries classes for Java package in your program, add the following line at the top of your source file:

import com.ibm.mq.*;

MQSeries classes

Chapter 7. Writing MQ base Java programs

To access MQSeries queues using MQSeries classes for Java, you write Java programs containing calls that put messages onto and get messages from MQSeries queues. The programs can take the form of Java *applets*, *servlets*, or Java *applications*.

This chapter provides information to assist with writing Java applets, servlets, and applications to interact with MQSeries systems. For details of individual classes, see "Chapter 9. The MQSeries classes for Java classes and interfaces" on page 71.

Should I write applets or applications?

Whether you write applets, servlets, or applications depends on the connection that you want to use and from where you want to run the programs.

The main differences between applets and applications are:

- Applets are run with an applet viewer or in a Web browser, servlets are run in a Web application server, and applications are run stand-alone.
- Applets can be downloaded from a Web server to a Web browser machine, but applications and servlets are not.

The following general rules apply:

- If you want to run your programs from machines that do not have MQSeries classes for Java installed locally, you should write applets.
- The native bindings mode of MQSeries classes for Java does not support applets. Therefore, if you want to use your programs in all connection modes, including the native bindings mode, you must write servlets or applications.

Connection differences

The way you program for MQSeries classes for Java has some dependencies on the connection modes you want to use.

Client connections

When MQSeries classes for Java is used as a client, it is similar to the MQSeries C client, but has the following differences:

- It supports only TCP/IP.
- It does not support connection tables.
- It does not read any MQSeries environment variables at startup.
- Information that would be stored in a channel definition and in environment variables is stored in a class called MQEnvironment, or can be passed as parameters when the connection is made.
- Error and exception conditions are written to a log specified in the MQException class. The default error destination is the Java console.

The MQSeries classes for Java clients do not support the MQBEGIN verb or fast bindings.

For general information on MQSeries clients see the MQSeries Clients book.

Connection differences

Note: When you use the VisiBroker connection, the userid and password settings in MQEnvironment are not forwarded to the MQSeries server. The effective userid is that which applies to the IIOP server.

Bindings mode

The bindings mode of MQSeries classes for Java differs from the client modes in the following ways:

- Most of the parameters provided by the MQEnvironment class are ignored
- The bindings support the MQBEGIN verb and fast bindings into the MQSeries queue manager

Note: MQSeries for AS/400 does not support the use of MQBEGIN to initiate Queue-manager-coordinated global units of work.

Defining which connection to use

The connection is determined by the setting of variables in the MQEnvironment class.

MQEnvironment.properties

This can contain the following key/value pairs:

- For client and bindings connections:
 - MQC.TRANSPORT PROPERTY, MQC.TRANSPORT MQSERIES
- For VisiBroker connections:

MQC.TRANSPORT PROPERTY, MQC.TRANSPORT VISIBROKER MQC.ORB PROPERTY, orb

MQEnvironment.hostname

Set the value of this variable follows:

- For client connections, set this to the hostname of the MQSeries server to which you want to connect
- For bindings mode, set this to null

Example code fragments

Two example code fragments are included in this section; Figure 1 on page 51 and Figure 2 on page 55. Each is written to use a particular connection with notes to describe the changes needed to use alternative connections.

Example applet code

The following code fragment demonstrates an applet that uses a TCP/IP connection to:

- 1. Connect to a queue manager
- 2. Put a message onto SYSTEM.DEFAULT.LOCAL.QUEUE
- 3. Get the message back

```
// Licensed Materials - Property of IBM
//
// 5639-C34
//
// (c) Copyright IBM Corp. 1995,1999
//
// -----
// MQSeries Client for Java sample applet
// This sample runs as an applet using the appletviewer and HTML file,
// using the command :-
        appletviewer MQSample.html
// Output is to the command line, NOT the applet viewer window.
// Note. If you receive MQSeries error 2 reason 2059 and you are sure your
// MQSeries and TCP/IP setup is correct,
// you should click on the "Applet" selection in the Applet viewer window
// select properties, and change "Network access" to unrestricted.
                             // Include the MQSeries classes for Java package
import com.ibm.mq.*;
public class MQSample extends java.applet.Applet
 private String hostname = "your_hostname";
                                               // define the name of your
                                               // host to connect to private String channel = "server_channel";
                                               // for client to use
                                               // Note. assumes MQSeries Server
                                               // is listening on the default
                                               // TCP/IP port of 1414
                                               // define name of queue
 private String qManager = "your Q manager";
                                               // manager object to
                                               // connect to.
 private MQQueueManager qMgr;
                                               // define a queue manager object
```

Figure 1. MQSeries classes for Java example applet (Part 1 of 3)

Example code

```
// When the class is called, this initialization is done first.
public void init()
   // Set up MQSeries environment
                                                // Could have put the
   MQEnvironment.hostname = hostname;
                                                // hostname & channel
   MQEnvironment.channel = channel;
                                                // string directly here!
   MQEnvironment.properties.put(MQC.TRANSPORT PROPERTY,//Set TCP/IP or server
                                MQC.TRANSPORT MQSERIES);//Connection
} // end of init
public void start()
  try {
    // Create a connection to the queue manager
    qMgr = new MQQueueManager(qManager);
    // Set up the options on the queue we wish to open...
    // Note. All MQSeries Options are prefixed with MQC in Java.
    int openOptions = MQC.MQOO_INPUT_AS_Q_DEF |
                      MQC.MQOO OUTPUT;
    \ensuremath{//} Now specify the queue that we wish to open, and the open options...
    MQQueue system default local queue =
            qMgr.accessQueue("SYSTEM.DEFAULT.LOCAL.QUEUE",
                             openOptions,
                             null,
                                             // default q manager
                             null,
                                             // no dynamic q name
                             null);
                                            // no alternate user id
     // Define a simple MQSeries message, and write some text in UTF format..
    MQMessage hello_world = new MQMessage();
    hello_world.writeUTF("Hello World!");
    // specify the message options...
    MQPutMessageOptions pmo = new MQPutMessageOptions(); // accept the defaults,
                                                           // same as
                                                           // MQPMO DEFAULT
                                                           // constant
```

Figure 1. MQSeries classes for Java example applet (Part 2 of 3)

```
// put the message on the queue
     system_default_local_queue.put(hello_world,pmo);
      // get the message back again...
      // First define a MQSeries message buffer to receive the message into..
     MQMessage retrievedMessage = new MQMessage();
     retrievedMessage.messageId = hello world.messageId;
     // Set the get message options..
     MQGetMessageOptions gmo = new MQGetMessageOptions(); // accept the defaults
                                                            // same as
                                                            // MQGMO DEFAULT
     // get the message off the queue..
     system default local queue.get(retrievedMessage, gmo);
      // And prove we have the message by displaying the UTF message text
     String msgText = retrievedMessage.readUTF();
     System.out.println("The message is: " + msgText);
     // Close the queue
     system default local queue.close();
     // Disconnect from the queue manager
     qMgr.disconnect();
    // If an error has occurred in the above, try to identify what went wrong.
    // Was it an MQSeries error?
    catch (MQException ex)
     System.out.println("An MQSeries error occurred : Completion code " +
                         ex.completionCode +
                         " Reason code " + ex.reasonCode);
    // Was it a Java buffer space error?
    catch (java.io.IOException ex)
     System.out.println("An error occurred whilst writing to the
     message buffer: " + ex);
 } // end of start
} // end of sample
```

Figure 1. MQSeries classes for Java example applet (Part 3 of 3)

Example code

Changing the connection to use VisiBroker for Java

Modify the line

```
MQEnvironment.properties.put (MQC.TRANSPORT_PROPERTY,
                             MQC.TRANSPORT_MQSERIES);
to
MQEnvironment.properties.put (MQC.TRANSPORT_PROPERTY,
                             MQC.TRANSPORT_VISIBROKER);
and add the following lines to initialize the ORB:
ORB orb=ORB.init(this,null);
MQEnvironment.properties.put(MQC.ORB_PROPERTY,orb);
```

You also need to add the following import statement to the beginning of the file: import org.omg.CORBA.ORB;

You do not need to specify port number or channel if you are using VisiBroker.

Example application code

The following code fragment demonstrates a simple application that uses bindings mode to:

- 1. Connect to a queue manager
- 2. Put a message onto SYSTEM.DEFAULT.LOCAL.QUEUE
- 3. Get the message back again

```
// Licensed Materials - Property of IBM
// 5639-C34
// (c) Copyright IBM Corp. 1995, 1999
// -----
// MQSeries classes for Java sample application
// This sample runs as a Java application using the command :- java MQSample
import com.ibm.mq.*;
                           // Include the MQSeries classes for Java package
import java.util.Hashtable;
                           // Required for properties
public class MQSample
 private String qManager = "your_Q_manager"; // define name of queue
                                        // manager to connect to.
 private MQQueueManager qMgr;
                                        // define a queue manager
                                         // object
 public static void main(String args[]) {
    new MQSample();
 public MQSample() {
  try {
     java.util.Hashtable properties;
     // Create a connection to the queue manager
     qMgr = new MQQueueManager(qManager);
     // Set up the options on the queue we wish to open...
     \ensuremath{//} Note. All MQSeries Options are prefixed with MQC in Java.
     int openOptions = MQC.MQOO INPUT AS Q DEF
                    MQC.MQOO OUTPUT;
```

Figure 2. MQSeries classes for Java example application (Part 1 of 2)

Example code

```
// Now specify the queue that we wish to open,
      // and the open options...
     MQQueue system default local queue =
              qMgr.accessQueue("SYSTEM.DEFAULT.LOCAL.QUEUE",
                               openOptions,
                               null,
                                               // default q manager
                               null,
                                              // no dynamic q name
                               null);
                                              // no alternate user id
     // Define a simple MQSeries message, and write some text in UTF format..
     MQMessage hello world = new MQMessage();
     hello world.writeUTF("Hello World!");
     // specify the message options...
     MQPutMessageOptions pmo = new MQPutMessageOptions(); // accept the // defaults,
                                                           // same as MQPMO DEFAULT
     // put the message on the queue
      system default local queue.put(hello world,pmo);
      // get the message back again...
      // First define a MQSeries message buffer to receive the message into..
     MQMessage retrievedMessage = new MQMessage();
     retrievedMessage.messageId = hello world.messageId;
      // Set the get message options...
     MQGetMessageOptions gmo = new MQGetMessageOptions(); // accept the defaults
                                                           // same as MQGMO DEFAULT
     // get the message off the queue...
      system default local queue.get(retrievedMessage, gmo);
      // And prove we have the message by displaying the UTF message text
     String msgText = retrievedMessage.readUTF();
      System.out.println("The message is: " + msgText);
      // Close the queue...
     system default local queue.close();
     // Disconnect from the queue manager
     qMgr.disconnect();
   // If an error has occurred in the above, try to identify what went wrong
   // Was it an MQSeries error?
    catch (MQException ex)
     System.out.println("An MQSeries error occurred : Completion code " +
                         ex.completionCode + " Reason code " + ex.reasonCode);
    // Was it a Java buffer space error?
    catch (java.io.IOException ex)
      System.out.println("An error occurred whilst writing to the message buffer: " + ex);
} // end of sample
```

Figure 2. MQSeries classes for Java example application (Part 2 of 2)

Operations on queue managers

This section describes how to connect to and disconnect from a queue manager using MQSeries classes for Java.

Setting up the MQSeries environment

Note: This step is not necessary when using MQSeries classes for Java in bindings mode. In that case, go directly to "Connecting to a queue manager". Before connecting to a queue manager using the client connection, you must take care to set up the MQEnvironment.

The "C" based MQSeries clients rely on environment variables to control the behavior of the MQCONN call. Because Java applets have no access to environment variables, the Java programming interface includes a class MQEnvironment, which allows you to specify the following details that are to be used during the connection attempt:

- · Channel name
- Hostname
- · Port number
- User ID
- · Password

To specify the channel name and hostname use the following code:

```
MQEnvironment.hostname = "host.domain.com";
MQEnvironment.channel = "java.client.channel";
```

This is equivalent to an MQSERVER environment variable setting of:

```
"java.client.channel/TCP/host.domain.com".
```

By default, the Java clients attempt to connect to an MQSeries listener at port 1414. To specify a different port, use the code:

```
MQEnvironment.port = nnnn;
```

The user ID and password default to blanks. To specify a non-blank user ID or password use the code:

```
MQEnvironment.userID = "uid"; // equivalent to env var MQ_USER_ID MQEnvironment.password = "pwd"; // equivalent to env var MQ_PASSWORD
```

Note: If you are setting up a connection using VisiBroker for Java, see "Changing the connection to use VisiBroker for Java" on page 54.

Connecting to a queue manager

You are now ready to connect to a queue manager by creating a new instance of the MQQueueManager class:

```
MQQueueManager queueManager = new MQQueueManager("qMgrName");
```

To disconnect from a queue manager, call the disconnect() method on the queue manager:

```
queueManager.disconnect();
```

Calling the disconnect method causes all open queues and processes that you have accessed through that queue manager to be closed. It is good programming

Queue manager operations

practice, however, to close these resources yourself when you have finished using them. You do this with the close() method.

The commit() and backout() methods on a queue manager replace the MQCMIT and MQBACK calls of the procedural interface.

Accessing queues and processes

Queues and process are accessed using the MQQueueManager class. The MQOD (object descriptor structure) has been collapsed into the parameters of these methods. For example, to open a queue on a queue manager "queueManager", use the following code:

The options parameter is the same as the Options parameter in the MQOPEN call.

The accessQueue method returns a new object of class MQQueue.

When you have finished using the queue, close it using the close() method, as in the following example:

```
queue.close();
```

With MQSeries classes for Java you can also create a queue using the MQQueue constructor. The parameters are exactly the same as for the accessQueue method, with the addition of a queue manager parameter. For example:

Constructing a queue object in this way enables you to write your own subclasses of MQQueue.

To access a process use the accessProcess method in place of accessQueue. This method does not have a *dynamic queue name* parameter since this does not apply to processes.

The accessProcess method returns a new object of class MQProcess.

When you have finished using the process object, close it using the close() method, as in the following example:

```
process.close();
```

With MQSeries classes for Java you can also create a process using the MQProcess constructor. The parameters are exactly the same as for the accessProcess method, with the addition of a queue manager parameter. Constructing a process object in this way enables you to write your own subclasses of MQProcess.

Handling messages

You put messages onto queues using the put() method of the MQQueue class, and you get messages from queues using the get() method of the MQQueue class. Unlike the procedural interface, where MQPUT and MQGET put and get arrays of bytes, the Java programming language puts and gets instances of the MQMessage class. The MQMessage class encapsulates the data buffer that contains the actual message data, together with all the MQMD parameters that describe that message.

To build a new message, create a new instance of the MQMessage class, and use the writeXXX methods to put data into the message buffer.

When the new message instance is created, all the MQMD parameters are automatically set to their default values, as defined in the MQSeries Application Programming Reference. The put() method of MQQueue also takes an instance of the MQPutMessageOptions class as a parameter. This class represents the MQPMO structure. The following example shows the creation of a message and putting it onto a queue:

```
// Build a new message containing my age followed by my name
MQMessage myMessage = new MQMessage();
myMessage.writeInt(25);

String name = "Wendy Ling";
myMessage.writeInt(name.length());
myMessage.writeBytes(name);

// Use the default put message options...
MQPutMessageOptions pmo = new MQPutMessageOptions();

// put the message!
queue.put(myMessage,pmo);
```

The get() method of MQQueue returns a new instance of MQMessage, which represents the message just taken from the queue. It also takes an instance of the MQGetMessageOptions class as a parameter. This class represents the MQGMO structure.

There is no need to specify a maximum message size because get() method automatically adjusts the size of its internal buffer to fit the incoming message. Use the readXXX methods of the MQMessage class to access the data in the returned message.

The following example shows how to get a message from a queue:

```
// Get a message from the queue
MQMessage theMessage = new MQMessage();
MQGetMessageOptions gmo = new MQGetMessageOptions();
queue.get(theMessage,gmo); // has default values
// Extract the message data
int age = theMessage.readInt();
int strLen = theMessage.readInt();
byte[] strData = new byte[strLen];
theMessage.readFully(strData,0,strLen);
String name = new String(strData,0);
```

The number format used by the read and write methods can be altered by setting the *encoding* member variable.

Handling messages

The character set to use for reading and writing strings can be altered by setting the characterSet member variable.

See "MQMessage" on page 93 for more details.

Note: Using the writeUTF() method of MQMessage automatically encodes the length of the string as well as the Unicode bytes it contains. When your message is to be read by another Java program (using readUTF()), this is the simplest way to send string information.

Handling errors

Methods in the Java interface do not return a completion code and reason code. Instead, they throw an exception whenever the completion code and reason code resulting from an MQSeries call are not both zero. This simplifies the program logic so that you do not have to check the return codes after each call to MQSeries. You can decide at which point in your program you want to deal with the possibility of failure by surrounding your code with 'try' and 'catch' blocks, as in the following example:

```
myQueue.put(messageA,putMessageOptionsA);
myQueue.put(messageB,putMessageOptionsB);
catch (MQException ex) {
// This block of code is only executed if one of
// the two put methods gave rise to a non-zero
// completion code or reason code.
System.out.println("An error occurred during the put operation:" +
                          "CC = " + ex.completionCode +
                          "RC = " + ex.reasonCode);
```

Getting and setting attribute values

For many of the common attributes, the classes MQManagedObject, MQQueue, MQProcess, and MQQueueManager contain getXXX() and setXXX() methods which allow you to get and set their attribute values. Note that for MQQueue, the methods will work only if you specify the appropriate 'inquire' and 'set' flags when you open the queue.

For less common attributes, the MQQueueManager, MQQueue, and MQProcess classes all inherit from a class called MQManagedObject. This class defines the inquire() and set() interfaces.

When you create a new queue manager object using the *new* operator, it is automatically opened for 'inquiry'. When you access a process object using the accessProcess() method, it is automatically opened for 'inquiry'. When you access a queue object using the accessQueue() method, it is not automatically opened for either 'inquire' or 'set' operations, because automatically adding these options can cause problems with some types of remote queues. To use the inquire, set, and getXXX/setXXX methods on a queue, you must specify the appropriate 'inquire' and 'set' flags in the openOptions parameter of the accessQueue() method.

The inquire and set methods take three parameters:

- selectors array
- intAttrs array
- charAttrs array

Using attribute values

There is no need for the SelectorCount, IntAttrCount and CharAttrLength parameters found in MQINQ, because the length of an array in Java is always known. The following example shows how to make an inquiry on a queue:

```
// inquire on a queue
final static int MQIA_DEF_PRIORITY = 6;
final static int MQCA_Q_DESC = 2013;
final static int MQ_Q_DESC_LENGTH = 64;
int[] selectors = new int[2];
int[] intAttrs = new int[1];
byte[] charAttrs = new byte[MQ_Q_DESC_LENGTH]
selectors[0] = MQIA_DEF_PRIORITY;
selectors[1] = MQCA_Q_DESC;
queue.inquire(selectors,intAttrs,charAttrs);
System.out.println("Default Priority = " + intAttrs[0]);
System.out.println("Description : " + new String(charAttrs,0));
```

Multithreaded programs

Multithreaded programs are hard to avoid in Java. Consider a simple program that connects to a queue manager and opens a queue at startup. The program displays a single button on the screen and, when the button is pressed, it fetches a message from the queue.

Because the Java runtime environment is inherently multithreaded, your application initialization will take place in one thread, and the code that is executed in response to the button press executes in a separate thread (the user interface thread).

With the "C" based MQSeries client this would cause a problem, since handles cannot be shared across multiple threads. MQSeries classes for Java relaxes this constraint, allowing a queue manager object (and its associated queue and process objects) to be shared across multiple threads.

The implementation of MQSeries classes for Java ensures that, for a given connection (queue manager object instance), all access to the target MQSeries queue manager is synchronized. This means that a thread wishing to issue a call to a queue manager is blocked until all other calls in progress for that connection have completed. If you require simultaneous access to the same queue manager from within your program, create a new queue manager object for each thread requiring concurrent access. (This is equivalent to issuing a separate MQCONN call for each thread.)

Note: In the CICS Transaction Server for OS/390 environment, only the main (first) thread is allowed to issue CICS or MQSeries calls. It is therefore not possible to share MQQueueManager or MQQueue objects between threads in this environment, or to create a new MQQueueManager on a child thread.

Writing user exits

MQSeries classes for Java allows you to provide your own send, receive, and security exits.

Writing exits

To implement an exit, you define a new Java class that implements the appropriate interface. There are three exit interfaces defined in the MQSeries package:

- MQSendExit
- MQReceiveExit
- MQSecurityExit

The following sample defines a class that implements all three:

```
class MyMQExits implements MQSendExit, MQReceiveExit, MQSecurityExit {
 // This method comes from the send exit
 public byte[] sendExit(MQChannelExit channelExitParms,
                         MQChannelDefinition channelDefParms,
                         byte agentBuffer[])
     // fill in the body of the send exit here
  // This method comes from the receive exit
 public byte[] receiveExit(MQChannelExit channelExitParms,
                            MQChannelDefinition channelDefParms,
                            byte agentBuffer[])
     // fill in the body of the receive exit here
 // This method comes from the security exit
 public byte[] securityExit(MQChannelExit channelExitParms,
                             MQChannelDefinition channelDefParms,
                             byte agentBuffer[])
     // fill in the body of the security exit here
```

Each exit is passed an MQChannelExit and an MQChannelDefinition object instance. These objects represent the MQCXP and MQCD structures defined in the procedural interface.

The agentBuffer parameter contains the data that is about to be sent (in the case of the send exit), or has just been received (in the case of the receive and security exits). There is no need for a length parameter, because the expression agentBuffer.length tells you the length of the array.

For the Send and Security exits, your exit code should return the byte array that you wish to be sent to the server. For a Receive exit, your code should return the modified data that you wish to be interpreted by the MQSeries classes for Java.

```
The simplest possible exit body is:
 return agentBuffer;
```

If your program is to run as a downloaded Java applet, note that under the security restrictions placed on it you will not be able to read or write any local files. If your exit needs a configuration file, you can place the file on the web and use the java.net.URL class to download it and examine its contents.

Compiling and testing MQSeries classes for Java programs

Before compiling MQSeries classes for Java programs you must ensure that your MQSeries classes for Java installation directory is in your CLASSPATH environment variable, as described in "Chapter 2. Installation procedures" on page 7.

To compile a class "MyClass.java", use the command: javac MyClass.java

Running MQSeries classes for Java applets

If you are writing an applet (subclass of java.applet.Applet), you must create an HTML file referencing your class before you can run it. A sample HTML file might look as follows:

```
<html>
<body>
<applet code="MyClass.class" width=200 height=400>
</applet>
</body>
</html>
```

Run your applet either by loading this HTML file into a Java enabled web browser, or by using the appletviewer that comes with the Java Development Kit (JDK).

To use the applet viewer, enter the command: appletviewer myclass.html

Running MQSeries classes for Java applications

If you are writing an application (a class that contains a main() method), using either the client or the bindings, run your program using the Java interpreter. Use the command:

java MyClass

Note: The '.class' extension is omitted from the class name.

Running MQSeries classes for Java applications under CICS Transaction Server for OS/390

To run a Java application as a transaction under CICS, you must:

- 1. Define the application and transaction to CICS using the supplied CEDA transaction.
- 2. Ensure that the MQSeries CICS adapter is installed in your CICS system. (See MQSeries for OS/390 System Management Guide for details.)
- **3**. Ensure that the JVM environment specified in the DHFJVM parameter of your CICS startup JCL includes appropriate CLASSPATH and LIBPATH entries.
- 4. Initiate the transaction using any of your normal processes.

For more information on running CICS Java transactions, refer to your CICS system documentation.

Tracing MQSeries Java programs

MQSeries classes for Java includes a trace facility, which can be used to produce diagnostic messages if you suspect there might be a problem with the code. (You will normally need to use this facility only at the request of IBM service.)

Tracing

Tracing is controlled by the enableTracing and disableTracing methods of the MQEnvironment class. For example:

```
MQEnvironment.enableTracing(2);
                                 // trace at level 2
                                // these commands will be traced
MQEnvironment.disableTracing(); // turn tracing off again
```

The trace is written to the Java console (System.err).

If your program is an application, or you are running it from your local disk using the appletviewer command, you also have the option of redirecting the trace output to a file of your choice. The following code fragment shows an example of how to make the redirection to a file called myapp.trc:

```
import java.io.*;
try {
 FileOutputStream
 traceFile = new FileOutputStream("myapp.trc");
 MQEnvironment.enableTracing(2,traceFile);
catch (IOException ex) {
 // couldn't open the file,
 // trace to System.err instead
 MQEnvironment.enableTracing(2);
```

There are 5 different levels of tracing:

- 1. Provides entry, exit and exception tracing
- 2. Provides parameter information in addition to 1
- 3. Provides transmitted and received MQSeries headers and data blocks in addition to 2
- 4. Provides transmitted and received user message data in addition to 3
- 5. Provides tracing of methods in the Java Virtual Machine in addition to 4

To trace methods in the Java Virtual Machine with trace level 5, issue the command java_g in place of java to run an application, or appletviewer_g instead of appletviewer to run an applet.

Notes:

- 1. java g is not supported for High Performance Java (HPJ) applications on OS/390.
- 2. java g is not supported on OS/400, but similar function is provided by using OPTION(*VERBOSE) on the RUNJVA command.

Chapter 8. Environment-dependent behavior

This chapter describes the behavior of the Java classes in the various environments in which they can be used. The MQSeries classes for Java classes allow you to create applications that can be used in the following environments:

- 1. MQSeries Client for Java connected to an MQSeries V2.x server
- 2. MQSeries Client for Java connected to an MQSeries V5 server
- 3. MQSeries Bindings for Java executing on an MQSeries V5 server
- MQSeries Bindings for Java executing on an MQSeries for MVS/ESA[™] V1.2 server
- 5. MQSeries Bindings for Java executing on an MQSeries for MVS/ESA V1.2 server with CICS Transaction Server for OS/390 Version 1.3

In all cases the MQSeries classes for Java code makes use of services provided by the underlying MQSeries server. There are differences in the level of function (for example MQSeries V5 provides a superset of the function of V2), and in terms of behavior of some of the API calls and options. The differences in behavior are mainly minor, and mostly occur between the OS/390 (MQSeries for MVS/ESA) servers and the servers on other platforms.

MQSeries classes for Java provides a 'core' of classes, which provide consistent function and behavior in all the environments, and 'V5 extensions', which are designed for use only in environments 2 and 3. The core and extensions are documented below.

Core details

MQSeries classes for Java contains the following core of classes, which can be used in all environments with only the minor variations listed in "Restrictions and variations for core classes" on page 66.

- MQEnvironment
- MQException
- MQGetMessageOptions

Excluding:

- MatchOptions
- GroupStatus
- SegmentStatus
- Segmentation
- MQManagedObject

Excluding:

- inquire()
- set()
- MQMessage Excluding:
 - groupId
 - messageFlags
 - messageSequenceNumber
 - offset
 - originalLength

Core details

- MQPutMessageOptions
 - Excluding:
 - knownDestCount
 - unknownDestCount
 - invalidDestCount
 - recordFields
- MQProcess
- MQQueue
- MQQueueManager

Excluding:

- begin()
- accessDistributionList()
- MQC

Notes:

- 1. Some constants are not included in the core (see "Restrictions and variations for core classes" for details), and you should not use them in completely portable programs.
- 2. Some platforms do not support all connection modes. On these platforms you can use only the core classes and options that relate to the supported modes. (See Table 1 on page 4.)

Restrictions and variations for core classes

Although the core classes generally behave consistently across all environments, there are some minor restrictions and variations which are documented in Table 15.

Apart from these documented variations, the core classes give consistent behavior across all environments, even if the equivalent MQSeries classes normally have environment differences. In general, the behavior will be that expected in environments 2 and 3.

Table 15. Core classes restrictions and variations

Class or element	Restrictions and variations
MQGMO_LOCK MQGMO_UNLOCK MQGMO_BROWSE_MSG_UNDER_CURSOR	Cause MQRC_OPTIONS_ERROR when used in environments 4 or 5.
MQPMO_NEW_MSG_ID MQPMO_NEW_CORREL_ID MQPMO_LOGICAL_ORDER	Give errors except in environments 2 and 3. (See V5 extensions.)
MQGMO_SYNCPOINT_IF_PERSISTENT MQGMO_LOGICAL_ORDER MQGMO_COMPLETE_MESSAGE MQGMO_ALL_MSGS_AVAILABLE MQGMO_ALL_SEGMENTS_AVAILABLE	Give errors except in environments 2 and 3. (See V5 extensions.)
MQGMO_MARK_SKIP_BACKOUT	Causes MQRC_OPTIONS_ERROR except in environment 4 and 5.
MQCNO_FASTPATH_BINDING	Supported only in environment 3. (See V5 extensions.)
MQPMRF_* fields	Supported only in environments 2 and 3.

Table 15. Core classes restrictions and variations (continued)

Class or element	Restrictions and variations
Putting a message with MQQueue.priority > MaxPriority	Rejected with MQCC_FAILED and MQRC_PRIORITY_ERROR in environments 4 and 5. Other environments accept it with the warnings MQCC_WARNING and MQRC_PRIORITY_EXCEEDS_MAXIMUM and treat the message as if it were put with MaxPriority.
BackoutCount	Environments 4 and 5 return a maximum backout count of 255, even if the message has been backed out more than 255 times.
Default dynamic queue name	CSQ.* for environments 4 and 5. AMQ.* for other systems.
MQMessage.report options: MQRO_EXCEPTION_WITH_FULL_DATA MQRO_EXPIRATION_WITH_FULL_DATA MQRO_COA_WITH_FULL_DATA MQRO_COD_WITH_FULL_DATA MQRO_DISCARD_MSG	Not supported if a report message is generated by an OS/390 queue manager, although they may be set in all environments. This issue affects all Java environments, because the OS/390 queue manager could be distant from the Java application. Avoid relying on any of these options if there is a chance that an OS/390 queue manager could be involved.
MQQueueManager.commit() and MQQueueManager.backout()	In environment 5 these methods return MQRC_ENVIRONMENT_ERROR. In this environment applications should use the JCICS task synchronization methods: com.ibm.cics.server.Task.commit(), and com.ibm.cics.server.Task.rollback().
MQQueueManager constructor	In environments 4 and 5, if the options present in MQEnvironment (and the optional properties argument) imply a client connection, the constructor fails with MQRC_ENVIRONMENT_ERROR. In environments 4 and 5, the constructor may also return MQRC_CHAR_CONVERSION_ERROR. Ensure that the National Language Resources component of the OS/390 Language Environment® is installed. In particular, ensure that conversions are available between the IBM-1047 and ISO8859-1 code pages. In environments 4 and 5, the constructor may also return MQRC_UCS2_CONVERSION_ERROR. The MQSeries classes for Java attempt to convert from Unicode to the queue manager code page, and default to IBM-500 if a specific code page is unavailable. Ensure that you have appropriate conversion tables for Unicode, which should be installed as part of the OS/390 C/C++ optional feature, and ensure that the Language Environment can locate the tables. See the OS/390 C/C++ Programming Guide, SC09-2362, for more information about enabling UCS-2 conversions.

Version 5 extensions operating in other environments

MQSeries classes for Java contains the following functions specifically designed to use the API extensions introduced in MQSeries V5. These functions operate as designed only in environments 2 and 3. This topic describes how they can be expected to behave in other environments.

V5 extensions

MQQueueManager constructor option

An optional integer argument is included in the MQQueueManager constructor. This maps onto the MQI's MQCNO.options field, and is used to switch between normal and fastpath connection. This extended form of the constructor is accepted in all environments, provided that the only options used are MQCNO_STANDARD_BINDING or MQCNO_FASTPATH_BINDING. Any other options cause the constructor to fail with MQRC_OPTIONS_ERROR. The fastpath option MQC.MQCNO_FASTPATH_BINDING is only honored when used in the MQSeries V5 bindings (environment 3). If it is used in any other environment, it is ignored.

MQQueueManager.begin() method

This can be used only in environment 3. In any other environment it fails with MQRC_ENVIRONMENT_ERROR. MQSeries for AS/400 does not support the use of the begin() method to initiate Queue-managercoordinated global units of work.

MQPutMessageOptions options.

The following flags may be set into the MQPutMessageOptions options fields in any environment, but if used with a subsequent MQQueue.put() in any environment other than 2 or 3, the put() fails with MORC OPTIONS ERROR:

- MQPMO NEW MSG ID
- MQPMO NEW CORREL ID
- MQPMO_LOGICAL_ORDER

MQGetMessageOptions options.

The following flags may be set into the MQGetMessageOptions options fields in any environment, but if used with a subsequent MQQueue.get() in any environment other than 2 or 3, the get() fails with MQRC_OPTIONS_ERROR:

- MQGMO_SYNCPOINT_IF_PERSISTENT
- MQGMO_LOGICAL_ORDER
- MQGMO_COMPLETE_MESSAGE
- MQGMO_ALL_MSGS_AVAILABLE
- MQGMO_ALL_SEGMENTS_AVAILABLE

MQGetMessageOptions fields

Values may be set into the following fields, regardless of the environment, but if the MQGetMessageOptions used on a subsequent MQQueue.get() is found to contain non-default values when running in any environment other than 2 or 3, the get() fails with MQRC_GMO_ERROR. This means that in environments other than 2 or 3, these fields will always be set to their initial values after every successful get().

- MatchOptions
- GroupStatus
- SegmentStatus
- Segmentation

Distribution Lists

The following classes are used to create Distribution Lists:

- MQDistributionList
- MQDistributionListItem
- MQMessageTracker

You can create and populate MQDistributionList and MQDistributionListItems in any environment, but you can only create and open MQDistributionList successfully in environments 2 and 3. An attempt to create and open one in any other environment is rejected with MQRC_OD_ERROR.

MQPutMessageOptions fields

Four fields in MQPMO are rendered as the following member variables in the MQPutMessageOptions class:

- knownDestCount
- unknownDestCount
- invalidDestCount
- recordFields

Although primarily intended for use with distribution lists, the MQSeries V5 server also fills in the DestCount fields after an MQPUT to a single queue. For example, if the queue resolves to a local queue, then knownDestCount is set to 1 and the other two fields to 0. In environments 2 and 3, the values set by the V5 server are returned in the MQPutMessageOptions class. In the other environments return values are simulated as follows:

- If the put() succeeds, unknownDestCount is set to 1, and the others are set to 0.
- If the put() fails, invalidDestCount is set to 1, and the others to 0.

recordFields is used with distribution lists. A value may be written into recordFields at any time, regardless of the environment, but is ignored if the MQPutMessage options are used on a subsequent MQQueue.put(), rather than MQDistributionList.put().

MQMD fields

The following MQMD fields are largely concerned with message segmentation:

- GroupId
- MsgSeqNumber
- Offset MsgFlags
- OriginalLength

If an application sets any of these MQMD fields to non-default values, and then does a put() to or get() in an environment other than 2 or 3, the put() or get() raises an exception (MQRC_MD_ERROR). A successful put() or get() in an environment other than 2 or 3, always leaves the new MQMD fields set to their default values. A grouped or segmented message should not normally be sent to a Java application running against a queue manager that is not MQSeries Version 5 or higher. If such an application does issue a get, and the physical message to be retrieved happens to be part of a group or segmented message (it has non-default values for the MQMD fields), it is retrieved without error. However, the MQMD fields in the MQMessage are not updated. The MQMessage format property is set to MQFMT_MD_EXTENSION, and the true message data is prefixed with an MQMDE structure containing the values for the new fields.

V5 extensions

Chapter 9. The MQSeries classes for Java classes and interfaces

This chapter describes all the MQSeries classes for Java classes and interfaces. It includes details of the variables, constructors, and methods in each class and interface.

The following classes are described:

- MQChannelDefinition
- MQChannelExit
- MQDistributionList
- MQDistributionListItem
- MQEnvironment
- MQException
- MQGetMessageOptions
- MQManagedObject
- MQMessage
- MQMessageTracker
- MQPutMessageOptions
- MQProcess
- MQQueue
- MQQueueManager

and the following interfaces:

- MQC
- MQReceiveExit
- MQSecurityExit
- MQSendExit

MQChannelDefinition

```
java.lang.Object
   - com.ibm.mq.MQChannelDefinition
```

public class MQChannelDefinition extends Object

The MQChannelDefinition class is used to pass information concerning the connection to the queue manager to the send, receive and security exits.

Note: This class does not apply when connecting directly to MQSeries in bindings mode.

Variables

channelName

public String channelName

The name of the channel through which the connection is established.

queueManagerName

public String queueManagerName

The name of the queue manager to which the connection is made.

maxMessageLength

public int maxMessageLength

The maximum length of message that can be sent to the queue manager.

securityUserData

public String securityUserData

A storage area for the security exit to use. Information placed here is preserved across invocations of the security exit, and is also available to the send and receive exits.

sendUserData

public String sendUserData

A storage area for the send exit to use. Information placed here is preserved across invocations of the send exit, and is also available to the security and receive exits.

receiveUserData

public String receiveUserData

A storage area for the receive exit to use. Information placed here is preserved across invocations of the receive exit, and is also available to the send and security exits.

connectionName

public String connectionName

The TCP/IP hostname of the machine on which the queue manager resides.

remoteUserId

public String remoteUserId

The user id used to establish the connection.

MQChannelDefinition

remote Password

public String remotePassword

The password used to establish the connection.

Constructors

MQChannelDefinition

public MQChannelDefinition()

MQChannelExit

```
java.lang.Object
    com.ibm.mq.MQChannelExit
public class MQChannelExit
```

extends Object

This class defines context information passed to the send, receive, and security exits when they are invoked. The exitResponse member variable should be set by the exit to indicate what action the MQSeries client for Java should take next.

Note: This class does not apply when connecting directly to MQSeries in bindings mode.

Variables

```
MQXT_CHANNEL_SEC_EXIT
      public final static int MQXT_CHANNEL_SEC_EXIT
MQXT_CHANNEL_SEND_EXIT
      public final static int MQXT CHANNEL SEND EXIT
MQXT_CHANNEL_RCV_EXIT
      public final static int MQXT_CHANNEL_RCV_EXIT
MQXR_INIT
      public final static int MQXR INIT
MOXR TERM
      public final static int MQXR TERM
MQXR_XMIT
      public final static int MQXR XMIT
MOXR SEC MSG
      public final static int MQXR SEC MSG
MQXR_INIT_SEC
      public final static int MQXR INIT SEC
MOXCC OK
      public final static int MQXCC OK
MQXCC_SUPPRESS_FUNCTION
      public final static int MQXCC_SUPPRESS_FUNCTION
MQXCC_SEND_AND_REQUEST_SEC_MSG
      public final static int MQXCC_SEND_AND_REQUEST_SEC_MSG
MQXCC_SEND_SEC_MSG
      public final static int MQXCC_SEND_SEC_MSG
MQXCC_SUPPRESS_EXIT
      public final static int MQXCC SUPPRESS EXIT
MQXCC_CLOSE_CHANNEL
      public final static int MQXCC_CLOSE_CHANNEL
exitID public int exitID
```

The type of exit that has been invoked. For an MQSecurityExit this is always MQXT_CHANNEL_SEC_EXIT. For an MQSendExit this is always MQXT_CHANNEL_SEND_EXIT, and for an MQReceiveExit this is always MQXT_CHANNEL_RCV_EXIT.

exitReason

public int exitReason

The reason for invoking the exit. Possible values are:

MQXR_INIT

Exit initialization; called after the channel connection conditions have been negotiated, but before any security flows have been sent.

MQXR_TERM

Exit termination; called after the disconnect flows have been sent but before the socket connection is destroyed.

MQXR_XMIT

For a send exit indicates that data is to be transmitted to the queue manager. For a receive exit, indicates that data has been received from the queue manager.

MOXR SEC MSG

Indicates to the security exit that a security message has been received from the queue manager.

MQXR_INIT_SEC

Indicates that the exit is to initiate the security dialog with the queue manager.

exitResponse

public int exitResponse

Set by the exit to indicate the action that MQSeries classes for Java should take next. Valid values are:

MQXCC_OK

Set by the security exit to indicate that security exchanges are complete. Set by send exit to indicate that the returned data is to be transmitted to the queue manager. Set by the receive exit to indicate that the returned data is available for processing by the MQSeries client for Java.

MQXCC_SUPPRESS_FUNCTION

Set by the security exit to indicate that communications with the queue manager should be shut down.

MQXCC_SEND_AND_REQUEST_SEC_MSG

Set by the security exit to indicate that the returned data is to be transmitted to the queue manager, and that a response is expected from the queue manager.

MQXCC_SEND_SEC_MSG

Set by the security exit to indicate that the returned data is to be transmitted to the queue manager, and that no response is expected.

MOXCC SUPPRESS EXIT

Set by any exit to indicate that it should no longer be called.

MQChannelExit

MQXCC_CLOSE_CHANNEL

Set by any exit to indicate that the connection to the queue manager should be closed.

maxSegmentLength

public int maxSegmentLength

The maximum length for any one transmission to a queue manager. If the exit returns data that is to be sent to the queue manager, the length of the returned data should not exceed this value.

exitUserArea

public byte exitUserArea[]

A storage area available for the exit to use. Any data placed in the exitUserArea is preserved by the MQSeries Client for Java across exit invocations with the same exitID. (That is to say, the send, receive, and security exits each have their own, independent, user areas.)

capabilityFlags

public static final int capabilityFlags

Indicates the capability of the queue manager. Only the MQC.MQCF_DIST_LISTS flag is supported.

fapLevel

public static final int fapLevel

The negotiated Format and Protocol (FAP) level.

Constructors

MQChannelExit

public MQChannelExit()

MQDistributionList

```
java.lang.Object
    - com.ibm.mq.MQManagedObject

    com.ibm.mq.MQDistributionList

public class MQDistributionList
extends MQManagedObject (See page 90.)
```

Note: You can use this class only when connected to an MQSeries Version 5 (or higher) queue manager.

An MQDistributionList is created with MQDistributionList constructor or with the accessDistributionList method for MQQueueManager.

A distribution list represents a set of open queues to which messages can be sent using a single call to the put() method. (See "Distribution lists" in the MQSeries Application Programming Guide.)

Constructors

MQDistributionList

```
public MQDistributionList(MQQueueManager qMgr,
MQDistributionListItem∏ litems,
                          String alternateUserId) Throws
openOptions,
MQException.
```

qMgr is the queue manager where the list is to be opened.

litems are the items to be included in the distribution list.

See ""accessDistributionList"" on page 132 for details of the remaining parameters.

Methods

```
public synchronized void put(MQMessage message,
put
       MQPutMessageOptions putMessageOptions ) Throws MQException.
```

Puts a message to the queues on the distribution list.

Parameters

```
message
```

An input/output parameter containing the message descriptor information and the returned message data.

putMessageOptions

Options that control the action of MQPUT.(See "MQPutMessageOptions" on page 115 for details.)

Throws MQException if the put fails.

getFirstDistributionListItem

```
public MQDistributionListItem getFirstDistributionListItem()
```

Returns the first item in the distribution list, or *null* if the list is empty.

getValidDestinationCount

```
public int getValidDestinationCount()
```

MQDistributionList

Returns the number of items in the distribution list that were opened successfully.

get Invalid Destination Count

public int getInvalidDestinationCount()

Returns the number of items in the distribution list that failed to open successfully.

MQDistributionListItem

```
java.lang.Object

com.ibm.mq.MQMessageTracker

com.ibm.mq.MQDistributionListItem

public class MQDistributionListItem

extends MQMessageTracker (See page 111.)
```

Note: You can use this class only when connected to an MQSeries Version 5 (or higher) queue manager.

An MQDistributionListItem represents a single item (queue) within a distribution list.

Variables

completionCode

public int completionCode

The completion code resulting from the last operation on this item. If this was the construction of an MQDistributionList, the completion code relates to the opening of the queue. If it was a put operation, the completion code relates to the attempt to put a message onto this queue.

The initial value is "0".

queueName

public String queueName

The name of a queue you want to use with a distribution list. This cannot be the name of a model queue.

The initial value is "".

queueManagerName

public String queueManagerName

The name of the queue manager on which the queue is defined.

The initial value is "".

reasonCode

public int reasonCode

The reason code resulting from the last operation on this item. If this was the construction of an MQDistributionList, the reason code relates to the opening of the queue. If it was a put operation, the reason code relates to the attempt to put a message onto this queue.

The initial value is "0".

Constructors

MQDistributionListItem

public MQDistributionListItem()

Construct a new MQDistributionListItem object.

MQEnvironment

```
java.lang.Object
com.ibm.mq.MQEnvironment

public class MQEnvironment
extends Object
```

Note: All the methods and attributes of this class apply to the MQSeries classes for Java client connections, but only enableTracing, disableTracing, properties, and version_notice apply to bindings connections.

MQEnvironment contains static member variables which control the environment in which an MQQueueManager object (and its corresponding connection to MQSeries) is constructed.

Values set in the MQEnvironment class take effect when the MQQueueManager constructor is called so you should set the values in the MQEnvironment class before constructing an MQQueueManager instance.

Variables

Note: Variables marked with * do not apply when connecting directly to MQSeries in bindings mode.

version_notice

public final static String version notice

The current version of MQSeries classes for Java.

securityExit*

public static MQSecurityExit securityExit

A security exit allows you to customize the security flows that occur when an attempt is made to connect to a queue manager.

To provide your own security exit, define a class that implements the MQSecurityExit interface, and assign securityExit to an instance of that class. Otherwise, you can leave securityExit set to null, in which case no security exit will be called.

See also "MQSecurityExit" on page 137.

sendExit*

public static MQSendExit sendExit

A send exit allows you to examine and possibly alter the data sent to a queue manager. It is normally used in conjunction with a corresponding receive exit at the queue manager.

To provide your own send exit, define a class that implements the MQSendExit interface, and assign sendExit to an instance of that class. Otherwise, you can leave sendExit set to null, in which case no send exit will be called.

See also "MQSendExit" on page 139.

receiveExit*

public static MQReceiveExit receiveExit

A receive exit allows you to examine and possibly alter data received from a queue manager. It is normally used in conjunction with a corresponding send exit at the queue manager.

To provide your own receive exit, define a class that implements the MQReceiveExit interface, and assign receiveExit to an instance of that class. Otherwise, you can leave receiveExit set to null, in which case no receive exit will be called.

See also "MQReceiveExit" on page 135.

hostname*

public static String hostname

The TCP/IP hostname of the machine on which the MQSeries server resides. If the hostname is not set, and no overriding properties are set, bindings mode is used to connect to the local queue manager.

port* public static int port

The port to connect to. This is the port on which the MQSeries server is listening for incoming connection requests. The default value is 1414.

channel*

public static String channel

The name of the channel to connect to on the target queue manager. You *must* set this member variable, or the corresponding property, before constructing an MQQueueManager instance for use in client mode.

userID*

public static String userID

Equivalent to the MQSeries environment variable MQ_USER_ID.

If a security exit is not defined for this client, the value of userID is transmitted to the server and will be available to the server security exit when it is invoked. The value may be used to verify the identity of the MQSeries client.

The default value is "".

password*

public static String password

Equivalent to the MQSeries environment variable MQ_PASSWORD.

If a security exit is not defined for this client, the value of password is transmitted to the server and is available to the server security exit when it is invoked. The value may be used to verify the identity of the MQSeries client.

The default value is "".

properties

public static java.util.Hashtable properties

A set of key/value pairs defining the MQSeries environment.

This hash table allows you to set environment properties as key/value pairs rather than as individual variables.

MQEnvironment

The properties can also be passed as a hash table in a parameter on the MQQueueManager constructor. Properties passed on the constructor take precedence over values set with this properties variable, but they are otherwise interchangeable. The order of precedence of finding properties is:

- 1. properties parameter on MQQueueManager constructor
- 2. MQEnvironment.properties
- 3. Other MQEnvironment variables
- 4. Constant default values

The possible Key/value pairs are shown in the following table:

Key	Value
MQC.CCSID_PROPERTY	Integer (Overrides MQEnvironment.CCSID.)
MQC.CHANNEL_PROPERTY	String (Overrides MQEnvironment.channel.)
MQC.CONNECT_OPTIONS_PROPERTY	Integer, defaults to MQC.MQCNO_NONE.
MQC.HOST_NAME_PROPERTY	String (Overrides MQEnvironment.hostname.)
MQC.ORB_PROPERTY	org.omg.CORBA.ORB (optional)
MQC.PASSWORD_PROPERTY	String (Overrides MQEnvironment.password.)
MQC.PORT_PROPERTY	Integer (Overrides MQEnvironment.port.)
MQC.RECEIVE_EXIT_PROPERTY	MQReceiveExit (Overrides MQEnvironment.receiveExit.)
MQC.SECURITY_EXIT_PROPERTY	MQSecurityExit (Overrides MQEnvironment.securityExit.)
MQC.SEND_EXIT_PROPERTY	MQSendExit (Overrides MQEnvironment.sendExit.)
MQC.TRANSPORT_PROPERTY	MQC.TRANSPORT_MQSERIES_BINDINGS or MQC.TRANSPORT_MQSERIES_CLIENT or MQC.TRANSPORT_VISIBROKER or MQC.TRANSPORT_MQSERIES (The default, which selects bindings or client based on the value of "hostname".)
MQC.USER_ID_PROPERTY	String (Overrides MQEnvironment.userID.)

CCSID*

public static int CCSID

The CCSID used by the client.

Changing this value affects the way that the queue manager you connect to translates information in the MQSeries headers. All data in MQSeries headers is drawn from the invariant part of the ASCII codeset, except for the data in the applicationIdData and the putApplicationName fields of the MQMessage class. (See "MQMessage" on page 93.)

If you avoid using characters from the variant part of the ASCII codeset for these two fields, you are then safe to change the CCSID from 819 to any other ASCII codeset.

If you change the client's CCSID to be the same as that of the queue manager to which you are connecting, you gain a performance benefit at the queue manager because it does not attempt to translate the message headers.

The default value is 819.

Constructors

MQEnvironment

public MQEnvironment()

Methods

disableTracing

public static void disableTracing()

Turns off the MQSeries client for Java trace facility.

enableTracing

public static void enableTracing(int level)

Turns on the MQSeries client for Java trace facility.

Parameters

level The level of tracing required, from 1 to 5 (5 being the most detailed)

enableTracing

Turns on the MQSeries client for Java trace facility.

Parameters:

level The level of tracing required, from 1 to 5 (5 being the most detailed)

stream The stream to which the trace is written

MQException

```
java.lang.Object
     java.lang.Throwable
             - java.lang.Exception
                   └ com.ibm.mq.MQException
```

public class MQException extends Exception

An MQException is thrown whenever an MQSeries error occurs. You can change the output stream for the exceptions that are logged by setting the value of MQException.log. The default value is System.err. This class contains definitions of completion code and error code constants. Constants beginning MQCC_ are MQSeries completion codes, and constants beginning MQRC_ are MQSeries reason codes. The MQSeries Application Programming Reference contains a full description of these errors and their probable causes.

Variables

public static java.io.outputStreamWriter log log

> Stream to which exceptions are logged. (The default is System.err.) If you set this to null no logging occurs.

completionCode

public int completionCode

MQSeries completion code giving rise to the error. The possible values are:

- MQException.MQCC_WARNING
- MQException.MQCC_FAILED

reasonCode

public int reasonCode

MQSeries reason code describing the error. For a full explanation of the reason codes refer to the MQSeries Application Programming Reference.

exceptionSource

public Object exceptionSource

The object instance that threw the exception. You can use this as part of your diagnostics when determining the cause of an error.

Constructors

MQException

```
public MQException(int completionCode,
                   int reasonCode,
                   Object source)
```

Construct a new MQException object.

Parameters

completionCode

The MQSeries completion code

MQException

reasonCode

The MQSeries reason code

source The object in which the error occurred

public class MQGetMessageOptions extends Object

This class contains options that control the behavior of MQQueue.get().

Note: The behavior of some of the options available in this class depends on the environment in which they are used. These elements are marked with a *. See "Chapter 8. Environment-dependent behavior" on page 65 for details.

Variables

options

public int options

Options that control the action of MQQueue.get. Any or none of the following values can be specified. If more than one option is required the values can be added together or combined using the bitwise OR operator.

MQC.MQGMO_NONE

MQC.MQGMO_WAIT

Wait for a message to arrive.

MQC.MQGMO NO WAIT

Return immediately if there is no suitable message.

MQC.MQGMO SYNCPOINT

Get the message under syncpoint control; the message is marked as being unavailable to other applications, but it is deleted from the queue only when the unit of work is committed. The message is made available again if the unit of work is backed out.

MQC.MQGMO NO SYNCPOINT

Get message without syncpoint control.

MQC.MQGMO_BROWSE_FIRST

Browse from start of queue.

MQC.MQGMO_BROWSE_NEXT

Browse from the current position in the queue.

MQC.MQGMO_BROWSE_MSG_UNDER_CURSOR*

Browse message under browse cursor.

MQC.MQGMO_MSG_UNDER_CURSOR

Get message under browse cursor.

MQC.MQGMO_LOCK*

Lock the message that is browsed.

MQC.MQGMO_UNLOCK*

Unlock a previously locked message.

MQC.MQGMO_ACCEPT_TRUNCATED_MSG

Allow truncation of message data.

MQC.MQGMO_FAIL_IF_QUIESCING

Fail if the queue manager is quiescing.

MQC.MQGMO_CONVERT

Request the application data to be converted, to conform to the characterSet and encoding attributes of the MQMessage, before the data is copied into the message buffer. Because data conversion is also applied as the data is retrieved from the message buffer, applications do not usually set this option.

MOC.MOGMO SYNCPOINT IF PERSISTENT*

Get message with syncpoint control if message is persistent.

MQC.MQGMO_MARK_SKIP_BACKOUT*

Allow a unit of work to be backed out without reinstating the message on the queue.

Segmenting and grouping MQSeries messages can be sent or received as a single entity, can be split into several segments for sending and receiving, and can also be linked to other messages in a group. Each piece of data that is sent is known as a physical message which can be a complete logical message, or a segment of a longer logical message. Each physical message usually has a different MsgId. All the segments of a single logical message have the same groupId value, and MsgSegNumber value, but the Offset value is different for each segment. The Offset field gives the offset of the data in the physical message from the start of the logical message. The segments usually have different MsgId values as they are individual physical messages. Logical messages which form part of a group, have the same groupId value, but each message in the group has a different MsgSeqNumber value. Messages in a group can also be segmented.

The following options can be used for dealing with segmented or grouped messages:

MQC.MQGMO_LOGICAL_ORDER*

Return messages in groups, and segments of logical messages, in logical order

MQC.MQGMO_COMPLETE_MSG*

Retrieve only complete logical messages

MQC.MQGMO_ALL_MSGS_AVAILABLE*

Retrieve messages from a group only when all the messages in the group are available

MQC.MQGMO_ALL_SEGMENTS_AVAILABLE*

Retrieve the segments of a logical message only when all the segments in the group are available

waitInterval

public int waitInterval

The maximum time (in milliseconds) that an MQQueue.get call waits for a suitable message to arrive (used in conjunction with MQC.MQGMO WAIT). A value of MQC.MQWI UNLIMITED indicates that an unlimited wait is required.

resolvedQueueName

public String resolvedQueueName

This is an output field set by the queue manager to the local name of the queue from which the message was retrieved. This will be different from the name used to open the queue if an alias queue or model queue was opened.

matchOptions*

public int matchOptions

Selection criteria that determine which message is retrieved. The following match options can be set:

MQC.MQMO_MATCH_MSG_ID

Message id to be matched

MQC.MQMO_MATCH_CORREL_ID

Correlation id to be matched

MQC.MQMO_MATCH_GROUP_ID

Group id to be matched

MQC.MQMO_MATCH_MSG_SEQ_NUMBER

Match message sequence number

MQC.MQMO_NONE

No matching required

groupStatus*

public char groupStatus

This is an output field which indicates whether the retrieved message is in a group, and if it is, whether it is the last in the group. Possible values are:

MQC.MQGS NOT IN GROUP

Message is not in a group.

MQC.MQGS_MSG_IN_GROUP

Message is in a group, but is not the last in the group.

MQC.MQGS_LAST_MSG_IN_GROUP

Message is the last in the group. This is also the value returned if the group consists of only one message.

segmentStatus*

public char segmentStatus

This is an output field that indicates whether the retrieved message is a segment of a logical message. If the message is a segment, the flag indicates whether or not it is the last segment. Possible values are:

MQC.MQSS_NOT_A_SEGMENT

Message is not a segment.

MQC.MQSS SEGMENT

Message is a segment, but is not the last segment of the logical message.

MQC.MQSS_LAST_SEGMENT

Message is the last segment of the logical message. This is also the value returned if the logical message consists of only one segment.

segmentation*

public char segmentation

This is an output field that indicates whether or not segmentation is allowed for the retrieved message is a segment of a logical message. Possible values are:

MQC.MQSEG_INHIBITED

Segmentation not allowed

MQC.MQSEG_ALLOWED

Segmentation allowed

Constructors

MQGetMessageOptions

public MQGetMessageOptions()

Construct a new MQGetMessageOptions object with options set to MQC.MQGMO_NO_WAIT, a wait interval of zero, and a blank resolved queue name.

MQManagedObject

```
java.lang.Object

com.ibm.mq.MQManagedObject

public class MQManagedObject

extends Object
```

MQManagedObject is a superclass for MQQueueManager, MQQueue and MQProcess. It provides the ability to inquire and set attributes of these resources.

Variables

alternateUserId

public String alternateUserId

The alternate user id specified (if any) when this resource was opened. Setting this attribute has no effect.

name public String name

The name of this resource (either the name supplied on the access method, or the name allocated by the queue manager for a dynamic queue). Setting this attribute has no effect.

openOptions

public int openOptions

The options specified when this resource was opened. Setting this attribute has no effect.

isOpen

public boolean isOpen

Indicates whether this resource is currently open. This attribute is *deprecated* and setting it has no effect.

connectionReference

public MQQueueManager connectionReference

The queue manager to which this resource belongs. Setting this attribute has no effect.

closeOptions

public int closeOptions

Set this attribute to control the way the resource is closed. The default value is MQC.MQCO_NONE, and this is the only permissible value for all resources other than permanent dynamic queues, and temporary dynamic queues that are being accessed by the objects that created them. For these queues, the following additional values are permissible:

MQC.MQCO_DELETE

Delete the queue if there are no messages

MQC.MQCO_DELETE_PURGE

Delete the queue, purging any messages on it

Constructors

MQManagedObject

protected MQManagedObject()

Constructor method.

Methods

getDescription

```
public String getDescription()
```

Throws MQException.

Return the description of this resource as held at the queue manager.

If this method is called after the resource has been closed, an MQException is thrown.

inquire

throws MQException.

Returns an array of integers and a set of character strings containing the attributes of an object (queue, process or queue manager).

The attributes to be queried are specified in the selectors array. Refer to the *MQSeries Application Programming Reference* for details of the permissible selectors and their corresponding integer values.

Note that many of the more common attributes can be queried using the getXXX() methods defined in MQManagedObject, MQQueue, MQQueueManager, and MQProcess.

Parameters

selectors

Integer array identifying the attributes with values to be inquired on.

intAttrs

The array in which the integer attribute values are returned. Integer attribute values are returned in the same order as the integer attribute selectors in the selectors array.

charAttrs

The buffer in which the character attributes are returned, concatenated. Character attributes are returned in the same order as the character attribute selectors in the selectors array. The length of each attribute string is fixed for each attribute.

Throws MQException if the inquire fails.

isOpen

```
public boolean isOpen()
```

Returns the value of the is0pen variable.

MQManagedObject

set

```
public synchronized void set(int selectors[],
                             int intAttrs[],
                             byte charAttrs[])
```

throws MQException.

Set the attributes defined in the selector's vector.

The attributes to be set are specified in the selectors array. Refer to the MQSeries Application Programming Reference for details of the permissible selectors and their corresponding integer values.

Note that some queue attributes can be set using the setXXX() methods defined in MQQueue.

Parameters

selectors

Integer array identifying the attributes with values to be set.

intAttrs

The array of integer attribute values to be set. These values must be in the same order as the integer attribute selectors in the selectors array.

charAttrs

The buffer in which the character attributes to be set are concatenated. These values must be in the same order as the character attribute selectors in the selectors array. The length of each character attribute is fixed.

Throws MQException if the set fails.

close

public synchronized void close()

throws MQException.

Close the object. No further operations against this resource are permitted after this method has been called. The behavior of the close method may be altered by setting the closeOptions attribute.

Throws MQException if the MQSeries call fails.

```
java.lang.Object

com.ibm.mq.MQMessage

public class MQMessage

implements DataInput, DataOutput
```

MQMessage represents both the message descriptor and the data for an MQSeries message. There is group of readXXX methods for reading data from a message, and a group of writeXXX data for writing data into a message. The format of numbers and strings used by these read and write methods can be controlled by the encoding and characterSet member variables. The remaining member variables contain control information that accompanies the application message data when a message travels between sending and receiving applications. The application can set values into the member variable before putting a message to a queue and can read values after retrieving a message from a queue.

Variables

report public int report

A report is a message about another message. This member variable enables the application sending the original message to specify which report messages are required, whether the application message data is to be included in them, and also how the message and correlation identifiers in the report or reply are to be set. Any, all or none of the following report types can be requested:

- Exception
- Expiration
- Confirm on arrival
- Confirm on delivery

For each type, only one of the three corresponding values below should be specified, depending on whether the application message data is to be included in the report message.

Note: Values marked with ** in the following list are not supported by MVS queue managers and should not be used if your application is likely to access an MVS queue manager, regardless of the platform on which the application is running.

The valid values are:

- MQC.MQRO_EXCEPTION
- MOC.MORO EXCEPTION WITH DATA
- MQC.MQRO_EXCEPTION_WITH_FULL_DATA**
- MQC.MQRO_EXPIRATION
- MQC.MQRO_EXPIRATION_WITH_DATA
- MQC.MQRO_EXPIRATION_WITH_FULL_DATA**
- MQC.MQRO_COA
- MQC.MQRO_COA_WITH_DATA
- MQC.MQRO_COA_WITH_FULL_DATA**
- MQC.MQRO_COD
- MQC.MQRO_COD_WITH_DATA
- MQC.MQRO_COD_WITH_FULL_DATA**

You can specify one of the following to control how the message Id is generated for the report or reply message:

- MQC.MQRO_NEW_MSG_ID
- MQC.MQRO_PASS_MSG_ID

You can specify one of the following to control how the correlation Id of the report or reply message is to be set:

- MQC.MQRO_COPY_MSG_ID_TO_CORREL_ID
- MQC.MQRO_PASS_CORREL_ID

You can specify one of the following to control the disposition of the original message when it cannot be delivered to the destination queue:

- MQC.MQRO_DEAD_LETTER_Q
- MQC.MQRO_DISCARD_MSG **

If no report options are specified, the default is:

```
MQC.MQRO NEW MSG ID
MQC.MQRO COPY MSG ID TO CORREL ID
MQC.MQRO DEAD LETTER Q
```

You can specify one or both of the following to request that the receiving application send a positive action or negative action report message.

- MQRO_PAN
- MQRO_NAN

messageType

public int messageType

Indicates the type of the message. The following values are currently defined by the system:

- MQC.MQMT DATAGRAM
- MQC.MQMT REQUEST
- MQC.MQMT_REPLY
- MQC.MQMT_REPORT

Application-defined values can also be used. These should be in the range MQC.MQMT_APPL_FIRST to MQC.MQMT_APPL_LAST.

The default value of this field is MQC.MQMT_DATAGRAM.

expiry public int expiry

An expiry time expressed in tenths of a second, set by the application that puts the message. After a message's expiry time has elapsed, it is eligible to be discarded by the queue manager. If the message specified one of the MQC.MQRO_EXPIRATION flags, a report is generated when the message is discarded.

The default value is MQC.MQEI_UNLIMITED, meaning that the message never expires.

feedback

public int feedback

This is used with a message of type MQC.MQMT_REPORT to indicate the nature of the report. The following feedback codes are defined by the system:

- MQC.MQFB EXPIRATION
- MQC.MQFB_COA
- MQC.MQFB_COD

- MQC.MQFB_QUIT
- MQC.MQFB PAN
- MQC.MQFB_NAN
- MQC.MQFB_DATA_LENGTH_ZERO
- MQC.MQFB_DATA_LENGTH_NEGATIVE
- MOC.MOFB DATA LENGTH TOO BIG
- MQC.MQFB_BUFFER_OVERFLOW
- MQC.MQFB_LENGTH_OFF_BY_ONE
- MQC.MQFB_IIH_ERROR

Application-defined feedback values in the range MQC.MQFB_APPL_FIRST to MQC.MQFB_APPL_LAST can also be used.

The default value of this field is MQC.MQFB_NONE, indicating that no feedback is provided.

encoding

public int encoding

This member variable specifies the representation used for numeric values in the application message data; this applies to binary, packed decimal, and floating point data. The behavior of the read and write methods for these numeric formats is altered accordingly.

The following encodings are defined for binary integers:

MOC.MOENC INTEGER NORMAL

Big-endian integers, as in Java

MOC.MOENC INTEGER REVERSED

Little-endian integers, as used by PCs

The following encodings are defined for packed-decimal integers:

MQC.MQENC_DECIMAL_NORMAL

Big-endian packed-decimal, as used by System/390

MQC.MQENC_DECIMAL_REVERSED

Little-endian packed-decimal

The following encodings are defined for floating-point numbers:

MQC.MQENC_FLOAT_IEEE_NORMAL

Big-endian IEEE floats, as in Java

MQC.MQENC_FLOAT_IEEE_REVERSED

Little-endian IEEE floats, as used by PCs

MQC.MQENC_FLOAT_S390

System/390 format floating points

A value for the encoding field should be constructed by adding together one value from each of these three sections (or using the bitwise OR operator). The default value is:

```
MQC.MQENC_INTEGER_NORMAL | MQC.MQENC_DECIMAL_NORMAL | MQC.MQENC_FLOAT_IEEE_NORMAL
```

For convenience, this value is also represented by MQC.MQENC_NATIVE. This setting causes writeInt() to write a big-endian integer, and readInt() to read a big-endian integer. If the flag MQC.MQENC_INTEGER_REVERSED

flag had been set instead, writeInt() would write a little-endian integer, and readInt() would read a little-endian integer.

Note that a loss in precision can occur when converting from IEEE format floating points to System/390 format floating points.

characterSet

public int characterSet

This specifies the coded character set identifier of character data in the application message data. The behavior of the readString, readLine and writeString methods is altered accordingly.

The default value for this field is MQC.MQCCSI_Q_MGR, which specifies that character data in the application message data is in the queue manager's character set. The additional character set values shown in Table 16 are supported.

Table 16 Character set identifie

characterSet	Description
819	iso-8859-1 / latin1 / ibm819
912	iso-8859-2 / latin2 / ibm912
913	iso-8859-3 / latin3 / ibm913
914	iso-8859-4 / latin4 / ibm914
915	iso-8859-5 / cyrillic / ibm915
1089	iso-8859-6 / arabic / ibm1089
813	iso-8859-7 / greek / ibm813
916	iso-8859-8 / hebrew / ibm916
920	iso-8859-9 / latin5 / ibm920
37	ibm037
273	ibm273
277	ibm277
278	ibm278
280	ibm280
284	ibm284
285	ibm285
297	ibm297
420	ibm420
424	ibm424
437	ibm437 / PC Original
500	ibm500
737	ibm737 / PC Greek
775	ibm775 / PC Baltic
838	ibm838
850	ibm850 / PC Latin 1
852	ibm852 / PC Latin 2
855	ibm855 / PC Cyrillic
856	ibm856
857	ibm857 / PC Turkish
860	ibm860 / PC Portuguese
861	ibm861 / PC Icelandic
862	ibm862 / PC Hebrew
863	ibm863 / PC Canadian French
864	ibm864 / PC Arabic
865	ibm865 / PC Nordic
866	ibm866 / PC Russian
868	ibm868

Table 16. Character set identifiers (continued)

characterSet	Description
869	ibm869 / PC Modern Greek
870	ibm870
871	ibm871
874	ibm874
875	ibm875
918	ibm918
921	ibm921
922	ibm922
930	ibm930
933	ibm933
935	ibm935
937	ibm937
939	ibm939
942	ibm942
948	ibm948
949	ibm949
950	ibm950 / Big 5 Traditional Chinese
964	ibm964 / CNS 11643 Traditional Chinese
970	ibm970
1006	ibm1006
1025	ibm1025
1026	ibm1026
1097	ibm1097
1098	ibm1098
1112	ibm1112
1122	ibm1122
1123	ibm1123
1124	ibm1124
1381	ibm1381
1383	ibm1383
2022	JIS
932	PC Japanese
954	EUCJIS
1250	Windows Latin 2
1251	Windows Cyrillic
1252	Windows Latin 1
1253	Windows Greek
1254	Windows Turkish
1255	Windows Hebrew
1256	Windows Arabic
1257	Windows Baltic
1258	Windows Vietnamese
33722	ibm33722
5601	ksc-5601 Korean
1200	Unicode
1208	UTF-8

format

public String format

A format name used by the sender of the message to indicate to the receiver the nature of the data in the message. You can use your own

format names, but names beginning with the letters "MQ" have meanings that are defined by the queue manager. The queue manager built-in formats are:

MQC.MQFMT_NONE

No format name

MQC.MQFMT_ADMIN

Command server request/reply message

MQC.MQFMT_COMMAND_1

Type 1 command reply message

MQC.MQFMT_COMMAND_2

Type 2 command reply message

MQC.MQFMT_DEAD_LETTER_HEADER

Dead letter header

MQC.MQFMT EVENT

Event message

MQC.MQFMT_PCF

User-defined message in programmable command format

MQC.MQFMT STRING

Message consisting entirely of characters

MQC.MQFMT_TRIGGER

Trigger message

MQC.MQFMT_XMIT_Q_HEADER

Transmission queue header

The default value is MQC.MQFMT_NONE.

priority

public int priority

The message priority. The special value

MQC.MQPRI_PRIORITY_AS_Q_DEF can also be set in outbound messages, in which case the priority for the message is taken from the default priority attribute of the destination queue.

The default value is MQC.MQPRI_PRIORITY_AS_Q_DEF.

persistence

public int persistence

Message persistence. The following values are defined:

- MQC.MQPER_PERSISTENT
- MQC.MQPER_NOT_PERSISTENT
- MQC.MQPER_PERSISTENCE_AS_Q_DEF

The default value is MQC.MQPER_PERSISTENCE_AS_Q_DEF, which indicates that the persistence for the message should be taken from the default persistence attribute of the destination queue.

messageId

public byte messageId[]

For an MQQueue.get() call, this field specifies the message identifier of the message to be retrieved. Normally the queue manager returns the first

message with a message identifier and correlation identifier match those specified. The special value MQC.MQMI_NONE allows *any* message identifier to match.

For an MQQueue.put() call, this specifies the message identifier to use. If MQC.MQMI_NONE is specified, the queue manager generates a unique message identifier when the message is put. The value of this member variable is updated after the put to indicate the message identifier that was used.

The default value is MQC.MQMI_NONE.

correlationId

public byte correlationId[]

For an MQQueue.get() call, this field specifies the correlation identifier of the message to be retrieved. Normally the queue manager returns the first message with a message identifier and correlation identifier that match those specified. The special value MQC.MQCI_NONE allows *any* correlation identifier to match.

For an MQQueue.put()() call, this specifies the correlation identifier to use.

The default value is MQC.MQCI_NONE.

backoutCount

public int backoutCount

A count of the number of times the message has previously been returned by an MQQueue.get() call as part of a unit of work, and subsequently backed out.

The default value is zero.

replyToQueueName

public String replyToQueueName

The name of the message queue to which the application that issued the get request for the message should send MQC.MQMT_REPLY and MQC.MQMT_REPORT messages.

The default value is "".

replyToQueueManagerName

public String replyToQueueManagerName

The name of the queue manager to which reply or report messages should be sent.

The default value is "".

If the value is "" on an MQQueue.put() call, the QueueManager fills in the value.

userId public String userId

Part of the identity context of the message; it identifies the user that originated this message.

The default value is "".

accountingToken

public byte accountingToken[]

Part of the identity context of the message; it allows an application to cause work done as a result of the message to be appropriately charged.

The default value is "MQC.MQACT_NONE".

applicationIdData

public String applicationIdData

Part of the identity context of the message; it is information that is defined by the application suite, and can be used to provide additional information about the message or its originator.

The default value is "".

putApplicationType

public int putApplicationType

The type of application that put the message. This may be a system or user defined value. The following values are defined by the system:

- MQC.MQAT_AIX
- MQC.MQAT_CICS
- MQC.MQAT_DOS
- MQC.MQAT_IMS
- MQC.MQAT_MVS
- MQC.MQAT_OS2
- MQC.MQAT_OS400
- MQC.MQAT_QMGR
- MQC.MQAT UNIX
- MQC.MQAT_WINDOWS
- MQC.MQAT_JAVA

The default value is the special value MQC.MQAT_NO_CONTEXT, which indicates that no context information is present in the message.

putApplicationName

public String putApplicationName

The name of the application that put the message. The default value is "".

putDateTime

public GregorianCalendar putDateTime

The time and date that the message was put.

applicationOriginData

public String applicationOriginData

Information defined by the application that can be used to provide additional information about the origin of the message.

The default value is "".

groupId

public byte[] groupId

A byte string that identifies the message group to which the physical message belongs.

The default value is "MQC.MQGI_NONE".

messageSequenceNumber

public int messageSequenceNumber

The sequence number of a logical message within a group.

offset public int offset

In a segmented message, the offset of data in a physical message from the start of a logical message.

messageFlags

public int messageFlags

Flags controlling the segmentation and status of a message.

originalLength

public int originalLength

The original length of a segmented message.

Constructors

MQMessage

public MQMessage()

Create a new message with default message descriptor information and an empty message buffer.

Methods

getTotalMessageLength

public int getTotalMessageLength()

The total number of bytes in the message as stored on the message queue from which this message was retrieved (or attempted to be retrieved). When an MQQueue.get() method fails with a message-truncated error code, this method tells you the total size of the message on the queue.

See also ""MQQueue.get"" on page 119.

getMessageLength

public int getMessageLength

Throws IOException.

The number of bytes of message data in this MQMessage object.

getDataLength

public int getDataLength()

Throws MQException.

The number of bytes of message data remaining to be read.

seek

public void seek(int pos)

Throws IOException.

Move the cursor to the absolute position in the message buffer given by *pos*. Subsequent reads and writes will act at this position in the buffer.

Throws EOFException if pos is outside the message data length.

setDataOffset

public void setDataOffset(int offset)

Throws IOException.

Move the cursor to the absolute position in the message buffer. This method is a synonym for seek(), and is provided for cross-language compatibility with the other MQSeries APIs.

getDataOffset

```
public int getDataOffset()
```

Throws IOException.

Return the current cursor position within the message data (the point at which read and write operations take effect).

clearMessage

```
public void clearMessage()
```

Throws IOException.

Discard any data in the message buffer and set the data offset back to zero.

getVersion

```
public int getVersion()
```

Returns the version of the structure in use.

resizeBuffer

```
public void resizeBuffer(int size)
```

Throws IOException.

A hint to the MQMessage object about the size of buffer that may be required for subsequent get operations. If the message currently contains message data, and the new size is less than the current size, the message data is truncated.

readBoolean

```
public boolean readBoolean()
```

Throws IOException.

Read a (signed) byte from the current position in the message buffer.

readChar

```
public char readChar()
```

Throws IOException, EOFException.

Read a Unicode character from the current position in the message buffer.

readDouble

```
public double readDouble()
```

Throws IOException, EOFException.

Read a double from the current position in the message buffer. The behavior of this method is determined by the value of the encoding member variable.

Values of MQC.MQENC_FLOAT_IEEE_NORMAL and MQC.MQENC_FLOAT_IEEE_REVERSED read IEEE standard doubles in big-endian and little-endian formats respectively.

A value of MQC.MQENC_FLOAT_S390 reads a System/390 format floating point number.

readFloat

```
public float readFloat()
```

Throws IOException, EOFException.

Read a float from the current position in the message buffer. The behavior of this method is determined by the value of the encoding member variable.

Values of MQC.MQENC_FLOAT_IEEE_NORMAL and MQC.MQENC_FLOAT_IEEE_REVERSED read IEEE standard floats in big-endian and little-endian formats respectively.

A value of MQC.MQENC_FLOAT_S390 reads a System/390 format floating point number.

readFully

```
public void readFully(byte b[])
```

Throws Exception, EOFException.

Fill the byte array b with data from the message buffer.

readFully

```
public void readFully(byte b[],
                      int off,
                      int len)
```

Throws IOException, EOFException.

Fill len elements of the byte array b with data from the message buffer, starting at offset off.

readInt

```
public int readInt()
```

Throws IOException, EOFException.

Read an integer from the current position in the message buffer. The behavior of this method is determined by the value of the encoding member variable.

A value of MQC.MQENC_INTEGER_NORMAL reads a big-endian integer, a value of MQC.MQENC_INTEGER_REVERSED reads a little-endian integer.

readInt4

```
public int readInt4()
```

Throws IOException, EOFException.

Synonym for readInt(), provided for cross-language MQSeries API compatibility.

readLine

```
public String readLine()
```

Throws IOException.

Converts from the codeset identified in the characterSet member variable to Unicode, and then reads in a line that has been terminated by \n, \r, \n , or EOF.

readLong

```
public long readLong()
```

Throws IOException, EOFException.

Read a long from the current position in the message buffer. The behavior of this method is determined by the value of the encoding member variable.

A value of MQC.MQENC_INTEGER_NORMAL reads a big-endian long, a value of MQC.MQENC_INTEGER_REVERSED reads a little-endian long.

readInt8

```
public long readInt8()
```

Throws IOException, EOFException.

Synonym for readLong(), provided for cross-language MQSeries API compatibility.

readObject

```
public Object readObject()
```

Throws OptionalDataException, ClassNotFoundException, IOException.

Read an object from the message buffer. The class of the object, the signature of the class, and the value of the non-transient and non-static fields of the class are all read.

readShort

```
public short readShort()
```

Throws IOException, EOFException.

readInt2

```
public short readInt2()
```

Throws IOException, EOFException.

Synonym for readShort(), provided for cross-language MQSeries API compatibility.

readUTF

```
public String readUTF()
```

Throws IOException.

Read a UFT string, prefixed by a 2-byte length field, from the current position in the message buffer.

readUnsignedByte

```
public int readUnsignedByte()
```

Throws IOException, EOFException.

Read an unsigned byte from the current position in the message buffer.

readUnsignedShort

```
public int readUnsignedShort()
```

Throws IOException, EOFException.

Read an unsigned short from the current position in the message buffer. The behavior of this method is determined by the value of the encoding member variable.

A value of MQC.MQENC_INTEGER_NORMAL reads a big-endian unsigned short, a value of MQC.MQENC_INTEGER_REVERSED reads a little-endian unsigned short.

readUInt2

```
public int readUInt2()
```

Throws IOException, EOFException.

Synonym for readUnsignedShort(), provided for cross-language MQSeries API compatibility.

readString

```
public String readString(int length)
```

Throws IOException, EOFException.

Read a string in the codeset identified by the characterSet member variable, and convert it into Unicode.

Parameters:

length The number of characters to read (which may differ from the number of bytes according to the codeset, because some codesets use more than one byte per character).

readDecimal2

```
public short readDecimal2()
```

Throws IOException, EOFException.

Read a 2-byte packed decimal number (-999..999). The behavior of this method is controlled by the value of the encoding member variable. A value of MQC.MQENC_DECIMAL_NORMAL reads a big-endian packed decimal number, and a value of MQC.MQENC_DECIMAL_REVERSED reads a little-endian packed decimal number.

readDecimal4

```
public int readDecimal4()
```

Throws IOException, EOFException.

Read a 4-byte packed decimal number (-9999999.999999). The behavior of this method is controlled by the value of the encoding member variable. A value of MQC.MQENC_DECIMAL_NORMAL reads a big-endian packed decimal number, and a value of MQC.MQENC_DECIMAL_REVERSED reads a little-endian packed decimal number.

readDecimal8

```
public long readDecimal8()
```

Throws IOException, EOFException.

99999999999). The behavior of this method is controlled by the encoding member variable. A value of

MQC.MQENC_DECIMAL_NORMAL reads a big-endian packed decimal number, and MQC.MQENC_DECIMAL_REVERSED reads a little-endian packed decimal number.

setVersion

public void setVersion(int version)

Specifies which version of the structure to use. Possible values are:

- MQC.MQMD_VERSION_1
- MQC.MQMD_VERSION_2

You should not normally need to call this method unless you wish to force the client to use a version 1 structure when connected to a queue manager that is capable of handling version 2 structures. In all other situations, the client determines the correct version of the structure to use by querying the queue manager's capabilities.

skipBytes

```
public int skipBytes(int n)
```

Throws IOException, EOFException.

Move forward n bytes in the message buffer.

This method blocks until one of the following occurs:

- All the bytes are skipped
- · The end of message buffer is detected
- An exception is thrown

Returns the number of bytes skipped, which is always n.

write

```
public void write(int b)
```

Throws IOException.

Write a byte into the message buffer at the current position.

write

```
public void write(byte b[])
```

Throws IOException.

Write an array of bytes into the message buffer at the current position.

write

```
public void write(byte b[],
                  int off,
                  int len)
```

Throws IOException.

Write a series of bytes into the message buffer at the current position. len bytes will be written, taken from offset off in the array b.

writeBoolean

```
public void writeBoolean(boolean v)
```

Throws IOException.

Write a boolean into the message buffer at the current position.

writeByte

```
public void writeByte(int v)
```

Throws IOException.

Write a byte into the message buffer at the current position.

writeBytes

```
public void writeBytes(String s)
```

Throws IOException.

Writes out the string to the message buffer as a sequence of bytes. Each character in the string is written out in sequence by discarding its high eight bits.

writeChar

```
public void writeChar(int v)
```

Throws IOException.

Write a Unicode character into the message buffer at the current position.

writeChars

```
public void writeChars(String s)
```

Throws IOException.

Write a string as a sequence of Unicode characters into the message buffer at the current position.

writeDouble

```
public void writeDouble(double v)
```

Throws IOException

Write a double into the message buffer at the current position. The behavior of this method is determined by the value of the encoding member variable.

Values of MQC.MQENC_FLOAT_IEEE_NORMAL and MQC.MQENC FLOAT IEEE REVERSED write IEEE standard floats in Big-endian and Little-endian formats respectively.

A value of MQC.MQENC_FLOAT_S390 writes a System/390 format floating point number. Note that the range of IEEE doubles is greater than the range of S/390[®] double precision floating point numbers, and so very large numbers cannot be converted.

writeFloat

```
public void writeFloat(float v)
```

Throws IOException.

Write a float into the message buffer at the current position. The behavior of this method is determined by the value of the encoding member variable.

Values of MQC.MQENC_FLOAT_IEEE_NORMAL and MQC.MQENC FLOAT IEEE REVERSED write IEEE standard floats in big-endian and little-endian formats respectively.

A value of MQC.MQENC_FLOAT_S390 will write a System/390 format floating point number.

writeInt

```
public void writeInt(int v)
```

Throws IOException.

Write an integer into the message buffer at the current position. The behavior of this method is determined by the value of the encoding member variable.

A value of MQC.MQENC_INTEGER_NORMAL writes a big-endian integer, a value of MQC.MQENC INTEGER REVERSED writes a little-endian integer.

writeInt4

```
public void writeInt4(int v)
```

Throws IOException.

Synonym for writeInt(), provided for cross-language MQSeries API compatibility.

writeLong

```
public void writeLong(long v)
```

Throws IOException.

Write a long into the message buffer at the current position. The behavior of this method is determined by the value of the encoding member variable.

A value of MQC.MQENC_INTEGER_NORMAL writes a big-endian long, a value of MQC.MQENC_INTEGER_REVERSED writes a little-endian long.

writeInt8

```
public void writeInt8(long v)
```

Throws IOException.

Synonym for writeLong(), provided for cross-language MQSeries API compatibility.

writeObject

```
public void writeObject(Object obj)
```

Throws IOException.

Write the specified object to the message buffer. The class of the object, the signature of the class, and the values of the non-transient and non-static fields of the class and all its supertypes are all written.

writeShort

```
public void writeShort(int v)
```

Throws IOException.

Write a short into the message buffer at the current position. The behavior of this method is determined by the value of the encoding member variable.

A value of MQC.MQENC INTEGER NORMAL writes a big-endian short, a value of MQC.MQENC_INTEGER_REVERSED writes a little-endian short.

writeInt2

```
public void writeInt2(int v)
```

Throws IOException.

Synonym for writeShort(), provided for cross-language MQSeries API compatibility.

writeDecimal2

```
public void writeDecimal2(short v)
```

Throws IOException.

Write a 2-byte packed decimal format number into the message buffer at the current position. The behavior of this method is determined by the value of the encoding member variable.

A value of MQC.MQENC_DECIMAL_NORMAL writes a big-endian packed decimal, a value of MQC.MQENC_DECIMAL_REVERSED writes a little-endian packed decimal.

Parameters

can be in the range -999 to 999.

writeDecimal4

```
public void writeDecimal4(int v)
```

Throws IOException.

Write a 4-byte packed decimal format number into the message buffer at the current position. The behavior of this method is determined by the value of the encoding member variable.

A value of MQC.MQENC_DECIMAL_NORMAL writes a big-endian packed decimal, a value of MQC.MQENC_DECIMAL_REVERSED writes a little-endian packed decimal.

Parameters

can be in the range -9999999 to 99999999.

writeDecimal8

```
public void writeDecimal8(long v)
```

Throws IOException.

Write an 8-byte packed decimal format number into the message buffer at the current position. The behavior of this method is determined by the value of the encoding member variable.

A value of MQC.MQENC_DECIMAL_NORMAL writes a big-endian packed decimal, a value of MQC.MQENC_DECIMAL_REVERSED writes a little-endian packed decimal.

Parameters:

writeUTF

```
public void writeUTF(String str)
```

Throws IOException.

Write a UTF string, prefixed by a 2-byte length field, into the message buffer at the current position.

writeString

public void writeString(String str)

Throws IOException.

Write a string into the message buffer at the current position, converting it to the codeset identified by the characterSet member variable.

MQMessageTracker

```
java.lang.Object

com.ibm.mq.MQMessageTracker

public abstract class MQMessageTracker

extends Object
```

Note: You can use this class only when connected to an MQSeries Version 5 (or higher) queue manager.

This class is inherited by MQDistributionListItem (on page 79) where it is used to tailor message parameters for a given destination in a distribution list.

Variables

feedback

public int feedback

This is used with a message of type MQC.MQMT_REPORT to indicate the nature of the report. The following feedback codes are defined by the system:

- MQC.MQFB_EXPIRATION
- MQC.MQFB_COA
- MQC.MQFB_COD
- MQC.MQFB_QUIT
- MQC.MQFB_PAN
- MQC.MQFB NAN
- MQC.MQFB_DATA_LENGTH_ZERO
- MQC.MQFB_DATA_LENGTH_NEGATIVE
- MQC.MQFB_DATA_LENGTH_TOO_BIG
- MQC.MQFB_BUFFER_OVERFLOW
- MQC.MQFB_LENGTH_OFF_BY_ONE
- MQC.MQFB_IIH_ERROR

Application defined feedback values in the range MQC.MQFB_APPL_FIRST to MQC.MQFB_APPL_LAST can also be used.

The default value of this field is MQC.MQFB_NONE, indicating that no feedback is provided.

messageId

public byte messageId[]

This specifies the message identifier to use when the message is put. If MQC.MQMI_NONE is specified, the queue manager generates a unique message identifier when the message is put. The value of this member variable is updated after the put to indicate the message identifier that was used.

The default value is MQC.MQMI_NONE.

MQMessageTracker

correlationId

public byte correlationId[]

This specifies the correlation identifier to use when the message is put.

The default value is MQC.MQCI_NONE.

accounting Token

public byte accountingToken[]

This is part of the identity context of the message. It allows an application to cause work done as a result of the message to be appropriately charged.

The default value is "MQC.MQACT_NONE".

groupId

public byte[] groupId

A byte string that identifies the message group to which the physical message belongs.

The default value is "MQC.MQGI_NONE".

MQProcess

```
java.lang.Object

com.ibm.mq.MQManagedObject

com.ibm.mq.MQProcess

public class MQProcess

extends MQManagedObject. (on page 90.)
```

MQProcess provides inquire operations for MQSeries processes.

Constructors

MQProcess

```
public MQProcess(MQQueueManager qMgr,
String processName,
int openOptions,
String queueManagerName,
String alternateUserId)
```

Throws MQException.

Access a process on the queue manager qMgr. See accessProcess in the "MQQueueManager" on page 126 for details of the remaining parameters.

Methods

getApplicationId

```
public String getApplicationId()
```

A character string that identifies the application to be started. This information is for use by a trigger monitor application that processes messages on the initiation queue; the information is sent to the initiation queue as part of the trigger message.

Throws MQException if you call this method after you have closed the process.

getApplicationType

```
public int getApplicationType() throws MQException (see page 84)
```

This identifies the nature of the program to be started in response to the receipt of a trigger message. The application type can take any value, but the following values are recommended for standard types:

- MQC.MQAT_AIX
- MQC.MQAT_CICS
- MQC.MQAT_DOS
- MQC.MQAT_IMS
- MQC.MQAT_MVS
- MQC.MQAT_OS2
- MQC.MQAT_OS400
- MQC.MQAT_UNIX
- MQC.MQAT_WINDOWS
- MQC.MQAT_WINDOWS_NT
- MQC.MWQAT_USER_FIRST (lowest value for user-defined application type)

MQProcess

• MQC.MQAT_USER_LAST (highest value for user-defined application type)

getEnvironmentData

```
public String getEnvironmentData()
```

Throws MQException.

A string containing environment-related information pertaining to the application to be started.

getUserData

```
public String getUserData()
```

Throws MQException.

A string containing user information relevant to the application to be started.

close

public synchronized void close()

Throws MQException.

Override of ""MQManagedObject.close"" on page 92.

MQPutMessageOptions

java.lang.Object com.ibm.mq.MQPutMessageOptions

public class MQPutMessageOptions extends Object

This class contains options that control the behavior of MQQueue.put().

Note: The behavior of some of the options available in this class depends on the environment in which they are used. These elements are marked with a *. See "Version 5 extensions operating in other environments" on page 67 for details.

Variables

options

public int options

Options that control the action of MQQueue.put. Any or none of the following values can be specified. If more than one option is required the values can be added together or combined using the bitwise OR operator.

MQC.MQPMO_SYNCPOINT

Put a message with syncpoint control. The message is not visible outside the unit of work until the unit of work is committed. If the unit of work is backed out, the message is deleted.

MQC.MQPMO_NO_SYNCPOINT

Put a message without syncpoint control. Note that, if the syncpoint control option is not specified, a default of 'no syncpoint' is assumed. This applies for all supported platforms, including OS/390.

MQC.MQPMO_NO_CONTEXT

No context is to be associated with the message.

MQC.MQPMO_DEFAULT_CONTEXT

Associate default context with the message.

MOC.MOPMO SET IDENTITY CONTEXT

Set identity context from the application.

MQC.MQPMO_SET_ALL_CONTEXT

Set all context from the application.

MQC.MQPMO_FAIL_IF_QUIESCING

Fail if the queue manager is quiescing.

MQC.MQPMO_NEW_MSG_ID*

Generate a new message id for each sent message.

MQC.MQPMO_NEW_CORREL_ID*

Generate a new correlation id for each sent message.

MQC.MQPMO_LOGICAL_ORDER*

Put logical messages and segments in message groups into their logical order.

Ι

MQPutMessageOptions

MQC.MQPMO_NONE

No options specified. Do not use in conjunction with other options.

MQC.MQPMO_PASS_IDENTITY_CONTEXT

Pass identity context from an input queue handle.

MOC.MOPMO PASS ALL CONTEXT

Pass all context from an input queue handle.

contextReference

public MQQueue ContextReference

This is an input field which indicates the source of the context information.

If the options field includes MQC.MQPMO_PASS_IDENTITY_CONTEXT, or MQC.MQPMO_PASS_ALL_CONTEXT, set this field to refer to the MQQueue from which the context information should be taken.

The initial value of this field is null.

recordFields *

public int recordFields

Flags indicating which fields are to be customized on a per-queue basis when putting a message to a distribution list. One or more of the following flags can be specified:

MQC.MQPMRF_MSG_ID

Use the messageId attribute in the MQDistributionListItem.

MQC.MQPMRF_CORREL_ID

Use the correlationId attribute in the MQDistributionListItem.

MQC.MQPMRF GROUP ID

Use the groupId attribute in the MQDistributionListItem.

MQC.MQPMRF_FEEDBACK

Use the feedback attribute in the MQDistributionListItem.

MQC.MQPMRF_ACCOUNTING_TOKEN

Use the accounting Token attribute in the MQDistributionListItem.

The special value MQC.MQPMRF_NONE indicates that no fields are to be customized.

resolvedOueueName

public String resolvedQueueName

This is an output field that is set by the queue manager to the name of the queue on which the message is placed. This may be different from the name used to open the queue if the opened queue was an alias or model queue.

resolvedQueueManagerName

public String resolvedQueueManagerName

This is an output field set by the queue manager to the name of the queue manager that owns the queue specified by the remote queue name. This may be different from the name of the queue manager from which the queue was accessed if the queue is a remote queue.

MQPutMessageOptions

knownDestCount *

public int knownDestCount

This is an output field set by the queue manager to the number of messages that the current call has sent successfully to queues that resolve to local queues. This field is also set when opening a single queue that is not part of a distribution list.

unknownDestCount *

public int unknownDestCount

This is an output field set by the queue manager to the number of messages that the current call has sent successfully to queues that resolve to remote queues. This field is also set when opening a single queue that is not part of a distribution list.

invalidDestCount *

public int invalidDestCount

This is an output field set by the queue manager to the number of messages that could not be sent to queues in a distribution list. The count includes queues that failed to open as well as queues that were opened successfully, but for which the put operation failed. This field is also set when opening a single queue that is not part of a distribution list.

Constructors

MQPutMessageOptions

public MQPutMessageOptions()

Construct a new MQPutMessageOptions object with no options set, and a blank resolvedQueueName and resolvedQueueManagerName.

MQQueue

```
java.lang.Object
     com.ibm.mq.MQManagedObject
           com.ibm.mq.MQQueue
public class MQQueue
extends MQManagedObject. (See page 90.)
```

MQQueue provides inquire, set, put, and get operations for MQSeries queues. The inquire and set capabilities are inherited from MQ.MQManagedObject.

See also ""MQQueueManager.accessQueue"" on page 129.

Constructors

MQQueue:

```
public MQQueue(MQQueueManager qMgr, String queueName, int openOptions,
               String queueManagerName, String dynamicQueueName,
               String alternateUserId ) throws MQException
```

Throws MQException.

Access a queue on the queue manager qMgr.

See ""MQQueueManager.accessQueue"" on page 129 for details of the remaining parameters.

Methods

get

```
public synchronized void get (MQMessage message,
                             MQGetMessageOptions getMessageOptions,
                             int MaxMsgSize)
```

Throws MQException.

Retrieves a message from the queue, up to a maximum specified message size.

This method takes an MQMessage object as a parameter. It uses some of the fields in the object as input parameters - in particular the messageId and correlationId, so it is important to ensure that these are set as required. (See "Message" on page 209.)

If the get fails the MQMessage object is unchanged. If it succeeds the message descriptor (member variables) and message data portions of the MQMessage are completely replaced with the message descriptor and message data from the incoming message.

Note that all calls to MQSeries from a given MQQueueManager are synchronous. Therefore, if you perform a get with wait, all other threads using the same MQQueueManager are blocked from making further MQSeries calls until the get completes. If you need multiple threads to

access MQSeries simultaneously, each thread must create its own MQQueueManager object.

Parameters

message

An input/output parameter containing the message descriptor information and the returned message data.

getMessageOptions

Options controlling the action of the get. (See "MQGetMessageOptions" on page 86.)

MaxMsgSize

The largest message this call will be able to receive. If the message on the queue is larger than this size, one of two things can occur:

- If the MQC.MQGMO_ACCEPT_TRUNCATED_MSG flag is set in the options member variable of the MQGetMessageOptions object, the message is filled with as much of the message data as will fit in the specified buffer size, and an exception is thrown with completion code MQException.MQCC_WARNING and reason code
 - MQException.MQRC_TRUNCATED_MSG_ACCEPTED.
- If the MQC.MQGMO_ACCEPT_TRUNCATED_MSG flag is not set, the message is left on the queue and an MQException is raised with completion code MQException.MQCC_WARNING and reason code

 $MQException. MQRC_TRUNCATED_MSG_FAILED.$

Throws MQException if the get fails.

get

public synchronized void get(MQMessage message, MQGetMessageOptions getMessageOptions)

Throws MQException.

Retrieves a message from the queue, regardless of the size of the message. For large messages, the get method may have to issue two calls to MQSeries on your behalf, one to establish the required buffer size and one to get the message data itself.

This method takes an MQMessage object as a parameter. It uses some of the fields in the object as input parameters - in particular the messageId and correlationId, so it is important to ensure that these are set as required. (See "Message" on page 209.)

If the get fails, the MQMessage object is unchanged. If it succeeds, the message descriptor (member variables) and message data portions of the MQMessage are completely replaced with the message descriptor and message data from the incoming message.

Note that all calls to MQSeries from a given MQQueueManager are synchronous. Therefore, if you perform a get with wait, all other threads using the same MQQueueManager are blocked from making further MQSeries calls until the get completes. If you need multiple threads to access MQSeries simultaneously, each thread must create its own

MQQueue

MQQueueManager object.

Parameters

message

An input/output parameter containing the message descriptor information and the returned message data.

getMessageOptions

Options controlling the action of the get. (See "MQGetMessageOptions" on page 86 for details.)

Throws MQException if the get fails.

get

```
public synchronized void get(MQMessage message)
```

This is a simplified version of the get method previously described.

Parameters

MQMessage

An input/output parameter containing the message descriptor information and the returned message data.

This method uses a default instance of MQGetMessageOptions to do the get. The message option used is MQGMO_NOWAIT.

put

```
public synchronized void put (MQMessage message,
                             MQPutMessageOptions putMessageOptions)
```

Throws MQException.

Places a message onto the queue.

This method takes an MQMessage object as a parameter. The message descriptor properties of this object may be altered as a result of this method. The values they have immediately after the completion of this method are the values that were put onto the MQSeries queue.

Modifications to the MQMessage object after the put has completed do not affect the actual message on the MQSeries queue.

Performing a put updates the messageId and correlationId. This must be taken into consideration when making further calls to put/get using the same MQMessage object. Also, calling put does not clear the message data,

```
msg.writeString("a");
q.put(msg,pmo);
msg.writeString("b");
q.put(msg,pmo);
```

puts two messages. The first contains "a" and the second "ab".

Parameters

message

Message Buffer containing the Message Descriptor data and

message to be sent.

putMessageOptions

Options controlling the action of the put. (See "MQPutMessageOptions" on page 115)

Throws MQException if the put fails.

put

public synchronized void put(MQMessage message)

This is a simplified version of the put method previously described.

Parameters

MQMessage

Message Buffer containing the Message Descriptor data and message to be sent.

This method uses a default instance of MQPutMessageOptions to do the put.

Note: All the following methods throw MQException if you call the method after you have closed the queue.

getCreationDateTime

public GregorianCalendar getCreationDateTime()

Throws MQException.

The date and time that this queue was created.

getQueueType

public int getQueueType() Throws MQException.

Returns The type of this queue with one of the following values:

- MQC.MQQT_ALIAS
- MQC.MQQT_LOCAL
- MQC.MQQT_REMOTE
- MQC.MQQT_CLUSTER

getCurrentDepth

public int getCurrentDepth()

Throws MQException.

Get the number of messages currently on the queue. This value is incremented during a put call, and during backout of a get call. It is decremented during a non-browse get and during backout of a put call.

getDefinitionType

public int getDefinitionType()

Throws MQException.

Indicates how the queue was defined.

Returns One of the following:

MQC.MQQDT_PREDEFINED

- MQC.MQQDT_PERMANENT_DYNAMIC
- MQC.MQQDT_TEMPORARY_DYNAMIC

getMaximumDepth

public int getMaximumDepth()

Throws MQException.

The maximum number of messages that can exist on the queue at any one time. An attempt to put a message to a queue that already contains this many messages fails with reason code MQException.MQRC_Q_FULL.

getMaximumMessageLength

public int getMaximumMessageLength()

Throws MQException.

This is the maximum length of the application data that can exist in each message on this queue. An attempt to put a message larger than this value fails with reason code MQException.MQRC_MSG_TOO_BIG_FOR_Q.

getOpenInputCount

public int getOpenInputCount()

Throws MQException.

The number of handles that are currently valid for removing messages from the queue. This is the total number of such handles known to the local queue manager, not just those created by the MQSeries classes for Java (using accessQueue).

getOpenOutputCount

public int getOpenOutputCount()

Throws MQException.

The number of handles that are currently valid for adding messages to the queue. This is the *total* number of such handles known to the local queue manager, not just those created by the MQSeries classes for Java (using accessQueue).

getShareability

public int getShareability()

Throws MQException.

Indicates whether the queue can be opened for input multiple times.

Returns One of the following:

- MQC.MQQA_SHAREABLE
- MQC.MQQA_NOT_SHAREABLE

getInhibitPut

public int getInhibitPut()

Throws MQException.

Indicates whether or not put operations are allowed for this queue.

Returns One of the following:

- MQC.MQQA PUT INHIBITED
- MQC.MQQA_PUT_ALLOWED

setInhibitPut

public void setInhibitPut(int inhibit)

Throws MQException.

Controls whether or not put operations are allowed for this queue. The permissible values are:

- MQC.MQQA_PUT_INHIBITED
- MQC.MQQA_PUT_ALLOWED

getInhibitGet

public int getInhibitGet()

Throws MQException.

Indicates whether or not get operations are allowed for this queue.

Returns The possible values are:

- MQC.MQQA_GET_INHIBITED
- MQC.MQQA_GET_ALLOWED

setInhibitGet

public void setInhibitGet(int inhibit)

Throws MQException.

Controls whether or not get operations are allowed for this queue. The permissible values are:

- MQC.MQQA_GET_INHIBITED
- MQC.MQQA_GET_ALLOWED

getTriggerControl

public int getTriggerControl()

Throws MQException.

Indicates whether or not trigger messages are written to an initiation queue, in order to cause an application to be started to service the queue.

Returns The possible values are:

- MQC.MQTC OFF
- MQC.MQTC_ON

setTriggerControl

public void setTriggerControl(int trigger)

Throws MQException.

Controls whether or not trigger messages are written to an initiation queue, in order to cause an application to be started to service the queue. The permissible values are:

- MQC.MQTC_OFF
- MQC.MQTC_ON

getTriggerData

public String getTriggerData()

Throws MQException.

The free-format data that the queue manager inserts into the trigger message when a message arriving on this queue causes a trigger message to be written to the initiation queue.

setTriggerData

public void setTriggerData(String data)

Throws MQException.

Sets the free-format data that the queue manager inserts into the trigger message when a message arriving on this queue causes a trigger message to be written to the initiation queue. The maximum permissible length of the string is given by MQC.MQ_TRIGGER_DATA_LENGTH.

getTriggerDepth

public int getTriggerDepth()

Throws MQException.

The number of messages that have to be on the queue before a trigger message is written when trigger type is set to MQC.MQTT_DEPTH.

setTriggerDepth

public void setTriggerDepth(int depth)

Throws MQException.

Sets the number of messages that have to be on the queue before a trigger message is written when trigger type is set to MQC.MQTT_DEPTH.

getTriggerMessagePriority

public int getTriggerMessagePriority()

Throws MQException.

This is the message priority below which messages do not contribute to the generation of trigger messages (that is, the queue manager ignores these messages when deciding whether a trigger should be generated). A value of zero causes all messages to contribute to the generation of trigger messages.

setTriggerMessagePriority

public void setTriggerMessagePriority(int priority)

Throws MQException.

Sets the message priority below which messages do not contribute to the generation of trigger messages (that is, the queue manager ignores these messages when deciding whether a trigger should be generated). A value of zero causes all messages to contribute to the generation of trigger messages.

getTriggerType

public int getTriggerType()

Throws MQException.

The conditions under which trigger messages are written as a result of messages arriving on this queue.

Returns The possible values are:

- MQC.MQTT_NONE
- MQC.MQTT_FIRST
- MQC.MQTT_EVERY
- MQC.MQTT_DEPTH

setTriggerType

public void setTriggerType(int type)

Throws MQException.

Sets the conditions under which trigger messages are written as a result of messages arriving on this queue. The possible values are:

- MQC.MQTT_NONE
- MQC.MQTT_FIRST
- MQC.MQTT_EVERY
- MQC.MQTT_DEPTH

close

public synchronized void close()

Throws MQException.

Override of ""MQManagedObject.close"" on page 92.

MQQueueManager

```
java.lang.Object
    com.ibm.mq.MQManagedObject
           com.ibm.mg.MQQueueManager
public class MQQueueManager
extends MQManagedObject. (See page 90.)
```

Note: The behavior of some of the options available in this class depends on the environment in which they are used. These elements are marked with a *. See "Chapter 8. Environment-dependent behavior" on page 65 for details.

Variables

isConnected

public boolean isConnected

True if the connection to the queue manager is still open.

Constructors

MQQueueManager

public MQQueueManager(String queueManagerName)

Throws MQException.

Create a connection to the named queue manager.

Note: When using MQSeries classes for Java, the hostname, channel name and port to use during the connection request are specified in the MQEnvironment class. This must be done before calling this constructor.

The following example shows a connection to a queue manager "MYQM", running on a machine with hostname fred.mq.com.

```
MQEnvironment.hostname = "fred.mq.com"; // host to connect to
MQEnvironment.port
                     = 1414;
                                        // port to connect to.
                                        // If I don't set this,
                                        // it defaults to 1414
                                        // (the default MQSeries port)
MQEnvironment.channel = "channel.name"; // the CASE-SENSITIVE
                                        // name of the
                                        // SVR CONN channel on
                                        // the queue manager
MQQueueManager qMgr
                    = new MQQueueManager("MYQM");
```

If the queue manager name is left blank (null or ""), a connection is made to the default queue manager.

See also "MQEnvironment" on page 80.

MQQueueManager

```
public MQQueueManager(String queueManagerName, int options)
```

Throws MQException.

MQQueueManager

This version of the constructor is intended for use only in bindings mode and it uses the extended connection API (MQCONNX) to connect to the queue manager. The options parameter allows you to choose fast or normal bindings. Possible values are:

- MQC.MQCNO_FASTPATH_BINDING for fast bindings *
- MQC.MQCNO_STANDARD_BINDING for normal bindings

MQQueueManager

public MQQueueManager(String queueManagerName, java.util.Hashtable properties)

The properties parameter takes a series of key/value pairs that describe the MQSeries environment for this particular queue manager. These properties, where specified, override the values set by the MQEnvironment class, and allow the individual properties to be set on a queue manager by queue manager basis. See ""MQEnvironment.properties"" on page 81.

Methods

getCharacterSet

public int getCharacterSet()

Throws MQException.

Returns the CCSID (Coded Character Set Identifier) of the queue manager's codeset. This defines the character set used by the queue manager for all character string fields in the application programming interface.

Throws MQException if you call this method after disconnecting from the queue manager.

getMaximumMessageLength

public int getMaximumMessageLength()

Throws MQException.

Returns the maximum length of a message (in bytes) that can be handled by the queue manager. No queue can be defined with a maximum message length greater than this.

Throws MQException if you call this method after disconnecting from the queue manager.

getCommandLevel

public int getCommandLevel()

Throws MQException.

Indicates the level of system control commands supported by the queue manager. The set of system control commands that correspond to a particular command level varies according to the architecture of the platform on which the queue manager is running. See the MQSeries documentation for your platform for further details.

Throws MQException if you call this method after disconnecting from the queue manager.

MQQueueManager

Returns

One of the MQC.MQCMDL_LEVEL_xxx constants

getCommandInputQueueName

public String getCommandInputQueueName()

Throws MQException.

Returns the name of the command input queue defined on the queue manager. This is a queue to which applications can send commands, if authorized to do so.

Throws MQException if you call this method after disconnecting from the queue manager.

getMaximumPriority

public int getMaximumPriority()

Throws MQException.

Returns the maximum message priority supported by the queue manager. Priorities range from zero (lowest) to this value.

Throws MQException if you call this method after disconnecting from the queue manager.

getSyncpointAvailability

public int getSyncpointAvailability()

Throws MQException.

Indicates whether the queue manager supports units of work and syncpointing with the MQQueue.get and MQQueue.put methods.

Returns

- MQC.MQSP_AVAILABLE if syncpointing is available
- MQC.MQSP_NOT_AVAILABLE if syncpointing is not available

Throws MQException if you call this method after disconnecting from the queue manager.

getDistributionListCapable

public boolean getDistributionListCapable()

Indicates whether the queue manager supports distribution lists.

disconnect

public synchronized void disconnect()

Throws MQException.

Terminates the connection to the queue manager. All open queues and processes accessed by this queue manager are closed, and hence become unusable. When you have disconnected from a queue manager the only way to reconnect is to create a new MQQueueManager object.

commit

public synchronized void commit()

Throws MQException.

Calling this method indicates to the queue manager that the application has reached a syncpoint, and that all of the message gets and puts that have occurred since the last syncpoint are to be made permanent. Messages put as part of a unit of work (with the MQC.MQPMO_SYNCPOINT flag set in the options field of MQPutMessageOptions) are made available to other applications. Messages retrieved as part of a unit of work (with the MQC.MQGMO_SYNCPOINT flag set in the options field of MQGetMessageOptions) are deleted.

See also the description of "backout" that follows.

backout

```
public synchronized void backout()
```

Throws MQException.

Calling this method indicates to the queue manager that all the message gets and puts that have occurred since the last syncpoint are to be backed out. Messages put as part of a unit of work (with the MQC.MQPMO_SYNCPOINT flag set in the options field of MQPutMessageOptions) are deleted; messages retrieved as part of a unit of work (with the MQC.MQGMO_SYNCPOINT flag set in the options field of MQGetMessageOptions) are reinstated on the queue.

See also the decription of "commit" above.

accessQueue

```
public synchronized MQQueue accessQueue
(
String queueName, int openOptions,
String queueManagerName,
String dynamicQueueName,
String alternateUserId
)
```

Throws MQException.

Establishes access to an MQSeries queue on this queue manager to get or browse messages, put messages, inquire about the attributes of the queue or set the attributes of the queue.

If the queue named is a model queue, then a dynamic local queue is created. The name of the created queue can be determined by inspecting the name attribute of the returned MQQueue object.

Parameters

queueName

Name of queue to open

openOptions

Options that control the opening of the queue. Valid options are:

MQC.MQOO_BROWSE

Open to browse message

MQC.MQOO_INPUT_AS_Q_DEF

Open to get messages using queue-defined default

MQQueueManager

MQC.MQOO_INPUT_SHARED

Open to get messages with shared access

MQC.MQOO_INPUT_EXCLUSIVE

Open to get messages with exclusive access

MQC.MQOO_OUTPUT

Open to put messages

MQC.MQOO_INQUIRE

Open for inquiry - required if you wish to query properties

MQC.MQOO_SET

Open to set attributes

MQC.MQOO_SAVE_ALL_CONTEXT

Save context when message retrieved*

MQC.MQOO_SET_IDENTITY_CONTEXT

Allows identity context to be set

MQC.MQOO_SET_ALL_CONTEXT

Allows all context to be set

MQC.MQOO ALTERNATE USER AUTHORITY

Validate with the specified user identifier

MQC.MQOO_FAIL_IF_QUIESCING

Fail if the queue manager is quiescing

MQC.MQOO_BIND_AS_QDEF

Use default binding for queue

MQC.MQOO BIND ON OPEN

Bind handle to destination when queue is opened

MQC.MQOO_BIND_NOT_FIXED

Do not bind to a specific destination

MQC.MQOO_PASS_ALL_CONTEXT

Allow all context to be passed

MQC.MQOO_PASS_IDENTITY_CONTEXT

Allow identity context to be passed

If more than one option is required the values can be added together or combined using the bitwise OR operator. See the MQSeries MQSeries Application Programming Reference for a fuller description of these options.

queueManagerName

Name of the queue manager on which the queue is defined. A name which is entirely blank, or which is null, denotes the queue manager to which this MQQueueManager object is connected.

dynamicQueueName

This parameter is ignored unless queueName specifies the name of a model queue. If it does, this parameter specifies the name of the dynamic queue to be created. A blank or null name is not valid if queueName specifies the name of a model queue. If the last non-blank character in the name is an asterisk (*), the queue manager replaces the asterisk with a string of characters that guarantees that the name generated for the queue is unique on this queue manager.

alternateUserId

If MQOO_ALTERNATE_USER_AUTHORITY is specified in the openOptions parameter this parameter specifies the alternate user identifier that is to be used to check the authorization for the open. If MQOO_ALTERNATE_USER_AUTHORITY is not specified this parameter can be left blank (or null).

Returns

MQQueue that has been successfully opened

Throws MQException if the open fails.

See also ""accessProcess"".

accessQueue

Throws MQException if you call this method after disconnecting from the queue manager.

Parameters

queueName

Name of queue to open

openOptions

Options that control the opening of the queue

See ""MQQueueManager.accessQueue"" on page 129 for details of the parameters.

queueManagerName, dynamicQueueName, and alternateUserId are set to "".

accessProcess

Throws MQException.

Establishes access to an MQSeries process on this queue manager to inquire about the process attributes.

Parameters

processName

Name of process to open.

openOptions

Options that control the opening of the process. Inquire is automatically added to the options specified, so there is no need to specify it explicitly.

Valid options are:

MQC.MQOO_ALTERNATE_USER_AUTHORITY

Validate with the specified user id

MQC.MQOO_FAIL_IF_QUIESCING

Fail if the queue manager is quiescing

If more than one option is required, the values can be added together or combined using the bitwise OR operator. See the MQSeries Application Programming Reference for a fuller description of these options.

queueManagerName

Name of the queue manager on which the process is defined. Applications should leave this parameter blank or null.

alternateUserId

If MOOO ALTERNATE USER AUTHORITY is specified in the openOptions parameter this parameter specifies the alternate user identifier that is to be used to check the authorization for the open. If MQOO_ALTERNATE_USER_AUTHORITY is not specified this parameter can be left blank (or null).

Returns

MQProcess that has been successfully opened.

Throws MQException if the open fails.

See also ""MQQueueManager.accessQueue"" on page 129.

accessProcess

This is a simplified version of the AccessProcess method previously described.

```
public synchronized MQProcess accessProcess
                       String processName,
                       int openOptions
```

This is a simplified version of the AccessQueue method previously described.

Parameters

processName

The name of the process to open.

openOptions

Options that control the opening of the process.

See ""accessProcess"" on page 131 for details of the options.

queueManagerName and alternateUserId are set to "".

accessDistributionList

```
public synchronized MQDistributionList accessDistributionList
          MQDistributionListItem[] litems, int openOptions,
          String alternateUserId
```

Throws MQException.

Parameters

The items to be included in the distribution list. litems

openOptions

Options that control the opening of the distribution list.

alternateUserId

If MQOO_ALTERNATE_USER_AUTHORITY is specified in the openOptions parameter this parameter specifies the alternate user identifier that is to be used to check the authorization for the open. If MQOO_ALTERNATE_USER_AUTHORITY is not specified this parameter can be left blank (or null).

Returns

A newly created MQDistributionList which is open and ready for put operations.

Throws MQException if the open fails.

See also ""MQQueueManager.accessQueue"" on page 129.

accessDistributionList

This is a simplified version of the AccessDistributionList method previously described.

```
public \ synchronized \ MQD is tribution List \ access Distribution List
            MQDistributionListItem[] litems,
            int openOptions,
```

Parameters

The items to be included in the distribution list.

openOptions

Options that control the opening of the distribution list.

See ""accessDistributionList"" on page 132 for details of the parameters.

alternateUserId is set to "".

begin* (bindings connection only)

public synchronized void begin()

Throws MQException.

This method is supported only by the MQSeries classes for Java in bindings mode and it signals the queue manager that a new unit of work is starting.

Do not use this method for applications that use local one-phase transactions.

isConnected

```
public boolean isConnected()
```

Returns the value of the isConnected variable.

MQC

public interface MQC extends Object

The MQC interface defines all the constants used by the MQSeries Java programming interface. To refer to one of these constants from within your programs, prefix the constant name with "MQC.". For example, you can set the close options for a queue as follows:

```
MQQueue queue;
queue.closeOptions = MQC.MQCO_DELETE; // delete the
                                       // queue when
                                       // it is closed
 . . .
```

A full description of these constants can be found in the MQSeries Application Programming Reference book.

MQReceiveExit

```
public interface MQReceiveExit
extends Object
```

The receive exit interface allows you to examine and possibly alter the data received from the queue manager by the MQSeries classes for Java.

Note: This interface does not apply when connecting directly to MQSeries in bindings mode.

To provide your own receive exit, define a class that implements this interface. Create a new instance of your class and assign the MQEnvironment.receiveExit variable to it before constructing your MQQueueManager object. For example:

```
// in MyReceiveExit.java
class MyReceiveExit implements MQReceiveExit {
  // you must provide an implementation
 // of the receiveExit method
 public byte[] receiveExit(
  MQChannelExit
                   channelExitParms,
  MQChannelDefinition channelDefinition,
                     agentBuffer)
  byte[]
   // your exit code goes here...
// in your main program...
MQEnvironment.receiveExit = new MyReceiveExit();
       // other initialization
MQQueueManager qMgr = new MQQueueManager("");
```

Methods

receiveExit

```
public abstract byte[] receiveExit(MQChannelExit channelExitParms,
                           MQChannelDefinition channelDefinition,
                           byte agentBuffer[])
```

The receive exit method that your class must provide. This method will be invoked whenever the MQSeries classes for Java receives some data from the queue manager.

Parameters

channelExitParms

Contains information regarding the context in which the exit is being invoked. The exitResponse member variable is an output parameter that you use to tell the MQSeries classes for Java what action to take next. See "MQChannelExit" on page 74 for further details.

channelDefinition

Contains details of the channel through which all communications with the queue manager take place.

agentBuffer

If the channelExitParms.exitReason is MQChannelExit.MQXR_XMIT, agentBuffer contains the data received from the queue manager; otherwise agentBuffer is null.

MQReceiveExit

Returns

If the exit response code (in channelExitParms) is set so that the MQSeries classes for Java can now process the data (MQXCC_OK), your receive exit method must return the data to be processed. The simplest receive exit, therefore, consists of the single line "return agentBuffer;".

See also:

- "MQC" on page 134
- "MQChannelDefinition" on page 72

MQSecurityExit

```
public interface MQSecurityExit
extends Object
```

The security exit interface allows you to customize the security flows that occur when an attempt is made to connect to a queue manager.

Note: This interface does not apply when connecting directly to MQSeries in bindings mode.

To provide your own security exit, define a class that implements this interface. Create a new instance of your class and assign the MQEnvironment.securityExit variable to it before constructing your MQQueueManager object. For example:

```
// in MySecurityExit.java
class MySecurityExit implements MQSecurityExit {
 // you must provide an implementation
 // of the securityExit method
 public byte[] securityExit(
   MQChannelExit
                   channelExitParms,
   MQChannelDefinition channelDefinition,
                      agentBuffer)
   byte[]
    // your exit code goes here...
// in your main program...
MQEnvironment.securityExit = new MySecurityExit();
       // other initialization
MQQueueManager qMgr = new MQQueueManager("");
```

Methods

securityExit

```
public abstract byte[] securityExit(MQChannelExit channelExitParms,
                           MQChannelDefinition channelDefinition,
                           byte agentBuffer[])
```

The security exit method that your class must provide.

Parameters

channelExitParms

Contains information regarding the context in which the exit is being invoked. The exitResponse member variable is an output parameter that you use to tell the MQSeries Client for Java what action to take next. See the "MQChannelExit" on page 74 for further details.

channelDefinition

Contains details of the channel through which all communications with the queue manager take place.

agentBuffer

If the channelExitParms.exitReason is MQChannelExit.MQXR_SEC_MSG, agentBuffer contains the security message received from the queue manager; otherwise agentBuffer is null.

MQSecurityExit

Returns If the exit response code (in channelExitParms) is set so that a message is to be transmitted to the queue manager, your security exit method must return the data to be transmitted.

See also:

- "MQC" on page 134
- "MQChannelDefinition" on page 72

MQSendExit

```
public interface MQSendExit
extends Object
```

The send exit interface allows you to examine and possibly alter the data sent to the queue manager by the MQSeries Client for Java.

Note: This interface does not apply when connecting directly to MQSeries in bindings mode.

To provide your own send exit, define a class that implements this interface. Create a new instance of your class and assign the MQEnvironment.sendExit variable to it before constructing your MQQueueManager object. For example:

```
// in MySendExit.java
class MySendExit implements MQSendExit {
  // you must provide an implementation of the sendExit method
 public byte[] sendExit(
   MQChannelExit channelExitParms,
   MQChannelDefinition channelDefinition,
   byte[]
                      agentBuffer)
    // your exit code goes here...
// in your main program...
MQEnvironment.sendExit = new MySendExit();
... // other initialization
MQQueueManager qMgr = new MQQueueManager("");
```

Methods

sendExit

```
public abstract byte[] sendExit(MQChannelExit channelExitParms,
                            MQChannelDefinition channelDefinition,
                            byte agentBuffer[])
```

The send exit method that your class must provide. This method is invoked whenever the MQSeries classes for Java wishes to transmit some data to the queue manager.

Parameters

channelExitParms

Contains information regarding the context in which the exit is being invoked. The exitResponse member variable is an output parameter that you use to tell the MQSeries classes for Java what action to take next. See "MQChannelExit" on page 74 for further details.

channelDefinition

Contains details of the channel through which all communications with the queue manager take place.

agentBuffer

If the channelExitParms.exitReason is

MQChannelExit.MQXR_XMIT, agentBuffer contains the data to be transmitted to the queue manager; otherwise agentBuffer is null.

MQSendExit

Returns

If the exit response code (in channelExitParms) is set so that a message is to be transmitted to the queue manager (MQXCC_OK), your send exit method must return the data to be transmitted. The simplest send exit, therefore, consists of the single line "return agentBuffer;".

See also:

- "MQC" on page 134
- "MQChannelDefinition" on page 72

Part 3. Programming with MQ JMS

Chapter 10. Writing MQ JMS programs 143	3 Message Body
The JMS model	13
Building a Connection	Chapter 13. JMS interfaces and classes 177
Retrieving the factory from JNDI 14	
Using the factory to create a connection 14	45 MOSeries IMS classes
Creating factories at runtime	BytesMessage
Starting the connection	15 Methods
Choosing client or bindings transport 14	
Obtaining a Session	
Sending a message	
Setting properties with the 'set' method 14	
Message types	
Receiving a message	
Message Selectors	
Asynchronous Delivery	
Closing down	
JVM hang at shutdown	51 Fields
Handling errors	
Exception listener	MQSeries constructors
	Methods
Chapter 11. Programming Publish/Subscribe	ExceptionListener
applications	3 Methods
Writing a simple Pub/Sub application	
Import required packages	
Obtain or create JMS objects	63 Message
Publish messages	Fields
Receive subscriptions	
Close down unwanted resources	55 MessageConsumer
Using Topics	
Topic Names	
Creating topics at runtime	
Subscriber options	68 MessageProducer
Creating non-durable subscribers	Nessager routicer
Creating durable subscribers	
Using Message Selectors	
Suppressing local publications	
Combining the subscriber options	68 ObjectMessage
Solving Pub/Sub problems	69 Methods
Incomplete Pub/Sub close down	69 Queue
Handling broker reports	MQSeries constructors
Tranding broker reports	Methods
Chanter 10 IMC massages 10	
Chapter 12. JMS messages	
Message selectors	
Mapping JMS messages onto MQSeries messages 16	
The MQRFH2 Header	
JMS Fields and Properties with corresponding	QueueConnectionFactory
MQMD Fields	MQSeries constructor
Mapping JMS fields onto MQSeries fields	Methods
(Outgoing Messages)	
Mapping JMS header fields at	Methods
send()/publish()	
Mapping JMS Property Fields	
Mapping JMS Provider-Specific Fields 17.	
Mapping MQSeries fields onto JMS Fields	QueueSender
(Incoming Messages)	
Mapping JMS to a Native MQSeries Application 17-	74 QueueSession

Methods								245
Session								248
Fields								248
Methods								248
StreamMessage.								252
Methods								252
TemporaryQueue								259
Methods								259
TemporaryTopic								260
MQSeries cons	tru	cto	r.					260
Methods								260
TextMessage								261
Methods								261
Topic								262
MQSeries cons	tru	cto	r.					262
Methods								262
TopicConnection								264
Methods								264
TopicConnectionF	act	ory	7.					266
MQSeries cons	tru	cto	r.					266
Methods								266
TopicPublisher .								269
Methods								269
TopicRequestor.								272
Constructors.								272
Methods								272
TopicSession								274
MQSeries cons	tru	cto	r.					274
Methods								274
TopicSubscriber.								277
Methods								

Chapter 10. Writing MQ JMS programs

This chapter provides information to assist with writing MQ JMS applications. It provides a brief introduction to the JMS model, and detailed information on programming some common tasks that application programs are likely to need to perform.

The JMS model

JMS defines a generic view of a message passing service and it is important to understand this view, and how it maps onto the underlying MQSeries transport.

The generic JMS model is based around the following interfaces that are defined in Sun's javax.jms package:

Connection

Provides access to the underlying transport, and is used to create **Sessions**.

Session

Provides a context for producing and consuming messages, including the methods used to create **MessageProducers** and **MessageConsumers**.

MessageProducer

Used to send messages.

MessageConsumer

Used to receive messages.

It is important to note that a **Connection** is thread safe, but **Sessions**, **MessageProducers** and **MessageConsumers** are not. The recommended strategy is to use one Session per application thread.

In MQSeries terms:

Connection

Provides a scope for temporary queues, as well as a place to hold the parameters that control how to connect to MQSeries (for example, the name of the queue manager, and the name of the remote host if using the MQSeries Java client connectivity).

Session

Contains an HCONN and therefore defines a transactional scope.

MessageProducer and MessageConsumer

Contain an HOBJ that defines a particular queue for writing to or reading from.

Note that normal MQSeries rules apply:

- Only a single operation can be in progress per HCONN at any given time, so
 the MessageProducers or MessageConsumers associated with a Session can not
 be called concurrently. This is consistent with the JMS restriction of a single
 thread per Session.
- PUTs can use remote queues, but GETs can only be applied to queues on the local queue manager.

JMS model

The generic JMS interfaces are subclassed into more specific versions for 'Point to Point' and 'Pub/Sub' behavior.

The point to point versions are:

- QueueConnection
- OueueSession
- QueueSender
- · QueueReceiver.

One of the key ideas in JMS is that it is possible, and strongly recommended, to write application programs using only references to the interfaces in javax.jms. All vendor specific information is encapsulated in implementations of:

- QueueConnectionFactory
- TopicConnectionFactory
- Queue
- Topic

These are known as 'administered objects', which are so named because they can be built using a vendor-supplied administration tool and can be stored in a JNDI namespace. A JMS application can retrieve these objects from the namespace and use them without needing to know which vendor provided the implementation.

Building a Connection

Connections are not created directly, but are built using a connection factory. Factory objects can be stored in a JNDI namespace, allowing the JMS application to be insulated from provider-specific information. Details of how to create and store factory objects are given in "Chapter 5. Using the MQ JMS administration tool" on page 31.

If you do not have a JNDI namespace available, see "Creating factories at runtime" on page 145.

Retrieving the factory from JNDI

To retrieve an object from a JNDI namespace an initial context must be setup as shown in this fragment taken from the IVTRun sample file:

```
import javax.jms.*;
import javax.naming.*;
import javax.naming.directory.*;
 java.util.Hashtable environment = new java.util.Hashtable();
 environment.put(Context.INITIAL CONTEXT FACTORY, icf);
 environment.put(Context.PROVIDER URL, url);
 Context ctx = new InitialDirContext( environment );
where:
icf
        defines a factory class for the initial context
url
        defines a context specific URL
```

(See Sun's INDI documentation for more details of INDI usage.)

Note: Some combinations of the JNDI packages and LDAP service providers can result in an LDAP error 84. To resolve the problem, insert the following line before the call to InitialDirContext.

```
environment.put(Context.REFERRAL, "throw");
```

Having obtained an initial context, objects are retrieved from the namespace with the lookup() method. The following code retrieves a QueueConnectionFactory named ivtQCF from an LDAP-based namespace:

```
QueueConnectionFactory factory;
factory = (QueueConnectionFactory)ctx.lookup("cn=ivtQCF");
```

Using the factory to create a connection

The createQueueConnection() method on the factory object is used to create a 'Connection' as shown in the following code:

```
QueueConnection connection;
connection = factory.createQueueConnection();
```

Creating factories at runtime

If a JNDI namespace is not available it is possible to create factory objects at runtime. However, using this method reduces the portability of the JMS application as it requires references to MQSeries specific classes.

The following code creates a QueueConnectionFactory with all default settings: factory = new com.ibm.mq.jms.MQQueueConnectionFactory();

(The com.ibm.mq.jms. prefix may be omitted if you choose to import the com.ibm.mq.jms package instead.)

A connection created from the above factory uses the Java bindings to connect to the default queue manager on the local machine. The set methods shown in Table 17 can be used to customize the factory with MQSeries specific information.

Starting the connection

The JMS specification defines that connections should be created in the 'stopped' state. Until the connection is started, no messages can be received by MessageConsumers that are associated with the connection. To start the connection, issue the following command:

connection.start();

Table 17. Set methods on MQQueueConnectionFactory

Method	Description		
setCCSID(int)	Used to set the MQEnvironment.CCSID property		
setChannel(String)	The name of the channel for a client connection		
setHostName(String)	The name of the host for a client connection		
setPort(int)	The port for a client connection		
setQueueManager(String)	The name of the queue manager		
setTemporaryModel(String)	The name of a model queue used to generate a temporary destination as a result of a call to QueueSession.createTemporaryQueue(). It is recommended that this be the name of a temporary dynamic queue rather than a permanent dynamic queue.		

Building a connection

Table 17. Set methods on MQQueueConnectionFactory (continued)

Method	Description
setTransportType(int)	Specify how to connect to MQSeries. The options currently available are: • JMSC.MQJMS_TP_BINDINGS_MQ (the default) • JMSC.MQJMS_TP_CLIENT_MQ_TCPIP. JMSC is in the package com.ibm.mq.jms
setReceiveExit(String) setSecurityExit(String) setSendExit(String) setReceiveExitInit(String) setSecutityExitInit(String) setSendExitInit(String)	These methods exist to allow the use of the send, receive and security exits provided by the underlying MQSeries Classes for Java. The set*Exit methods take the name of a class which implements the relevant exit methods. (See the MQSeries 5.1 product documentation for details.)
	In addition the class must implement a constructor with a single String parameter. This string is used to provide any initialization data that may be required by the exit, and is set to the value provided in the corresponding set*ExitInit method.

Choosing client or bindings transport

MQJMS can communicate with MQSeries using either the client or bindings transports. Use of the Java bindings requires the JMS application and the MQSeries queue manager to be located on the same machine. The client permits the queue manager to be on a different machine to the application.

The transport to be used is determined by the contents of the connection factory object. "Chapter 5. Using the MQ JMS administration tool" on page 31 describes how to define a factory object for use with client or bindings transport.

The following code fragment illustrates how you can define the transport within an application:

```
String HOSTNAME = "machine1";
String QMGRNAME = "machine1.QM1";
String CHANNEL = "SYSTEM.DEF.SVRCONN";
factory = new MQQueueConnectionFactory();
factory.setTransportType(JMSC.MQJMS_TP_CLIENT_MQ_TCPIP);
factory.setQueueManager(QMGRNAME);
factory.setHostName(HOSTNAME);
factory.setChannel(CHANNEL);
```

Obtaining a Session

Once a connection has been made, use the createQueueSession method on the QueueConnection to obtain a session.

The method takes two parameters:

- 1. A boolean that determines whether the session is 'transacted' or 'non-transacted'
- 2. A parameter that determines the 'acknowledge' mode.

The simplest case is that of the 'non-transacted' session with AUTO ACKNOWLEDGE, as shown in the following code fragment:

```
QueueSession session;
boolean transacted = false;
session = connection.createQueueSession(transacted,
                                        Session.AUTO ACKNOWLEDGE);
```

Note: A connection is thread safe, but sessions (and objects created from them) are not. The recommended practice for multi-threaded applications is to use a separate session for each thread.

Sending a message

Messages are sent using a MessageProducer. For point-to-point this is a QueueSender that is created using the createSender method on QueueSession. A QueueSender is normally created for a specific queue, so that all messages sent using that sender are sent to the same destination. The destination is specified using a Queue object. Queue objects can be either created at runtime, or built and stored in a JNDI namespace.

Queue objects are retrieved from JNDI in the following way: Queue ioQueue; ioQueue = (Queue)ctx.lookup(qLookup);

MQ JMS provides an implementation of Queue in com.ibm.mq.jms.MQQueue. It contains properties for controlling the details of MQSeries specific behavior, but in many cases it is possible to use the default values. JMS defines a standard way of specifying the destination which minimizes the MQSeries specific code in the application. This mechanism uses the QueueSession.createQueue method which takes a string parameter describing the destination. The string itself is still in a vendor specific format, but this is a more flexible approach than directly referencing the vendor classes.

MQ JMS accepts two forms for the string parameter of createQueue().

 The first is the name of the MQSeries queue, as illustrated in the following fragment taken from the IVTRun program in the samples directory:

```
public static final String QUEUE = "SYSTEM.DEFAULT.LOCAL.QUEUE";
 ioQueue = session.createQueue( QUEUE );
```

 The second and more powerful form is based on 'uniform resource identifiers' (URI) and allows the specification of remote queues (queues on a queue manager other than the one to which you have connected), as well as the setting of the other properties contained in a com.ibm.mq.jms.MQQueue object.

The URI for a queue begins with the sequence queue://, followed by the name of the queue manager on which the queue resides, a further '/', the name of the queue, and optionally, a list of name-value pairs to set the remaining Queue properties. For example, the URI equivalent of the previous example is: ioQueue = session.createQueue("queue:///SYSTEM.DEFAULT.LOCAL.QUEUE");

Note that the name of the queue manager has been omitted. This is interpreted as the queue manager to which the owning QueueConnection is connected at the time when the Queue object is used.

The following example connects to queue 'Q1' on queue manager 'HOST1.QM1', and causes all messages to be sent as non-persistent and priority 5:

```
ioQueue = session.createQueue("queue://HOST1.QM1/Q1?persistence=1&priority=5");
```

Sending a message

Table 18 lists the names that can be used in the name-value part of the URI. A disadvantage of this format is that it doesn't support symbolic names for the values, so where appropriate the 'special' values have been indicated below. It should be noted that these special values may be subject to change. (See "Setting properties with the 'set' method" for an alternative method for setting properties.)

Table 18. Property names for queue URIs

Property	Description	Values
expiry	Lifetime of the message in milliseconds	0 for unlimited, positive integers for timeout (ms)
priority	Priority of the message	0 through 9, -1=QDEF, -2=APP
persistence	Whether the message should be 'hardened' to disk	1=non-persistent, 2=persistent, -1=QDEF, -2=APP
CCSID	Character set of the destination	integers - valid values listed in base MQSeries documentation.
targetClient	Whether the receiving application is JMS compliant or not	0=JMS, 1=MQ
encoding	How to represent numeric fields	An integer value as described in the base MQSeries documentation

where:

QDEF - a special value that means the property should be determined by the configuration of the MQSeries queue.

APP - a special value that means the JMS application can control this property.

After obtaining a Queue object (either using createQueue as above or from [NDI) it must be passed into the createSender method to create a QueueSender: QueueSender queueSender = session.createSender(ioQueue);

The resulting queueSender object is used to send messages using the send method: queueSender.send(outMessage);

Setting properties with the 'set' method

Queue properties can be set by creating an instance of com.ibm.mq.jms.MQQueue using the default constructor and then filling in the required values with public set methods. This method allows symbolic names to be used for the property values, but, because these values are vendor specific and are embedded in the code, the applications become less portable.

The following code fragment shows the setting of a queue property with a set method.

```
com.ibm.mq.jms.MQQueue q1 = new com.ibm.mq.jms.MQQueue();
     q1.setBaseQueueManagerName("HOST1.QM1");
     q1.setBaseQueueName("Q1");
     q1.setPersistence(DeliveryMode.NON_PERSISTENT);
     q1.setPriority(5);
```

Table 19 on page 149 shows the symbolic property values that are supplied with MQ JMS for use with the set methods.

Table 19. Symbolic values for queue properties

Property	Admin tool keyword	Values
expiry	UNLIM APP	JMSC.MQJMS_EXP_UNLIMITED JMSC.MQJMS_EXP_APP
priority	APP QDEF	JMSC.MQJMS_PRI_APP JMSC.MQJMS_PRI_QDEF
persistence	APP QDEF PERS NON	JMSC.MQJMS_PER_APP JMSC.MQJMS_PER_QDEF JMSC.MQJMS_PER_PER JMSC.MQJMS_PER_NON
targetClient	JMS MQ	JMSC.MQJMS_CLIENT_JMS-COMPLIANT JMSC.MQJMS_CLIENT_NONJMS_MQ
encoding	Integer(N) Integer(R) Decimal(N) Decimal(R) Float(N) Float(R) Native	JMSC.MQJMS_ENCODING_INTEGER_NORMAL JMSC.MQJMS_ENCODING_INTEGER_REVERSED JMSC.MQJMS_ENCODING_DECIMAL_NORMAL JMSC.MQJMS_ENCODING_DECIMAL_REVERSED JMSC.MQJMS_ENCODING_FLOAT_IEEE_NORMAL JMSC.MQJMS_ENCODING_FLOAT_IEEE_REVERSED JMSC.MQJMS_ENCODING_NATIVE

See "The ENCODING property" on page 40 for a discussion on encoding.

Message types

JMS provides several message types, each of which embodies some knowledge of its content. To avoid referencing the vendor specific class names for the message types, methods are provided on the Session object for message creation.

In the sample program a text message is created in the following manner:

```
System.out.println( "Creating a TextMessage");
TextMessage outMessage = session.createTextMessage();
System.out.println("Adding Text");
outMessage.setText(outString);
```

The message types that can be used are:

- BytesMessage
- MapMessage
- ObjectMessage
- StreamMessage
- TextMessage

Details of these types can be found in "Chapter 13. JMS interfaces and classes" on page 177.

Receiving a message

Messages are received with a QueueReceiver. This is created from a Session using the createReceiver() method. This method takes a Queue parameter to define where the messages are received from. See "Sending a message" on page 147 for a details of how to create a Queue object.

The sample program creates a receiver and reads back the test message with the following code:

Receiving a message

```
QueueReceiver queueReceiver = session.createReceiver(ioQueue);
Message inMessage = queueReceiver.receive(1000);
```

The parameter in the receive call is a timeout in milliseconds which defines how long the method should wait if no message is immediately available. The parameter may be omitted, in which case the call blocks indefinitely. If you want no delay, use the receiveNoWait() method.

The receive methods return a message of the appropriate type. For example, if a TextMessage is put on a queue then when the message is received the object returned is an instance of TextMessage.

To extract the content from the body of the message it is necessary to cast from the generic Message class (which is the declared return type of the receive methods) to the more specific subclass such as TextMessage. If the received message type is not known, the 'instanceof' operator may be used to determine which type it is. It is good practice always to test the message class before casting so that unexpected errors can be handled gracefully.

The following code illustrates the use of 'instanceof' and extracting the content from a TextMessage:

```
if (inMessage instanceof TextMessage) {
 String replyString = ((TextMessage) inMessage).getText();
} else {
 // Print error message if Message was not a TextMessage.
 System.out.println("Reply message was not a TextMessage");
```

Message Selectors

JMS provides a mechanism for selecting a subset of the messages on a queue to be returned by a receive call. When creating a QueueReceiver, a string can be provided which contains an SQL expression to determine which messages to retrieve. The selector can refer to fields in the JMS message header as well as fields in the message properties (these are effectively application defined header fields). Details of the header field names, as well as the syntax for the SQL selector can be found in "Chapter 12. JMS messages" on page 161.

The following example shows how to select for a user defined property named myProp:

```
queueReceiver = session.createReceiver(ioQueue, "myProp = 'blue'");
```

Note: The JMS specification does not permit the selector associated with a receiver to be changed. Once a receiver has been created the selector is fixed for the lifetime of that receiver. This means that, if different selectors are required it is necessary to create new receivers.

Asynchronous Delivery

As an alternative to making calls to QueueReceiver.receive(), a method can be registered to be called automatically when a suitable message is available. The following fragment illustrates the mechanism:

```
import javax.jms.*;
public class MyClass implements MessageListener
```

Receiving a message

```
// The method that will be called by JMS when a message
// is available.
public void onMessage(Message message)
{
    System.out.println("message is "+message);
    // application specific processing here
    .
    .
    .
    // In Main program (possibly of some other class)
    MyClass listener = new MyClass();
    queueReceiver.setMessageListener(listener);

// main program can now continue with other application specific
// behavior.
```

Note: Using asynchronous delivery with a QueueReceiver marks the entire Session as asynchronous. It is an error to make an explicit call to the receive methods of a QueueReceiver associated with a Session using asynchronous delivery.

Closing down

Garbage collection alone cannot release all MQSeries resources in a timely manner, particularly if the application requires the creation of many short lived JMS objects at the Session level or below. It is therefore important to call the close() methods of the various classes (QueueConnection, QueueSession, QueueSender and QueueReceiver) when the resources are no longer required.

JVM hang at shutdown

If an MQ JMS application finishes without calling Connection.close() some JVMs will appear to hang. If this problem occurs, the application should be edited to include a call to Connection.close(), or the JVM may be terminated with Ctrl-C.

Handling errors

Runtime errors in a JMS application are reported by exceptions. The majority of methods in JMS throw JMSExceptions to indicate errors. It is good programming practice to catch these exceptions and display them on a suitable output.

Unlike normal Java Exceptions, a JMSException may contain a further exception embedded within it. For JMS this can be a valuable way of passing important detail from the underlying transport. In the case of MQ JMS, when MQSeries raises an MQException, this exception is usually included as the embedded exception within a JMSException.

The implementation of JMSException does not include the embedded exception in the output of its toString() method. It is therefore necessary to explicitly check for an embedded exception and print it out, as shown in the following fragment:

```
try {
    .
    . code which may throw a JMSException
```

Handling errors

```
} catch (JMSException je) {
 System.err.println("caught "+je);
 Exception e = je.getLinkedException();
 if (e != null) {
   System.err.println("linked exception: "+e);
```

Exception listener

When using asynchronous message delivery, the application code is not able to catch exceptions raised by failures to receive messages, because the application code does not make explicit calls to receive() methods. To cope with this situation it is possible to register an ExceptionListener, which is an instance of a class that implements the onException() method. When a serious error occurs, this method is called with the JMSException passed as its only parameter. Further details can be found in Sun's JMS documentation.

Chapter 11. Programming Publish/Subscribe applications

This section provides the reader with an introduction to the programming model used when writing Publish/Subscribe applications using the MQSeries Classes for Java Message Service.

Writing a simple Pub/Sub application

This section walks through a simple MQSeries classes for Java Message Service (JMS) application.

Import required packages

An MQSeries classes for Java Message Service (JMS) application starts with a number of import statements which should at least include the following:

Obtain or create JMS objects

The next step is to obtain or create a number of JMS objects:

- 1. Obtain a TopicConnectionFactory
- 2. Create a TopicConnection
- 3. Create a TopicSession
- 4. Obtain a Topic from JNDI
- 5. Create TopicPublishers and TopicSubscribers

Many of these processes are similar to those used for point-to-point as shown in the following:

Obtain a TopicConnectionFactory

The preferred method of doing this is to use JNDI lookup to maintain portability of the application code. The following code initializes a JNDI context:

```
String CTX_FACTORY = "com.sun.jndi.ldap.LdapCtxFactory";
String INIT_URL = "ldap://server.company.com/o=company_us,c=us";

Java.util.Hashtable env = new java.util.Hashtable();
env.put( Context.INITIAL_CONTEXT_FACTORY, CTX_FACTORY );
env.put( Context.PROVIDER_URL, INIT_URL );
env.put( Context.REFERRAL, "throw" );

Context ctx = null;
try {
   ctx = new InitialDirContext( env );
} catch( NamingException nx ) {
   // Add code to handle inability to connect to JNDI context
}
```

Note: The CTX_FACTORY and INIT_URL variables need customizing to suit your installation and your JNDI service provider.

The properties required by JNDI initialization are placed in a hashtable, that is passed to the InitialDirContext constructor. If this connection fails,

writing Pub/Sub applications

an exception is thrown to indicate that the administered objects required later in the application are not available.

Now obtain a TopicConnectionFactory using a lookup key which the administrator has defined:

```
TopicConnectionFactory factory;
factory = (TopicConnectionFactory)lookup("cn=sample.tcf");
```

Create a TopicConnection

This is created from the TopicConnectionFactory object. Connections are always initialized in a stop state and need to be started with the following code:

```
TopicConnection conn;
conn = factory.createTopicConnection();
conn.start();
```

Create a TopicSession

This is created with the TopicConnection. This method takes two parameters, one to signify whether the session is transacted, and one to specify the acknowledgement mode:

```
TopicSession session = conn.createTopicSession( false,
                                            Session.AUTO ACKNOWLEDGE );
```

Obtain a Topic

This object is obtained from JNDI for use with TopicPublishers and TopicSubscribers that are created later. The following code retrieves a Topic:

```
Topic topic = null;
 try {
   topic = (Topic)ctx.lookup( "cn=sample.topic" );
 } catch( NamingException nx ) {
   // Add code to handle inability to retrieve Topic from JNDI
```

Create consumers and producers of publications

Depending on the nature of the JMS client application being written, either a subscriber or a publisher (or both) needs to be created. Use the createPublisher and createSubscriber methods as follows:

```
// Create a publisher, publishing on the given topic
TopicPublisher pub = session.createPublisher( topic );
// Create a subscriber, subscribing on the given topic
TopicSubscriber sub = session.createSubscriber( topic );
```

Publish messages

The TopicPublisher object, pub, is used to publish messages, rather like a QueueSender is used in the point-to-point domain. The following fragment creates a TextMessage using the session, and then publishes the message:

```
// Create the TextMessage and place some data into it
TextMessage outMsg = session.createTextMessage();
outMsg.setText( "This is a short test string!" );
// Use the publisher to publish the message
pub.publish( outMsg );
```

Receive subscriptions

Subscribers need to be able to read the subscriptions that are delivered to them as in the following code:

writing Pub/Sub applications

```
// Retrieve the next waiting subscription
TextMessage inMsg = (TextMessage)sub.receive();
// Obtain the contents of the message
String payload = inMsg.getText();
```

This fragment of code performs a 'get-with-wait', which means that the receive call will block until a message becomes available. Alternative versions of the receive call are available (such as 'receiveNoWait') see "TopicSubscriber" on page 277.

Close down unwanted resources

It is important to free up all the resources used by the Pub/Sub application when it terminates. Use the close() method of objects that can be closed (publishers, subscribers, sessions and connections):

```
// Close publishers and subscribers
pub.close();
sub.close();
// Close sessions and connections
session.close();
conn.close();
```

Using Topics

This section discusses the use of JMS Topic objects in MQSeries classes for Java Message Service (JMS) applications

Topic Names

This section describes the use of topic names within MQSeries classes for Java Message Service (JMS).

Note: The JMS specification does not specify the exact details of the use and maintenance of topic hierarchies, and so this area may well vary from one provider to the next.

Topic names in MQJMS are arranged in a tree-like hierarchy, an example of which is shown in Figure 3 on page 156.

using Topics

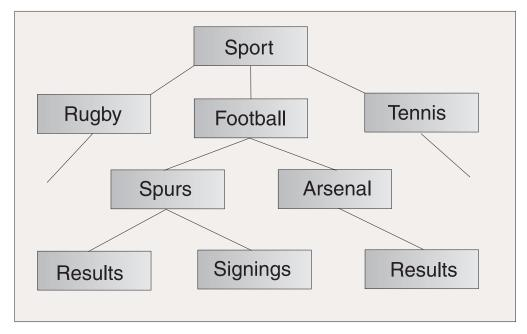


Figure 3. Topic name hierarchy

Levels in the tree are separated in a topic name by the '/' character, meaning that the 'Signings' node is represented as the topic name:

Sport/Football/Spurs/Signings

A powerful feature of the topic system in MQSeries classes for Java Message Service (JMS) is the use of wildcards. These allow subscribers to subscribe to more than one topic at a time. The '*' wildcard matches zero or more characters, whilst the '?' character matches a single character.

If a subscriber subscribes to the Topic representing the topic name: Sport/Football/*/Results

it receives publications on topics including:

- Sport/Football/Spurs/Results
- Sport/Football/Arsenal/Results

If the subscription topic is:

Sport/Football/Spurs/*

it receives publications on topics including:

- Sport/Football/Spurs/Results
- Sport/Football/Spurs/Signings

There is no need explicitly to administer the topic hierarchies you use on the broker-side of your system. When the first publisher or subscriber on a given topic comes into existence, the state of the topics currently being published on and subscribed to is automatically created by the broker.

Note: A publisher cannot publish on a topic whose name contains wildcards.

Creating topics at runtime

There are four methods for creating Topic objects at run-time:

- 1. Construct a topic using the one-argument MQTopic constructor
- 2. Construct a topic using the default MQTopic constructor, and then call the setBaseTopicName(..) method
- 3. Use the session's createTopic(..) method
- 4. Use the session's createTemporaryTopic() method

Method 1: Using MQTopic(..)

This method requires a reference to the MQSeries implementation of the IMS Topic interface, and therefore renders the code non-portable.

The constructor takes one argument which should be a uniform resource identifier (URI). For MQSeries classes for Java Message Service (JMS) Topics, this should be of the form:

```
topic://TopicName[?property=value[&property=value]*]
```

For further details on URIs and the permitted name-value pairs see "Sending a message" on page 147.

```
The following code creates a topic for non-persistence, priority 5 messages:
// Create a Topic using the one-argument MQTopic constructor
String tSpec = "Sport/Football/Spurs/Results?persistence=1&priority=5";
Topic rtTopic = new MQTopic( "topic://" + tSpec );
```

Method 2: Using MQTopic() then setBaseTopicName(..)

This method uses the default MQTopic constructor, and therefore renders the code non-portable.

After creation of the object, the baseTopicName property is set using the setBaseTopicName method, passing in the required topic name.

Note: The topic name used here is the non-URI form, and cannot include name-value pairs. These should be set using the 'set' methods as described in "Setting properties with the 'set' method" on page 148. The following code uses this method to create a topic:

```
// Create a Topic using the default MQTopic constructor
Topic rtTopic = new MQTopic();
// Set the object properties using the setter methods
((MQTopic)rtTopic).setBaseTopicName( "Sport/Football/Spurs/Results" );
((MQTopic)rtTopic).setPersistence(1);
((MQTopic)rtTopic).setPriority(5);
```

Method 3: Using session.createTopic(..)

A Topic object may also be created using the createTopic method of TopicSession, which takes a topic URI as follows:

```
// Create a Topic using the session factory method
Topic rtTopic = session.createTopic( "topic://Sport/Football/Spurs/Results" );
```

Method 4: Using session.createTemporaryTopic()

A TemporaryTopic is a Topic which may only be consumed by subscribers created by the same TopicConnection. A TemporaryTopic is created as follows:

```
// Create a TemporaryTopic using the session factory method
Topic rtTopic = session.createTemporaryTopic();
```

Subscriber options

There are a number of different ways of using JMS subscribers. Some examples of their use are described in this section.

JMS provides two types of subscribers:

Non-durable subscribers

These subscribers receive messages on their chosen topic only if the messages are published while the subscriber is active.

Durable subscribers

These subscribers receive all the messages published on a topic, including those published while the subscriber is inactive

Creating non-durable subscribers

The subscriber created in "Create consumers and producers of publications" on page 154 is non-durable and is created with the following code:

```
// Create a subscriber, subscribing on the given topic
 TopicSubscriber sub = session.createSubscriber( topic );
```

Creating durable subscribers

Creating a durable subscriber is very similar to creating a non-durable subscriber, but a name which uniquely identifies the subscriber must also be provided:

```
// Create a durable subscriber, supplying a uniquely-identifying name
TopicSubscriber sub = session.createDurableSubscriber( topic, "D_SUB_000001" );
```

Unlike with non-durable subscribers, which automatically deregister themselves when their close() method is called (or when they fall out of scope), the system must be explicitly notified if the user wishes to terminate a durable subscription. Use the session's unsubscribe() method, passing in the unique name which created the subscriber:

```
// Unsubscribe the durable subscriber created above
session.unsubscribe( "D_SUB_000001" );
```

Using Message Selectors

Message selectors, which are discussed in detail in "Message Selectors" on page 150, can be used to filter out messages which do not satisfy given criteria. Message selectors are associated with a subscriber as follows:

```
// Associate a message selector with a non-durable subscriber
String selector = "company = 'IBM'";
TopicSubscriber sub = session.createSubscriber( topic, selector, false );
```

Suppressing local publications

It is possible to create a subscriber that ignores publications that are published on the subscriber's own connection. Set the third parameter of the createSubscriber call to true, as follows:

```
// Create a non-durable subscriber with the noLocal option set
TopicSubscriber sub = session.createSubscriber( topic, null, true );
```

Combining the subscriber options

The subscriber variations can be combined, allowing the user to create a durable subscriber which applies a selector and ignores local publications if they so wish. The following code fragment shows the use of the combined options:

Solving Pub/Sub problems

This section describes some of the problems you may experience when developing JMS client applications which use the publish/subscribe domain. Note that this section discusses problems specific to the Pub/Sub domain. Refer to "Handling errors" on page 151 and "Solving problems" on page 28 for more general trouble shooting guidance.

Incomplete Pub/Sub close down

It is important that JMS client applications surrender all external resources when they terminate. This is achieved by calling the close() method on all objects that can be closed once they are no longer required. For the pub/sub domain, these objects are:

- TopicConnection
- TopicSession
- TopicPublisher
- TopicSubscriber

The MQSeries classes for Java Message Service (JMS) implementation eases this task through the use of a 'cascading close'. With this process, a call to 'close' on a TopicConnection results in calls to 'close' on each of the TopicSessions it created. This in turn result in calls to 'close' on all TopicSubscribers and TopicPublishers the sessions created.

It is therefore important to call connection.close() for each of the connections an application has created, in order to ensure proper release of external resources.

There are some circumstances where this 'close' procedure may not complete, they include:

- Loss of an MQSeries client connection
- · Unexpected application termination

In these circumstances, the close() is not called, and external resources remain open on the dead application's behalf. The main consequences of this are:

Broker state inconsistency

The MQSeries Message Broker may well contain registration information for subscribers and publishers which no longer exist. This means that the broker may continue forwarding messages to subscribers which will never receive them.

Subscriber queues remain

Part of the subscriber deregistration procedure is the removal of the underlying MQSeries queue that was used to receive subscriptions. If normal closure has not occurred, these queues remain and, in the case of broker state inconsistency, will continue to fill up with messages that will never be read.

Handling broker reports

The MQ JMS implementation uses report messages from the broker to confirm registration and deregistration commands. These reports are normally consumed

Pub/Sub problems

by the MQSeries classes for Java Message Service (JMS) implementation, but under some error conditions they may be left on the queue. These messages are sent to the SYSTEM.JMS.REPORT.QUEUE queue on the local queue manager.

A Java application, PSReportDump, is supplied with MQSeries classes for Java Message Service (JMS) which dumps the contents of this queue in plain text format. The information can then be analyzed, either by the user or by IBM support staff. The application may also be used to clear the queue of messages when a problem has been diagnosed and/or fixed.

The compiled form of the tool is installed in the <MQ JAVA INSTALL PATH>/bin directory, and should be invoked from this directory with the following command: java PSReportDump [-m queueManager] [-clear]

where:

-m queueManager

= specify the name of the queue manager to use

-clear = clear the queue of messages after dumping its contents

Ouput is sent to the screen, but can be redirected to file if required.

Chapter 12. JMS messages

JMS Messages are composed of the following parts:

Header

All messages support the same set of header fields. Header fields contain values used by both clients and providers to identify and route messages.

Properties

Each message contains a built-in facility for supporting application defined property values. Properties provide an efficient mechanism for supporting application defined message filtering.

Body JMS defines several types of message body which cover the majority of messaging styles currently in use.

JMS defines five types of message body:

Stream

a stream of Java primitive values. It is filled and read sequentially.

Map a set of name-value pairs where names are Strings and values are Java primitive types. The entries can be accessed sequentially or randomly by name. The order of the entries is undefined.

Text a message containing a java.util.String.

Object

a message that contains a Serializable java object

Bytes a stream of uninterpreted bytes. This message type is for literally encoding a body to match an existing message format.

The JMSCorrelationID header field is used for linking one message with another. It typically links a reply message with its requesting message. JMSCorrelationID can hold either a provider-specific message ID, an application-specific String or a provider-native byte[] value.

Message selectors

A Message contains a built-in facility for supporting application defined property values. In effect, this provides a mechanism for adding application specific header fields to a message. Properties allow an application, via message selectors, to have a JMS provider select/filter messages on its behalf using application-specific criteria. Application defined properties must obey the following rules:

- Property names must obey the rules for a message selector identifier.
- Property values can be boolean, byte, short, int, long, float, double, and string.
- The following name prefixes are reserved: JMSX, JMS_.

Property values are set prior to sending a message. When a client receives a message, its properties are in read-only mode. If a client attempts to set properties at this point, a MessageNotWriteableException is thrown. If clearProperties is called, the properties can now be both read from and written to.

A property value may duplicate a value in a message's body or it may not. Although JMS does not define a policy for what should or should not be made a

Message selectors

property, application developers should note that JMS providers are likely to handle data in a message's body more efficiently than data in a message's properties. For best performance, applications should only use message properties when they need to customize a message's header. The primary reason for doing this is to support customized message selection.

A JMS message selector allows a client to specify by message header the messages it's interested in. Only messages whose headers match the selector are delivered.

Message selectors cannot reference message body values.

A message selector matches a message when the selector evaluates to true when the message's header field and property values are substituted for their corresponding identifiers in the selector.

A message selector is a String, whose syntax is based on a subset of the SQL92 conditional expression syntax. The order of evaluation of a message selector is from left to right within precedence level. Parenthesis can be used to change this order. Predefined selector literals and operator names are written here in upper case; however, they are case insensitive.

A selector can contain:

Literals

- A string literal is enclosed in single quotes with single quote represented by doubled single quote such as 'literal' and 'literal''s'; like Java string literals these use the unicode character encoding.
- An exact numeric literal is a numeric value without a decimal point such as 57, -957, +62; numbers in the range of Java long are supported.
- An approximate numeric literal is a numeric value in scientific notation such as 7E3, -57.9E2 or a numeric value with a decimal such as 7., -95.7, +6.2; numbers in the range of Java double are supported.
- The boolean literals TRUE and FALSE.

· Identifiers:

- An identifier is an unlimited length sequence of Java letters and Java digits, the first of which must be a Java letter. A letter is any character for which the method Character.isJavaLetter returns true. This includes '_' and '\$'. A letter or digit is any character for which the method Character.isJavaLetterOrDigit returns true.
- Identifiers cannot be the names NULL, TRUE, or FALSE.
- Identifiers cannot be NOT, AND, OR, BETWEEN, LIKE, IN, and IS.
- Identifiers are either header field references or property references.
- Identifiers are case sensitive.
- Message header field references are restricted to JMSDeliveryMode, JMSPriority, JMSMessageID, JMSTimestamp, JMSCorrelationID, and JMSType. JMSMessageID, JMSTimestamp, JMSCorrelationID, and JMSType values may be null and if so are treated as a NULL value.
- Any name beginning with 'JMSX' is a JMS defined property name.
- Any name beginning with 'JMS_' is a provider-specific property name.
- Any name that does not begin with 'IMS' is an application-specific property name. If a property is referenced that does not exist in a message its value is NULL. If it does exist, its value is the corresponding property value.

- Whitespace is the same as that defined for Java: space, horizontal tab, form feed and line terminator.
- Expressions:
 - A selector is a conditional expression; a selector that evaluates to true matches; a selector that evaluates to false or unknown does not match.
 - Arithmetic expressions are composed of themselves, arithmetic operations, identifiers (whose value is treated as a numeric literal) and numeric literals.
 - Conditional expressions are composed of themselves, comparison operations and logical operations.
- Standard bracketing () for ordering expression evaluation is supported.
- Logical operators in precedence order: NOT, AND, OR
- Comparison operators: =, >, >=, <, <=, <> (not equal)
 - Only like type values can be compared. One exception to this rule is that it is valid to compare exact numeric values and approximate numeric values (the type conversion required is defined by the rules of Java numeric promotion). If the comparison of non-like types is attempted, the selector is always false
 - String and boolean comparison is restricted to = and <>. Two strings are equal if and only if they contain the same sequence of characters.
- Arithmetic operators in precedence order:
 - +, unary
 - *, / multiplication and division
 - +, addition and subtraction
 - Arithmetic operations on a NULL value are not supported; if they are attempted, the complete selector is always false.
 - Arithmetic operations must use Java numeric promotion.
- arithmetic-expr1 [NOT] BETWEEN arithmetic-expr2 and arithmetic-expr3 comparison operator
 - age BETWEEN 15 and 19 is equivalent to age >= 15 AND age <= 19
 - age NOT BETWEEN 15 and 19 is equivalent to age < 15 OR age > 19
 - If any of the exprs of a BETWEEN operation are NULL the value of the operation is false; if any of the exprs of a NOT BETWEEN operation are NULL the value of the operation is true.
- identifier [NOT] IN (string-literal1, string-literal2,...) comparison operator where identifier has a String or NULL value.
 - Country IN (' UK', 'US', 'France') is true for 'UK' and false for 'Peru' it is equivalent to the expression (Country = 'UK') OR (Country = 'US') OR (Country = 'France')
 - Country NOT IN (' UK', 'US', 'France') is false for 'UK' and true for 'Peru' it is equivalent to the expression NOT ((Country = 'UK') OR (Country = 'US') OR (Country = ' France'))
 - If identifier of an IN or NOT IN operation is NULL the value of the operation is unknown.
- identifier [NOT] LIKE pattern-value [ESCAPE escape-character] comparison operator, where identifier has a String value; pattern-value is a string literal where '_' stands for any single character; '%' stands for any sequence of characters (including the empty sequence); and all other characters stand for themselves. The optional escape-character is a single character string literal whose character is used to escape the special meaning of the '_' and '%' in pattern-value.
 - phone LIKE '12%3' is true for '123' '12993' and false for '1234'

Message selectors

- word LIKE 'l_se' is true for 'lose' and false for 'loose'
- underscored LIKE '_%' ESCAPE '\' is true for '_foo' and false for 'bar'
- phone NOT LIKE '12%3' is false for '123' '12993' and true for '1234'
- If identifier of a LIKE or NOT LIKE operation is NULL the value of the operation is unknown.
- · identifier IS NULL comparison operator tests for a null header field value, or a missing property value.
 - prop_name IS NULL
- identifier IS NOT NULL comparison operator tests for the existence of a non null header field value or a property value.
 - prop_name IS NOT NULL

The following message selector selects messages with a message type of car and color of blue and weight greater than 2500 lbs:

```
"JMSType = 'car' AND color = 'blue' AND weight > 2500"
```

As noted above, property values may be NULL. The evaluation of selector expressions containing NULL values is defined by SQL 92 NULL semantics. A brief description of these semantics is provided here.

- SQL treats a NULL value as unknown.
- Comparison or arithmetic with an unknown value always yields an unknown
- The IS NULL and IS NOT NULL operators convert an unknown value into the respective TRUE and FALSE values.

Although SQL supports fixed decimal comparison and arithmetic, JMS message selectors do not. This is the reason for restricting exact numeric literals to those without a decimal (and the addition of numerics with a decimal as an alternate representation for an approximate numeric value).

SQL comments are not supported.

Mapping JMS messages onto MQSeries messages

This section describes how the JMS message structure that is described in the first part of this chapter is mapped onto an MQSeries message. It is of interest to programmers wishing to transmit messages between JMS and traditional MQSeries applications, or to people who wish to manipulate messages transmitted between two JMS applications - for example in a message broker implementation.

MQSeries messages are composed of three components:

- The MQSeries Message Descriptor (MQMD)
- An MQSeries MQRFH2 header
- The message body.

The MQRFH2 is optional and its inclusion in an outgoing message is governed by a flag in the JMS Destination class which can be set using the MQSeries JMS administration tool. As the MQRFH2 is used to carry JMS-specific information, it should always be included in the message when the sender is aware that the receiving destination is a JMS application. It would normally be omitted when sending a message directly to a non-JMS (MQSeries Native application) as such an

application would not expect an MQRFH2 in its MQSeries message. Figure 4 shows the transformation of the structures:

Mapping JMS Message Model to MQSeries

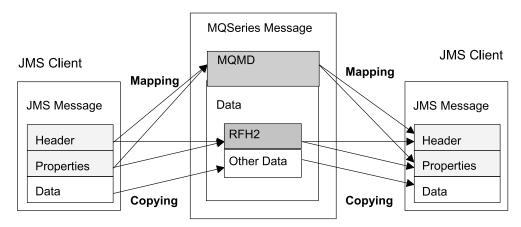


Figure 4. JMS to MQSeries mapping model

The structures are transformed in two ways:

Mapping

Where the MQMD includes a field that is equivalent to the JMS field, the JMS field is mapped onto the MQMD field. Additional MQMD fields are exposed as JMS properties, as a JMS application may need to get or set these fields when communicating with a non-JMS application.

Copying

Where there is no MQMD equivalent, a JMS header field or property is passed, possibly transformed, as a field inside the MQRFH2.

The MQRFH2 Header

This section describes the MQRFH Version 2 header, which is used to carry JMS-specific data associated with the message content. The MQRFH2 Version 2 is an extensible header, and may be used to carry additional information, not directly associated with JMS, but this section covers only its use by JMS.

There are two parts of the header, a fixed and a variable portion.

Fixed portion

The fixed portion is modelled on the 'standard' MQSeries header pattern and consists of the following fields:

StrucId (MQCHAR4)

Structure identifier. Must be MQRFH_STRUC_ID (value: "RFH ") (initial value). MQRFH_STRUC_ID_ARRAY (value: 'R','F','H',' ') is also defined in the usual way.

Version (MQLONG)

Structure version number. Must be MQRFH_VERSION_2 (value: 2) (initial value).

StrucLength (MQLONG)

Total length of MQRFH2, including the NameValueData fields. The

value set into StrucLength must be a multiple of 4 (the data in the NameValueData fields may be padded with space characters to achieve this).

Encoding (MQLONG)

Data encoding. Encoding of any numeric data in the portion of the message following the MQRFH2 (the next header, or the message data following this header)

CodedCharSetId (MQLONG)

Coded character set identifier. Representation of any character data in the portion of the message following the MQRFH2 (the next header, or the message data following this header)

Format (MOCHAR8)

Format name. Format name for the portion of the message following the MQRFH2.

Flags (MQLONG)

Flags. MQRFH_NO_FLAGS =0 No flags set

NameValueCCSID (MQLONG)

The coded character set identifier for the NameValueData character strings contained in this header. The NameValueData may be coded in a character set that differs from the other character strings that are contained in the header (StrucID and Format).

If the NameValueCCSID is a 2-byte Unicode CCSID (1200, 13488 or 17584) the byte order of the Unicode is the same as the byte ordering of the numeric fields in the MQRFH2 (for example: Version, StrucLength, NameValueCCSID itself). The NameValueCCSID may take only values from the following list:

1200	UCS2 open-ended
1208	UTF8
13488	UCS2 2.0 subset
17584	UCS2 2.1 subset (includes Euro symbol)

Variable Portion

The fixed portion is followed by the variable portion which contains a variable number of MQRFH2 Folders. Each folder contains a variable number of elements or properties. Folders are used to group together related properties. The MQRFH2 headers created by JMS can contain up to three folders:

The <mcd> folder

This contains properties that describe the 'shape' or 'format' of the message. For example the msd property identifies the message as being Text, Bytes, Stream. Map, Object, or 'Null'. This folder is always present in a JMS MQRFH2.

The <jms> folder

This is used to transport JMS header fields, and JMSX properties that cannot be fully expressed in the MQMD. This folder is always present in a JMS MQRFH2.

The <usr> folder

This is used to transport any application-defined properties associated with the message. This folder is only present if the application has set some application-defined properties.

A full list of property names is shown in Table 20.

Table 20. MQRFH2 folders and properties used by JMS

JMS fields		MQRFH2 fields		
Name	Java type	Folder name	Property name	Type/values
JMSDestination	Destination	jms	Dst	string
JMSExpiration	long	jms	Exp	i8
JMSPriority	int	jms	Pri	i4
JMSDeliveryMode	int	jms	Dlv	i4
JMSCorrelationID	String	jms	Cid	string
JMSReplyTo	Destination	jms	Rto	string
JMSType	String	mcd	Туре	string
JMSXGroupID	String	jms	Gid	string
JMSXGroupSeq	int	jms	Seq	i4
xxx (User Defined)	Any	usr.xxx	xxx	any
		mcd	Msd	jms_none jms_text jms_bytes jms_map jms_stream jms_object

The syntax used to express the properties in the variable portion is as follows:

NameValueLength (MQLONG)

Length in bytes of the NameValueData string immediately following this length field (it does not include its own length). The value set into NameValueLength is always a multiple of 4 (the NameValueData field is padded with space characters to achieve this).

NameValueData (MQCHARn)

A single character string, whose length in bytes is given by the preceding NameValueLength field. It contains a 'folder' holding a sequence of 'properties'. Each property is a 'name/type/value' triplet, contained within an XML element whose name is the folder name, as follows:

<foldername> triplet1 triplet2 tripletn </foldername>

The closing </foldername> tag can be followed by spaces as padding characters. Each triplet is encoded using an XML-like syntax:

<name dt='datatype'>value</name>

The dt='datatype' element is optional and is omitted for many properties, because their datatype is predefined. If it is included, one or more space characters must be included before the dt= tag.

name is the name of the property - see Table 20

datatype must match, after folding, one of the literal values in Table 21 on page 168

value is a string representation of the value to be conveyed, as shown in Table 21

A null value is encoded using the following syntax: <name/>

Table 21. Property datatypes and values

Datatype	Value
string	Any sequence of characters excluding < and &
boolean	The character 0 or 1 (1=="true")
bin.hex	Hexadecimal digits representing octets
i1	A number, expressed using digits 09, with optional sign (no fractions or exponent). Must lie in the range -128 to 127 inclusive
i2	A number, expressed using digits 09, with optional sign (no fractions or exponent). Must lie in the range -32768 to 32767 inclusive
i4	A number, expressed using digits 09, with optional sign (no fractions or exponent). Must lie in the range -2147483648 to 2147483647 inclusive
i8	A number, expressed using digits 09, with optional sign (no fractions or exponent). Must lie in the range -9223372036854775808 to 92233720368547750807 inclusive
int	A number, expressed using digits 09, with optional sign (no fractions or exponent). Must lie in the same range as 'i8'. This can be used in place of one of the 'i*' types if the sender doesn't wish to associate a particular precision with the property
r4	Floating point number, magnitude <= 3.40282347E+38, >= 1.175E-37 expressed using digits 09, optional sign, optional fractional digits, optional exponent
r8	Floating point number, magnitude <= 1.7976931348623E+308, >= 2.225E-307 expressed using digits 09, optional sign, optional fractional digits, optional exponent

A string value may contain spaces. The following escape sequences must be used in a string value:

& for the & character > for the > character

The following escape sequences may be used, but are not required:

< for the < character</pre> ' for the 'character " for the " character

JMS Fields and Properties with corresponding MQMD Fields

Table 22 lists the properties that are be mapped directly to MQMD fields.

Table 22. JMS properties mapping to MQMD fields

JMS field		MQMD field	
Header	Java type	Field	C type
JMSDeliveryMode	int	Persistence	MQLONG
JMSExpiration	long	Expiry	MQLONG
JMSPriority	int	Priority	MQLONG
JMSMessageID	String	MessageID	MQBYTE24
JMSTimestamp	long	PutDate PutTime	MQCHAR8 MQCHAR8

Table 22. JMS properties mapping to MQMD fields (continued)

JMS field		MQMD field	
Header	Java type	Field	C type
JMSCorrelationID	String	CorrelId	MQBYTE24
Properties			
JMSXUserID	String	UserIdentifier	MQCHAR12
JMSXAppID	String	PutApplName	MQCHAR28
JMSXDeliveryCount	int	BackoutCount	MQLONG
JMSXGroupID	String	GroupId	MQBYTE24
JMSXGroupSeq	int	MsgSeqNumber	MQLONG
Provider specific			
JMS_IBM_Report_Exception	int	Report	MQLONG
JMS_IBM_Report_Expiration	int	Report	MQLONG
JMS_IBM_Report_COA	int	Report	MQLONG
JMS_IBM_Report_COD	int	Report	MQLONG
JMS_IBM_Report_PAN	int	Report	MQLONG
JMS_IBM_Report_NAN	int	Report	MQLONG
JMS_IBM_Report_Pass_Msg_ID	int	Report	MQLONG
JMS_IBM_Report_Pass_Correl_ID	int	Report	MQLONG
JMS_IBM_MsgType	int	MsgType	MQLONG
JMS_IBM_Feedback	int	Feedback	MQLONG
JMS_IBM_Format	String	Format	MQCHAR8
JMS_IBM_PutApplType	int	PutApplType	MQLONG

Mapping JMS fields onto MQSeries fields (Outgoing Messages)

Table 23 shows how the header/property fields are mapped into MQMD/RFH2 fields at send() or publish() time.

For fields marked 'Set by Client', the value transmitted is the value held in the JMS message immediately prior to the send/publish() - the value in the JMS Message is left unchanged by the send/publish().

For fields marked 'set by Send Method', a value is assigned when the send/publish() is executed (any value held in the JMS Message is ignored) and the value in the JMS message is updated to show the value used.

Fields marked as 'Receive-only' are not transmitted and are left unchanged in the message by send() or publish().

Table 23. Outgoing message field mapping

JMS fields	Transmitted in		Set by
Name	MQMD field	Header	
JMSDestination		MQRFH2	Send Method
JMSDeliveryMode	Persistence	MQRFH2	Send Method

Table 23. Outgoing message field mapping (continued)

JMS fields	Transmitted in		Set by
Name	MQMD field	Header	
JMSExpiration	Expiry	MQRFH2	Send Method
JMSPriority	Priority	MQRFH2	Send Method
JMSMessageID	MessageID		Send Method
JMSTimestamp	PutDate/PutTime		Send Method
JMSCorrelationID	CorrelId	MQRFH2	Client
JMSReplyTo	ReplyToQ/ReplyToQMgr	MQRFH2	Client
JMSType		MQRFH2	Client
JMSRedelivered			Receive-only
Properties			
JMSXUserID	UserIdentifier		Send Method
JMSXAppID	PutApplName		Send Method
JMSXDeliveryCount			Receive-only
JMSXGroupID	GroupId	MQRFH2	Client
JMSXGroupSeq	MsgSeqNumber	MQRFH2	Client
Provider specific			
JMS_IBM_Report_Exception	Report		Client
JMS_IBM_Report_Expiration	Report		Client
JMS_IBM_Report_COA/COD	Report		Client
JMS_IBM_Report_NAN/PAN	Report		Client
JMS_IBM_Report_Pass_Msg_ID	Report		Client
JMS_IBM_Report_Pass_Correl_ID	Report		Client
JMS_IBM_MsgType	MsgType		Client
JMS_IBM_Feedback	Feedback		Client
JMS_IBM_Format	Format		Client
JMS_IBM_PutApplType	PutApplType		Send Method

Mapping JMS header fields at send()/publish()

The following notes relate to the mapping of JMS fields at send()/publish():

- JMS Destination to MQRFH2: This is stored as a string that serializes the salient characteristics of the destination object, so that a receiving JMS can reconstitute an equivalent destination object. The MQRFH2 field is encoded as URI (see "uniform resource identifiers" on page 147 for details of the URI notation).
- JMSReplyTo to MQMD ReplyToQ, ReplyToQMgr, MQRFH2: The Queue and QueueManager name is copied to the MQMD ReplyToQ and ReplyToQMgr fields respectively. The destination extension information (other 'useful' details that are kept in the Destination Object) is copied into the MQRFH2 field. The MQRFH2 field is encoded as URI (see "uniform resource identifiers" on page 147 for details of the URI notation).

- JMSDeliveryMode to MQMD Persistence: The JMSDeliveryMode value is set by the send/publish() Method or MessageProducer unless overridden by the Destination Object. The JMSDeliveryMode value is mapped to the MQMD Persistence field as follows:
 - JMS value PERSISTENT is equivalent to MQPER_PERSISTENT,
 - JMS value NON_PERSISTENT is equivalent to MQPER_NOT_PERSISTENT.
 - If JMSDeliveryMode is set to a non-default value, the delivery mode value is also encoded in the MQRFH2.
- JMSExpiration to/from MQMD Expiry, MQRFH2: JMSExpiration stores the time to expire (the sum of the current time and the time to live), whereas MQMD stores the time to live. Also JMSExpiration is measured in milliseconds, but MQMD.expiry is in centiseconds.
 - If the send() method sets an unlimited time to live, then MQMD Expiry is set to MQEI_UNLIMITED, and no JMSExpiration is encoded in the MQRFH2.
 - If the send() method sets a limited time to live, and that time to live is less than 214748364.7 seconds (about 7 years), then the time to live is stored in MQMD.Expiry and the expiration time (in milliseconds) is encoded as an i8 value in the MQRFH2.
 - If the send() method sets a time to live greater than 214748364.7 seconds, then MQMD.Expiry is set to MQEI UNLIMITED, but the true expiration time in milliseconds is encoded as an i8 value in the MQRFH2.
- **IMSPriority to MOMD Priority:** Directly map JMSPriority value (0-9) onto MQMD priority value (0-9). If JMSPriority is set to a non-default value, the priority level is also encoded in the MQRFH2.
- JMSMessageID from MQMD MessageID: All messages sent from JMS have unique message identifiers assigned by MQSeries. The value assigned is returned in the MQMD messageId field after the MQPUT call, and is passed back to the application in the JMSMessageID field. The MQSeries messageId is a 24-byte binary value, whereas the JMSMessageID is a String. The JMSMessageID is composed of the binary messageId value converted to a sequence of 48 hexadecimal characters, prefixed with the characters 'ID:'. JMS provides a hint that can be set to disable the production of message identifiers. This hint is ignored, and a unique identifier is assigned in all cases. Any value set into the JMSMessageId field prior to a send() is overwritten.
- JMSTimestamp from MQMD PutDate, PutTime: After a send, the JMSTimestamp field is set equal to the date/time value given by the MQMD PutDate and PutTime fields. Any value set into the JMSMessageId field prior to a send() is overwritten.
- **JMSType to MQRFH2:** This string is set into the MQRFH2.
- JMSCorrelationID to MQMD CorrelId, MQRFH2: The JMSCorrelationID can hold one of the following:
 - A provider specific message ID: This should be a message identifier from a message previously sent or received, and so should be a string of 48 hexadecimal digits prefixed with 'ID:'. The prefix is removed and the remaining characters converted into binary and are then set into the MQMD Correlld field. No correlid value is encoded in the MQRFH2.
 - A provider-native byte[] value: The value is copied into the MQMD Correlld field - padded with nulls, or truncated to 24 bytes if necessary. No correlid value is encoded in the MQRFH2.
 - An application specific String: The value is copied into the MQRFH2. The first 24 bytes of the string, in UTF8 format, is written into the MQMD CorrelID.

Mapping JMS Property Fields

These notes refer to the mapping of JMS property fields in MQSeries messages:

- JMSXUserID from MQMD UserIdentifier: JMSXUserID is set on return from send call.
- JMSXAppID from MQMD PutApplName: JSMXAppID is set on return from send call.
- IMSXGroupID to MORFH2 (point-to-point): For point-to-point messages, the JMSXGroupID is copied into the MQMD GroupID field. If the JMSXGroupID starts with the prefix 'ID:' it is converted into binary, otherwise it is encoded as a UTF8 string. The value is padded or truncated if necessary to a length of 24 bytes. The MQF_MSG_IN_GROUP flag is set.
- JMSXGroupID to MQRFH2 (publish/subscribe): For publish/subscribe messages, the JMSXGroupID is copied into the MQRFH2 as a string.
- JMSXGroupSeq MQMD MsgSeqNumber (point-to-point): For point-to-point messages, the JMSXGroupSeq is copied into the MQMD MsgSeqNumber field. The MQF MSG IN GROUP flag is set.
- JMSXGroupSeq MQMD MsgSeqNumber (publish/subscribe): For publish/subscribe messages, the JMSXGroupSeq is copied into the MQRFH2 as an i4.

Mapping JMS Provider-Specific Fields

The following notes refer to the mapping of JMS Provider specific fields into MQSeries messages:

• JMS_IBM_Report_<name> to MQMD Report: A JMS application can set the MQMD Report options, using the following JMS_IBM_Report_XXX properties. The single MQMD is mapped to several JMS_IBM_Report_XXX properties. The application should set the value of these properties to the standard MQSeries MQRO_ constants (included in com.ibm.mq.MQC). So, for example, to request COD with full Data, the application should set JMS_IBM_Report_COD to the value MQC.MQRO_COD_WITH_FULL_DATA.

JMS_IBM_Report_Exception

MQRO_EXCEPTION or MQRO_EXCEPTION_WITH_DATA or MQRO_EXCEPTION_WITH_FULL_DATA

JMS_IBM_Report_Expiration

MQRO_EXPIRATION or MQRO_EXPIRATION_WITH_DATA or MQRO_EXPIRATION_WITH_FULL_DATA

JMS_IBM_Report_COA

MQRO_COA or MQRO COA WITH DATA or MQRO_COA_WITH_FULL_DATA

IMS IBM Report COD

MQRO_COD or MQRO COD WITH DATA or MQRO_COD_WITH_FULL_DATA

JMS_IBM_Report_PAN MQRO PAN

JMS_IBM_Report_NAN MQRO_NAN

JMS_IBM_Report_Pass_Msg_ID MQRO_PASS_MSG_ID

JMS_IBM_Report_Pass_Correl_ID MQRO_PASS_CORREL_ID

Note: The Disposition report options cannot be set.

- JMS_IBM_MsgType to MQMD MsgType: Value maps directly onto MQMD MsgType. If the application has not set an explicit value of JMS_IBM_MsgType, then a default value is used. This default value is determined as follows:
 - If JMSReplyTo is set to an MQSeries queue destination, MSGType is set to the value MQMT_REQUEST
 - If JMSReplyTo is not set, or is set to anything other than an MQSeries queue destination, MsgType is set to the value MQMT_DATAGRAM
- JMS_IBM_Feedback to MQMD Feedback: Value maps directly onto MQMD Feedback.
- JMS_IBM_Format to MQMD Format: Value maps directly onto MQMD Format.

Mapping MQSeries fields onto JMS Fields (Incoming Messages)

Table 24 shows how the header/property fields are mapped into MQMD/MQRFH2 fields at send() or publish() time.

Table 24. Incoming message field mapping

JMS fields	Retrieved from	
Name	MQMD field	MQRFH2
JMS headers		
JMSDestination		jms.Dst
JMSDeliveryMode	Persistence	
JMSExpiration		jms.Exp
JMSPriority	Priority	
JMSMessageID	MessageID	
JMSTimestamp	PutDate PutTime	
JMSCorrelationID	CorrelId	jms.Cid
JMSReplyTo	ReplyToQ ReplyToQMgr	jms.Rto
JMSType		mcd.Type
JMSRedelivered	BackoutCount	
JMS properties		
JMSXUserID	UserIdentifier	
JMSXAppID	PutApplName	
JMSXDeliveryCount	BackoutCount	
JMSXGroupID	GroupId	jms.Gid
JMSXGroupSeq	MsgSeqNumber	jms.Seq
JMS provider specific		
JMS_IBM_Report_Exception	Report	

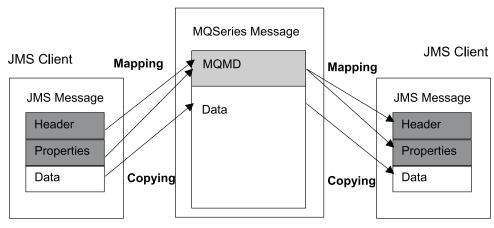
Table 24. Incoming message field mapping (continued)

JMS fields	Retrieved from		
Name	MQMD field	MQRFH2	
JMS_IBM_Report_Expiration	Report		
JMS_IBM_Report_COA	Report		
JMS_IBM_Report_COD	Report		
JMS_IBM_Report_PAN	Report		
JMS_IBM_Report_NAN	Report		
JMS_IBM_Report_ Pass_Msg_ID	Report		
JMS_IBM_Report_Pass_Correl_ID	Report		
JMS_IBM_MsgType	MsgType		
JMS_IBM_Feedback	Feedback		
JMS_IBM_Format	Format		
JMS_IBM_PutApplType	PutApplType		

Mapping JMS to a Native MQSeries Application

This section describes what happens if we send a message from a JMS Client application to a traditional MQSeries application which has no knowledge of MQRFH2 headers. Figure 5 is a diagram of the mapping.

Mapping JMS Message Model to Traditional MQSeries Application



Traditional MQSeries Application

Figure 5. JMS to MQSeries mapping model

The administrator indicates that the JMS Client is communicating with such an application by setting the MQSeries Destination's TargetClient value to JMSC.MQJMS_CLIENT_NONJMS_MQ. This indicates no MQRFH2 field is to be produced.

The mapping from JMS to MQMD targeted at a Native MQSeries application is the same as for mapping JMS to MQMD targeted at a true JMS client. If an MQSeries

message is received by JMS with the MQMD Format field set to other than MQFMT_RFH2 then we know we are receiving data from a nonJMS application. If the Format is MQFMT_STRING, the message is received as a JMS Text Message, otherwise it is received as a JMS Bytes message. As there is no MQRFH2, then only those JMS properties that are transmitted in the MQMD can be restored.

Message Body

This section discusses the encoding of the message body itself. The encoding depends on the type of JMS message:

ObjectMessage

is an object serialized by the Java Runtime in the normal fashion

TextMessage

is an encoded string. For an outgoing message the string is encoded in the character set given by the Destination object. This defaults to UTF8 encoding (the UTF8 encoding starts with the first character of the message - there is no length field at the start). It is, however, possible to specify any other character set supported by the MQ Java - such character sets are mainly used when sending a message to a non-JMS application.

If the character set is a double-byte set (including UTF16), then the ordering of the bytes is determined by the Destination object's integer encoding specification.

An incoming message is interpreted using the character set and encoding specified in the message itself. These specifications are carried in the rightmost MQSeries header (or MQMD if there are no headers). For JMS messages the rightmost header will usually be the MQRFH2.

BytesMessage

is, by default, a sequence of bytes as defined by the JMS 1.02 specification, and associated JavaDoc.

For an outgoing message that was assembled by the application itself, the Destination object's encoding property may be used to override the encodings of integer and floating point fields contained in the message (for example you can request that floating point values be stored in S/390 rather than IEEE format).

An incoming message is interpreted using the numeric encoding specified in the message itself. This specification is carried in the rightmost MQSeries header (or MQMD if there are no headers). For JMS messages the rightmost header will usually be the MQRFH2.

If a BytesMessage is received and resent without modification, then its body is transmitted byte for byte as it was received. The Destination object's encoding property has no effect on the body. The only string-like entity that can be explicitly sent in a BytesMessage is a UTF8 string. This is encoded in Java UTF8 format, and starts with a 2-byte length field. The Destination object's character set property has no effect on the encoding of an outgoing BytesMessage, and the character set value carried in an incoming MQSeries message has no effect on the interpretation of that message as a IMS BytesMessage.

Non-Java applications are unlikely to recognize the Java UTF8 encoding, so a JMS application that wishes to send a BytesMessage containing some textual data must itself convert its strings to byte arrays and write these byte arrays into the BytesMessage.

MapMessage

```
is a string containing a set of XML name/type/value triplets, encoded as:
<map><elementName1 dt='datatype'>value</elementName1>
<elementName2 dt='datatype'>value</elementName2>.....
```

where

datatype can take one of the values described in Table 21 on page 168. string is the default datatype, so dt='string' is omitted.

The character set used to encode or interpret the XML string that makes up the MapMessage body is determined following the rules that apply to a TextMessage.

StreamMessage

```
is like a map, but without element names:
```

```
<stream><elt dt='datatype'>value</elt>
<elt dt='datatype'>value</elt>.....</stream>
```

Every element is sent using the same tagname (elt). The default type is string, so dt='string' is omitted for string elements.

The character set used to encode or interpret the XML string that makes up the StreamMessage body is determined following the rules that apply to a TextMessage.

The MQRFH2.format field is set as follows:

MQFMT_NONE

for ObjectMessage, BytesMessage or messages with no body

MQFMT_STRING

for TextMessage, StreamMessage or MapMessage

Chapter 13. JMS interfaces and classes

MQSeries classes for Java Message Service (JMS) consists of a number of java classes and interfaces based on the Sun javax.jms package of interfaces and classes. Clients should be written using the Sun interfaces and classes which are listed below and are described in detail in the following sections. The names of the MQSeries objects which implement the Sun interfaces and classes have a prefix of 'MQ' (unless stated otherwise in the object description). The descriptions detail any deviations of the MQSeries objects from the standard JMS definitions. These deviations are marked with '*'.

Sun Java Message Service classes and interfaces

The following tables list the JMS objects contained in the package **javax.jms**. Interfaces marked with '**' are not implemented in this release of MQSeries classes for Java Message Service (JMS).

Table 25. Interface Summary

Interface	Description
BytesMessage	A BytesMessage is used to send a message containing a stream of uninterpreted bytes.
Connection	A JMS Connection is a client's active connection to its JMS provider.
ConnectionConsumer **	For application servers, Connections provide a special facility for creating a ConnectionConsumer.
ConnectionFactory	A ConnectionFactory encapsulates a set of connection configuration parameters that has been defined by an administrator.
ConnectionMetaData	ConnectionMetaData provides information describing the Connection.
DeliveryMode	Delivery modes supported by JMS.
Destination	The parent interface for Queue and Topic.
ExceptionListener	An exception listener is used to receive exceptions thrown by a Connections asynchronous delivery threads.
MapMessage	A MapMessage is used to send a set of name-value pairs where names are Strings and values are Java primitive types.
Message	The Message interface is the root interface of all JMS messages.
MessageConsumer	The parent interface for all message consumers.
MessageListener	A MessageListener is used to receive asynchronously delivered messages.
MessageProducer	A client uses a message producer to send messages to a Destination.
ObjectMessage	An ObjectMessage is used to send a message that contains a serializable Java object.
Queue	A Queue object encapsulates a provider-specific queue name.

Table 25. Interface Summary (continued)

Interface	Description
	Description
QueueBrowser	A client uses a QueueBrowser to look at messages on a queue without removing them.
QueueConnection	A QueueConnection is an active connection to a JMS point to point provider.
QueueConnectionFactory	A client uses a QueueConnectionFactory to create QueueConnections with a JMS PTP provider.
QueueReceiver	A client uses a QueueReceiver for receiving messages that have been delivered to a queue.
QueueSender	A client uses a QueueSender to send messages to a queue.
QueueSession	A QueueSession provides methods for creating QueueReceivers, QueueSenders, QueueBrowsers and TemporaryQueues.
ServerSession **	A ServerSession is an object implemented by an application server.
ServerSessionPool **	A ServerSessionPool is an object implemented by an application server to provide a pool of ServerSessions for processing the messages of a ConnectionConsumer.
Session	A JMS Session is a single threaded context for producing and consuming messages.
StreamMessage	A StreamMessage is used to send a stream of Java primitives.
TemporaryQueue	A TemporaryQueue is a unique Queue object created for the duration of a QueueConnection.
Temporary Topic	A TemporaryTopic is a unique Topic object created for the duration of a TopicConnection.
TextMessage	A TextMessage is used to send a message containing a java.lang.String.
Торіс	A Topic object encapsulates a provider-specific topic name.
TopicConnection	A TopicConnection is an active connection to a JMS Pub/Sub provider.
TopicConnectionFactory	A client uses a TopicConnectionFactory to create TopicConnections with a JMS Pub/Sub provider.
TopicPublisher	A client uses a TopicPublisher for publishing messages on a topic.
TopicSession	A TopicSession provides methods for creating TopicPublishers, TopicSubscribers and TemporaryTopics.
TopicSubscriber	A client uses a TopicSubscriber for receiving messages that have been published to a topic.
XAConnection **	XAConnection extends the capability of Connection by providing an XASession.
XAConnectionFactory **	Some application servers provide support for grouping JTS capable resource use into a distributed transaction.
XAQueueConnection **	XAQueueConnection provides the same create options as QueueConnection.
XAQueueConnectionFactory **	An XAQueueConnectionFactory provides the same create options as a QueueConnectionFactory.

Table 25. Interface Summary (continued)

Interface	Description
XAQueueSession **	An XAQueueSession provides a regular QueueSession which can be used to create QueueReceivers, QueueSenders and QueueBrowsers.
XASession **	XASession extends the capability of Session by adding access to a JMS provider's support for JTA.
XATopicConnection **	An XATopicConnection provides the same create options as TopicConnection.
XATopicConnectionFactory **	An XATopicConnectionFactory provides the same create options as TopicConnectionFactory.
XATopicSession **	An XATopicSession provides a regular TopicSession which can be used to create TopicSubscribers and TopicPublishers.

Table 26. Class Summary

Class	Description
QueueRequestor	JMS provides a QueueRequestor helper class to simplify making service requests.
TopicRequestor	JMS provides a TopicRequestor helper class to simplify making service requests.

MQSeries JMS classes

The following tables list the com.ibm.mq.jms and com.ibm.jms packages which contain the MQSeries classes that implement the sun interfaces.

Table 27. Package 'com.ibm.mq.jms' class Summary

Class	Implements
MQConnection	Connection
MQConnectionConsumer	ConnectionConsumer
MQConnectionFactory	ConnectionFactory
MQConnectionMetaData	ConnectionMetaData
MQDestination	Destination
MQMessageConsumer	MessageConsumer
MQMessageProducer	MessageProducer
MQQueue	Queue
MQQueueBrowser	QueueBrowser
MQQueueConnection	QueueConnection
MQQueueConnectionFactory	QueueConnectionFactory
MQQueueEnumeration	java.util.Enumeration from QueueBrowser
MQQueueReceiver	QueueReceiver
MQQueueSender	QueueSender
MQQueueSession	QueueSession
MQServerSession	ServerSession
MQServerSessionPool	ServerSessionPool
MQSession	Session
MQTemporaryQueue	TemporaryQueue
MQTemporaryTopic	TemporaryTopic
MQTopic	Topic
MQTopicConnection	TopicConnection
MQTopicConnectionFactory	TopicConnectionFactory
MQTopicPublisher	TopicPublisher
MQTopicSession	TopicSession
MQTopicSubscriber	TopicSubscriber

Table 28. Package 'com.ibm.jms' class summary

Class	Implements
JMSBytesMessage	BytesMessage
JMSMapMessage	MapMessage
JMSMessage	Message
JMSObjectMessage	ObjectMessage
JMSStreamMessage	StreamMessage
JMSTextMessage	TextMessage

MQSeries classes

The following JMS interfaces are not implemented in this release of MQSeries classes for Java Message Service (JMS).

- ConnectionConsumer
- ServerSession
- ServerSessionPool
- XAConnection
- XAConnectionFactory
- XAQueueConnection
- XAQueueConnectionFactory
- XAQueueSession
- XASession
- XATopicConnection
- XATopicConnectionFactory
- XATopicSession

public interface BytesMessage extends Message

MQSeries class: JMSBytesMessage

```
java.lang.Object
  +---com.ibm.jms.JMSMessage
          +---com.ibm.jms.JMSBytesMessage
```

A BytesMessage is used to send a message containing a stream of uninterpreted bytes. It inherits Message and adds a bytes message body. The receiver of the message supplies the interpretation of the bytes.

Note: This message type is for client encoding of existing message formats. If possible, one of the other self-defining message types should be used instead.

See also: MapMessage, Message, ObjectMessage, StreamMessage, and TextMessage.

Methods

readBoolean

public boolean readBoolean() throws JMSException

Read a boolean from the bytes message.

Returns:

the boolean value read.

Throws:

- MessageNotReadableException if message in write-only mode.
- JMSException if JMS fails to read message due to some internal JMS error.
- MessageEOFException if end of message bytes

readByte

```
public byte readByte() throws JMSException
```

Read a signed 8-bit value from the bytes message.

Returns:

the next byte from the bytes message as a signed 8-bit byte.

Throws:

- MessageNotReadableException if message in write-only mode.
- MessageEOFException if end of message bytes
- JMSException if JMS fails to read message due to some internal JMS error.

readUnsignedByte

```
public int readUnsignedByte() throws JMSException
```

Read an unsigned 8-bit number from the bytes message.

Returns:

the next byte from the bytes message, interpreted as an unsigned 8-bit number.

Throws:

- MessageNotReadableException if message in write-only mode.
- MessageEOFException if end of message bytes
- JMSException if JMS fails to read message due to some internal JMS error.

readShort

```
public short readShort() throws JMSException
```

Read a signed 16-bit number from the bytes message.

Returns:

the next two bytes from the bytes message, interpreted as a signed 16-bit number.

Throws:

- MessageNotReadableException if message in write-only mode.
- MessageEOFException if end of message bytes
- JMSException if JMS fails to read message due to some internal JMS error.

readUnsignedShort

```
public int readUnsignedShort() throws JMSException
```

Read an unsigned 16-bit number from the bytes message.

Returns:

the next two bytes from the bytes message, interpreted as an unsigned 16-bit integer.

Throws:

- MessageNotReadableException if message in write-only mode.
- MessageEOFException if end of message bytes
- JMSException if JMS fails to read message due to some internal JMS error.

readChar

```
public char readChar() throws JMSException
```

Read a Unicode character value from the bytes message.

Returns:

the next two bytes from the bytes message as a Unicode character.

Throws:

- MessageNotReadableException if message in write-only mode.
- MessageEOFException if end of message bytes
- JMSException if JMS fails to read message due to some internal JMS error.

readInt

```
public int readInt() throws JMSException
```

Read a signed 32-bit integer from the bytes message.

Returns:

the next four bytes from the bytes message, interpreted as an int.

Throws:

- MessageNotReadableException if message in write-only mode.
- MessageEOFException if end of message bytes
- JMSException if JMS fails to read message due to some internal JMS error.

readLong

```
public long readLong() throws JMSException
```

Read a signed 64-bit integer from the bytes message.

Returns:

the next eight bytes from the bytes message, interpreted as a long.

Throws:

- MessageNotReadableException if message in write-only mode.
- MessageEOFException if end of message bytes
- JMSException if JMS fails to read message due to some internal JMS error.

readFloat

```
public float readFloat() throws JMSException
```

Read a float from the bytes message.

Returns:

the next four bytes from the bytes message, interpreted as a float.

Throws:

- MessageNotReadableException if message in write-only mode.
- MessageEOFException if end of message bytes
- JMSException if JMS fails to read message due to some internal JMS error.

readDouble

```
public double readDouble() throws JMSException
```

Read a double from the bytes message.

Returns:

the next eight bytes from the bytes message, interpreted as a double.

Throws:

- MessageNotReadableException if message in write-only mode.
- MessageEOFException if end of message bytes
- JMSException if JMS fails to read message due to some internal IMS error.

readUTF

public java.lang.String readUTF() throws JMSException

Read in a string that has been encoded using a modified UTF-8 format from the bytes message. The first two bytes are interpreted as a 2-byte length field.

Returns:

a Unicode string from the bytes message.

Throws:

- MessageNotReadableException if message in write-only mode.
- MessageEOFException if end of message bytes
- JMSException if JMS fails to read message due to some internal JMS error.

readBytes

```
public int readBytes(byte[] value) throws JMSException
```

Read a byte array from the bytes message. If there are sufficient bytes remaining in the stream the entire buffer is filled, if not, the buffer is partially filled.

Parameters:

value - the buffer into which the data is read.

Returns:

the total number of bytes read into the buffer, or -1 if there is no more data because the end of the bytes has been reached.

Throws:

- MessageNotReadableException if message in write-only mode.
- JMSException if JMS fails to read message due to some internal JMS error.

readBytes

```
public int readBytes(byte[] value, int length)
                                     throws JMSException
```

Read a portion of the bytes message.

Parameters:

- value- the buffer into which the data is read.
- length- the number of bytes to read.

Returns:

the total number of bytes read into the buffer, or -1 if there is no more data because the end of the bytes has been reached.

Throws:

- MessageNotReadableException if message in write-only mode.
- IndexOutOfBoundsException if length is negative, or is less than the length of the array value
- JMSException if JMS fails to read message due to some internal JMS error.

writeBoolean

```
public void writeBoolean(boolean value) throws JMSException
```

Write a boolean to the bytes message as a 1-byte value. The value true is written out as the value (byte)1; the value false is written out as the value (byte)0.

Parameters:

value - the boolean value to be written.

Throws:

- MessageNotWriteableException if message in read-only mode.
- JMSException if JMS fails to write message due to some internal JMS error.

writeByte

public void writeByte(byte value) throws JMSException

Write out a byte to the bytes message as a 1-byte value.

Parameters:

value - the byte value to be written.

Throws:

- MessageNotWriteableException if message in read-only mode.
- JMSException if JMS fails to write message due to some internal IMS error.

writeShort

public void writeShort(short value) throws JMSException

Write ashort to the bytes message as two bytes.

Parameters:

value - the short to be written.

Throws:

- MessageNotWriteableException if message in read-only mode.
- JMSException if JMS fails to write message due to some internal IMS error.

writeChar

public void writeChar(char value) throws JMSException

Write a char to the bytes message as a 2-byte value, high byte first.

Parameters:

value - the char value to be written.

Throws:

- MessageNotWriteableException if message in read-only mode.
- JMSException if JMS fails to write message due to some internal JMS error.

writeInt

public void writeInt(int value) throws JMSException

Write anint to the bytes message as four bytes.

Parameters:

value - the int to be written.

Throws:

- MessageNotWriteableException if message in read-only mode.
- JMSException if JMS fails to write message due to some internal JMS error.

writeLong

public void writeLong(long value) throws JMSException

Write along to the bytes message as eight bytes,

Parameters:

value - the long to be written.

Throws:

- MessageNotWriteableException if message in read-only mode.
- IMSException if IMS fails to write message due to some internal JMS error.

writeFloat

public void writeFloat(float value) throws JMSException

Convert the float argument to an int using floatToIntBits method in class Float, and then writes that int value to the bytes message as a 4-byte quantity.

Parameters:

value - the float value to be written.

Throws:

- MessageNotWriteableException if message in read-only mode.
- JMSException if JMS fails to write message due to some internal IMS error.

writeDouble

public void writeDouble(double value) throws JMSException

Convert the double argument to a long using doubleToLongBits method in class Double, and then writes that long value to the bytes message as an 8-byte quantity.

Parameters:

value - the double value to be written.

Throws:

- MessageNotWriteableException if message in read-only mode.
- .JMSException if JMS fails to write message due to some internal JMS error.

writeUTF

```
public void writeUTF(java.lang.String value)
                             throws JMSException
```

Write a string to the bytes message using UTF-8 encoding in a machine-independent manner. The UTF-8 string written to the buffer starts with a 2-byte length field.

Parameters:

value - the String value to be written.

Throws:

- MessageNotWriteableException if message in read-only mode.
- JMSException if JMS fails to write message due to some internal IMS error.

writeBytes

public void writeBytes(byte[] value) throws JMSException

Write a byte array to the bytes message.

Parameters:

value - the byte array to be written.

Throws:

- MessageNotWriteableException if message in read-only mode.
- JMSException if JMS fails to write message due to some internal JMS error.

writeBytes

```
public void writeBytes(byte[] value,
                    int length) throws JMSException
```

Write a portion of a byte array to the bytes message.

Parameters:

- value the byte array value to be written.
- offset the initial offset within the byte array.
- length the number of bytes to use.

Throws:

- MessageNotWriteableException if message in read-only mode.
- JMSException if JMS fails to write message due to some internal JMS error.

writeObject

```
public void writeObject(java.lang.Object value)
                                     throws JMSException
```

Write a Java object to the bytes message.

Note: This method only works for the primitive object types (Integer, Double, Long etc.), Strings and byte arrays.

Parameters:

value - the Java object to be written.

Throws:

- MessageNotWriteableException if message in read-only
- MessageFormatException if object is invalid type.
- JMSException if JMS fails to write message due to some internal IMS error.

reset

public void reset() throws JMSException

Put the message body in read-only mode, and reposition the bytes of bytes to the beginning.

Throws:

- JMSException if JMS fails to reset the message due to some internal IMS error.
- MessageFormatException if message has an invalid format

Connection

public interface Connection

Subinterfaces: QueueConnection and TopicConnection

MQSeries class: MQConnection

```
java.lang.Object
  +---com.ibm.mq.jms.MQConnection
```

A JMS Connection is a client's active connection to its JMS provider.

See also: QueueConnection and TopicConnection

Methods

getClientID

```
public java.lang.String getClientID()
                                   throws JMSException
```

Get the client identifier for this connection. The client identifier can either be preconfigured by the administrator in a ConnectionFactory, or assigned by calling setClientId

Returns:

the unique client identifier.

Throws:

JMSException - if JMS implementation fails to return the client ID for this Connection due to some internal error.

setClientID

```
public void setClientID(java.lang.String clientID)
                                             throws JMSException
```

Set the client identifier for this connection.

Note: The client identifier is ignored for point to point connections.

Parameters:

clientID - the unique client identifier

Throws:

- JMSException if JMS implementation fails to set the client ID for this Connection due to some internal error.
- InvalidClientIDException if JMS client specifies an invalid or duplicate client id.
- IllegalStateException if attempting to set a connection's client identifier at the wrong time, or if it has been configured administratively.

getMetaData

```
public ConnectionMetaData getMetaData() throws JMSException
```

Get the metadata for this connection.

Returns:

the connection metadata.

Connection

Throws:

JMSException - general exception if JMS implementation fails to get the Connection metadata for this Connection.

See also:

ConnectionMetaData

getExceptionListener

```
public ExceptionListener getExceptionListener()
```

throws JMSException

Get the ExceptionListener for this Connection.

Returns:

The ExceptionListener for this Connection

Throws:

JMSException - general exception if JMS implementation fails to get the Exception listener for this Connection.

setExceptionListener

```
public void setExceptionListener(ExceptionListener listener)
                                                throws JMSException
```

Set an exception listener for this connection.

Parameters:

handler - the exception listener.

Throws:

JMSException - general exception if JMS implementation fails to set the Exception listener for this Connection.

start

```
public void start() throws JMSException
```

Start (or restart) a Connection's delivery of incoming messages. Starting a started session is ignored.

Throws:

JMSException - if JMS implementation fails to start the message delivery due to some internal error.

See also:

stop

stop

```
public void stop() throws JMSException
```

Used to temporarily stop a Connection's delivery of incoming messages. It can be restarted using its start method. When stopped, delivery to all the Connection's message consumers is inhibited. synchronous receives block and messages are not delivered to message listeners.

Stopping a session has no affect on its ability to send messages. Stopping a stopped session is ignored.

Throws:

JMSException - if JMS implementation fails to stop the message delivery due to some internal error.

See also:

start

close

public void close() throws JMSException

Since a provider typically allocates significant resources outside the JVM on behalf of a Connection, clients should close them when they are not needed. Relying on garbage collection to eventually reclaim these resources may not be timely enough. There is no need to close the sessions, producers, and consumers of a closed connection

Closing a connection causes any of its sessions' in-process transactions to be rolled back. In the case where a session's work is coordinated by an external transaction manager, when using XASesssion, a session's commit and rollback methods are not used and the result of a closed session's work is determined later by a transaction manager. Closing a connection does NOT force an acknowledge of client acknowledged sessions.

Throws:

JMSException - if JMS implementation fails to close the connection due to internal error. For example, a failure to release resources or to close socket connection can lead to throwing of this exception.

ConnectionFactory

```
public interface ConnectionFactory
Subinterfaces: QueueConnectionFactory and TopicConnectionFactory
```

MQSeries class: MQConnectionFactory

```
java.lang.Object
  +---com.ibm.mq.jms.MQConnectionFactory
```

A ConnectionFactory encapsulates a set of connection configuration parameters that has been defined by an administrator. A client uses it to create a Connection with a JMS provider.

See also: QueueConnectionFactory and TopicConnectionFactory

MQSeries constructor

```
MQConnectionFactory
```

public MQConnectionFactory()

Methods

```
setDescription *
```

public void setDescription(String x)

A short description of the object

getDescription *

public String getDescription() Retrieve the object description

setTransportType *

public void setTransportType(int x) throws JMSException

Set the transport type to use. can be either JMSC.MQJMS_TP_BINDINGS_MQ, or JMSC.MQJMS_TP_CLIENT_MQ_TCPIP

getTransportType *

Retrieve the transport type public int getTransportType()

setClientId *

public void setClientId(String x)

Sets the client Identifier to be used for all connections created using this Connection.

getClientId *

```
public String getClientId()
```

Gets the client Identifier that is used for all connections created using this ConnectionFactory.

setQueueManager *

public void setQueueManager(String x) throws JMSException

ConnectionFactory

```
Set the name of the queue manager to connect to
getQueueManager *
       public String getQueueManager()
       Get the name of the queue manager
setHostName *
       public void setHostName(String hostname)
       For client only, the name of the host to connect to
getHostName *
       public String getHostName()
       Retrieve the name of the host
setPort *
       public void setPort(int port) throws JMSException
       Set the port for a client connection.
        Parameters:
               port - the new value to use.
       Throws:
               JMSException if port is negative
getPort *
       public int getPort()
       For client connections only, get the port number
setChannel *
       public void setChannel(String x) throws JMSException
       For client only, set the channel to use
getChannel *
       public String getChannel()
       For client only, get the channel that was used
setCCSID *
       public void setCCSID(int x) throws JMSException
       Set the character set of the queue manager
getCCSID *
       public int getCCSID()
       Get the character set of the queue manager
setReceiveExit *
       public void setReceiveExit(String receiveExit)
       The name of a class that implements a receive exit
getReceiveExit *
        public String getReceiveExit()
```

ConnectionFactory

```
Get the name of the receive exit class
setReceiveExitInit *
        public void setReceiveExitInit(String x)
        Initialization string that is passed to the constructor of the receive exit class
getReceiveExitInit *
        public String getReceiveExitInit()
        Get the initialization string that was passed to the receive exit class
setSecurityExit *
        public void setSecurityExit(String securityExit)
        The name of a class that implements a security exit
getSecurityExit *
        public String getSecurityExit()
        Get the name of the security exit class
setSecurityExitInit *
        public void setSecurityExitInit(String x)
       Initialization string that is passed to the security exit constructor
getSecurityExitInit *
        public String getSecurityExitInit()
        Get the security exit inittialization string
setSendExit *
        public void setSendExit(String sendExit)
       The name of a class that implements a send exit
getSendExit *
        public String getSendExit()
        Get the name of the send exit class
setSendExitInit *
        public void setSendExitInit(String x)
        Initialization string that is passed to the constructor of send exit
getSendExitInit *
        public String getSendExitInit()
        get the send exit initialization string
```

ConnectionMetaData

public interface ConnectionMetaData

MQSeries class: MQConnectionMetaData

```
java.lang.Object
   +---com.ibm.mg.jms.MQConnectionMetaData
```

ConnectionMetaData provides information describing the Connection.

MQSeries constructor

MQConnectionMetaData

public MQConnectionMetaData()

Methods

getJMSVersion

public java.lang.String getJMSVersion() throws JMSException

Get the IMS version.

Returns:

the JMS version.

Throws:

IMSException - if some internal error occurs in IMS implementation during the metadata retrieval.

getJMSMajorVersion

```
public int getJMSMajorVersion() throws JMSException
```

Get the JMS major version number.

Returns:

the JMS major version number.

Throws:

JMSException - if some internal error occurs in JMS implementation during the metadata retrieval.

getJMSMinorVersion

```
public int getJMSMinorVersion() throws JMSException
```

Get the JMS minor version number.

Returns:

the JMS minor version number.

Throws:

JMSException - if some internal error occurs in JMS implementation during the metadata retrieval.

getJMSXPropertyNames

```
public java.util.Enumeration getJMSXPropertyNames()
                                           throws JMSException
```

Get an enumeration of the names of the JMSX Properties supported by this connection

ConnectionMetaData

Returns:

an Enumeration of JMSX PropertyNames

Throws:

JMSException - if some internal error occurs in JMS implementation during the property names retrieval

getJMSProviderName

```
public java.lang.String getJMSProviderName()
```

throws JMSException

Get the JMS provider name.

Returns:

the JMS provider name.

Throws:

JMSException - if some internal error occurs in JMS implementation during the metadata retrieval.

getProviderVersion

```
public java.lang.String getProviderVersion()
```

throws JMSException

Get the JMS provider version.

Returns:

the JMS provider version.

Throws:

JMSException - if some internal error occurs in JMS implementation during the metadata retrieval.

getProviderMajorVersion

public int getProviderMajorVersion() throws JMSException

Get the JMS provider major version number.

Returns:

the JMS provider major version number.

Throws:

JMSException - if some internal error occurs in JMS implementation during the metadata retrieval.

getProviderMinorVersion

public int getProviderMinorVersion() throws JMSException

Get the JMS provider minor version number.

Returns:

the JMS provider minor version number.

Throws:

JMSException - if some internal error occurs in JMS implementation during the metadata retrieval.

toString *

public String toString()

Overrides:

toString in class Object

DeliveryMode

public interface **DeliveryMode**

Delivery modes supported by JMS.

Fields

NON_PERSISTENT

 $public\ static\ final\ int\ {\bf NON_PERSISTENT}$

This is the lowest overhead delivery mode because it does not require that the message be logged to stable storage.

PERSISTENT

public static final int **PERSISTENT**

This mode instructs the JMS provider to log the message to stable storage as part of the client's send operation.

Destination

```
public interface Destination
         Subinterfaces: Queue and Topic
         MQSeries class: MQDestination
         java.lang.Object
            +---com.ibm.mq.jms.MQDestination
         The Destination object encapsulates provider-specific addresses.
         See also: Queue and Topic
MQSeries constructors
         MQDestination
                 public MQDestination()
Methods
         setDescription *
                 public void setDescription(String x)
                 A short description of the object
         getDescription *
                 public String getDescription()
                 Get the description of the object
         setPriority *
                 public void setPriority(int priority) throws JMSException
                 Used to override the priority of all messages sent to this destination
         getPriority *
                 public int getPriority()
                 Get the override priority value
         setExpiry *
                 public void setExpiry(int expiry) throws JMSException
                 Used to override the expiry of all messages sent to this destination
         getExpiry *
                 public int getExpiry()
                 Get the value of the expiry for this destination
         setPersistence *
                 public void setPersistence(int persistence)
                                                  throws JMSException
```

Used to override the persistence of all messages sent to this destination

MQSeries Using Java

getPersistence *

```
public int getPersistence()
```

Get the value of the persistence for this destination

setTargetClient *

```
public void setTargetClient(int targetClient)
                                 throws JMSException
```

Flag to indicate whether or not the remote application is JMS compliant

getTargetClient *

```
public int getTargetClient()
```

Get JMS compliance indicator flag

setCCSID *

```
public void setCCSID(int x) throws JMSException
```

Character set to be used to encode text strings in messages sent to this destination. See Table 16 on page 96 for a list of allowed values.

getCCSID *

```
public int getCCSID()
```

Get the name of the character set that is used by this destination

setEncoding *

```
public void setEncoding(int x) throws JMSException
```

Specifies the encoding to be used for numeric fields in messages sent to this destination. See Table 16 on page 96 for a list of allowed values.

getEncoding *

```
public int getEncoding()
```

Get the encoding that is used for this destination.

ExceptionListener

public interface ExceptionListener

If a JMS provider detects a serious problem with a Connection it will inform the Connection's ExceptionListener if one has been registered. It does this by calling the listener's on Exception() method passing it a JMSException describing the problem.

This allows a client to be asynchronously notified of a problem. Some Connections only consume messages so they would have no other way to learn their Connection has failed.

Exceptions are delivered when:

- There is a failure in receiving an asynchronous message
- A message throws a runtime exception

Methods

onException

public void onException(JMSException exception)

Notify user of a JMS exception.

Parameters:

exception - the JMS exception. These are exceptions that result from asynchronous message delivery and typically indicate a problem with receiving a message from the queue manager, or possibly an internal error in the JMS implementation.

```
public interface MapMessage extends Message
```

MQSeries class: JMSMapMessage

A MapMessage is used to send a set of name-value pairs where names are Strings and values are Java primitive types. The entries can be accessed sequentially or randomly by name. The order of the entries is undefined.

See also: BytesMessage, Message, ObjectMessage, StreamMessage, and TextMessage

Methods

getBoolean

Return the boolean value with the given name.

Parameters:

name - the name of the boolean

Returns:

the boolean value with the given name.

Throws:

JMSException - if JMS fails to read message due to some internal JMS error.

MessageFormatException - if this type conversion is invalid.

getByte

Return the byte value with the given name.

Parameters:

name - the name of the byte

Returns:

the byte value with the given name.

Throws:

JMSException - if JMS fails to read message due to some internal JMS error.

MessageFormatException - if this type conversion is invalid.

getShort

public short getShort(java.lang.String name) throws JMSException

Return the short value with the given name.

Parameters:

name - the name of the short

Returns:

the short value with the given name.

Throws:

JMSException - if JMS fails to read message due to some internal JMS error.

MessageFormatException - if this type conversion is invalid.

getChar

```
public char getChar(java.lang.String name)
                                       throws JMSException
```

Return the Unicode character value with the given name.

Parameters:

name - the name of the Unicode character

Returns:

the Unicode character value with the given name.

Throws:

JMSException - if JMS fails to read message due to some internal JMS error.

MessageFormatException - if this type conversion is invalid.

getInt

```
public int getInt(java.lang.String name)
                                             throws JMSException
```

Return the integer value with the given name.

Parameters:

name - the name of the integer

Returns:

the integer value with the given name.

Throws:

JMSException - if JMS fails to read message due to some internal JMS error.

MessageFormatException - if this type conversion is invalid.

getLong

```
public long getLong(java.lang.String name)
                                           throws JMSException
```

Return the long value with the given name.

Parameters:

name - the name of the long

Returns:

the long value with the given name.

Throws:

JMSException - if JMS fails to read message due to some internal JMS error.

MessageFormatException - if this type conversion is invalid.

getFloat

public float getFloat(java.lang.String name) throws JMSException

Return the float value with the given name.

Parameters:

name - the name of the float

Returns:

the float value with the given name.

Throws:

JMSException - if JMS fails to read message due to some internal JMS error.

MessageFormatException - if this type conversion is invalid.

getDouble

public double getDouble(java.lang.String name) throws JMSException

Return the double value with the given name.

Parameters:

name - the name of the double

Returns:

the double value with the given name.

Throws:

JMSException - if JMS fails to read message due to some internal JMS error.

MessageFormatException - if this type conversion is invalid.

getString

Return the String value with the given name.

Parameters:

name - the name of the String

Returns:

the String value with the given name. If there is no item by this name, a null value is returned.

Throws:

JMSException - if JMS fails to read message due to some internal JMS error.

MessageFormatException - if this type conversion is invalid.

getBytes

public byte[] getBytes(java.lang.String name) throws JMSException

Return the byte array value with the given name.

Parameters:

name - the name of the byte array

Returns:

a copy of the byte array value with the given name. If there is no item by this name, a null value is returned.

Throws:

JMSException - if JMS fails to read message due to some internal JMS error.

MessageFormatException - if this type conversion is invalid.

getObject

```
public java.lang.Object getObject(java.lang.String name)
                                    throws JMSException
```

Return the Java object value with the given name. This method returns in object format, a value that has been stored in the Map either using the setObject method call, or the equivalent primitive set method.

Parameters:

name - the name of the Java object

Returns:

a copy of the Java object value with the given name, in object format (if it is set as an int, then a Integer is returned). If there is no item by this name, a null value is returned.

Throws:

JMSException - if JMS fails to read message due to some internal IMS error.

getMapNames

```
public java.util.Enumeration getMapNames() throws JMSException
```

Return an Enumeration of all the Map message's names.

Returns:

an enumeration of all the names in this Map message.

Throws:

JMSException - if JMS fails to read message due to some internal JMS error

setBoolean

```
public void setBoolean(java.lang.String name,
                       boolean value) throws JMSException
```

Set a boolean value with the given name, into the Map.

Parameters:

name - the name of the boolean value - the boolean value to set in the Map.

Throws:

JMSException - if JMS fails to write message due to some internal JMS error.

MessageNotWriteableException - if message in read-only mode.

setByte

Set a byte value with the given name, into the Map.

Parameters:

name - the name of the byte value - the byte value to set in the Map.

Throws:

JMSException - if JMS fails to write message due to some internal JMS error

MessageNotWriteableException - if message in read-only mode.

setShort

Set a short value with the given name, into the Map.

Parameters:

name - the name of the short

value - the short value to set in the Map.

Throws:

JMSException - if JMS fails to write message due to some internal JMS error.

MessageNotWriteableException - if message in read-only mode.

setChar

Set a Unicode character value with the given name, into the Map.

Parameters:

name - the name of the Unicode character value - the Unicode character value to set in the Map.

Throws:

JMSException - if JMS fails to write message due to some internal JMS error.

MessageNotWriteableException - if message in read-only mode.

setInt

Set an integer value with the given name, into the Map.

Parameters:

name - the name of the integer value - the integer value to set in the Map.

Throws:

JMSException - if JMS fails to write message due to some internal JMS error.

MessageNotWriteableException - if message in read-only mode.

setLong

```
public void setLong(java.lang.String name,
                    long value) throws JMSException
```

Set a long value with the given name, into the Map.

Parameters:

name - the name of the long value - the long value to set in the Map.

Throws:

JMSException - if JMS fails to write message due to some internal JMS error.

MessageNotWriteableException - if message in read-only mode

setFloat

```
public void setFloat(java.lang.String name,
                     float value) throws JMSException
```

Set a float value with the given name, into the Map.

Parameters:

name - the name of the float value - the float value to set in the Map.

Throws:

JMSException - if JMS fails to write message due to some internal IMS error.

MessageNotWriteableException - if message in read-only mode.

setDouble

```
public void setDouble(java.lang.String name,
                      double value) throws JMSException
```

Set a double value with the given name, into the Map.

Parameters:

name - the name of the double value - the double value to set in the Map.

Throws:

JMSException - if JMS fails to write message due to some internal JMS error.

MessageNotWriteableException - if message in read-only mode

setString

```
public void setString(java.lang.String name,
                      java.lang.String value) throws JMSException
```

Set a String value with the given name, into the Map.

Parameters:

name - the name of the String value - the String value to set in the Map.

Throws:

JMSException - if JMS fails to write message due to some internal JMS error.

MessageNotWriteableException - if message in read-only mode.

setBytes

Set a byte array value with the given name, into the Map.

Parameters:

name - the name of the byte array value - the byte array value to set in the Map.

The array is copied, so the value in the map is not altered by subsequent modifications to the array.

Throws:

JMSException - if JMS fails to write message due to some internal JMS error.

MessageNotWriteableException - if message in read-only mode.

setBytes

Set a portion of the byte array value with the given name, into the Map.

The array is copied, so the value in the map is not altered by subsequent modifications to the array.

Parameters:

name - the name of the byte array value - the byte array value to set in the Map. offset - the initial offset within the byte array. length - the number of bytes to be copied.

Throws:

JMSException - if JMS fails to write message due to some internal JMS error.

MessageNotWriteableException - if message in read-only mode.

setObject

```
public void setObject(java.lang.String name,
                      java.lang.Object value) throws JMSException
```

Set a Java object value with the given name, into the Map. This method only works for object primitive types (Integer, Double, Long, for example), Strings and byte arrays.

Parameters:

name - the name of the Java object value - the Java object value to set in the Map.

Throws:

JMSException - if JMS fails to write message due to some internal JMS error.

MessageFormatException - if object is invalid

MessageNotWriteableException - if message in read-only mode.

itemExists

```
public boolean itemExists(java.lang.String name)
                                     throws JMSException
```

Check if an item exists in this MapMessage.

Parameters:

name - the name of the item to test

Returns:

true if the item does exist.

Throws:

JMSException - if a JMS error occurs.

Message

```
public interface Message
Subinterfaces: BytesMessage, MapMessage, ObjectMessage,
StreamMessage,and TextMessage

MQSeries class: JMSMessage

java.lang.0bject
|
+----com.ibm.jms.MQJMSMessage
```

The Message interface is the root interface of all JMS messages. It defines the JMS header and the acknowledge method used for all messages.

Fields

DEFAULT_DELIVERY_MODE

```
public static final int DEFAULT_DELIVERY_MODE
```

The default delivery mode value

DEFAULT_PRIORITY

```
public static final int DEFAULT_PRIORITY
```

The default priority value

DEFAULT_TIME_TO_LIVE

```
public static final long DEFAULT_TIME_TO_LIVE
```

The default time to live value.

Methods

getJMSMessageID

```
\label{eq:public_java.lang.String} \begin{public} {\tt getJMSMessageID()} \\ {\tt throws} \ \ {\tt JMSException} \\ \end{public}
```

Get the message ID.

Returns:

the message ID

Throws:

JMSException - if JMS fails to get the message Id due to internal JMS error.

See also:

setJMSMessageID()

setJMSMessageID

Set the message ID.

Any value set using this method is ignored when the message is sent, but this method can be used to change the value in a received message.

Message

Parameters:

id - the ID of the message

Throws:

JMSException - if JMS fails to set the message Id due to internal JMS error.

See also:

getJMSMessageID()

getJMSTimestamp

```
public long getJMSTimestamp() throws JMSException
```

Get the message timestamp.

Any value set using this method is ignored when the message is sent, but this method can be used to change the value in a received message.

Returns:

the message timestamp

Throws:

JMSException - if JMS fails to get the Timestamp due to internal JMS error.

See also:

setJMSTimestamp()

setJMSTimestamp

```
public void setJMSTimestamp(long timestamp)
                                    throws JMSException
```

Set the message timestamp.

Parameters:

timestamp - the timestamp for this message

Throws:

JMSException - if JMS fails to set the timestamp due to some internal JMS error.

See also:

getJMSTimestamp()

getJMSCorrelationIDAsBytes

```
public byte[] getJMSCorrelationIDAsBytes()
                                    throws JMSException
```

Get the correlation ID as an array of bytes for the message.

Returns:

the correlation ID of a message as an array of bytes.

Throws:

JMSException - if JMS fails to get correlationId due to some internal JMS error.

See also:

setJMSCorrelationID(), getJMSCorrelationID(), setJMSCorrelationIDAsBytes()

setJMSCorrelationIDAsBytes

```
public void setJMSCorrelationIDAsBytes(byte[]
                                correlationID) throws JMSException
```

Set the correlation ID as an array of bytes for the message. A client can use this call to set the correlationID equal either to a messageID from a previous message, or to an application-specific string. Application-specific strings must not start with the characters ID:

Parameters:

correlationID - the correlation ID as a string, or the message ID of a message being referred to

Throws:

JMSException - if JMS fails to set correlationId due to some internal IMS error.

See also:

setJMSCorrelationID(), getJMSCorrelationID(), getJMSCorrelationIDAsBytes()

getJMSCorrelationID

```
public java.lang.String getJMSCorrelationID()
                                      throws JMSException
```

Get the correlation ID for the message.

Returns:

the correlation ID of a message as a String.

Throws:

JMSException - if JMS fails to get correlationId due to some internal IMS error.

See also:

setJMSCorrelationID(), getJMSCorrelationIDAsBytes(), setJMSCorrelationIDAsBytes()

getJMSReplyTo

```
public Destination getJMSReplyTo() throws JMSException
```

Get where a reply to this message should be sent.

Returns:

where to send a response to this message

Throws:

JMSException - if JMS fails to get ReplyTo Destination due to some internal IMS error.

See also:

setJMSReplyTo()

setJMSCorrelationID

```
public void setJMSCorrelationID
```

(java.lang.String correlationID) throws JMSException

Set the correlation ID for the message.

A client can use the JMSCorrelationID header field to link one message with another. A typically use is to link a response message with its request message.

Message

Note: The use of a byte[] value for JMSCorrelationID is non-portable.

Parameters:

correlationID - the message ID of a message being referred to.

Throws:

JMSException - if JMS fails to set correlationId due to some internal JMS error.

See also:

getJMSCorrelationID(), getJMSCorrelationIDAsBytes(), setJMSCorrelationIDAsBytes()

setJMSReplyTo

```
public void setJMSReplyTo(Destination replyTo)
                                        throws JMSException
```

Set where a reply to this message should be sent.

Parameters:

replyTo - where to send a response to this message. A null value indicates that no reply is expected.

Throws:

JMSException - if JMS fails to set ReplyTo Destination due to some internal JMS error.

See also:

getJMSReplyTo()

getJMSDestination

public Destination getJMSDestination() throws JMSException

Get the destination for this message.

Any value set using this method is ignored when the message is sent, but this method can be used to change the value in a received message.

Returns:

the destination of this message.

Throws:

JMSException - if JMS fails to get JMS Destination due to some internal IMS error.

See also:

setJMSDestination()

setJMSDestination

```
public void setJMSDestination(Destination destination)
                                        throws JMSexception
```

Set the destination for this message.

Parameters:

destination - the destination for this message.

Throws:

JMSException - if JMS fails to set JMS Destination due to some internal JMS error.

See also:

getJMSDestination()

getJMSDeliveryMode

public int getJMSDeliveryMode() throws JMSException

Get the delivery mode for this message.

Any value set using this method is ignored when the message is sent, but this method can be used to change the value in a received message.

Returns:

the delivery mode of this message.

Throws:

JMSException - if JMS fails to get JMS DeliveryMode due to some internal IMS error.

See also:

setJMSDeliveryMode(), DeliveryMode

setJMSDeliveryMode

```
public void setJMSDeliveryMode(int deliveryMode)
                                      throws JMSException
```

Set the delivery mode for this message.

Parameters:

deliveryMode - the delivery mode for this message.

Throws:

JMSException - if JMS fails to set JMS DeliveryMode due to some internal JMS error.

See also:

getJMSDeliveryMode(), DeliveryMode

getJMSRedelivered

```
public boolean getJMSRedelivered() throws JMSException
```

Get an indication of whether this message is being redelivered.

If a client receives a message with the redelivered indicator set, it is likely, but not guaranteed, that this message was delivered to the client earlier but the client did not acknowledge its receipt at that earlier time.

Any value set using this method is ignored when the message is sent, but this method can be used to change the value in a received message.

Returns:

set to true if this message is being redelivered.

Throws:

JMSException - if JMS fails to get JMS Redelivered flag due to some internal JMS error.

See also:

setJMSRedelivered()

setJMSRedelivered

```
public void setJMSRedelivered(boolean redelivered)
                                       throws JMSException
```

Message

Set to indicate whether this message is being redelivered.

Parameters:

redelivered - an indication of whether this message is being redelivered.

Throws:

JMSException - if JMS fails to set JMSRedelivered flag due to some internal JMS error.

See also:

getJMSRedelivered()

getJMSType

```
public java.lang.String getJMSType() throws JMSException
```

Get the message type.

Returns:

the message type

Throws:

JMSException - if JMS fails to get JMS message type due to some internal JMS error.

See also:

setJMSType()

setJMSType

```
public void setJMSType(java.lang.String type)
                                       throws JMSException
```

Set the message type.

JMS clients should assign a value to type whether the application makes use of it or not. This insures that it is properly set for those providers that require it.

Parameters:

type - the class of message

Throws:

JMSException - if JMS fails to set JMS message type due to some internal IMS error.

See also:

getJMSType()

getJMSExpiration

```
public long getJMSExpiration() throws JMSException
```

Get the message's expiration value.

Any value set using this method is ignored when the message is sent, but this method can be used to change the value in a received message.

Returns:

the time the message expires. It is the sum of the time-to-live value specified by the client, and the GMT at the time of the send.

Throws:

JMSException - if JMS fails to get JMS message expiration due to some internal JMS error.

See also:

setJMSExpiration()

setJMSExpiration

```
public void setJMSExpiration(long expiration)
                                          throws JMSException
```

Set the message's expiration value.

Parameters:

expiration - the message's expiration time

Throws:

JMSException - if JMS fails to set JMS message expiration due to some internal JMS error.

See also:

getJMSExpiration()

getJMSPriority

```
public int getJMSPriority() throws JMSException
```

Get the message priority.

Returns:

the message priority

Throws:

JMSException - if JMS fails to get JMS message priority due to some internal JMS error.

See also:

setJMSPriority() for priority levels

setJMSPriority

```
public void setJMSPriority(int priority)
                                 throws JMSException
```

Set the priority for this message.

JMS defines a ten level priority value with 0 as the lowest priority and 9 as the highest. In addition, clients should consider priorities 0-4 as gradations of normal priority and priorities 5-9 as gradations of expedited priority.

Parameters:

priority - the priority of this message

Throws:

JMSException - if JMS fails to set JMS message priority due to some internal JMS error.

See also:

getJMSPriority()

clearProperties

```
public void clearProperties() throws JMSException
```

Clear a message's properties. The header fields and message body are not cleared.

Throws:

JMSException - if JMS fails to clear JMS message properties due to some internal JMS error.

Message

propertyExists

```
public boolean propertyExists(java.lang.String name)
                                           throws JMSException
```

Check if a property value exists.

Parameters:

name - the name of the property to test

Returns:

true if the property does exist.

Throws:

JMSException - if JMS fails to check if property exists due to some internal JMS error.

getBooleanProperty

```
public boolean getBooleanProperty(java.lang.String name)
                                         throws JMSException
```

Return the boolean property value with the given name.

Parameters:

name - the name of the boolean property

Returns:

the boolean property value with the given name.

Throws:

- JMSException if JMS fails to get Property due to some internal JMS error.
- MessageFormatException if this type conversion is invalid

getByteProperty

```
public byte getByteProperty(java.lang.String name)
                                         throws JMSException
```

Return the byte property value with the given name.

Parameters:

name - the name of the byte property

Returns:

the byte property value with the given name.

Throws:

- JMSException if JMS fails to get Property due to some internal JMS error.
- MessageFormatException if this type conversion is invalid.

getShortProperty

```
public short getShortProperty(java.lang.String name)
                                            throws JMSException
```

Return the short property value with the given name.

Parameters:

name - the name of the short property

Returns:

the short property value with the given name.

Throws:

- JMSException if JMS fails to get Property due to some internal JMS error.
- MessageFormatException if this type conversion is invalid.

getIntProperty

```
public int getIntProperty(java.lang.String name)
                                          throws JMSException
```

Return the integer property value with the given name.

Parameters:

name - the name of the integer property

Returns:

the integer property value with the given name.

Throws:

- JMSException if JMS fails to get Property due to some internal IMS error.
- MessageFormatException if this type conversion is invalid.

getLongProperty

```
public long getLongProperty(java.lang.String name)
                                         throws JMSException
```

Return the long property value with the given name.

Parameters:

name - the name of the long property

Returns:

the long property value with the given name.

Throws:

- JMSException if JMS fails to get Property due to some internal JMS error.
- MessageFormatException if this type conversion is invalid.

getFloatProperty

```
public float getFloatProperty(java.lang.String name)
                                           throws JMSException
```

Return the float property value with the given name.

Parameters:

name - the name of the float property

Returns:

the float property value with the given name.

Throws:

- JMSException if JMS fails to get Property due to some internal JMS error.
- MessageFormatException if this type conversion is invalid.

getDoubleProperty

```
public double getDoubleProperty(java.lang.String name)
                                        throws JMSException
```

Message

Return the double property value with the given name.

Parameters:

name - the name of the double property

Returns:

the double property value with the given name.

Throws:

- JMSException if JMS fails to get Property due to some internal JMS error.
- MessageFormatException if this type conversion is invalid.

getStringProperty

```
public java.lang.String getStringProperty (java.lang.String name)
                             throws JMSException
```

Return the String property value with the given name.

Parameters:

name - the name of the String property

Returns:

the String property value with the given name. If there is no property by this name, a null value is returned.

Throws:

- JMSException if JMS fails to get Property due to some internal
- MessageFormatException if this type conversion is invalid.

getObjectProperty

```
public java.lang.Object getObjectProperty
                                (java.lang.String name)
                                throws JMSException
```

Return the Java object property value with the given name.

Parameters:

name - the name of the Java object property

Returns:

the Java object property value with the given name, in object format (for example, if it set as an int, then a Integer is returned). If there is no property by this name, a null value is returned.

Throws:

JMSException - if JMS fails to get Property due to some internal JMS error.

getPropertyNames

```
public java.util.Enumeration getPropertyNames()
                                     throws JMSException
```

Return an Enumeration of all the property names.

Returns:

an enumeration of all the names of property values.

Throws:

JMSException - if JMS fails to get Property names due to some internal IMS error.

setBooleanProperty

```
public void setBooleanProperty(java.lang.String name,
                           boolean value) throws JMSException
```

Set a boolean property value with the given name, into the Message.

Parameters:

- name the name of the boolean property
- value the boolean property value to set in the Message.

Throws:

- JMSException if JMS fails to set Property due to some internal JMS error.
- MessageNotWriteableException if properties are read-only

setByteProperty

```
public void setByteProperty(java.lang.String name,
                            byte value) throws JMSException
```

Set a byte property value with the given name, into the Message.

Parameters:

- name the name of the byte property
- value the byte property value to set in the Message.

Throws:

- JMSException if JMS fails to set Property due to some internal JMS error.
- MessageNotWriteableException if properties are read-only

setShortProperty

```
public void setShortProperty(java.lang.String name,
                             short value) throws JMSException
```

Set a short property value with the given name, into the Message.

Parameters:

- name the name of the short property
- value the short property value to set in the Message.

Throws:

- JMSException if JMS fails to set Property due to some internal JMS error.
- MessageNotWriteableException if properties are read-only

setIntProperty

```
public void setIntProperty(java.lang.String name,
                           int value) throws JMSException
```

Set an integer property value with the given name, into the Message.

Parameters:

- name the name of the integer property
- value the integer property value to set in the Message.

Throws:

• JMSException - if JMS fails to set Property due to some internal IMS error.

• MessageNotWriteableException - if properties are read-only

setLongProperty

```
public void setLongProperty(java.lang.String name,
                            long value) throws JMSException
```

Set a long property value with the given name, into the Message.

Parameters:

- name the name of the long property
- value the long property value to set in the Message.

Throws:

- JMSException if JMS fails to set Property due to some internal JMS error.
- MessageNotWriteableException if properties are read-only

setFloatProperty

```
public void setFloatProperty(java.lang.String name,
                             float value) throws JMSException
```

Set a float property value with the given name, into the Message.

Parameters:

- name the name of the float property
- value the float property value to set in the Message.

Throws:

- JMSException if JMS fails to set Property due to some internal IMS error.
- MessageNotWriteableException if properties are read-only

setDoubleProperty

```
public void setDoubleProperty(java.lang.String name,
                              double value) throws JMSException
```

Set a double property value with the given name, into the Message.

Parameters:

- name the name of the double property
- value the double property value to set in the Message.

Throws:

- JMSException if JMS fails to set Property due to some internal JMS error.
- MessageNotWriteableException if properties are read-only

setStringProperty

```
public void setStringProperty(java.lang.String name,
                              java.lang.String value)
                              throws JMSException
```

Set a String property value with the given name, into the Message.

Parameters:

- name the name of the String property
- value the String property value to set in the Message.

Throws:

- JMSException if JMS fails to set Property due to some internal JMS error.
- MessageNotWriteableException if properties are read-only

setObjectProperty

Set a property value with the given name, into the Message.

Parameters:

- name the name of the Java object property.
- value the Java object property value to set in the Message.

Throws:

- JMSException if JMS fails to set Property due to some internal JMS error.
- MessageFormatException if object is invalid
- MessageNotWriteableException if properties are read-only

acknowledge

```
public void acknowledge() throws JMSException
```

Acknowledge this and all previous messages received by the session.

Throws:

JMSException - if JMS fails to acknowledge due to some internal JMS error.

clearBody

```
public void clearBody() throws JMSException
```

Clear out the message body. All other parts of the message are left untouched.

Throws:

JMSException - if JMS fails to due to some internal JMS error.

MessageConsumer

public interface MessageConsumer Subinterfaces: QueueReceiver and TopicSubscriber

MQSeries class: MQMessageConsumer

```
java.lang.Object
  +---com.ibm.mq.jms.MQMessageConsumer
```

The parent interface for all message consumers. A client uses a message consumer to receive messages from a Destination.

Methods

getMessageSelector

```
public java.lang.String getMessageSelector()
                                throws JMSException
```

Get this message consumer's message selector expression.

Returns:

this message consumer's message selector

Throws:

JMSException - if JMS fails to get message selector due to some JMS error

getMessageListener

```
public MessageListener getMessageListener()
                                      throws JMSException
```

Get the message consumer's MessageListener.

Returns:

the listener for the message consumer, or null if a listener is not set.

Throws:

JMSException - if JMS fails to get message listener due to some **IMS** error

See also:

setMessageListener

setMessageListener

```
public void setMessageListener(MessageListener listener)
                                             throws JMSException
```

Set the message consumer's MessageListener.

Parameters:

messageListener - the messages are delivered to this listener

Throws:

JMSException - if JMS fails to set message listener due to some JMS error

See also:

getMessageListener

receive

public Message receive() throws JMSException

Receive the next message produced for this message consumer.

Returns:

the next message produced for this message consumer.

Throws:

JMSException - if JMS fails to receive the next message due to some error.

receive

public Message receive(long timeOut) throws JMSException

Receive the next message that arrives within the specified timeout interval. A timeout value of zero causes the call to wait indefinitely until a message arrives.

Parameters:

timeout - the timeout value (in milliseconds)

Returns:

the next message produced for this message consumer, or null if one is not available.

Throws:

JMSException - if JMS fails to receive the next message due to some error.

receiveNoWait

public Message receiveNoWait() throws JMSException

Receive the next message if one is immediately available.

Returns:

the next message produced for this message consumer, or null if one is not available.

Throws:

JMSException - if JMS fails to receive the next message due to some error.

close

public void close() throws JMSException

Since a provider may allocate some resources on behalf of a MessageConsumer outside the JVM, clients should close them when they are not needed. Relying on garbage collection to eventually reclaim these resources may not be timely enough.

This call blocks until a receive or message listener in progress has completed.

Throws:

JMSException - if JMS fails to close the consumer due to some error.

MessageListener

public interface MessageListener

A MessageListener is used to receive asynchronously delivered messages.

Methods

onMessage

public void onMessage(Message message)

Pass a message to the Listener.

Parameters:

message - the message passed to the listener.

See also

Session.set Message Listener

public interface MessageProducer Subinterfaces: QueueSender and TopicPublisher

MQSeries class: MQMessageProducer

```
java.lang.Object
  +---com.ibm.mq.jms.MQMessageProducer
```

A client uses a message producer to send messages to a Destination.

MQSeries constructors

MQMessageProducer

public MQMessageProducer()

Methods

setDisableMessageID

```
public void setDisableMessageID(boolean value)
                                     throws JMSException
```

Set whether message IDs are disabled.

Message IDs are enabled by default.

Note: This method is ignored in the MQSeries classes for Java Message Service (JMS) implementation.

Parameters:

value - indicates if message IDs are disabled.

Throws:

JMSException - if JMS fails to set disabled message Id due to some internal error.

getDisableMessageID

```
public boolean getDisableMessageID() throws JMSException
```

Get an indication of whether message IDs are disabled.

Returns:

an indication of whether message IDs are disabled.

Throws:

JMSException - if JMS fails to get disabled message Id due to some internal error.

setDisableMessageTimestamp

```
public void setDisableMessageTimestamp(boolean value)
                                            throws JMSException
```

Set whether message timestamps are disabled.

Message timestamps are enabled by default.

Note: This method is ignored in the MQSeries classes for Java Message Service (JMS) implementation.

Parameters:

value - indicates if message timestamps are disabled.

Throws:

JMSException - if JMS fails to set disabled message timestamp due to some internal error.

getDisableMessageTimestamp

```
public boolean getDisableMessageTimestamp()
                                      throws JMSException
```

Get an indication of whether message timestamps are disabled.

Returns:

an indication of whether message IDs are disabled.

Throws:

JMSException - if JMS fails to get disabled message timestamp due to some internal error.

setDeliveryMode

```
public void setDeliveryMode(int deliveryMode)
                                      throws JMSException
```

Set the producer's default delivery mode.

Delivery mode is set to PERSISTENT by default.

Parameters:

deliveryMode - the message delivery mode for this message producer.

Throws:

JMSException - if JMS fails to set delivery mode due to some internal error.

See also:

getDeliveryMode

getDeliveryMode

```
public int getDeliveryMode() throws JMSException
```

Get the producer's default delivery mode.

Returns:

the message delivery mode for this message producer.

Throws:

JMSException - if JMS fails to get delivery mode due to some internal error.

See also:

setDeliveryMode

setPriority

```
public void setPriority(int priority)
                                      throws JMSException
```

Set the producer's default priority.

Priority is set to 4, by default.

Parameters:

priority - the message priority for this message producer.

Throws:

JMSException - if JMS fails to set priority due to some internal error.

See also:

getPriority

getPriority

```
public int getPriority() throws JMSException
```

Get the producer's default priority.

Returns:

the message priority for this message producer.

Throws:

JMSException - if JMS fails to get priority due to some internal error.

See also:

setPriority

setTimeToLive

```
public void setTimeToLive(long timeToLive)
                                    throws JMSException
```

Set the default length of time in milliseconds from its dispatch time that a produced message should be retained by the message system.

Time to live is set to zero by default.

Parameters:

timeToLive - the message time to live in milliseconds; zero is unlimited

Throws:

JMSException - if JMS fails to set Time to Live due to some internal

See also:

getTimeToLive

getTimeToLive

```
public long getTimeToLive() throws JMSException
```

Get the default length of time in milliseconds from its dispatch time that a produced message should be retained by the message system.

Returns:

the message time to live in milliseconds; zero is unlimited

Throws:

JMSException - if JMS fails to get Time to Live due to some internal error.

See also:

setTimeToLive

close

public void close() throws JMSException

Since a provider may allocate some resources on behalf of a MessageProducer outside the JVM, clients should close them when they are not needed. Relying on garbage collection to eventually reclaim these resources may not be timely enough.

Throws:

JMSException - if JMS fails to close the producer due to some error.

MQQueueEnumeration *

public class MQQueueEnumeration extends Object implements Enumeration

```
java.lang.Object
  +---com.ibm.mq.jms.MQQueueEnumeration
```

Enumeration of messages on a queue. This class is not defined in the JMS specification, it is created by calling the getEnumeration method of MQQueueBrowser. The class contains a base MQ queue instance to hold the browse cursor. The queue is closed once the cursor has moved off the end of the queue.

There is no way of resetting an instance of this class - it acts as a 'one-shot' mechanism.

See also: MQQueueBrowser

Methods

hasMoreElements

public boolean hasMoreElements()

Indicate whether we can return another message

nextElement

public Object nextElement() throws NoSuchElementException

Return the current message.

If hasMoreElements() returns 'true', nextElement() always returns a message. It is possible for the returned message to pass its expiry date between the hasMoreElements() and the nextElement calls.

ObjectMessage

public interface ObjectMessage extends Message

MQSeries class: JMSObjectMessage

```
java.lang.Object
  +---com.ibm.jms.JMSMessage
          +---com.ibm.jms.JMSObjectMessage
```

An ObjectMessage is used to send a message that contains a serializable Java object. It inherits from Message and adds a body containing a single Java reference. Only Serializable Java objects can be used.

See also: BytesMessage, MapMessage, Message, StreamMessage and TextMessage

Methods

setObject

```
public void setObject(java.io.Serializable object)
                                      throws JMSException
```

Set the serializable object containing this message's data. The ObjectMessage contains a snapshot of the object at the time setObject() is called. Subsequent modifications of the object have no effect on the ObjectMessage body.

Parameters:

object - the message's data

Throws:

- JMSException if JMS fails to set object due to some internal **IMS** error
- MessageFormatException if object serialization fails
- MessageNotWriteableException if message in read-only mode

getObject

```
public java.io.Serializable getObject()
                             throws JMSException
```

Get the serializable object containing this message's data. The default value is null.

Returns:

the serializable object containing this message's data

Throws:

- JMSException if JMS fails to get object due to some internal JMS error
- MessageFormatException if object deserialization fails

Queue

public interface **Queue** extends **Destination** Subinterfaces: **TemporaryQueue**

MQSeries class: MQQueue

A Queue object encapsulates a provider-specific queue name. It is the way a client specifies the identity of a queue to JMS methods.

MQSeries constructors

```
MQQueue *
```

```
public MQQueue()
```

Default constructor for use by the administration tool.

MQQueue *

```
public MQQueue(String URIqueue)
```

Create a new MQQueue instance. The string takes a URI format as described on page 147.

MQQueue *

Methods

getQueueName

Get the name of this queue.

Clients that depend upon the name, are not portable.

Returns:

the queue name

Throws:

JMSException - if JMS implementation for Queue fails to return queue name due to some internal error.

toString

```
public java.lang.String toString()
```

Return a pretty printed version of the queue name

Returns:

the provider specific identity values for this queue.

Queue

Overrides:

toString in class java.lang.Object

getReference *

public Reference getReference() throws NamingException

Create a reference for this queue

Returns:

a reference for this object

Throws:

NamingException

setBaseQueueName *

public void setBaseQueueName(String x) throws JMSException

Set the value of the MQSeries queue name.

Note: This method should only be used by the administration tool. It makes no attempt to decode queue:qmgr:queue format strings.

getBaseQueueName *

public String getBaseQueueName()

Returns:

the value of the MQSeries Queue name.

setBaseQueueManagerName *

 $\verb"public void setBaseQueueManagerName(String x)" throws JMSException"$

Set the value of the MQSeries queue manager name.

Note: This method should only be used by the administration tool.

getBaseQueueManagerName *

public String getBaseQueueManagerName()

the value of the MQSeries Queue manager name

QueueBrowser

public interface QueueBrowser

MQSeries class: MQQueueBrowser

```
java.lang.Object
   +---com.ibm.mg.jms.MQQueueBrowser
```

A client uses a QueueBrowser to look at messages on a queue without removing them.

Note: The MQSeries class MQQueueEnumeration is used to hold the browse cursor.

See also: QueueReceiver

Methods

getQueue

```
public Queue getQueue() throws JMSException
```

Get the queue associated with this queue browser.

Returns:

the queue

Throws:

JMSException - if JMS fails to get the queue associated with this Browser due to some JMS error.

getMessageSelector

```
public java.lang.String getMessageSelector()
                                     throws JMSException
```

Get this queue browser's message selector expression.

Returns:

this queue browser's message selector

Throws:

JMSException - if JMS fails to get the message selector for this browser due to some JMS error.

getEnumeration

```
public java.util.Enumeration getEnumeration()
                                          throws JMSException
```

Get an enumeration for browsing the current queue messages in the order they would be received.

Returns:

an enumeration for browsing the messages

Throws:

JMSException - if JMS fails to get the enumeration for this browser due to some JMS error.

QueueBrowser

Note: If the browser is created for a non-existent queue, this is not detected until the first call to getEnumeration.

close

public void close() throws JMSException

Since a provider may allocate some resources on behalf of a QueueBrowser outside the JVM, clients should close them when they are not needed. Relying on garbage collection to eventually reclaim these resources may not be timely enough.

Throws:

JMSException - if a JMS fails to close this Browser due to some JMS error.

QueueConnection

public interface QueueConnection extends Connection

Subinterfaces: XAQueueConnection

MQSeries class: MQQueueConnection

```
java.lang.Object
  +---com.ibm.mq.jms.MQConnection
          +---com.ibm.mq.jms.MQQueueConnection
```

A QueueConnection is an active connection to a JMS point to point provider. A client uses a QueueConnection to create one or more QueueSessions for producing and consuming messages.

Methods

createQueueSession

```
public QueueSession createQueueSession(boolean transacted,
                                       int acknowledgeMode)
                                       throws JMSException
```

Create a QueueSession

Parameters:

- transacted if true, the session is transacted.
- acknowledgeMode indicates whether the consumer or the client will acknowledge any messages it receives. Possible values

Session.AUTO_ACKNOWLEDGE Session.CLIENT_ACKNOWLEDGE Session.DUPS_OK_ACKNOWLEDGE

This parameter is ignored if the session is transacted.

Returns:

a newly created queue session.

Throws:

JMSException - if JMS Connection fails to create a session due to some internal error or lack of support for specific transaction and acknowledgement mode.

createConnectionConsumer

public ConnectionConsumer createConnectionConsumer

(Queue queue, java.lang.String message Selector, ServerSessionPool sessionPool, int maxMessages) throws JMSException

Create a connection consumer for this connection.

QueueConnection

Note: This method is not implemented in MQSeries classes for Java Message Service (JMS).

close *

public void close() throws JMSException

Overrides:

close in class MQConnection

QueueConnectionFactory

public interface QueueConnectionFactory

extends ConnectionFactory

Subinterfaces: XAQueueConnectionFactory

MQSeries class: MQQueueConnectionFactory

```
java.lang.Object
  +---com.ibm.mq.jms.MQConnectionFactory
          +---com.ibm.mq.jms.MQQueueConnectionFactory
```

A client uses a QueueConnectionFactory to create QueueConnections with a JMS PTP provider.

See also: ConnectionFactory

MQSeries constructor

MQQueueConnectionFactory

public MQQueueConnectionFactory()

Methods

createQueueConnection

```
public QueueConnection createQueueConnection()
                                 throws JMSException
```

Create a queue connection with default user identity. The connection is created in stopped mode. No messages will be delivered until Connection.start method is explicitly called.

Returns:

a newly created queue connection.

Throws:

- JMSException if JMS Provider fails to create Queue Connection due to some internal error.
- JMSSecurityException if client authentication fails due to invalid user name or password.

createOueueConnection

```
public QueueConnection createQueueConnection
                                      (java.lang.String userName,
                                       java.lang.String password)
                                       throws JMSException
```

Create a queue connection with specified user identity.

Note: This method can be used only with transport type JMSC.MQJMS_TP_CLIENT_MQ_TCPIP (see ConnectionFactory). The connection is created in stopped mode. No messages will be delivered until Connection.start method is explicitly called.

Parameters:

• userName - the caller's user name

QueueConnectionFactory

• password - the caller's password

Returns:

a newly created queue connection.

Throws:

- JMSException if JMS Provider fails to create Queue Connection due to some internal error.
- JMSSecurityException if client authentication fails due to invalid user name or password.

setTemporaryModel *

public void setTemporaryModel(String x) throws JMSException

getTemporaryModel *

public String getTemporaryModel()

getReference *

public Reference getReference() throws NamingException

Create a reference for this queue connection factory

Returns:

a reference for this object

Throws:

NamingException

QueueReceiver

public interface QueueReceiver extends MessageConsumer

MQSeries class: MQQueueReceiver

```
java.lang.Object
  +---com.ibm.mq.jms.MQMessageConsumer
          +---com.ibm.mq.jms.MQQueueReceiver
```

A client uses a QueueReceiver for receiving messages that have been delivered to a queue.

See also: MessageConsumer

This class inherits the following methods from MQMessageConsumer.

- receive
- receiveNoWait
- close
- getMessageListener
- setMessageListener

Methods

getQueue

```
public Queue getQueue() throws JMSException
```

Get the queue associated with this queue receiver.

Returns:

the queue

Throws:

JMSException - if JMS fails to get queue for this queue receiver due to some internal error.

QueueRequestor

public class **QueueRequestor** extends **java.lang.Object**

JMS provides this QueueRequestor helper class to simplify making service requests. The QueueRequestor constructor is given a non-transacted QueueSession and a destination Queue. It creates a TemporaryQueue for the responses and provides a request() method that sends the request message and waits for its reply. Users are free to create more sophisticated versions.

See also: TopicRequestor

Constructors

QueueRequestor

This implementation assumes the session parameter to be non-transacted and either AUTO_ACKNOWLEDGE or DUPS_OK_ACKNOWLEDGE.

Parameters:

- session the queue session the queue belongs to.
- queue the queue to perform the request/reply call on.

Throws:

JMSException - if a JMS error occurs.

Methods

request

Send a request and wait for a reply. The temporary queue is used for replyTo, and only one reply per request is expected.

Parameters:

message - the message to send.

Returns:

the reply message.

Throws:

JMSException - if a JMS error occurs.

close

```
public void close() throws JMSException
```

Since a provider may allocate some resources on behalf of a QueueRequestor outside the JVM, clients should close them when they are not needed. Relying on garbage collection to eventually reclaim these resources may not be timely enough.

QueueRequestor

Note: This method closes the Session object passed to the QueueRequestor constructor.

Throws:

JMSException - if a JMS error occurs.

QueueSender

```
public interface QueueSender
extends MessageProducer
```

MQSeries class: MQQueueSender

```
java.lang.Object
   +---com.ibm.mq.jms.MQMessageProducer
           +---com.ibm.mq.jms.MQQueueSender
```

A client uses a QueueSender to send messages to a queue.

A QueueSender is normally associated with a particular Queue, however it is possible to create an unidentified QueueSender, not associated with any given Queue.

See also: MessageProducer

Methods

getQueue

```
public Queue getQueue() throws JMSException
```

Get the queue associated with this queue sender.

Returns:

the queue

Throws:

JMSException - if JMS fails to get the queue for this queue sender due to some internal error.

send

public void **send**(Message message) throws JMSException

Send a message to the queue. Use the QueueSender's default delivery mode, timeToLive and priority.

Parameters:

message - the message to be sent

Throws:

- JMSException if JMS fails to send the message due to some internal error.
- MessageFormatException if invalid message specified
- InvalidDestinationException if a client uses this method with a Queue sender with an invalid queue.

send

```
public void send (Message message,
                 int deliveryMode,
                 int priority,
                 long timeToLive) throws JMSException
```

Send a message specifying delivery mode, priority and time to live to the queue.

Parameters:

- message the message to be sent
- deliveryMode the delivery mode to use
- · priority the priority for this message
- timeToLive the message's lifetime (in milliseconds).

Throws:

- JMSException if JMS fails to send the message due to some internal error.
- MessageFormatException if invalid message specified
- · InvalidDestinationException if a client uses this method with a Queue sender with an invalid queue.

send

```
public void send(Queue queue,
                 Message message) throws JMSException
```

Send a message to the specified queue with the QueueSender's default delivery mode, timeToLive and priority.

Note: This method can only be used with unidentified QueueSenders.

Parameters:

- queue the queue that this message should be sent to
- · message the message to be sent

Throws:

- JMSException if JMS fails to send the message due to some internal error.
- MessageFormatException if invalid message specified
- · InvalidDestinationException if a client uses this method with an invalid queue.

send

```
public void send(Queue queue,
                 Message message,
                 int deliveryMode,
                 int priority,
                 long timeToLive) throws JMSException
```

Send a message to the specified queue with delivery mode, priority and time to live.

Note: This method can only be used with unidentified QueueSenders.

Parameters:

- queue the queue that this message should be sent to
- · message the message to be sent
- deliveryMode the delivery mode to use
- priority the priority for this message
- timeToLive the message's lifetime (in milliseconds).

Throws:

• JMSException - if JMS fails to send the message due to some internal error.

QueueSender

- MessageFormatException if invalid message specified
- InvalidDestinationException if a client uses this method with an invalid queue.

close *

public void close() throws JMSException

Since a provider may allocate some resources on behalf of a MessageProducer outside the JVM, clients should close them when they are not needed. Relying on garbage collection to eventually reclaim these resources may not be timely enough.

Throws:

JMSException if JMS fails to close the producer due to some error.

Overrides:

close in class MQMessageProducer

QueueSession

public interface QueueSession extends Session

MQSeries class: MQQueueSession

A QueueSession provides methods for creating QueueReceivers, QueueSenders, QueueBrowsers and TemporaryQueues.

See also: Session

The following methods are inherited from MQsession:

- close
- commit
- rollback
- recover

Methods

createQueue

Create a Queue given a Queue name. This allows the creation of a queue with a provider specific name. The string takes a URI format as described on page 147.

Note: Clients that depend on this ability are not portable.

Parameters:

queueName - the name of this queue

Returns:

a Queue with the given name.

Throws:

JMSException - if a session fails to create a queue due to some JMS error.

createReceiver

```
\begin{array}{c} {\tt public \ Queue Receiver \ create Receiver}({\tt Queue \ queue}) \\ & {\tt throws \ JMSException} \end{array}
```

Create a QueueReceiver to receive messages from the specified queue.

Parameters:

queue - the queue to access

Throws:

- JMSException if a session fails to create a receiver due to some JMS error.
- InvalidDestinationException if invalid Queue specified.

QueueSession

createReceiver

```
public QueueReceiver createReceiver(Queue queue,
                                    java.lang.String messageSelector)
                                    throws JMSException
```

Create a QueueReceiver to receive messages from the specified queue.

Parameters:

- queue the queue to access
- messageSelector only messages with properties matching the message selector expression are delivered

Throws:

- JMSException if a session fails to create a receiver due to some JMS error.
- InvalidDestinationException if invalid Queue specified.
- InvalidSelectorException if the message selector is invalid.

createSender

```
public QueueSender createSender(Queue queue)
                                         throws JMSException
```

Create a QueueSender to send messages to the specified queue.

Parameters:

queue - the queue to access, or null if this is to be an unidentified producer.

Throws:

- JMSException if a session fails to create a sender due to some
- InvalidDestinationException if invalid Queue specified.

createBrowser

```
public QueueBrowser createBrowser(Queue queue)
                                       throws JMSException
```

Create a QueueBrowser to peek at the messages on the specified queue.

Parameters:

queue - the queue to access

Throws:

- JMSException if a session fails to create a browser due to some JMS error.
- InvalidDestinationException if invalid Queue specified.

createBrowser

```
public QueueBrowser createBrowser(Queue queue,
                                  java.lang.String messageSelector)
                                  throws JMSException
```

Create a QueueBrowser to peek at the messages on the specified queue.

Parameters:

- queue the queue to access
- messageSelector only messages with properties matching the message selector expression are delivered

QueueSession

Throws:

- JMSException if a session fails to create a browser due to some JMS error.
- InvalidDestinationException if invalid Queue specified.
- InvalidSelectorException if the message selector is invalid.

create Temporary Queue

public TemporaryQueue createTemporaryQueue() throws JMSException

Create a temporary queue. Its lifetime will be that of the QueueConnection unless deleted earlier.

Returns:

a temporary queue.

Throws:

JMSException - if a session fails to create a Temporary Queue due to some JMS error.

Session

public interface Session extends java.lang.Runnable

Subinterfaces: QueueSession, TopicSession and XASession

MQSeries class: MQSession

```
java.lang.Object
   +---com.ibm.mq.jms.MQSession
```

A JMS Session is a single threaded context for producing and consuming messages.

See also: QueueSession and TopicSession,

Fields

AUTO ACKNOWLEDGE

```
public static final int AUTO_ACKNOWLEDGE
```

With this acknowledgement mode, the session automatically acknowledges a message when it has either successfully returned from a call to receive, or the message listener it has called to process the message successfully returns.

CLIENT ACKNOWLEDGE

```
public static final int CLIENT_ACKNOWLEDGE
```

With this acknowledgement mode, the client acknowledges a message by calling a message's acknowledge method.

DUPS_OK_ACKNOWLEDGE

```
public static final int DUPS OK ACKNOWLEDGE
```

This acknowledgement mode instructs the session to lazily acknowledge the delivery of messages.

Methods

createBytesMessage

```
public BytesMessage createBytesMessage()
                                throws JMSException
```

Create a BytesMessage. A BytesMessage is used to send a message containing a stream of uninterpreted bytes.

Throws:

JMSException - if JMS fails to create this message due to some internal error.

createMapMessage

```
public MapMessage createMapMessage() throws JMSException
```

Create a MapMessage. A MapMessage is used to send a self-defining set of name-value pairs where names are Strings and values are Java primitive types.

Throws:

JMSException - if JMS fails to create this message due to some internal error.

createMessage

```
public Message createMessage() throws JMSException
```

Create a Message. The Message interface is the root interface of all JMS messages. It holds all the standard message header information. It can be sent when a message containing only header information is sufficient.

Throws:

JMSException - if JMS fails to create this message due to some internal error.

createObjectMessage

```
public ObjectMessage createObjectMessage()
                              throws JMSException
```

Create an ObjectMessage. An ObjectMessage is used to send a message that contains a serializable Java object.

Throws:

JMSException - if JMS fails to create this message due to some internal error.

createObjectMessage

```
public ObjectMessage createObjectMessage
                             (java.io.Serializable object)
                              throws JMSException
```

Create an initialized ObjectMessage. An ObjectMessage is used to send a message that contains a serializable Java object.

Parameters:

object - the object to use to initialize this message.

Throws:

JMSException - if JMS fails to create this message due to some internal error.

createStreamMessage

```
public StreamMessage createStreamMessage()
                              throws JMSException
```

Create a StreamMessage. A StreamMessage is used to send a self-defining stream of Java primitives.

Throws:

IMSException if IMS fails to create this message due to some internal error.

createTextMessage

```
public TextMessage createTextMessage() throws JMSException
```

Create a TextMessage. A TextMessage is used to send a message containing a String.

Throws:

JMSException - if JMS fails to create this message due to some internal error.

createTextMessage

```
public TextMessage createTextMessage
```

(java.lang.String string) throws JMSException

Create an initialized TextMessage. A TextMessage is used to send a message containing a String.

Parameters:

string - the string used to initialize this message.

Throws:

JMSException - if JMS fails to create this message due to some internal error.

getTransacted

```
public boolean getTransacted() throws JMSException
```

Is the session in transacted mode?

Returns:

true if in transacted mode

Throws:

JMSException - if JMS fails to return the transaction mode due to internal error in JMS Provider.

commit

```
public void commit() throws JMSException
```

Commit all messages done in this transaction and releases any locks currently held.

Throws:

- JMSException if JMS implementation fails to commit the transaction due to some internal error.
- TransactionRolledBackException if the transaction gets rolled back due to some internal error during commit.

rollback

```
public void rollback() throws JMSException
```

Rollback any messages done in this transaction and releases any locks currently held.

Throws:

JMSException - if JMS implementation fails to rollback the transaction due to some internal error.

close

```
public void close() throws JMSException
```

Since a provider may allocate some resources on behalf of a Session outside the JVM, clients should close them when they are not needed. Relying on garbage collection to eventually reclaim these resources may not be timely enough.

Closing a transacted session rolls back any in-progress transaction. Closing a session automatically closes its message producers and consumer, so there is no need to close them individually.

Throws:

JMSException - if JMS implementation fails to close a Session due to some internal error.

recover

```
public void recover() throws JMSException
```

Stop message delivery in this session, and restart sending messages with the oldest unacknowledged message.

Throws:

JMSException - if JMS implementation fails to stop message delivery and restart message send due to due to some internal error.

getMessageListener

Return the session's distinguished message listener.

Note: This method is not implemented.

Returns:

the message listener associated with this session.

Throws:

JMSException - if JMS fails to get the message listener due to an internal error in JMS Provider.

See also:

setMessageListener

setMessageListener

Set the session's distinguished message listener. When it is set no other form of message receipt in the session can be used; however, all forms of sending messages are still supported.

This is an expert facility not used by regular JMS clients.

Note: This method is not implemented

Parameters:

listener - the message listener to associate with this session.

Throws:

JMSException - if JMS fails to set the message listener due to an internal error in JMS Provider.

See also:

getMessageListener

run

public void run()

Reserved for use with the advanced server facilities.

Note: This method is not implemented

public interface StreamMessage extends Message

MQSeries class: JMSStreamMessage

```
java.lang.Object
  +---com.ibm.jms.JMSMessage
          +---com.ibm.jms.JMSStreamMessage
```

A StreamMessage is used to send a stream of Java primitives.

See also: BytesMessage, MapMessage, Message, ObjectMessage and TextMessage

Methods

readBoolean

public boolean readBoolean() throws JMSException

Read a boolean from the stream message.

Returns:

the boolean value read.

Throws:

- JMSException if JMS fails to read message due to some internal JMS error.
- MessageEOFException if an end of message stream is received
- MessageFormatException if this type conversion is invalid
- MessageNotReadableException if message in write-only mode.

readByte

```
public byte readByte() throws JMSException
```

Read a byte value from the stream message.

Returns:

the next byte from the stream message as an 8-bit byte

Throws:

- JMSException if JMS fails to read message due to some internal IMS error.
- MessageEOFException if an end of message stream is received
- MessageFormatException if this type conversion is invalid
- MessageNotReadableException if message in write-only mode.

readShort

public short readShort() throws JMSException

Read a 16-bit number from the stream message.

Returns:

a 16-bit number from the stream message.

Throws:

- JMSException if JMS fails to read message due to some internal JMS error.
- MessageEOFException if an end of message stream is received
- MessageFormatException if this type conversion is invalid
- MessageNotReadableException if message in write-only mode.

readChar

public char readChar() throws JMSException

Read a Unicode character value from the stream message.

Returns:

a Unicode character from the stream message.

Throws:

- JMSException if JMS fails to read message due to some internal JMS error.
- MessageEOFException if an end of message stream is received
- MessageFormatException if this type conversion is invalid
- MessageNotReadableException if message in write-only mode.

readInt

public int readInt() throws JMSException

Read a 32-bit integer from the stream message.

Returns:

a 32-bit integer value from the stream message, interpreted as an int.

Throws:

- JMSException if JMS fails to read message due to some internal JMS error.
- · MessageEOFException if an end of message stream is received
- MessageFormatException if this type conversion is invalid
- MessageNotReadableException if message in write-only mode.

readLong

public long readLong() throws JMSException

Read a 64-bit integer from the stream message.

Returns:

a 64-bit integer value from the stream message, interpreted as a long.

Throws:

 JMSException - if JMS fails to read message due to some internal JMS error.

- MessageEOFException if an end of message stream
- MessageFormatException if this type conversion is invalid
- MessageNotReadableException if message in write-only mode.

readFloat

```
public float readFloat() throws JMSException
```

Read a float from the stream message.

Returns:

a float value from the stream message.

Throws:

- JMSException if JMS fails to read message due to some internal JMS error.
- MessageEOFException if an end of message stream
- MessageFormatException if this type conversion is invalid
- MessageNotReadableException if message in write-only mode.

readDouble

```
public double readDouble() throws JMSException
```

Read a double from the stream message.

Returns:

a double value from the stream message.

Throws:

- JMSException if JMS fails to read message due to some internal JMS error.
- MessageEOFException if an end of message stream is received
- MessageFormatException if this type conversion is invalid
- MessageNotReadableException if message in write-only mode.

readString

```
public java.lang.String readString() throws JMSException
```

Read in a string from the stream message.

Returns:

a Unicode string from the stream message.

Throws:

- JMSException if JMS fails to read message due to some internal JMS error.
- MessageEOFException if an end of message stream is received
- MessageFormatException if this type conversion is invalid
- MessageNotReadableException if message in write-only mode

readBytes

```
public int readBytes(byte[] value)
              throws JMSExceptioneam message.
```

Read a byte array field from the stream message into the specified byte[] object (the read buffer). If the buffer size is less than or equal to the size of the data in the message field, then an application must make further calls to this method to retrieve the remainder of the data. Once the first

readBytes call on a byte[] field value has been done, the full value of the field must be read before it is valid to read the next field. An attempt to read the next field before that has been done will throw a MessageFormatException.

Parameters:

value - the buffer into which the data is read.

Returns:

the total number of bytes read into the buffer, or -1 if there is no more data because the end of the byte field has been reached.

Throws:

- JMSException if JMS fails to read message due to some internal JMS error.
- MessageEOFException if an end of message stream is received
- MessageFormatException if this type conversion is invalid
- MessageNotReadableException if message in write-only mode.

readObject

public java.lang.Object readObject() throws JMSException

Read a Java object from the stream message.

Returns:

a Java object from the stream message, in object format (for example, if it was set as an int, then a Integer is returned)

Throws:

- JMSException if JMS fails to read message due to some internal JMS error.
- MessageEOFException if an end of message stream is received
- NotReadableException if message in write-only mode.

writeBoolean

public void writeBoolean(boolean value) throws JMSException

Write a boolean to the stream message.

Parameters:

value - the boolean value to be written.

Throws:

- JMSException if JMS fails to read message due to some internal JMS error.
- MessageNotWriteableException if message in read-only mode.

writeByte

public void writeByte(byte value) throws JMSException

Write out a byte to the stream message.

Parameters:

value - the byte value to be written.

Throws:

- JMSException if JMS fails to write message due to some internal JMS error.
- MessageNotWriteableException if message in read-only mode.

writeShort

public void writeShort(short value) throws JMSException

Write a short to the stream message.

Parameters:

value - the short to be written.

Throws:

- JMSException if JMS fails to write message due to some internal JMS error.
- MessageNotWriteableException if message in read-only mode.

writeChar

public void writeChar(char value) throws JMSException

Write a char to the stream message.

Parameters:

value - the char value to be written.

Throws:

- JMSException if JMS fails to write message due to some internal JMS error.
- MessageNotWriteableException if message in read-only mode.

writeInt

public void writeInt(int value) throws JMSException

Write an int to the stream message.

Parameters:

value - the int to be written.

Throws:

- · JMSException if JMS fails to write message due to some internal JMS error.
- MessageNotWriteableException if message in read-only mode.

writeLong

public void writeLong(long value) throws JMSException

Write a long to the stream message.

Parameters:

value - the long to be written.

Throws:

- JMSException if JMS fails to write message due to some internal IMS error.
- MessageNotWriteableException if message in read-only mode.

writeFloat

public void writeFloat(float value) throws JMSException

Write a float to the stream message.

Parameters:

value - the float value to be written.

Throws:

- JMSException if JMS fails to write message due to some internal JMS error.
- MessageNotWriteableException if message in read-only mode.

writeDouble

public void writeDouble(double value) throws JMSException

Write a double to the stream message.

Parameters:

value - the double value to be written.

Throws:

- JMSException if JMS fails to write message due to some internal JMS error.
- MessageNotWriteableException if message in read-only mode.

writeString

```
public void writeString(java.lang.String value)
                                          throws JMSException
```

Write a string to the stream message.

Parameters:

value - the String value to be written.

Throws:

- JMSException if JMS fails to write message due to some internal JMS error.
- MessageNotWriteableException if message in read-only mode.

writeBytes

```
public void writeBytes(byte[] value) throws JMSException
```

Write a byte array to the stream message.

Parameters:

value - the byte array to be written.

Throws:

- JMSException if JMS fails to write message due to some internal JMS error.
- MessageNotWriteableException if message in read-only mode.

writeBytes

```
public void writeBytes(byte[] value,
                       int offset,
                       int length) throws JMSException
```

Write a portion of a byte array to the stream message.

Parameters:

- value the byte array value to be written.
- offset the initial offset within the byte array.
- length the number of bytes to use.

Throws:

- JMSException if JMS fails to write message due to some internal JMS error.
- MessageNotWriteableException if message in read-only mode.

writeObject

```
public void writeObject(java.lang.Object value)
                                         throws JMSException
```

Write a Java object to the stream message. This method only works for object primitive types (Integer, Double, Long, for example), Strings, and byte arrays.

Parameters:

value - the Java object to be written.

Throws:

- JMSException if JMS fails to write message due to some internal IMS error.
- MessageNotWriteableException if message in read-only mode.
- MessageFormatException if the object is invalid

reset

```
public void reset() throws JMSException
```

Put the message in read-only mode, and reposition the stream to the beginning.

Throws:

- JMSException if JMS fails to reset the message due to some internal JMS error.
- · MessageFormatException if message has an invalid format

TemporaryQueue

public interface TemporaryQueue extends Queue

MQSeries class: MQTemporaryQueue

```
java.lang.Object
  +---com.ibm.mq.jms.MQDestination
          +---com.ibm.mq.jms.MQQueue
                  +---com.ibm.mq.jms.MQTemporaryQueue
```

A TemporaryQueue is a unique Queue object created for the duration of a QueueConnection.

Methods

delete

public void delete() throws JMSException

Delete this temporary queue. If there are still existing senders or receivers using it, then a JMSException will be thrown.

Throws:

JMSException - if JMS implementation fails to delete a TemporaryQueue due to some internal error.

TemporaryTopic

public interface TemporaryTopic extends Topic

MQSeries class: MQTemporaryTopic

```
java.lang.Object
  +---com.ibm.mq.jms.MQDestination
          +---com.ibm.mq.jms.MQTopic
                  +---com.ibm.mq.jms.MQTemporaryTopic
```

A TemporaryTopic is a unique Topic object created for the duration of a TopicConnection and can only be consumed by consumers of that connection.

MQSeries constructor

MQTemporaryTopic

MQTemporaryTopic() throws JMSException

Methods

delete

public void delete() throws JMSException

Delete this temporary topic. If there are still existing publishers or subscribers still using it, then a JMSException will be thrown.

Throws:

JMSException - if JMS implementation fails to delete a TemporaryTopic due to some internal error.

TextMessage

public interface **TextMessage** extends **Message**

MQSeries class: JMSTextMessage

TextMessage is used to send a message containing a java.lang.String. It inherits from Message and adds a text message body.

See also: BytesMessage, MapMessage, Message, ObjectMessage and StreamMessage

Methods

setText

Set the string containing this message's data.

Parameters:

string - the String containing the message's data

Throws:

- JMSException if JMS fails to set text due to some internal JMS error.
- MessageNotWriteableException if message in read-only mode.

getText

```
public java.lang.String getText() throws JMSException
```

Get the string containing this message's data. The default value is null.

Returns:

the String containing the message's data

Throws:

JMSException - if JMS fails to get text due to some internal JMS error.

Topic

```
public interface Topic
extends Destination
Subinterfaces: TemporaryTopic
MQSeries class: MQTopic
java.lang.Object
  +---com.ibm.mq.jms.MQDestination
          +---com.ibm.mq.jms.MQTopic
```

A Topic object encapsulates a provider-specific topic name. It is the way a client specifies the identity of a topic to JMS methods.

See also: **Destination**

MQSeries constructor

```
MQTopic
```

```
public MQTopic()
public MQTopic(string URItopic)
```

See TopicSession.createTopic.

Methods

```
getTopicName
```

```
public java.lang.String getTopicName() throws JMSException
```

Get the name of this topic in URI format. (URI format is described in "Creating topics at runtime" on page 157.)

Note: Clients that depend upon the name are not portable.

Returns:

the topic name

Throws:

JMSException - if JMS implementation for Topic fails to return topic name due to some internal error.

toString

```
public String toString()
```

Return a pretty printed version of the Topic name

Returns:

the provider specific identity values for this Topic.

Overrides:

toString in class Object

getReference *

public Reference getReference()

Create a reference for this topic

Topic

Returns:

a reference for this object

Throws:

NamingException

setBaseTopicName *

public void setBaseTopicName(String x)

set method for the underlying MQSeries topic name.

getBaseTopicName *

public String getBaseTopicName()

get method for the underlying MQSeries topic name.

TopicConnection

public interface TopicConnection extends Connection

MQSeries class: MQTopicConnection

```
java.lang.Object
   +---com.ibm.mq.jms.MQConnection
           +---com.ibm.mq.jms.MQTopicConnection
```

A TopicConnection is an active connection to a JMS Pub/Sub provider.

See also: Connection

Methods

createTopicSession

```
public TopicSession createTopicSession(boolean transacted,
                                        int acknowledgeMode)
                                       throws JMSException
```

Create a TopicSession

Parameters:

- transacted if true, the session is transacted.
- acknowledgeMode one of: Session.AUTO_ACKNOWLEDGE Session.CLIENT_ACKNOWLEDGE Session.DUPS_OK_ACKNOWLEDGE

Indicates whether the consumer or the client will acknowledge any messages it receives. This parameter will be ignored if the session is transacted.

Returns:

a newly created topic session.

Throws:

JMSException - if JMS Connection fails to create a session due to some internal error or lack of support for specific transaction and acknowledgement mode.

createConnectionConsumer

```
public ConnectionConsumer createConnectionConsumer(Topic topic,
                               java.lang.String messageSelector,
                               ServerSessionPool sessionPool,
                               int maxMessages) throws JMSException
```

Create a connection consumer for this connection. This is an expert facility not used by regular JMS clients.

Note: This method is not implemented

Parameters:

topic - the topic to access

TopicConnection

- messageSelector only messages with properties matching the message selector expression are delivered
- sessionPool the server session pool to associate with this connection consumer.
- maxMessages the maximum number of messages that can be assigned to a server session at one time.

Returns:

the connection consumer.

Throws:

- JMSException if JMS Connection fails to create a connection consumer due to some internal error or invalid arguments for sessionPool.
- InvalidSelectorException if the message selector is invalid.

See also:

ConnectionConsumer

createDurableConnectionConsumer

public ConnectionConsumer createDurableConnectionConsumer

(Topic topic, java.lang.String subscriptionName java.lang.String messageSelector, ServerSessionPool sessionPool, int maxMessages) throws JMSException

Create a durable connection consumer for this connection. This is an expert facility not used by regular JMS clients.

Note: This method is not implemented

Parameters:

- topic the topic to access
- subscriptionName durable subscription name
- messageSelector only messages with properties matching the message selector expression are delivered
- sessionPool the serversession pool to associate with this durable connection consumer.
- maxMessages the maximum number of messages that can be assigned to a server session at one time.

Returns:

the durable connection consumer.

Throws:

JMSException - if JMS Connection fails to create a connection consumer due to some internal error or invalid arguments for sessionPool and message selector.

See also:

ConnectionConsumer

TopicConnectionFactory

public interface TopicConnectionFactory extends ConnectionFactory

MQSeries class: MQTopicConnectionFactory

```
java.lang.Object
   +---com.ibm.mq.jms.MQConnectionFactory
           +---com.ibm.mq.jms.MQTopicConnectionFactory
```

A client uses a TopicConnectionFactory to create TopicConnections with a JMS Publish/Subscribe provider.

See also: ConnectionFactory

MQSeries constructor

MQTopicConnectionFactory

public MQTopicConnectionFactory()

Methods

createTopicConnection

```
public TopicConnection createTopicConnection()
                                       throws JMSException
```

Create a topic connection with default user identity. The connection is created in stopped mode. No messages will be delivered until Connection.start method is explicitly called.

Returns:

a newly created topic connection.

Throws:

JMSException - if JMS Provider fails to create a Topic Connection due to some internal error.

JMSSecurityException - if client authentication fails due to invalid user name or password.

createTopicConnection

```
public TopicConnection createTopicConnection
```

(java.lang.String userName, java.lang.String password) throws JMSException

Create a topic connection with specified user identity. The connection is created in stopped mode. No messages will be delivered until Connection.start method is explicitly called.

Note: This method is valid only for transport type IBM_JMS_TP_CLIENT_MQ_TCPIP. See ConnectionFactory.

Parameters:

userName - the caller's user name password - the caller's password

TopicConnectionFactory

Returns:

a newly created topic connection.

Throws:

JMSException - if JMS Provider fails to create a Topic Connection due to some internal error.

JMSSecurityException - if client authentication fails due to invalid user name or password.

setBrokerControlQueue *

```
public void setBrokerControlQueue(String x)
                          throws JMSException
```

Set method for brokerControlQueue attribute

Parameters:

brokerControlQueue - the name of the broker control queue

getBrokerControlQueue *

```
public String getBrokerControlQueue()
```

Get method for brokerControlQueue attribute

Returns:

the broker's control queue name

setBrokerQueueManager *

```
public void setBrokerQueueManager(String x)
                                 throws JMSException
```

Set method for brokerQueueManager attribute

Parameters:

brokerQueueManager - the name of the broker's Queue Manager

getBrokerQueueManager *

```
public String getBrokerQueueManager()
```

Get method for brokerQueueManager attribute

Returns:

the broker's queue manager name

setBrokerPubQueue *

```
public void setBrokerPubQueue(String x) throws JMSException
```

Set method for brokerPubQueue attribute

Parameters:

brokerPubQueue - the name of the broker publish queue

getBrokerPubQueue *

```
public String getBrokerPubQueue()
```

Get method for brokerPubQueue attribute

Returns:

the broker's publish queue name

getBrokerVersion *

```
public int getBrokerVersion()
```

TopicConnectionFactory

```
setBrokerVersion *
```

public void setBrokerVersion(int x) throws JMSException

getReference *

public Reference getReference()

Return a reference for this topic connection factory

Returns:

a reference for this topic connection factory

Throws:

NamingException

TopicPublisher

public interface **TopicPublisher** extends **MessageProducer**

MQSeries class: MQTopicPublisher

A client uses a TopicPublisher for publishing messages on a topic. TopicPublisher is the Pub/Sub variant of a JMS message producer.

Methods

getTopic

```
public Topic getTopic() throws JMSException
```

Get the topic associated with this publisher.

Returns:

this publisher's topic

Throws:

JMSException - if JMS fails to get topic for this topic publisher due to some internal error.

publish

```
public void publish(Message message) throws JMSException
```

Publish a Message to the topic Use the topic's default delivery mode, timeToLive and priority.

Parameters:

message - the message to publish

Throws:

- JMSException if JMS fails to publish the message due to some internal error.
- MessageFormatException if invalid message specified
- InvalidDestinationException if a client uses this method with a Topic Publisher with an invalid topic.

publish

Publish a Message to the topic specifying delivery mode, priority and time to live to the topic.

Parameters:

- · message the message to publish
- deliveryMode the delivery mode to use

TopicPublisher

- priority the priority for this message
- timeToLive the message's lifetime (in milliseconds).

Throws:

- JMSException if JMS fails to publish the message due to some internal error.
- MessageFormatException if invalid message specified
- · InvalidDestinationException if a client uses this method with a Topic Publisher with an invalid topic.

publish

```
public void publish (Topic topic,
                    Message message) throws JMSException
```

Publish a Message to a topic for an unidentified message producer. Use the topic's default delivery mode, timeToLive and priority.

Parameters:

- topic the topic to publish this message to
- · message the message to send

Throws:

- JMSException if JMS fails to publish the message due to some internal error.
- MessageFormatException if invalid message specified
- InvalidDestinationException if a client uses this method with an invalid topic.

publish

```
public void publish (Topic topic,
                    Message message,
                    int deliveryMode,
                    int priority,
                    long timeToLive) throws JMSException
```

Publish a Message to a topic for an unidentified message producer, specifying delivery mode, priority and time to live.

Parameters:

- topic the topic to publish this message to
- message the message to send
- · deliveryMode the delivery mode to use
- priority the priority for this message
- timeToLive the message's lifetime (in milliseconds).

Throws:

- JMSException if JMS fails to publish the message due to some internal error.
- MessageFormatException if invalid message specified
- InvalidDestinationException if a client uses this method with an invalid topic.

close *

public void close() throws JMSException

TopicPublisher

Since a provider may allocate some resources on behalf of a MessageProducer outside the JVM, clients should close them when they are not needed. Relying on garbage collection to eventually reclaim these resources may not be timely enough.

Throws:

JMSException if JMS fails to close the producer due to some error.

Overrides:

close in class MQMessageProducer

TopicRequestor

public class TopicRequestor extends java.lang.Object JMS provides this TopicRequestor class to assist with making service requests.

```
java.lang.Object
    +---javax.jms.TopicRequestor
```

The TopicRequestor constructor is given a non-transacted TopicSession and a destination Topic. It creates a TemporaryTopic for the responses and provides a request() method that sends the request message and waits for its reply. Users are free to create more sophisticated versions

Constructors

TopicRequestor

```
public TopicRequestor (TopicSession session,
                      Topic topic) throws JMSException
```

Constructor for the TopicRequestor class. This implementation assumes the session parameter to be non-transacted and either AUTO_ACKNOWLEDGE or DUPS_OK_ACKNOWLEDGE.

Parameters:

session - the topic session the topic belongs to. topic - the topic to perform the request/reply call on.

Throws:

JMSException - if a JMS error occurs.

Methods

request

public Message request(Message message) throws JMSException

Send a request and wait for a reply.

Parameters:

message - the message to send.

Returns:

the reply message.

Throws:

JMSException - if a JMS error occurs.

close

public void close() throws JMSException

Since a provider may allocate some resources on behalf of a TopicRequestor outside the JVM, clients should close them when they are not needed. Relying on garbage collection to eventually reclaim these resources may not be timely enough.

TopicRequestor

Note: This method closes the Session object passed to the TopicRequestor constructor.

Throws:

JMSException - if a JMS error occurs.

TopicSession

```
public interface TopicSession
extends Session
```

MQSeries class: MQTopicSession

```
java.lang.Object
  +---com.ibm.mq.jms.MQSession
          +---com.ibm.mq.jms.MQTopicSession
```

A TopicSession provides methods for creating TopicPublishers, TopicSubscribers and TemporaryTopics.

See also: Session

MQSeries constructor

MQTopicSession

```
public MQTopicSession(boolean transacted,
                       int acknowledgeMode) throws JMSException
```

See TopicConnection.createTopicSession.

Methods

createTopic

```
public Topic createTopic(java.lang.String topicName)
                                      throws JMSException
```

Create a Topic given a URI format Topic name. (URI format is described in "Creating topics at runtime" on page 157.) This allows the creation of a topic with a provider specific name.

Note: Clients that depend on this ability are not portable.

Parameters:

topicName - the name of this topic

Returns:

a Topic with the given name.

Throws:

JMSException - if a session fails to create a topic due to some IMS error.

createSubscriber

```
public TopicSubscriber createSubscriber(Topic topic)
                                         throws JMSException
```

Create a non-durable Subscriber to the specified topic.

Parameters:

topic - the topic to subscribe to

Throws:

TopicSession

- JMSException if a session fails to create a subscriber due to some IMS error.
- InvalidDestinationException if invalid Topic specified.

createSubscriber

```
public TopicSubscriber createSubscriber(Topic topic,
                              java.lang.String messageSelector,
                              boolean noLocal) throws JMSException
```

Create a non-durable Subscriber to the specified topic.

Parameters:

- topic the topic to subscribe to
- messageSelector only messages with properties matching the message selector expression are delivered. This value may be null.
- · noLocal if set, inhibits the delivery of messages published by its own connection.

Throws:

- JMSException if a session fails to create a subscriber due to some JMS error or invalid selector.
- InvalidDestinationException if invalid Topic specified.
- InvalidSelectorException if the message selector is invalid.

createDurableSubscriber

```
public TopicSubscriber createDurableSubscriber(Topic topic,
                                          java.lang.String name)
                                          throws JMSException
```

Create a durable Subscriber to the specified topic. A client can change an existing durable subscription by creating a Durable Subscriber with the same name and a new topic and/or message selector.

Parameters:

- topic the topic to subscribe to
- name the name used to identify this subscription.

Throws:

- JMSException if a session fails to create a subscriber due to some JMS error.
- InvalidDestinationException if invalid Topic specified.

See TopicSession.unsubscribe.

createDurableSubscriber

```
public TopicSubscriber createDurableSubscriber(Topic topic,
                                     java.lang.String name,
                                     java.lang.String messageSelector,
                                     boolean noLocal)
                                     throws JMSException
```

Create a durable Subscriber to the specified topic.

Parameters:

- topic the topic to subscribe to
- name the name used to identify this subscription.

TopicSession

- messageSelector only messages with properties matching the message selector expression are delivered. This value may be null.
- noLocal if set, inhibits the delivery of messages published by its own connection.

Throws:

- JMSException if a session fails to create a subscriber due to some JMS error or invalid selector.
- InvalidDestinationException if invalid Topic specified.
- InvalidSelectorException if the message selector is invalid.

createPublisher

```
public TopicPublisher createPublisher(Topic topic)
                                    throws JMSException
```

Create a Publisher for the specified topic.

Parameters:

topic - the topic to publish to, or null if this is an unidentified producer.

Throws:

- JMSException if a session fails to create a publisher due to some IMS error.
- InvalidDestinationException if invalid Topic specified.

createTemporaryTopic

```
public TemporaryTopic createTemporaryTopic()
                               throws JMSException
```

Create a temporary topic. Its lifetime will be that of the TopicConnection unless deleted earlier.

Returns:

a temporary topic.

Throws:

JMSException - if a session fails to create a temporary topic due to some JMS error.

unsubscribe

```
public void unsubscribe(java.lang.String name)
                                   throws JMSException
```

Unsubscribe a durable subscription that has been created by a client.

Parameters:

name - the name used to identify this subscription.

Throws:

- JMSException if JMS fails to unsubscribe to durable subscription due to some JMS error.
- InvalidDestinationException if invalid Topic specified

TopicSubscriber

```
public interface TopicSubscriber
extends MessageConsumer
```

MQSeries class: MQTopicSubscriber

```
java.lang.Object
  +---com.ibm.mq.jms.MQMessageConsumer
          +---com.ibm.mq.jms.MQTopicSubscriber
```

A client uses a TopicSubscriber for receiving messages that have been published to a topic. TopicSubscriber is the Pub/Sub variant of a JMS message consumer.

See also: MessageConsumer and TopicSession.createSubscriber

MQTopicSubscriber inherits the following methods from MQMessageConsumer:

getMessageListener receive receiveNoWait setMessageListener

Methods

getTopic

```
public Topic getTopic() throws JMSException
```

Get the topic associated with this subscriber.

Returns:

this subscriber's topic

Throws:

JMSException - if JMS fails to get topic for this topic subscriber due to some internal error.

getNoLocal

```
public boolean getNoLocal() throws JMSException
```

Get the NoLocal attribute for this TopicSubscriber. The default value for this attribute is false.

Returns:

set to true if locally published messages are being inhibited.

Throws:

JMSException - if JMS fails to get NoLocal attribute for this topic subscriber due to some internal error.

Part 4. Appendixes

Appendix A. Mapping between Administration tool properties and programmable properties

MQSeries Classes for Java Message Service provides facilities for setting and querying the properties of administered objects using the Administration tool, or from within an application program. Table 29 shows the mapping between the property names used from within the administration tool and the corresponding member variable it refers to. It also shows the mapping between symbolic property values used in the tool and their programmable equivalents.

Table 29. Comparison of representations of properties within the administration tool, and the programmable equivalents.

Property	Member variable name	Property value mapping		
		Tool	Program	
DESCRIPTION	description			
TRANSPORT	transportType	• BIND • CLIENT	JMSC.MQJMS_TP_BINDINGS_MQ JMSC.MQJMS_TP_CLIENT_MQ_TCPIP	
CLIENTID	clientId			
QMANAGER	queueManager*			
HOSTNAME	hostName			
PORT	port			
CHANNEL	channel			
CCSID	CCSID			
RECEXIT	receiveExit			
RECEXITINIT	receiveExitinit			
SECEXIT	securityExit			
SECEXITINIT	securityExitInit			
SENDEXIT	sendExit			
SENDEXITINIT	sendExitInit			
TEMPMODEL	temporaryModel			
BROKERVER	brokerVersion	• V1 • V2	JMSC.MQJMS_BROKER_V1 JMSC.MQJMS_BROKER_V2	
BROKERPUBQ	brokerPubQueue			
BROKERQMGR	brokerQueueManager			
BROKERCONQ	brokerControlQueue			
EXPIRY	expiry	• APP • UNLIM	JMSC.MQJMS_EXP_APP JMSC.MQJMS_EXP_UNLIMITED	
PRIORITY	priority	• APP • QDEF	JMSC.MQJMS_PRI_APP JMSC.MQJMS_PRI_QDEF	
PERSISTENCE	persistence	• APP • QDEF • PERS • NON	JMSC.MQJMS_PER_APP JMSC.MQJMS_PER_QDEF JMSC.MQJMS_PER_PER JMSC.MQJMS_PER_NON	
TARGCLIENT	targetClient	• JMS • MQ	JMSC.MQJMS_CLIENT_JMS_COMPLIANT JMSC.MQJMS_CLIENT_NONJMS_MQ	
ENCODING	encoding			
QUEUE	baseQueueName			
TOPIC	baseTopicName			

Properties

Appendix B. Scripts provided with MQSeries classes for Java Message Service (JMS)

The following files are provided in the bin directory of your MQ JMS installation. These scripts are provided to assist with common tasks that need to be performed while installing or using MQ JMS. Table 30 lists the scripts and their uses.

Table 30. Utilities suppled with MQSeries classes for Java Message Service (JMS)

Utility	Use	
IVTRun.bat IVTTidy.bat IVTSetup.bat	Used to run the point-to-point installation verification test program, described in "Running the point-to-point IVT" on page 22	
PSIVTRun.bat	Used to run the Pub/Sub installation verification test program described in "The Publish/Subscribe Installation Verification Test" on page 25	
formatLog.bat	Used to convert binary log files to plain text, described in "Logging" on page 29	
JMSAdmin.bat	Used to run the administration tool, described in "Chapter 5. Using the MQ JMS administration tool" on page 31	
JMSAdmin.config	Configuration file for the administration tool, described in "Configuration" on page 32	
runjms.bat	A utility script to assist with the running of JMS applications, described in "Running your own programs" on page 28	
PSReportDump.class	Used to view broker report messages, described in "Handling broker reports" on page 159	
Note: On UNIX systems the extension '.bat' is omitted from the filenames.		

Scripts

Appendix C. LDAP server configuration for Java objects

If you are using JNDI to store MQJMS administered objects and you are using an LDAP server as your JNDI service provider, the server must be LDAP v3, such as the SecureWay[®] eNetwork Directory v3.1., and it must be configured to store Java objects.

Checking your LDAP server configuration

To check whether the LDAP server is already configured to accept Java objects, run the MQ JMS Administration Tool in LDAP mode (see "Invoking the Administration tool" on page 31).

Attempt to create and display a test object using the following commands: DEFINE QCF(ldapTest) DISPLAY QCF(ldapTest)

If no exception occurs, your server is properly configured and you can proceed to store JMS objects.

If a 'SchemaViolationException' is returned, your server is not configured for the storing of Java objects. The procedures below are provided to assist you with the configuration task.

Configuration procedures

Many LDAP servers provide tools that allow you to administer the server, refer to your server documentation for details on using these tools. The tools should allow you to view and update the schema, which contains 'attribute' and 'objectclass' definitions.

Ensure that the schema contains the following objectclass definitions, adding them if necessary:

```
( 1.3.6.1.4.1.42.2.27.4.2.1
       NAME 'javaContainer'
       SUP top
       MUST cn )
(1.3.6.1.4.1.42.2.27.4.2.4
       NAME 'javaObject'
       SUP top
       ABSTRACT
       MUST javaClassName
       MAY javaCodebase )
(1.3.6.1.4.1.42.2.27.4.2.5
        NAME 'javaSerializedObject'
       SUP javaObject
       AUXILIARY
       MUST javaSerializedData
       MAY javacodebase )
( 1.3.6.1.4.1.42.2.27.4.2.7
        NAME 'javaNamingReference'
        SUP javaObject
       AUXILIARY
       MUST javaclassname
       MAY ( javaFactory $ javaReferenceAddress ) )
```

Configuration procedures

In addition, ensure that the schema contains the following attribute definitions, updating the schema if necessary:

```
( 1.3.6.1.4.1.42.2.27.4.1.3
NAME 'javaReferenceAddress'
        SYNTAX 1.3.6.1.4.1.1466.115.121.1.15 )
( 1.3.6.1.4.1.42.2.27.4.1.4
        NAME 'javaFactory'
        SYNTAX 1.3.6.1.4.1.1466.115.121.1.15 )
( 1.3.6.1.4.1.42.2.27.4.1.6
        NAME 'javaCodebase'
        SYNTAX 1.3.6.1.4.1.1466.115.121.1.15 )
```

When you have completed the updates, stop and restart the LDAP server, and repeat the configuration checking procedure described in "Checking your LDAP server configuration" on page 285.

Appendix D. Connecting to MQSeries Integrator V2

Connecting MQ JMS to MQSeries Integrator V2 requires the following setup activities:

Base MQSeries

You must first create a broker publication queue. This is an MQSeries queue on the broker queue manager; it is used to submit publications to the broker. You can choose your own name for this queue but it must match the queue name in your TopicConnectionFactory's BROKERPUBQ property. By default, a TopicConnectionFactory's BROKERPUBQ property is set to the value SYSTEM.BROKER.DEFAULT.STREAM so, unless you want to configure a different name in the TopicConnectionFactory, you should name the queue SYSTEM.BROKER.DEFAULT.STREAM.

MQSeries Integrator V2

The next step is to set up a *message flow* within an execution group for the broker. The purpose of this message flow is to read messages from the broker publication queue. (If you want, you can set up multiple publication queues; each will need its own TopicConnectionFactory and message flow.)

The basic message flow consists of an MQInput node (configured to read from the SYSTEM.BROKER.DEFAULT.STREAM queue) whose output is connected via a ResetContentDescriptor node to the input of a Publication (or MQOutput) node. The ResetContentDescriptor node should reset the message domain to one of the five JMS message types (jms_text, jms_bytes, jms_stream, jms_map, or jms_object).

The message flow diagram would therefore look similar to the following:



Figure 6. MQSeries Integrator message flow

When this message flow is deployed and the broker is started, from the JMS application's perspective the MQSeries Integrator V2 broker behaves like an MQSeries Publish/Subscribe broker. The current subscription state can be viewed using the MQSeries Integrator Control Center.

Notes:

- 1. No modifications are required to MQSeries classes for Java Message Service.
- 2. MQSeries Publish/Subscribe and MQSeries Integrator V2 brokers cannot coexist on the same queue manager.
- 3. Details of the MQSeries Integrator V2 installation and setup procedure are described in the MQSeries Integrator for Windows NT Version 2.0 Installation Guide.

Connecting to MQSeries Integrator V2

Appendix E. Notices

This information was developed for products and services offered in the United States. IBM may not offer the products, services, or features discussed in this information in other countries. Consult your local IBM representative for information on the products and services currently available in your area. Any reference to an IBM product, program, or service is not intended to state or imply that only that IBM product, program, or service may be used. Any functionally equivalent product, program, or service that does not infringe any IBM intellectual property right may be used instead. However, it is the user's responsibility to evaluate and verify the operation of any non-IBM product, program, or service.

IBM may have patents or pending patent applications covering subject matter described in this information. The furnishing of this information does not give you any license to these patents. You can send license inquiries, in writing, to:

IBM Director of Licensing IBM Corporation North Castle Drive Armonk, NY 10504-1785 U.S.A.

For license inquiries regarding double-byte (DBCS) information, contact the IBM Intellectual Property Department in your country or send inquiries, in writing, to:

IBM World Trade Asia Corporation Licensing 2-31 Roppongi 3-chome, Minato-ku Tokyo 106, Japan

The following paragraph does not apply to the United Kingdom or any other country where such provisions are inconsistent with local law: INTERNATIONAL BUSINESS MACHINES CORPORATION PROVIDES THIS PUBLICATION "AS IS" WITHOUT WARRANTY OF ANY KIND, EITHER EXPRESS OR IMPLIED, INCLUDING, BUT NOT LIMITED TO, THE IMPLIED WARRANTIES OF NON-INFRINGEMENT, MERCHANTABILITY, OR FITNESS FOR A PARTICULAR PURPOSE. Some states do not allow disclaimer of express or implied warranties in certain transactions, therefore this statement may not apply to you.

This information could include technical inaccuracies or typographical errors. Changes are periodically made to the information herein; these changes will be incorporated in new editions of the information. IBM may make improvements and/or changes in the product(s) and/or the program(s) described in this information at any time without notice.

Any references in this information to non-IBM Web sites are provided for convenience only and do not in any manner serve as an endorsement of those Web sites. The materials at those Web sites are not part of the materials for this IBM product and use of those Web sites is at your own risk.

IBM may use or distribute any of the information you supply in any way it believes appropriate without incurring any obligation to you.

Notices

Licensees of this program who wish to have information about it for the purpose of enabling: (i) the exchange of information between independently created programs and other programs (including this one) and (ii) the mutual use of the information which has been exchanged, should contact:

IBM United Kingdom Laboratories,

Mail Point 151,

Hursley Park,

Winchester,

Hampshire,

England

SO21 2JN.

Such information may be available, subject to appropriate terms and conditions, including in some cases, payment of a fee.

The licensed program described in this information and all licensed material available for it are provided by IBM under terms of the IBM Customer Agreement, IBM International Programming License Agreement, or any equivalent agreement between us.

Information concerning non-IBM products was obtained from the suppliers of those products, their published announcements or other publicly available sources. IBM has not tested those products and cannot confirm the accuracy of performance, compatibility or any other claims related to non-IBM products. Questions on the capabilities of non-IBM products should be addressed to the suppliers of those products.

Trademarks

The following terms are trademarks of International Business Machines Corporation in the United States, or other countries, or both:

AIX	AS/400	BookManager
CICS	IBM	IBMLink
Language Environment	MQSeries	MVS/ESA
OS/2	OS/390	OS/400
SecureWay	SupportPac	System/390
S/390	VisualAge	VSE/ESA

Websphere

Java, HotJava, JDK, and all Java-based trademarks and logos are trademarks or registered trademarks of Sun Microsystems, Inc. in the United States, other countries, or both.

Microsoft, Windows, and Windows NT are trademarks of Microsoft Corporation in the United States, other countries, or both.

UNIX is a registered trademark of The Open Group in the United States and other countries.

Other company, product, and service names may be trademarks or service marks of others.

Glossary of terms and abbreviations

This glossary describes terms used in this book and words used with other than their everyday meaning. In some cases, a definition may not be the only one applicable to a term, but it gives the particular sense in which the word is used in this book.

If you do not find the term you are looking for, see the index or the *IBM Dictionary of Computing*, New York: McGraw-Hill, 1994.

applet. A Java program which is designed to run only on a web page.

Application Programming Interface (API). An Application Programming Interface consists of the functions and variables that programmers are allowed to use in their applications.

channel. See MQI channel.

class. A class is an encapsulated collection of data and methods to operate on the data. A class may be instantiated to produce an object that is an instance of the class.

client. In MQSeries, a client is a run-time component that provides access to queuing services on a server for local user applications.

encapsulation. Encapsulation is an object-oriented programming technique that makes an object's data private or protected and allows programmers to access and manipulate the data only through method calls.

Hypertext Markup Language (HTML). A language used to define information that is to be displayed on the World Wide Web.

Internet Inter-ORB Protocol (IIOP). A standard for TCP/IP communications between ORBs from different vendors.

instance. An instance is an object. When a class is instantiated to produce an object, we say that the object is an instance of the class.

interface. An interface is a class that contains only abstract methods and no instance variables. An interface provides a common set of methods that can be implemented by subclasses of a number of different classes.

Internet. The Internet is a cooperative public network of shared information. Physically, the Internet uses a subset of the total resources of all the currently existing public telecommunication networks. Technically, what

distinguishes the Internet as a cooperative public network is its use of a set of protocols called TCP/IP (Transport Control Protocol/Internet Protocol).

Java Developers Kit (JDK). A package of software distributed by Sun Microsystems for Java developers. It includes the Java interpreter, Java classes and Java development tools: compiler, debugger, disassembler, appletviewer, stub file generator, and documentation generator.

Java Naming and Directory Service (JNDI). An API specified in the Java programming language. It provides naming and directory functions to applications written in the Java programming language.

Java Message Service (JMS). Sun microsystem's API for accessing enterprise messaging systems from Java programs.

Lightweight Directory Access Protocol (LDAP). LDAP is a client-server protocol for accessing a directory service.

message. In message queuing applications, a message is a communication sent between programs.

message queue. See queue

message queuing. A programming technique in which each program within an application communicates with the other programs by putting messages on queues.

method. Method is the object-oriented programming term for a function or procedure.

MQI channel. An MQI channel connects an MQSeries client to a queue manager on a server system and transfers MQI calls and responses in a bidirectional manner

MQSeries. MQSeries is a family of IBM licensed programs that provide message queuing services.

object. (1) In Java, an object is an instance of a class. A class models a group of things; an object models a particular member of that group. (2) In MQSeries, an object is a queue manager, a queue, or a channel.

Object Request Broker (ORB). An application framework that provides interoperability between objects, built in different languages, running on different machines, in heterogeneous distributed environments.

package. A package in Java is a way of giving a piece of Java code access to a specific set of classes. Java code

Glossary

that is part of a particular package has access to all the classes in the package and to all non-private methods and fields in the classes.

private. A private field is not visible outside its own class.

protected. A protected field is visible only within its own class, within a subclass, or within packages of which the class is a part

public. A public class or interface is visible everywhere. A public method or variable is visible everywhere that its class is visible

queue. A queue is an MQSeries object. Message queueing applications can put messages on, and get messages from, a queue

queue manager. a queue manager is a system program the provides message queuing services to applications.

server. (1) An MQSeries a server is a queue manager that provides message queuing services to client applications running on a remote workstation. (2) More generally, a server is a program that responds to requests for information in the particular two-program information flow model of client/server. (3) The computer on which a server program runs.

servlet. A Java program which is designed to run only on a web server.

subclass. A subclass is a class that extends another. The subclass inherits the public and protected methods and variables of its superclass.

superclass. A superclass is a class that is extended by some other class. The superclass's public and protected methods and variables are available to the subclass.

Transmission Control Protocol/Internet Protocol (TCP/IP). A set of communication protocols that support peer-to-peer connectivity functions for both local and wide area networks.

Visibroker for Java. An Object Request Broker (ORB) written in Java

Web. See World Wide Web.

Web browser. A program that formats and displays information that is distributed on the World Wide Web.

World Wide Web (Web). The World Wide Web is an Internet service, based on a common set of protocols, which allows a particularly configured server computer to distribute documents across the Internet in a standard way.

Bibliography

This section describes the documentation available for all current MQSeries products.

MQSeries cross-platform publications

Most of these publications, which are sometimes referred to as the MQSeries "family" books, apply to all MQSeries Level 2 products. The latest MQSeries Level 2 products are:

- MQSeries for AIX, V5.1
- MQSeries for AS/400, V5.1
- MQSeries for AT&T GIS UNIX, V2.2
- MQSeries for Compaq (DIGITAL) OpenVMS, V2.2.1.1
- MQSeries for Compaq Tru64 UNIX, V5.1
- MQSeries for HP-UX, V5.1
- MQSeries for OS/2 Warp, V5.1
- MQSeries for OS/390, V5.2
- MQSeries for SINIX and DC/OSx, V2.2
- MQSeries for Sun Solaris, V5.1
- MQSeries for Sun Solaris, Intel Platform Edition, V5.1
- MQSeries for Tandem NonStop Kernel, V2.2.0.1
- MQSeries for VSE/ESA, V2.1
- MQSeries for Windows, V2.0
- MQSeries for Windows, V2.1
- MQSeries for Windows NT, V5.1

The MQSeries cross-platform publications are:

- MQSeries Brochure, G511-1908
- An Introduction to Messaging and Queuing, GC33-0805
- MQSeries Intercommunication, SC33-1872
- MQSeries Queue Manager Clusters, SC34-5349
- MQSeries Clients, GC33-1632
- MQSeries System Administration, SC33-1873
- MQSeries MQSC Command Reference, SC33-1369
- MQSeries Event Monitoring, SC34-5760
- MQSeries Programmable System Management, SC33-1482
- MQSeries Administration Interface Programming Guide and Reference, SC34-5390
- MQSeries Messages, GC33-1876
- MQSeries Application Programming Guide, SC33-0807

- MQSeries Application Programming Reference, SC33-1673
- MQSeries Programming Interfaces Reference Summary, SX33-6095
- MQSeries Using C++, SC33-1877
- MQSeries Using Java, SC34-5456
- MQSeries Application Messaging Interface, SC34-5604

MQSeries platform-specific publications

Each MQSeries product is documented in at least one platform-specific publication, in addition to the MQSeries family books.

MQSeries for AIX, V5.1

MQSeries for AIX Quick Beginnings, GC33-1867

MQSeries for AS/400, V5.1

MQSeries for AS/400 Quick Beginnings, GC34-5557

MQSeries for AS/400 System Administration, SC34-5558

MQSeries for AS/400 Application Programming Reference (ILE RPG), SC34-5559

MQSeries for AT&T GIS UNIX, V2.2

MQSeries for AT&T GIS UNIX System Management Guide, SC33-1642

MQSeries for Compaq (DIGITAL) OpenVMS, V2.2.1.1

MQSeries for Digital OpenVMS System Management Guide, GC33-1791

MQSeries for Compaq Tru64 UNIX, V5.1

MQSeries for Compaq Tru64 UNIX Quick Beginnings, GC34-5684

MQSeries for HP-UX, V5.1

MQSeries for HP-UX Quick Beginnings, GC33-1869

MQSeries for OS/2 Warp, V5.1

MQSeries for OS/2 Warp Quick Beginnings, GC33-1868

Bibliography

MQSeries for OS/390, V5.2

MQSeries for OS/390 Concepts and Planning Guide, GC34-5650

MOSeries for OS/390 System Setup Guide, SC34-5651

MQSeries for OS/390 System Administration Guide, SC34-5652

MQSeries for OS/390 Problem Determination Guide, GC34-5892

MQSeries for OS/390 Messages and Codes, GC34-5891

MQSeries for OS/390 Licensed Program Specifications, GC34-5893

MQSeries for OS/390 Program Directory

MQSeries link for R/3, Version 1.2

MQSeries link for R/3 User's Guide, GC33-1934

MQSeries for SINIX and DC/OSx, V2.2

MQSeries for SINIX and DC/OSx System Management Guide, GC33-1768

MQSeries for Sun Solaris, V5.1

MQSeries for Sun Solaris Quick Beginnings, GC33-1870

MQSeries for Sun Solaris, Intel Platform Edition, V5.1

MQSeries for Sun Solaris, Intel Platform Edition Quick Beginnings, GC34-5851

MQSeries for Tandem NonStop Kernel, V2.2.0.1

MQSeries for Tandem NonStop Kernel System Management Guide, GC33-1893

MQSeries for VSE/ESA, V2.1

MQSeries for VSE/ESA, Version 2 Release 1 Licensed Program Specifications, GC34-5365

MQSeries for VSE/ESA[™] System Management Guide, GC34-5364

MQSeries for Windows, V2.0

MQSeries for Windows User's Guide, GC33-1822

MQSeries for Windows, V2.1

MQSeries for Windows User's Guide, GC33-1965

MQSeries for Windows NT, V5.1

MOSeries for Windows NT Quick Beginnings, GC34-5389

MQSeries for Windows NT Using the Component Object Model Interface, SC34-5387

MQSeries LotusScript Extension, SC34-5404

Softcopy books

Most of the MQSeries books are supplied in both hardcopy and softcopy formats.

HTML format

Relevant MQSeries documentation is provided in HTML format with these MQSeries products:

- MQSeries for AIX, V5.1
- MQSeries for AS/400, V5.1
- MQSeries for Compaq Tru64 UNIX, V5.1
- MQSeries for HP-UX, V5.1
- MQSeries for OS/2 Warp, V5.1
- MQSeries for OS/390, V5.2
- MQSeries for Sun Solaris, V5.1
- MQSeries for Windows NT, V5.1 (compiled HTML)
- MQSeries link for R/3, V1.2

The MQSeries books are also available in HTML format from the MQSeries product family Web site at:

http://www.ibm.com/software/mqseries/

Portable Document Format (PDF)

PDF files can be viewed and printed using the Adobe Acrobat Reader.

If you need to obtain the Adobe Acrobat Reader, or would like up-to-date information about the platforms on which the Acrobat Reader is supported, visit the Adobe Systems Inc. Web site

http://www.adobe.com/

PDF versions of relevant MQSeries books are supplied with these MQSeries products:

- MQSeries for AIX, V5.1
- MQSeries for AS/400, V5.1
- MQSeries for Compaq Tru64 UNIX, V5.1
- MQSeries for HP-UX, V5.1
- MQSeries for OS/2 Warp, V5.1
- MQSeries for OS/390, V5.2
- MQSeries for Sun Solaris, V5.1
- MQSeries for Windows NT, V5.1
- MQSeries link for R/3, V1.2

PDF versions of all current MQSeries books are also available from the MQSeries product family Web site at:

http://www.ibm.com/software/mqseries/

BookManager® format

The MQSeries library is supplied in IBM BookManager format on a variety of online library collection kits, including the *Transaction Processing and Data* collection kit, SK2T-0730. You can view the softcopy books in IBM BookManager format using the following IBM licensed programs:

BookManager READ/2
BookManager READ/6000
BookManager READ/DOS
BookManager READ/MVS
BookManager READ/VM
BookManager READ for Windows

PostScript format

The MQSeries library is provided in PostScript (.PS) format with many MQSeries Version 2 products. Books in PostScript format can be printed on a PostScript printer or viewed with a suitable viewer.

Windows Help format

The MQSeries for Windows User's Guide is provided in Windows Help format with MQSeries for Windows, Version 2.0 and MQSeries for Windows, Version 2.1.

MQSeries information available on the Internet

The MQSeries product family Web site is at: http://www.ibm.com/software/mgseries/

By following links from this Web site you can:

- Obtain latest information about the MQSeries product family.
- Access the MQSeries books in HTML and PDF formats.
- · Download MQSeries SupportPacs.

MQSeries on the Internet

Index

Α	classes, JMS 177	connection (continued)
	classes, MQSeries classes for Java 71	creating 145
accessing queues and processes 58	MQC 134	interface 143
administered objects 35, 144	MQChannelDefinition 72	MQSeries, losing 159
administering JMS objects 35 administration	MQChannelExit 74	starting 145
commands 33	MQDistributionList 77	Connection interface 189
verbs 34	MQDistributionListItem 79	connection type, defining 50
administration tool	MQEnvironment 80	ConnectionFactory interface 192
configuration file 32	MQException 84	ConnectionMetaData interface 195
configuring 32	MQGetMessageOptions 86	converting the log file 31
overview 31	MQManagedObject 90	COPY (administration verb) 34
starting 31	MQMessage 93	core classes 65 exceptions 66
advantages of Java interface 45	MQMessageTracker 111 MQProcess 113	extensions for V5 67
applet example 50	MQPutMessageOptions 115	createQueueSession method 146
applet viewer	MQQueue 118	createReceiver method 149
using 5	MQQueueManager 126	createSender method 147
with sample applet 14	MQReceiveExit 135	creating
applet viewer, using 13	MQSecurityExit 137	a connection 145
applets, running 63	MQSendExit 139	factories at runtime 145
applets versus applications 49	classpath, configuring 21	JMS objects 36
application example 55	CLASSPATH, updating 8	Topics at runtime 157
applications	client properties 40	customizing the sample applet 15
closing 151	client transport, choosing 146	0 1 11
Pub/Sub, writing 153	CLIENTID object property 38	_
unexpected termination 159	clients	D
applications versus applets 49	configuring queue manager 13	default trace and log output locations 28
asynchronous message delivery 150	connection 5	DEFINE (administration verb) 34
	programming 49	defining connection type 50
В	verifying 16	defining transport 146
_	closing	DELETE (administration verb) 34
behavior in different environments 65	applications 151	DeliveryMode interface 197
benefits of JMS 3 bibliography 293	JMS resources in Pub/Sub mode 155	dependencies, property 40
bindings	resources 151	DESCRIPTION object property 38
connection 5	code examples 50	Destination interface 198
connection, programming 50	com.ibm.jms, package 180	differences between applets and
verifying 16	com.ibm.mq.iiop.jar 8	applications 49
bindings transport, choosing 146	com.ibm.mq.jar 8	differences due to environment 65
body, message 161	com.ibm.mq.jms, package 180	directories, installation 7
BookManager 295	com.ibm.mqbind.jar 8	disconnecting from a queue manager 57
broker reports 160	combinations, valid, of objects and	DISPLAY (administration verb) 34
BROKERCONQ object property 38	properties 39	durable subscribers 158
BROKERPUBQ object property 38	commands, administration 33	
BROKERQMGR object property 38	compiling MQSeries classes for Java	_
BROKERVER object property 38	programs 63	E
building a connection 144	configuration file, for administration	ENCODING object property 40
bytes message 161	tool 32	END (administration verb) 34
BytesMessage interface 182	configuring	environment differences 65
BytesMessage type 149	environment variables 21	environment variables, configuring 21
	for Pub/Sub 22	error
C	for Websphere 33	conditions for object creation 41
	queue manager for clients 13	recovery, IVT 25
CCSID object property 38	the administration tool 32	recovery, PSIVT 27
CHANGE (administration verb) 34	Web server 10	error messages 18
CHANNEL object property 38	your classpath 21 your installation 21	errors
choosing transport 146		logging 29
CICS Transaction Server	connecting to a queue manager 57 connecting to MQSeries Integrator	runtime, handling 151
running applications 63	V2 287	errors, handling 60
using 17 class library 46	connection	example code 50 exception listener 152
classes, core 65	building 144	ExceptionListener interface 200
CIMODED, COIC OD	Dunania 177	Exceptioning crief interface 400

exceptions	J	Message interface 209
JMS 151	_	MessageConsumer interface 143, 222
MQSeries 151	jar files 8	MessageListener interface 224
exceptions to core classes 66	Java classes 46, 71	MessageProducer interface 143, 225
exit string properties 40	Java Developers Kit 46	MessageProducer object 147
EXPIRY object property 38	Java interface, advantages 45	messages
extensions to core classes for V5 67	javax.jms package 177	error 18
extra function provided over MQ Java 3	JDK 46	handling 59
	JMS	JMS 161
_	administered objects 144	publishing 154
F	benefits 3	receiving 149
factories, creating at runtime 145	classes 177	receiving in Pub/Sub mode 154
formatLog utility 31, 283	exception listener 152	selecting 150, 161
function, extra provided over MQ	exceptions 151	model, JMS 143
Java 3	interfaces 143, 177 introduction 3	MOVE (administration verb) 34
,	message types 149	MQC 134
	messages 161	MQChannelDefinition 72
G	model 143	MQChannelExit 74
•	objects, administering 35	MQConnection class 189
getting started 3	objects, creating 36	MQConnectionFactory class 192
glossary 291	objects, properties 37	MQConnectionMetaData class 195
	objects for Pub/Sub 153	MQDeliveryMode class 197
ш	programs, writing 143	MQDestination class 198
Н	resources, closing in Pub/Sub	MQDistributionList 77
handling	mode 155	MQDistributionListItem 79
errors 60	JMSAdmin.config utility 283	MQEnvironment 50, 57, 80
messages 59	JMSAdmin utility 283	MQException 84
handling runtime errors 151	JMSBytesMessage class 182	MQGetMessageOptions 86
headers, message 161	JMSCorrelationID header field 161	MQIVP
HOSTNAME object property 38	JMSMapMessage class 201	listing 16
HTML (Hypertext Markup	JMSMessage class 209	sample application 16 tracing 18
Language) 294	JMSStreamMessage class 252	mqjavac
Hypertext Markup Language	JMSTextMessage class 261	tracing 17
(HTML) 294	JNDI	using to verify 13
	retrieving 144	MQManagedObject 90
1	security considerations 33	MQMessage 93
1		MQMessageConsumer class 222
IIOP	_	MQMessageProducer interface 225
connection, programming 49	L	MQMessageTracker 111
import statements 153	LDAP naming considerations 36	MQObjectMessage class 230
INITIAL_CONTEXT_FACTORY	library, Java classes 46	MQProcess 113
parameter 32	listener, JMS exception 152	MQPutMessageOptions 115
inquire and set 60	local publications, suppressing 158	MQQueue 118
installation	log file	(JMS object) 35
Installation Verification Test program	converting 31	class 231
for Pub/Sub (PSIVT) 25	default output location 28	for verification 23
IVT error recovery 25	logging errors 29	MQQueueBrowser class 233
PSIVT error recovery 27		MQQueueConnection class 235
setup 21		MQQueueConnectionFactory
verifying 21	M	(JMS object) 35
installation directories 7		class 237
Installation Verification Test program	manipulating subcontexts 34	for verification 23
(IVT) 22	map message 161	interface 237
installing MQ base Java 9	MapMessage interface 201	object 144
interface, programming 45	MapMessage type 149	set methods 146
interfaces	mapping properties between admin tool	MQQueueEnumeration class 229
JMS 143, 177	and programs 281	MQQueueManager 58, 126
MQSeries 143	message	MQQueueReceiver class 239
introduction 3	body 161	MQQueueSender interface 242
introduction for programmers 45	delivery, asynchronous 150	MQQueueSession class 245
introduction to JMS 3	headers 161	MQReceiveExit 135
IVT (Installation Verification Test	properties 161	MQSecurityExit 137
program) 22	selectors 150, 161	MQSendExit 139
IVTrun utility 283	selectors and SQL 162	MQSeries
IVTRun utility 23, 24	selectors in Pub/Sub mode 158	connection, losing 159
IVTSetup utility 23, 283 IVTTidy utility 25, 283	sending 147 types 149, 161	exceptions 151
1.11my unity 20, 200	types 117, 101	exceptions 101

MQSeries (continued)	prerequisite software 6	R
interfaces 143	prerequisites 6	
MQSeries classes for Java classes 71	PRIORITY object property 38	reading strings 60
MQSeries Integrator V2, connecting to	problems, solving 17, 28	receiving messages 149
MQ JMS 287	problems, solving in Pub/Sub mode 159	messages in Pub/Sub mode 154
MQSeries publications 293	processes, accessing 58	RECEXIT object property 38
MQSeries software client CD 9	progams, running 63	RECEXITINIT object property 38
MQSeries supported verbs 45	programmers, introduction 45 programming	reports, broker 160
MQSeries supported verbs 45 MQSeriesV5 extensions 67	bindings connection 50	resources, closing 151
MQSession class 248	client connections 49	retrieving objects from JNDI 144
MQTemporaryQueue class 259	compiling 63	runjms utility 28, 283
MQTemporaryTopic class 260	connections 49	running
MQTopic	multithreaded 61	applets 63
(JMS object) 35	tracing 63	applications under CICS Transaction
class 262	writing 49	Server 63
MQTopicConnection class 264	programming interface 45	in a Web browser 5
MQTopicConnectionFactory	programs	MQSeries classes for Java
(JMS object) 35	JMS, writing 143	programs 63
class 266	Pub/Sub, writing 153	programs 28
object 144	running 28	stand-alone 5 the IVT 22
MQTopicPublisher class 269	properties	the PSIVT 25
MQTopicSession class 274	client 40	with applet viewer 5
MQTopicSubscriber class 277 multithreaded programs 61	dependencies 40 mapping between admin tool and	your own programs 17
munumeaded programs or	programs 281	runtime
	message 161	creating factories 145
N	of exit strings 40	creating Topics 157
names, of Topics 155	of JMS objects 37	errors, handling 151
naming considerations, LDAP 36	queue, setting 147	
Netscape Navigator, using 5	properties and objects, valid	
non-durable subscribers 158	combinations 39	S
	PROVIDER_URL parameter 32	sample applet
	PSIVT (Installation Verification Test	customizing 15
O	program) 25	tracing 17
object creation, error conditions 41	PSIVTRun utility 25, 283	using to verify 13
ObjectMessage interface 230	publications MOSories 202	with applet viewer 14
ObjectMessage type 149	MQSeries 293 publications (Pub/Sub), local	with Web browser 15
objects	suppressing 158	sample application
administered 144	Publish/Subscribe Installation Verification	tracing 18
JMS, administering 35	Test program (PSIVT) 25	using to verify 16
JMS, creating 36	publishing messages 154	sample application, Pub/Sub 153
JMS, properties 37		scripts provided with MQSeries classes
message 161 retrieving from JNDI 144		for Java Message Service (JMS) 283
objects and properties, valid	Q	SECEXIT object property 38
combinations 39	QMANAGER object property 38	SECEXITINIT object property 38
obtaining a session 146	Queue	SECURITY_AUTHENTICATION
Operations on queue managers 57	interface 231	parameter 32
options	object 144	security considerations, JNDI 33 selecting a subset of messages 150, 161
connection 4	queue manager	selectors
subscribers 158	connecting to 57	message 150, 161
overview 3	disconnecting from 57	message, and SQL 162
	operations on 57	message in Pub/Sub mode 158
Р	queue manager, configuring for	SENDEXIT object property 38
- <u>-</u>	clients 13	SENDEXITINIT object property 38
package	QUEUE object property 38	sending a message 147
com.ibm.jms 180	queue properties setting 147	session, obtaining 146
com.mq.ibm.jms 180 javax.jmss 177	setting with set methods 148	session interface 143
PDF (Portable Document Format) 294	QueueBrowser interface 233	Session interface 248
PERSISTENCE object property 38	QueueConnection interface 235	set and inquire 60
platform differences 65	QueueReceiver interface 239	set methods
point-to-point installation verification 22	QueueRequestor class 240	on MQQueueConnectionFactory 146
PORT object property 38	queues, accessing 58	using to set queue properties 148
Portable Document Format (PDF) 294	QueueSender interface 242	setting
PostScript format 295	QueueSession interface 245	queue properties 147

setting (continued)	11
queue properties with set	U
methods 148	unexpected application termination 159
shutting down applications 151	uniform resource identifier (URI) for
softcopy books 294	queue properties 147
software, prerequisite 6	updating your CLASSPATH 8
software requirements 6	URI for queue properties 147
solving problems 17	user exits, writing 61
general 28	uses for MQSeries 3
in Pub/Sub mode 159	using
SQL for message selectors 162	applet viewer 13
stand-alone, running 5 starting a connection 145	CICS Transaction server 17
starting the administration tool 31	MQ base Java 13
stream message 161	utilities provided with MQSeries classes
StreamMessage interface 252	for Java Message Service (JMS) 283
StreamMessage type 149	,
strings, reading and writing 60	
subcontexts, manipulating 34	V
subscriber options 158	
subscriptions, receiving 154	v5 extensions 67
subset of messages, selecting 150, 161	valid combinations of objects and
Sun JMS interfaces and classes 177 Sun Web site 3	properties 39
SupportPac 295	verbs, MQSeries supported 45
suppressing local publications 158	verification
8	with JNDI (PTP) 23
Т	with JNDI (Pub/Sub) 26 without JNDI (PTP) 23
•	without JNDI (111) 23 without JNDI (Pub/Sub) 25
TARGCLIENT object property 38	verifying
TCP/IP client verifying 16	
connection, programming 49	client mode installation 13 TCP/IP clients 16
TEMPMODEL object property 38	with the sample applet 13
TemporaryQueue interface 259	with the sample application 16
TemporaryTopic interface 260	verifying your installation 21
termination, unexpected 159	versions of software required 6
testing MQSeries classes for Java	Visibroker
progams 63	using 4, 17
text message 161	using 4, 17
TextMessage interface 261 TextMessage type 149	
Topic	W
interface 153, 262	TAT 1 1
names 155	Web browser
names, wildcards 156	using 5
object 144	with sample applet 15
TOPIC object property 38	Web server, configuring 10
TopicConnection 153	Websphere
TopicConnection interface 264	configuration 33
TopicConnectionFactory 153 interface 266	CosNaming namespace 32
TopicPublisher 154	CosNaming repository 32
TopicPublisher interface 269	widcards in topic names 156
TopicRequestor class 272	Windows Help 295
TopicSession 153	writing
TopicSession interface 274	JMS programs 143
TopicSubscriber 154	programs 49
TopicSubscriber interface 277	Pub/Sub applications 153
trace, default output location 28	strings 60
tracing	user exits 61
programs 63	
sample applet 17 the sample application 18	V
transport, choosing 146	X
TRANSPORT object property 38	XAQueueConnection interface 235
types of JMS message 149	XAQueueConnectionFactory
types of message 161	interface 237

Sending your comments to IBM

If you especially like or dislike anything about this book, please use one of the methods listed below to send your comments to IBM.

Feel free to comment on what you regard as specific errors or omissions, and on the accuracy, organization, subject matter, or completeness of this book.

Please limit your comments to the information in this book and the way in which the information is presented.

To make comments about the functions of IBM products or systems, talk to your IBM representative or to your IBM authorized remarketer.

When you send comments to IBM, you grant IBM a nonexclusive right to use or distribute your comments in any way it believes appropriate, without incurring any obligation to you.

You can send your comments to IBM in any of the following ways:

• By mail, to this address:

User Technologies Department (MP095) IBM United Kingdom Laboratories Hursley Park WINCHESTER, Hampshire SO21 2JN United Kingdom

- By fax:
 - From outside the U.K., after your international access code use 44–1962–870229
 - From within the U.K., use 01962-870229
- Electronically, use the appropriate network ID:
 - IBM Mail Exchange: GBIBM2Q9 at IBMMAIL
 - IBMLink[™]: HURSLEY(IDRCF)
 - Internet: idrcf@hursley.ibm.com

Whichever method you use, ensure that you include:

- The publication title and order number
- The topic to which your comment applies
- Your name and address/telephone number/fax number/network ID.

IBM.



Printed in the United States of America on recycled paper containing 10% recovered post-consumer fiber.

SC34-5456-05





 $\mathrm{MQSeries}^{\circledR}$

MQSeries Using Java