

Gain insight into CICS performance with comprehensive analysis and flexible reporting

IBM CICS Performance Analyzer for z/OS, Version 3.2

Highlights

- Comprehensive CICS[®] performance analysis and reporting
- Intuitive CICS ExplorerTM interface
- Reports can be tailored to meet your specific analysis requirements
- Trending and capacity planning with Historical database
- Statistics and Performance alerts flag early awareness of issues
- Faster problem resolution
- Elimination of system bottlenecks
- Evaluation and tuning of CICS system efficiency to improve system performance
- Ability to uncover trends that can lead to poor performance and outages

As your business strives to compete in a challenging economic environment, your IT teams are under pressure to operate their systems at peak levels and within budgets. Agile IT strategies such as event processing, service-oriented architecture, Web 2.0, and dynamic scripting place even greater demands on your mission-critical IBM CICS applications, increasing the risk of failure to comply with service-level commitments. To mitigate this risk while keeping control over costs, your IT processes should include performance management to help ensure continued customer satisfaction.

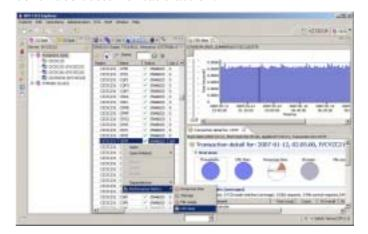


Figure 1 Performance metrics in CICS PA plug-in

IBM CICS Performance Analyzer for z/OS[®] supports all of the IT service management processes that require a good understanding of CICS performance, from capacity planning and problem management to service-level management and system tuning.

Whether you plan, build, deploy, or manage complex mainframe CICS applications, CICS Performance Analyzer's ease of use, level of detail, and flexibility make it easy for you to find new ways to improve CICS system performance, reduce maintenance costs, and strategically plan IT investments.

New in this release

- Performance alerts
- Ability to view statistics and statistics alerts in the CICS PA plug-in for the CICS Explorer
- Easier data source set-up when using the CICS PA plug-in
- Flexible query and presentation engine
- Batch reports produced in PDF format
- Housekeeping for DB2® data sources
- User requirements and other enhancements

Understand and optimize CICS performance

Performance management disciplines and the tools that support them are key components of successful IT service delivery processes. Good performance tools turn data into information and provide your team with the understanding they need to assess the impact of change, spot trends that might lead to poor CICS performance, and take rapid action to performance minimize downtime anv or degradation, if problems do occur. Performance tools also contribute to optimizing IT-resource usage and help you meet today's service-level agreements while supporting capacity planning exercises to satisfy future demands.

IBM CICS Performance Analyzer for z/OS is an offline performance analysis tool that combines ease of use, flexibility, and the level of detail required to meet the performance challenges of businesses today. Designed to accurately detail how your enterprise uses CICS resources, CICS Performance Analyzer provides detailed reports and views of all aspects of CICS system and application performance, while helping you collect and manage historical performance data.

CICS system programmers and performance specialists can tailor these reports to access the critical data they need, quickly. Along with application developers, they can all benefit from the intuitive selection, tabular, and graphical views when using the CICS PA plug-in for the CICS Explorer plug-in (see Figure 1). CICS Performance Analyzer, helps you gain the insight you need to manage CICS systems effectively, and enhance their function and efficiency.

With CICS Performance Analyzer, you can:

- Produce regular reports for ongoing performance management.
- Run performance reports to analyze fluctuations in transaction volume
- Identify the effect of new applications on your CICS systems.
- Improve the productivity of CICS systems by knowing when to increase resource availability during high demand cycles.
- Estimate system and resource requirements to prepare for enterprise growth.

- Avoid online problems by using alerts to highlight developing performance issues.
- Give developers access to performance information with the CICS PA plug-in for the CICS Explorer.

CICS Performance Analyzer can help you discover new ways to improve CICS system performance, lower maintenance costs, and strategically plan IT investments.

Complete view of your CICS systems performance

CICS Performance Analyzer reports and views are designed to enable comprehensive analysis of your CICS systems — with a detailed overview of transaction volume and performance — so that you can evaluate resource usage and forecast demands accurately. The product's analysis programs use the performance and accounting data written to IBM z/OS System Management Facilities (SMF) data sets to generate reports.

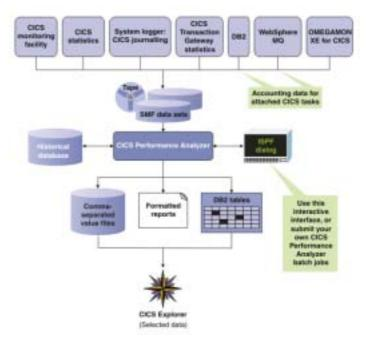


Figure 2 CICS Performance Analyzer provides consolidated reporting of all CICS-related metrics.

This data includes that collected by CICS Monitoring Facility (including IBM IMSTM data), CICS Statistics and CICS Server Statistics, CICS Transaction Gateway for z/OS statistics, IBM DB2 Universal DatabaseTM for z/OS, IBM WebSphere® MO. z/OS System and the Logger.CICS Performance Analyzer also includes support for the new and updated performance metrics and statistics introduced in CICS Transaction Server, Version 4.1. See Figure 2 for a diagrammatic representation of the information flow in CICS Performance Analyzer.

CICS Performance Analyzer collects performance and statistics data about a wide variety of CICS system and application resource usage, including:

- Atom feeds
- Business events
- Channel usage by programs and containers
- CICS web support
- Data mapping conversion
- Files and databases
- Java Virtual Machine (JVM)
- Journal and log streams
- Resource signatures
- Secure Sockets Layer (SSL)
- TCB (task control block)
- Temporary storage and transient data
- Terminals and basic mapping support
- Transactions and programs
- Virtual storage
- Web services and Web Services Addressing

CICS Performance Analyzer also supports the SMF 112 records generated by Tivoli® OMEGAMON® XE for CICS, and the user fields added by OMEGAMON XE for CICS into SMF 110 performance records. With this data, you can produce CICS Performance Analyzer reports that detail your applications' use of third-party databases, such as Adabas, CA-Datacom, SUPRA, and CA-IDMS. You can also use the data to report on those transactions that have exceeded Tivoli OMEGAMON XE resource limiting thresholds.

Visualize performance with CICS Explorer

The CICS PA plug-in for the CICS Explorer, the new face of CICS, has been greatly enhanced, to make it even easier for you to analyze your CICS performance data. The CICS Explorer enables users with broader and less-specialized skills to access the power of CICS Performance Analyzer, and deliver additional value when it is used in conjunction with other CICS tools.



Figure 3 CICS PA plug-in with linked performance views

The CICS PA plug-in provides intuitive navigators, selectors, and tabular and graphical views with access to over 150 CICS performance metrics. New in this release are over 80 statistics classes that provide even more insight into the performance of your CICS system, enabling analysis of CPU, response time, TCB usage for threadsafe analysis, storage, VSAM file, DB2, and WebSphere MQ usage, and many other resources. You can use statistics alerts to find out when key metrics start to get out of line.

Links between statistics alerts and the related statistics records, combined with built-in contextual links to related classes, help you find out what's going on more quickly. For example, you can link directly from a specific Transaction Class record to all transaction records for that class (see Figure 3). Statistics records can also be used to provide context when linking to performance records.

Contextual linkage between the CICS Explorer and the plug-ins for CICS Performance Analyzer, CICS Configuration Manager, and CICS Interdependency Analyzer provides a rich, integrated, problemsolving experience.

Build reports and extract data

CICS Performance Analyzer comes with more than 170 standard reports designed to meet your reporting and analysis objectives. You can easily tailor these reports to your specific requirements or create your own reports using an easy-to-follow Interactive System Productivity Facility (ISPF) dialog. The ISPF dialog also enables you to view statistics online, and create and manage a historical database for trend analysis and capacity-planning purposes. You can also submit your report requests as part of a job-scheduling or automation process.

New in this release is the ability to generate reports as PDF files, making it even easier to share reports with other users (see Figure 4).



Using the information produced by just a few of the many standard CICS Performance Analyzer reports (see Figure 5), you can:

- Track transaction performance across CICS Transaction Server, DB2, and IMS environments from one, easy-to-read report.
- Identify potential sources of performance bottlenecks using performance wait-analysis reports.
- Analyze CICS, CICS Server, and CICS Transaction Gateway statistics online and with the CICS PA plug-in
- Use distribution reports to help you understand the range of a transaction response time for performance problem determination.
- Evaluate the performance of CICS IP connectivity, WebSphere MQ and other new

- SMF performance data introduced in IBM CICS Transaction Server, Version 4.1
- Analyze CICS systems' use of external subsystems, including DB2 and IMS databases.
- Use z/OS system-logger reports in conjunction with CICS logger reports to provide a comprehensive analysis of the log-stream activity for all your CICS systems.
- Understand how well your CICS transactions are meeting your response-time goals using IBM z/OS Workload Manager reports.

Using report sets, report forms, and object lists gives you the flexibility to tailor the format and content of your reports and data extracts. You can report performance data by individual or grouped transactions, by application, or by terminal. You can group similar transaction data — for example, all transactions from a specific application — to deliver quick, relevant processing and report generation.

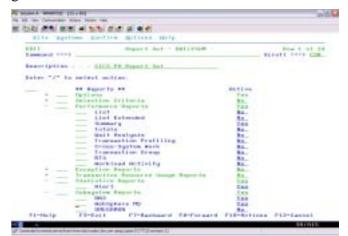


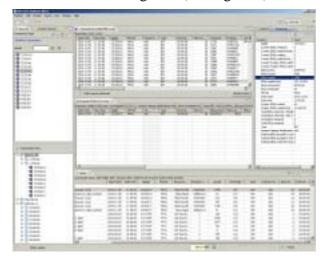
Figure 5 The report set menu allows you to select reports and extracts

Consolidated, *transaction-group* reports help you gain a better perspective of the whole system. You can also select and sort records, and customize and format reports to fit your preferences. With CICS Performance Analyzer, you get relevant, useful information presented in a way that improves your ability to plan and communicate your resource needs effectively.

Performance and statistics *alert* reporting, automates the generation of batch reports that highlight occasions when key CICS performance or statistics metrics exceed specified thresholds. You

define the conditions that interest you in terms of field values of CICS Transaction Server performance and statistics records, or CICS Transaction Gateway statistics records, and use those conditions to report on performance and statistics stored in SMF files or Historical databases.

The updated CICS PA plug-in for the CICS Explorer introduces new selectors, navigators, and views to display over 80 statistics classes, grouped in more than 20 categories (see Figure 6).



CICS Performance Analyzer enables you to export relevant data conveniently to your personal computer in CSV (comma-separated values) format to use and analyze in the CICS PA plug-in for the CICS Explorer or applications such as IBM Lotus® Symphony, IBM Lotus Approach, and Microsoft

Figure 6 CICS PA plug-in with linked statistics views

Excel.

With the CICS PA plug-in you can quickly create CSV files from sub-sets of your DB2 data sources, to analyze your CICS system off-line, share data with other users, or to provide a benchmark for comparison.

IBM offers extensive online help and detailed documentation for CICS Performance Analyzer, making it easy to tailor your reports — such as setting format and content — to present the information you need, when you need it.

Discover CICS performance trends

CICS Performance Analyzer provides a powerful historical database (HDB), which you can use to accumulate the performance data you want at the level of detail you need for reporting over long periods, without requiring large amounts of storage or processing time. You can then produce reports from the HDB instead of the SMF data sets. You can also extract selected performance data from the HDB to CSV files or to DB2 tables for use by the CICS PA plug-in for the CICS Explorer.

This flexible facility helps you collect and manage historical performance data for your CICS systems and enables you to retrieve and analyze historical data easily.

The CICS Performance Analyzer historical database function provides:

- Short-term history data, detailing individual transaction performance to use in performance problem analysis.
- Long-term history data summarized over time, which can be used for trend analysis and capacity planning.
- Statistics history data for use in performance analysis and reporting.
- A powerful and flexible definition facility for historical data repositories.
- Comprehensive reporting facilities.
- A facility to optionally export and load historical data into DB2 databases to analyze and generate reports, using DB2 reporting tools, such as IBM Query Management Facility.

A SupportPac, CP12, is available from the CICS Performance Analyzer support Web site (ibm.com/cics/panaly/support/) to show how you can easily export CICS statistics or performance data to a DB2 table or a CSV file. The SupportPac also provides sample macros for using that data to create reports and charts using PC-based tools.

Evaluate and improve system performance

CICS Performance Analyzer facilitates crosssystem performance evaluation. You can analyze CICS systems that employ multi-region operation (two or more discrete CICS systems communicating), Advanced Program-to-Program Communication (APPC), and DB2 subsystems. And by identifying exception events that cause performance degradation, CICS Performance Analyzer can help you reduce maintenance costs and save time.

An online statistics-reporting facility is available through the CICS Performance Analyzer ISPF dialog. This facility enables you to conduct comprehensive analysis and reporting of CICS statistical data either directly from an unloaded System Management Facilities (SMF) data set or from a CICS Performance Analyzer historical database (HDB). The online statistics-reporting facility includes the following features:

- *Tabular reporting, sorting by field (column)*
- Forms you can use to design personalized reports
- Hyperlinks you can use to jump directly to related reports
- A print facility, either to a data set or to SYSOUT

CICS Performance Analyzer complements your online monitoring tools, such as IBM Tivoli OMEGAMON XE for CICS. You can respond quickly to online performance issues, because CICS Performance Analyzer can drill down deeply into CICS performance data to identify the cause of the problem. CICS Performance Analyzer complements the enterprise-wide, historicalperformance capabilities of IBM Tivoli Decision Support for z/OS with more deep and detailed CICS performance data. And you can use these tools and capabilities to focus on CICS performance-problem determination, bottleneck analysis, tuning, and capacity planning.

IBM System z tools — your pathway to success

CICS Performance Analyzer is a part of an extensive portfolio of IBM System z^{\otimes} tools, including CICS tools, problem determination (PD) tools, application development tools, and data management tools. The tools support the entire application life cycle, which helps you to build, test, deploy, and manage enterprise solutions. As a result, you can make the most of your System z platform investments and take advantage of the latest functions introduced in CICS Transaction Server, Version 4.1.

The comprehensive portfolio of CICS tools offers you the opportunity to realize the full potential of your CICS systems, whatever your business strategy. You have the potential to maintain and manage your core CICS applications more easily and at a lower cost. CICS tools enhance IBM service management initiatives to optimize IT processes, maximize CICS system availability, reduce total cost of ownership (TCO), and transform CICS applications to achieve greater business flexibility. Moreover, in today's world of increasing governance, CICS tools can help to meet growing demands for reporting and audit compliance, and improve control over CICS runtime environments.

All IBM CICS, PD, and application development tools support the latest releases of CICS Transaction Server, at date of publication, Version 4.1.

For more information

To learn how you can enhance the performance of your CICS systems using CICS Performance Analyzer, contact your IBM representative or IBM Business Partner, or visit:

ibm.com/cics/panaly

To learn more about other IBM CICS Tools, visit:

ibm.com/cics/tools

IBM CICS Performance Analyzer for z/OS, Version 3.2 at a glance

Hardware requirements

CICS Performance Analyzer V3.2 can run on any IBM System z machine on which a required operating system and other required software are installed and running.

Software requirements

CICS PA V3.2 (5655-U87) requires System Modification Program/Extended (SMP/E) of the supported z/OS or OS/390® system (5655-G44), for installation and maintenance.

It operates with CICS TS for z/OS V4.1 (5655-S97), V3.1, and V3.2 (5655-M15).

Note: CICS TS for z/OS V4.1 requires APAR PK83926 to be applied.

The following products are also required:

- z/OS V1.9 or later (contains SMP/E) (5694-A01)
- z/OS V1.9 DFSORTTM feature or later, or an equivalent sort product

The CICS Explorer and the CICS Performance Analyzer plug-in are supported on the following platforms:

- Microsoft Windows XP 32-bit
- Microsoft Windows Vista 32-bit.
- Microsoft Windows 7 32-bit
- Microsoft Windows Server 2003 32-bit
- Microsoft Windows Server 2008 32-bit
- Red Hat Linux V5 32-bit

For the CICS Performance Analyzer OMEGAMON XE for CICS SMF 112 reports, OMEGAMON XE for CICS V4.1 (5698-A58), or later, is also required.

Compatibility: The ability to analyze CICS SMF 110 data from CICS Transaction Server V1.2 and V2.1 has been removed from CICS Performance Analyzer.

IBM United Kingdom Limited

Hursley Park

Winchester

Hampshire

UK SO21 2JN

United Kingdom

© Copyright IBM Corporation, and others, 2010.

Licensed materials – Property of IBM, the IBM logo, ibm.com, CICS, CICS Explorer, DB2, DB2 Universal Database, IMS, Lotus, OMEGAMON, OS/390, Symphony, System z, Tivoli, WebSphere, and z/OS are trademarks or registered trademarks of IBM Corp., registered in many jurisdictions worldwide. Microsoft, Windows, Windows NT, and the Windows logo are trademarks of Microsoft Corporation in the United States, other countries, or both. Java and all Java-based trademarks and logos are trademarks or registered trademarks of Oracle and/or its affiliates. Linux is a registered trademark of Linus Torvalds in the United States, other countries, or both. Other product and service names might be trademarks of IBM or other companies. A current list of IBM trademarks is available on the Web at "Copyright and trademark information" www.ibm.com/legal/copytrade.shtml.

All statements regarding IBM plans, directions, and intent are subject to change or withdrawal without notice.

GI13-0567-00

GI13-0567-00