

Introduction to the new Linux on System z Terminal Server using IUCV

WAVV Conference

Colorado Springs, Colorado, April 15-19, 2011 - Crowne Plaza, Colorado Springs



IBM

Agenda

Introduction

– How can IUCV terminals help you?

Working with IUCV terminals

- What does an IUCV terminal environment look like?
- Establishing terminal sessions

Setting up your IUCV terminal environment

- Setting up target systems
- Setting up a terminal server
- Summary and Conclusion





Introduction





Why do you need IUCV terminals?

Ask yourself

- How often did you reconfigure your network setup using a linemode terminal?
- Can you use "ed" to change and correct your configuration files?
 - Why not using vi or emacs?





How can IUCV terminals help you?

- Full-screen terminal access to Linux instances on the same z/VM
- Access Linux instances that are not connected to an Internet Protocol (IP) network
- Use cases
 - Provide an alternative terminal access to 3270 and 3215 line-mode terminals
 - Increase availability by providing emergency access if the network for a target system fails
 - Centralize access to systems by providing a terminal server environment
 - Heighten security by separating user networks from administrator networks or by isolating sensitive Linux instances from public IP networks





Working with IUCV terminals





What are Linux terminals and consoles?

Linux terminals

- Input/output devices through which users interact with Linux and Linux applications
- Terminals differ in their modes and capabilities

Linux consoles

- Consoles are output devices which display Linux kernel messages
- The preferred console
 - The preferred console is the device which displays messages during the boot process when the 'init'-program is called
- Linux terminal device drivers typically provide combined terminal/console devices





What is z/VM IUCV and how does Linux use it?

- Inter-user communication vehicle (IUCV)
 - A z/VM CP interface for passing data between virtual machines or between
 CD and a virtual machine
 - CP and a virtual machine
- The Linux kernel includes IUCV
 - Base IUCV layer (intra-kernel API)
 - Collaborative Memory Management (CMM), monreader, and vmlogrdr
 - *AF_IUCV Addressing family for network sockets*
 - IUCV hypervisor console (HVC) terminal device driver





Introducing the IUCV terminal programs

IUCV terminal programs (s390-tools)

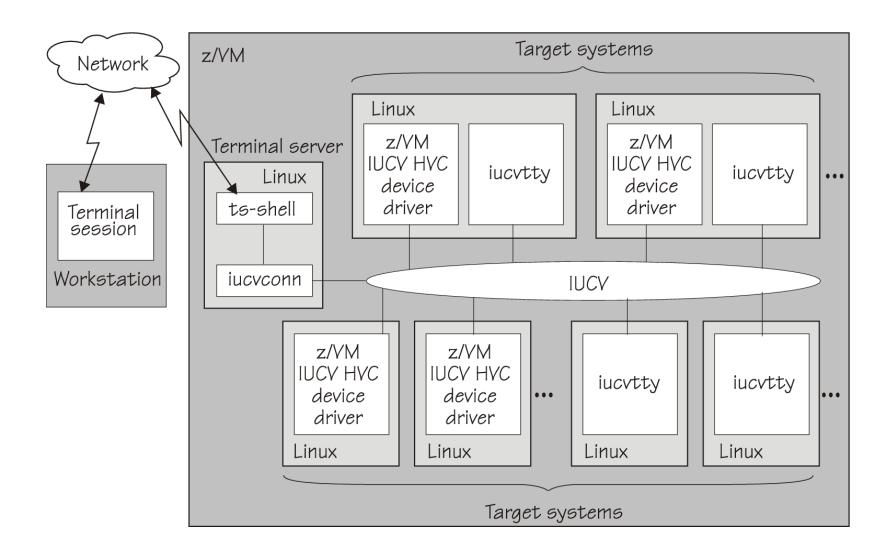
- *iucvconn* Start terminal connection over IUCV
- *iucvtty* Allow remote logins over IUCV
- *ts-shell* Login shell for setting up a terminal server using IUCV
- chiucvallow Restrict access to IUCV HVC terminals
- Terminal access over IUCV is provided by
 - iucvtty
 - IUCV hypervisor console (HVC) device driver (Linux kernel)



9



What does an IUCV terminal environment look like?

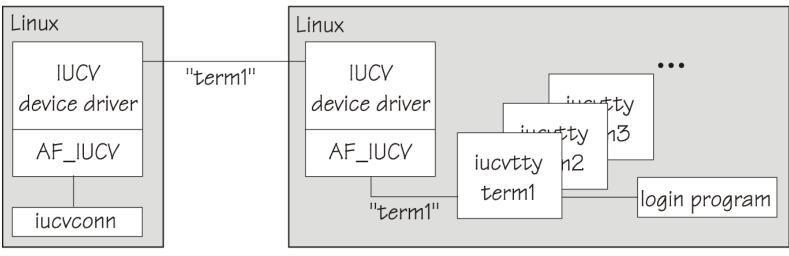






Establishing terminal sessions (iucvtty)

- iucvconn establishes terminal sessions
 - Socket communication is based on the AF_IUCV address family
 - Addressing is based on z/VM user ID and an terminal identifier ("term1")
- iucvtty waits for incoming connections and starts /bin/login to log on users

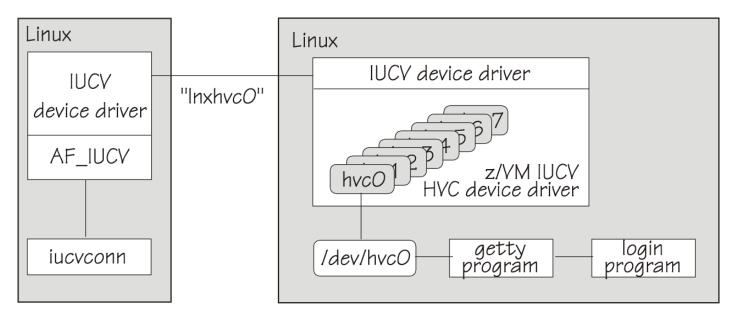


Target system



Establishing terminal sessions (z/VM IUCV HVC DD)

- IUCV HVC device driver provides up to 8 terminal devices (/dev/hvc)
 - Using the terminal identifiers "Inxhvc0" .. "Inxhvc7"
- hvc0 can be activated as (preferred) Linux console







What is the difference between iucvtty and IUCV HVC?

Criteria	iucvtty	IUCV HVC device driver
Origin	s390-tools	Linux kernel
Number of terminal instances	> 8	max. 8
Terminal identifiers	variable	fixed
Direct root login	X	
Receiving kernel messages	X	
Acting as preferred console	X	
Restricting access to terminals		
Typical use case	administrative access	emergency access





What else can you do with iucvconn?

- Accessing special functions through escape characters
 - Use Ctrl+_ followed by "d" to disconnect terminal sessions
- Creating terminal session transcripts
 - Writing the terminal data stream to a log file (transcript)
 - Replaying transcripts with realistic output delays





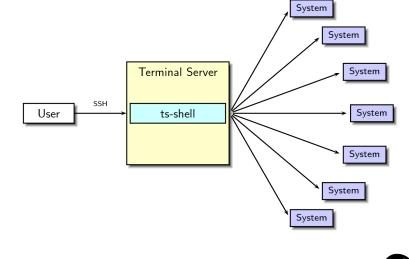
What you can do with ts-shell?

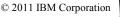
• ts-shell helps you to:

- Set up a terminal server to simplify system administration by providing a central access point
- Authorize users to establish IUCV terminal connections to specific target systems
- Improve auditing through creating transcripts of terminal sessions with target systems
- Restrict users from getting access to the terminal server system

• In a ts-shell session, you can:

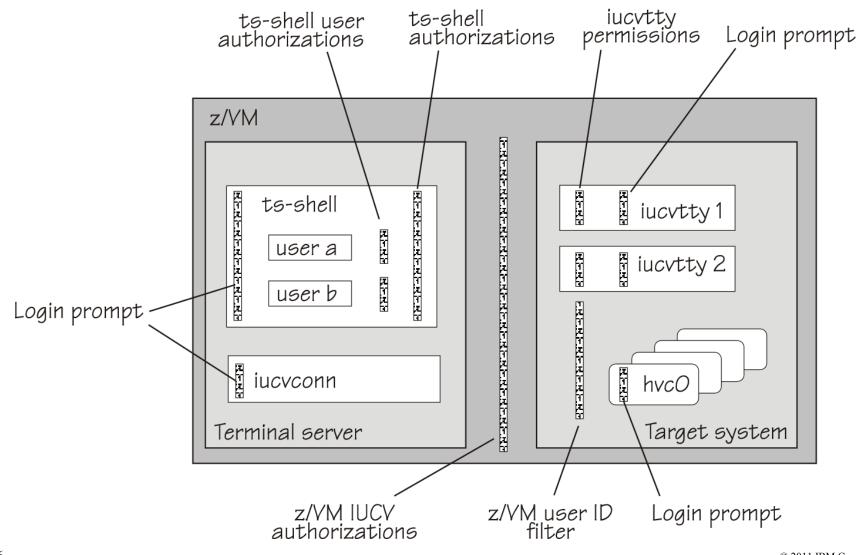
- List your authorizations
- Establish terminal connections







How can you secure an IUCV terminal environment?



© 2011 IBM Corporation

0-0



Setting up your IUCV terminal environment



© 2011 IBM Corporation



Setting up target systems with IUCV HVC devices

1. Specifying the number of IUCV HVC devices

- Set kernel parameter: hvc_iucv=2
- 2. Enabling user logins
 - Start a getty program on the terminal through /etc/inittab

h0:2345:respawn:/sbin/agetty -L 9600 hvc0 xterm h1:2345:respawn:/sbin/agetty -L 9600 hvc1 xterm

3. Permitting root logins

- List hvc device nodes in /etc/securetty

4. Activating hvc0 to receive Linux kernel messages

- Set kernel parameter: console=hvc0 console=ttyS0





Setting up target systems with iucvtty

1. Choose a terminal identifier

- For example: lxterm1

2. Enabling user logins

- Start the iucvtty program through /etc/inittab

i1:2345:respawn:/usr/bin/iucvtty lxterm1





Setting up a terminal server for iucvconn

- Authorize the z/VM guest virtual machine for IUCV
 - Add an IUCV user directory statement, for example, $\tt IUCV_{ANY}$
 - The z/VM user directory for a terminal server might look like:

```
USER T6313004 XSECRETX 768M 1G G

* General statements

IPL 0150

MACH ESA 8

* IUCV authorization

IUCV ANY

OPTION MAXCONN 128

* Generic device statements

CONSOLE 0009 3215 T

SPOOL 000C 2540 READER *

*
```





Establishing terminal connections with iucvconn

```
hans@larsson:~$ ssh hans@t6313004
Password:
hans@t6313004:~> iucvconn T6313005 lxterm1
login: hans
Password:
[hans@t6313005 ~]$ ls
[hans@t6313005 ~]$ ps
PID TTY TIME CMD
1731 pts/0 00:00:00 bash
1762 pts/0 00:00:00 ps
[hans@t6313005 ~]$
```





Setting up a terminal server for ts-shell

Creating a group and a user for ts-shell

```
groupadd testgrp
useradd -m -s /usr/bin/ts-shell -g ts-shell -G testgrp
bob
```

Granting authorizations to ts-shell users

- Edit /etc/iucvterm/ts-authorization.conf

```
@testgrp = list:t6313006,t6313007,t6313008
bob = list:t6313005
```



Welcome to the Terminal Server shell.

hans@larsson:~\$ ssh bob@t6313004

Password:

Establishing terminal connections with ts-shell

Last login: Fri Mar 5 12:01:32 2010 from dyn-9-152-212-21

Type 'help' to get a list of available commands. bob@ts-shell> list t6313006 bob@ts-shell> connect t6313005 t6313007 ts-shell: Connecting to t6313005 (terminal identifier: t6313008 lnxhvc0)... t6313005 bob@ts-shell> Red Hat Enterprise Linux Server release 5.4 (Tikanga) Kernel 2.6.18-164.el5 on an s390x t6313005 login: root Password: Last login: Fri Mar 5 12:02:45 on hvc0 [root@t6313005 ~]# ps ΡΤΟ ΨΨΥ TIME CMD 1678 hvc0 00:00:00 bash 1708 hvc0 00:00:00 ps [root@t6313005 ~]# logout ts-shell: Connection ended





Summary & Conclusion



© 2011 IBM Corporation




Summary and Conclusion

- IUCV terminals are flexible and easy to use
- IUCV terminals help you to
 - Access your Linux instances in emergency situations
 - Simplify system administration by providing a central access point





Questions?





Hans-Joachim Picht Linux on System z Initiatives IBM Deutschland Research & Development GmbH Schönaicher Strasse 220 71032 Böblingen, Germany

Mobile +49 (0)175 - 1629201 hans@de.ibm.com





Where do you get more information?

developerWorks

- How to Set up a Terminal Server Environment (SC34-2596)
- Device Drivers, Features, and Commands (SC33-8411)

 s390-tools package Man-pages for iucvconn(1), iucvtty(1), ts-shell(1), af_iucv(7), and hvc_iucv(9) ts-shell Readme 		Linux on System z How to Set up a Terminal Server Environment on z/VM June 2009	IBM
1	Linux on System z Device Drivers, Features, and Command Development stream (Kernel 26.33)		scaretore ou



Which Linux distributions include IUCV terminals?

- Red Hat Enterprise Linux (RHEL)
 - RHEL 5 Update 4 or higher
- Novell SUSE Enterprise Linux Server (SLES)
 - SLES 10 Service Pack 3 or higher
- "Upstream" packages
 - Linux kernel 2.6.30
 - s390-tools 1.8.1





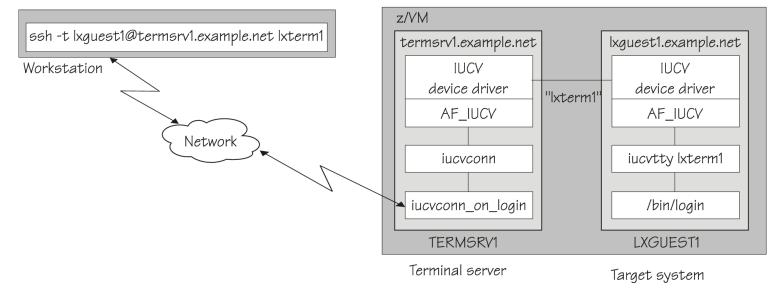
Backup





What is iucvconn_on_login?

- iucvconn_on_login is an alternative login shell for setting up a terminal server
 - 1. Log in to Linux with a user ID that matches the z/VM user ID of the target system
 - 2. After a successful login, a terminal session is established and the user is prompted to log in to the target system
- Creating a user for iucvconn_on_login
 - useradd -m -s /usr/bin/iucvconn_on_login lxguest1





Using the IUCV terminal programs

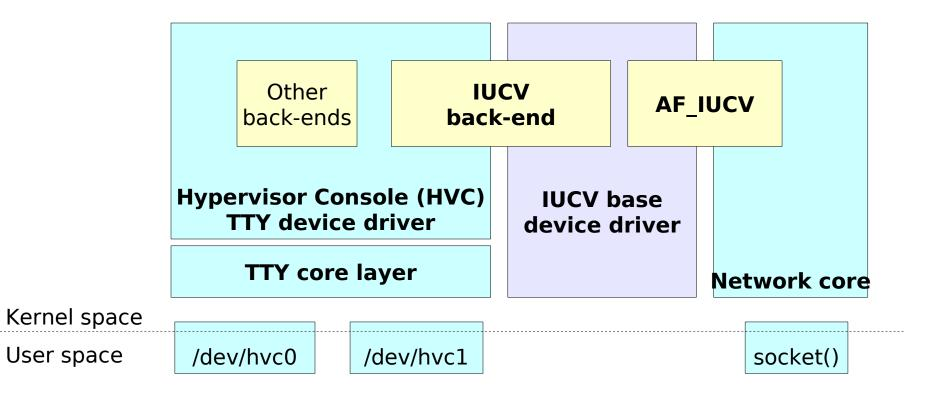
Using the iucvconn program:

- To access the first z/VM IUCV HVC terminal on the Linux instance in z/VM guest LNXSYS02
 - \$ iucvconn LNXSYS02 lnxhvc0
- To create a transcript of the terminal session to the Linux instance in z/VM guest LNXSYS99 \$ iucvconn -s ~/transcripts/lnxsys99 LNXSYS99 lnxhvc0
- Using the iucvtty program:
 - To allow remote logins using the terminal identifier "Inxterm"
 # iucvtty lnxterm
 - To access the "Inxterm" terminal on the Linux instance in z/VM guest LNXSYS01 \$ iucvconn LNXSYS01 lnxterm
 - To use /sbin/sulogin instead of /bin/login for terminal identifier "suterm" # iucvtty suterm -- /sbin/sulogin
- Configuring the Linux system for providing terminals over IUCV (using /etc/inittab)
 - z/VM IUCV HVC terminal devices
 h0:2345:respawn:/sbin/agetty -L 9600 hvc0 linux
 - iucvtty
 t1:2345:respawn:/usr/bin/iucvtty lnxterm





Which Linux kernel components are used?





Trademarks & Disclaimer

The following are trademarks of the International Business Machines Corporation in the United States and/or other countries. For a complete list of IBM Trademarks, see www.ibm.com/legal/copytrade.shtml: AS/400, DB2, e-business logo, ESCON, eServer, FICON, IBM, IBM Logo, iSeries, MVS, OS/390, pSeries, RS/6000, S/390, System Storage, System z9, VM/ESA, VSE/ESA, WebSphere, xSeries, z/OS, zSeries, z/VM.

The following are trademarks or registered trademarks of other companies

Java and all Java-related trademarks and logos are trademarks of Sun Microsystems, Inc., in the United States and other countries. LINUX is a registered trademark of Linux Torvalds in the United States and other countries. UNIX is a registered trademark of The Open Group in the United States and other countries. Microsoft, Windows and Windows NT are registered trademarks of Microsoft Corporation. SET and Secure Electronic Transaction are trademarks owned by SET Secure Electronic Transaction LLC. Intel is a registered trademark of Intel Corporation. * All other products may be trademarks or registered trademarks of their respective companies.

NOTES: Performance is in Internal Throughput Rate (ITR) ratio based on measurements and projections using standard IBM benchmarks in a controlled environment. The actual throughput that any user will experience will vary depending upon considerations such as the amount of multiprogramming in the user's job stream, the I/O configuration, the storage configuration, and the workload processed. Therefore, no assurance can be given that an individual user will achieve throughput improvements equivalent to the performance ratios stated here.

IBM hardware products are manufactured from new parts, or new and serviceable used parts. Regardless, our warranty terms apply. All customer examples cited or described in this presentation are presented as illustrations of the manner in which some customers have used IBM products and the results they may have achieved. Actual environmental costs and performance characteristics will vary depending on individual customer configurations and conditions. This publication was produced in the United States. IBM may not offer the products, services or features discussed in this document in other countries, and the information may be subject to change without notice. Consult your local IBM business contact for information on the product or services available in your area.

All statements regarding IBM's future direction and intent are subject to change or withdrawal without notice, and represent goals and objectives only. Information about non-IBM products is obtained from the manufacturers of those products or their published announcements. IBM has not tested those products and cannot confirm the performance, compatibility, or any other claims related to non-IBM products. Questions on the capabilities of non-IBM products should be addressed to the suppliers of those products.

Prices subject to change without notice. Contact your IBM representative or Business Partner for the most current pricing in your geography. References in this document to IBM products or services do not imply that IBM intends to make them available in every country. Any proposed use of claims in this presentation outside of the United States must be reviewed by local IBM country counsel prior to such use. The information could include technical inaccuracies or typographical errors. Changes are periodically made to the information herein; these changes will be incorporated in new editions of the publication. IBM may make improvements and/or changes in the product(s) and/or the program(s) described in this publication at any time without notice. Any references in this information to non-IBM Web sites are provided for convenience only and do not in any manner serve as an endorsement of those Web sites. The materials at those Web sites are not part of the materials for this IBM product and use of those Web sites is at your own risk.