




RACF® and DB2®: Teamed for Security

GSE June 2011



Mark Nelson, CISSP®, CSSLP® z/OS Security Server (RACF) Design and Development IBM Poughkeepsie markan@us.ibm.com



Disclaimer

Information regarding potential future products is intended to outline our general product direction and it should not be relied on in making a purchasing decision.

The information mentioned regarding potential future products is not a commitment, promise, or legal obligation to deliver any material, code or functionality. Information about potential future products may not be incorporated into any contract.

The development, release, and timing of any future features or functionality described for our products remains at our sole discretion.



Trademarks

IBM, the IBM logo, and ibm.com are trademarks or registered trademarks of International Business Machines Corporation in the United States, other countries, or both. If these and other IBM trademarked terms are marked on their first occurrence in this information with a trademark symbol (® or ™), these symbols indicate U.S. registered or common law trademarks owned by IBM at the time this information was published. Such trademarks may also be registered or common law trademarks in other countries. A current list of IBM trademarks is available on the Web at "Copyright and trademark information" at www.ibm.com/legal/copytrade.shtml

Java and all Java-based trademarks are trademarks of Sun Microsystems, Inc. in the United States, other countries, or both.

UNIX is a registered trademark of The Open Group in the United States and other countries.

Other company, product, or service names may be trademarks or service marks of others.



Agenda

A RACF View of DB2

- Tables and the DB2 catalog
- Privileges and authorities
- Ownership
- How is RACF always used with DB2

A DB2 view of RACF

- Identification and Authentication
- Resources

Using RACF to Control Access to DB2 Objects

- Privileges and administrative authorities
- Mapping DB2 authorization requests to RACF resource names
- Auditing
- What's new with DB2 9 and DB2 10
- Considerations
- Migration



RACF and DB2: Teamed for Security

A RACF View of DB2



A RACF View of DB2

- Everything in DB2 is a table
- The <u>DB2 catalog</u> is a set of tables (sometimes called the <u>catalog</u> tables) which contain information about the data that DB2 is managing
 - Table names, column names, database names, data types
 - DB2-managed authorization information is in the DB2 catalog
- TABLES reside in DATABASES which reside in TABLE SPACES (which map to one or more VSAM data sets) that use BUFFERPOOLS (for performance) and can be allocated in STORAGE GROUPS. VIEWS and INDEXES can be created on TABLES.



- There are many other DB2 objects that support DB2 tables.
 - Other DB2 objects include: PLANS, PACKAGES, USER DEFINED TYPES, USER DEFINED FUNCTIONS, STORED PROCEDURES, SCHEMAS, JARS, and SEQUENCES.



Privilege

Allows a specific function, sometimes on a specific object

Explicit privilege

Has a name and is held as a result of an SQL GRANT statement

Administrative Authority

Set of privileges, often covering a related set of objects. Authorities often include privileges that are not explicit, have no name, and cannot be specifically granted; For example, the ability to terminate any utility job is included in the SYSOPR authority



- Each DB2 object type (e.g. table, plan, view) has a set of privileges
- Example: For tables the privileges are:
 - SELECT: retrieve data from a table
 - INSERT: insert rows into a table
 - ALTER: change the table definition
 - UPDATE*: change the contents of a specific column
 - DELETE: delete rows
 - **INDEX**: to create an index
 - REFERECES*: to add or remove a referential constraint
 - TRIGGER: to define a trigger

A "*" indicates that the privilege may be granted on a specific column

Note: Privileges are not hierarchical



DB2 has a set of DB2 system authorities

- **SYSADM**, which has all DB2 privileges
- SYSCTRL, which has all DB2 privileges, except those which read or modify user data
- SYSOPR, which is allowed to issue most DB2 commands and to end utilities

DB2 has a set of database authorities

- **DBADM**, which has the DB2 privileges required to control a data base; Allowed to manipulate any table within the database
- DBCTRL, which has the DB2 privileges required to control a data base and run utilities against the data base
- DBMAINT, which is allowed to work with certain objects and run certain utilities on a data base



- "Ownership" of an object within DB2 carries with it a set of implicit privileges:
 - Tables
 - Alter/drop the table or any index, lock, comment, label, create an index or view, select or update any column, insert or delete any row, use the LOAD utility, define referential constraints, create a trigger
 - Database
 - DBCTRL or DBADM, depending on how the database was created
- DB2 has its own protection mechanisms for controlling access to DB2 objects
 - ▶ GRANT SELECT ON TABLE SYSIBM.SYSTABAUTH TO MARKN;



How is RACF Always Used with DB2?

- Identities
 - The DB2 primary authorization ID is a RACF identity
 - Secondary auth IDs are often derived by exit from the RACFgenerated list of groups
- DB2's underlying VSAM data sets can and should be protected by RACF
- When multilevel security (MLS) is enabled, RACF is the evaluator of SECLABEL checks



- The ability of a user to connect to DB2 is controlled through checks in the DSNR class
 - Separate controls for batch/TSO, IMS, CICS, distributed data facility (DDF), and Recoverable Resource Manager Services Attachment Facility (RRSAF)
- With RACF's plug-in for DSNX@XAC, RACF can be used to control access to DB2 objects



RACF and DB2: Teamed for Security





- Resource Access Control Facility (RACF) provides centralized:
 - Identification: Who do I claim to be?
 - Authentication: How do you know that I am who I claim I am?
 - Access control: What am I allowed to access?
 - Security event logging: Where do we record what I've done?
- One key purpose of RACF is to answer the question: "Does user <user-name> have <level-of-access> to the resource <resource-name> in the class <class-name>?"
 - The resource is identified by a class (such as TERMINAL, CONSOLE) and a resource name
 - Each class has a maximum resource names: Data set = 24, terminal = 8, etc.
 - Level-of-access is one of:
 - EXECUTE, READ, UPDATE, CONTROL, ALTER
 - Access levels are hierarchical



- RACF responds with one of three answers:
 - Yes! Access is allowed (Return code = 0)
 - No! Access is not allowed (Return code = 8)
 - I don't know because there is nothing in the RACF data base upon which I can base an answer! (Return code = 4)
- The programming interface is RACROUTE, which is a part of the System Authorization Facility (SAF)
- Other vendors support the SAF interface



- RACF stores all of its information in the RACF database
- RACF's data is organized into sets of information called profiles.
 - The types of profiles are user, group data set, and general resource
- Access to a resource is given using the RACF PERMIT command
- Access to a resource is taken away using the RACF PERMIT command with the DELETE keyword



- Data set and general resource profiles can:
 - Cover one resource (which RACF calls a "discrete" profile):
 - Example: 'MARKN.HDRE910.SOURCE' protects one data set name
 - Covers zero to many resources (which RACF calls a "generic" profile):
 - Example 'MARKN.HDRE910.*' protects any data set that begins with 'MARKN.HDRE910' and for which there is not a more specific profile
- A resource manager or a security administrator can direct RACF to bring profiles into storage
 - Eliminates I/O to the RACF database
 - Performance advantage
 - Allows authorization checks in environments where I/O to the RACF database is not allowed, such as SRB mode or cross-memory mode.
 - Called "RACLISTing" the profiles
- Logging options can be specified by the application, auditor, or the security administrator



- A few things to remember:
 - Any time that you define, alter, or delete a profile in a RACLISTed class, you must refresh the instorage copies of the profiles!
 - SETR RACLIST(class-name) REFRESH
 - If you have RACF Sysplex Communication enabled, RACF will perform the SETR RACLIST REFRESH on the other system
 - You must tell RACF to allow generics for each class for which you want to have generics enabled
 - SETR GENERIC(class-name)
 - The SETR GENERIC setting is saved in the RACF database
 - Only need to do this once.... RACF remembers the settings across IPLs
 - Only need to do this on one system... the other systems read the information from the RACF DB



RACF and DB2: Teamed for Security

Using RACF to Control Access to DB2 Objects



Requirements

- Provide the ability to control DB2 resources from RACF
- Provide a mechanism to:
 - Validate auth IDs before granting DB2 authorities
 - Define security rules before object is created
 - Preserve security rules for dropped objects
 - Control and audit resources for multiple DB2 subsystems from single point
 - Administer DB2 security with a minimum of DB2 skill
 - Eliminate DB2 cascading revoke
- Provide an exit point which can control access to DB2 resources



RACF and DB2 Solution

DB2 - Access Control Authorization Exit Point

- An exit point documented by DB2
- Exit point is driven:
 - Once at DB2 subsystem startup
 - For each DB2 authorization request
 - Once at DB2 subsystem Termination
- Exit CSECT Name DSNX@XAC
- Exit parameter list DSNDXAPL
- DB2 provides dummy DSNX@XAC routine
- DB2 provides sample LKED JCL for DSNX@XAC
 - Install job DSNTIJEX in SDSNSAMP



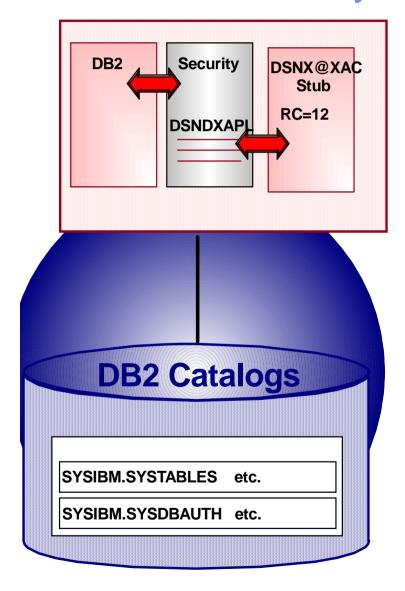
RACF and DB2 Solution...

RACF - The RACF/DB2 External Security Module

- Fully supported exit module designed to receive control from the DB2 Access Control Authorization Exit Point
- For DB2 V5, V6, and V7 the exit module is shipped in 'SYS1.SAMPLIB(IRR@XACS)
- Starting with DB2 V8, the exit module ships in 'SYS1.SDSNSAM(DSNXRXAC)'
- New classes in RACF CDT (Class Descriptor Table)

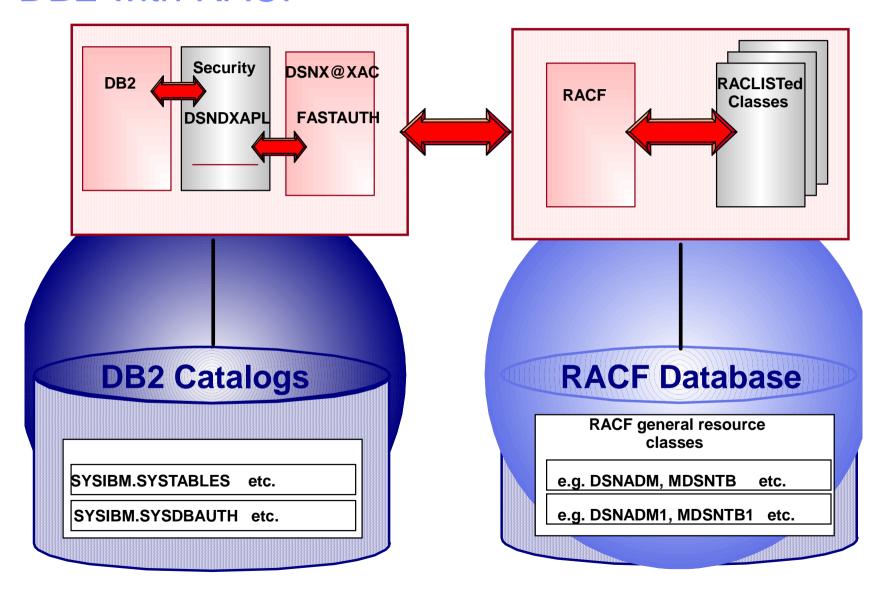


Native DB2 Security





DB2 with RACF





RACF External Security Module Functions

Initialization Function

- Loads profiles for RACF/DB2 authorization checking function
- Profiles loaded into data spaces
- Classes targeted for use must be active
- If unsuccessful or if no classes are active, exit point will not be driven again

Authorization Checking Function

Check user's authority to specified DB2 resource

Termination Function

Clean-up profiles loaded into data spaces



Mapping DB2 Authorization Checks

- How are DB2 authorization checks mapped to RACF?
 - DB2 objects (table, database, view, user defined function, etc.)
 correspond to RACF general resource classes
 - DB2 privileges are a part of RACF profile names
 - DB2 administrative authorities are profiles within RACF general resource classes



Scope of RACF Classes

Multi-Subsystem Scope (default)

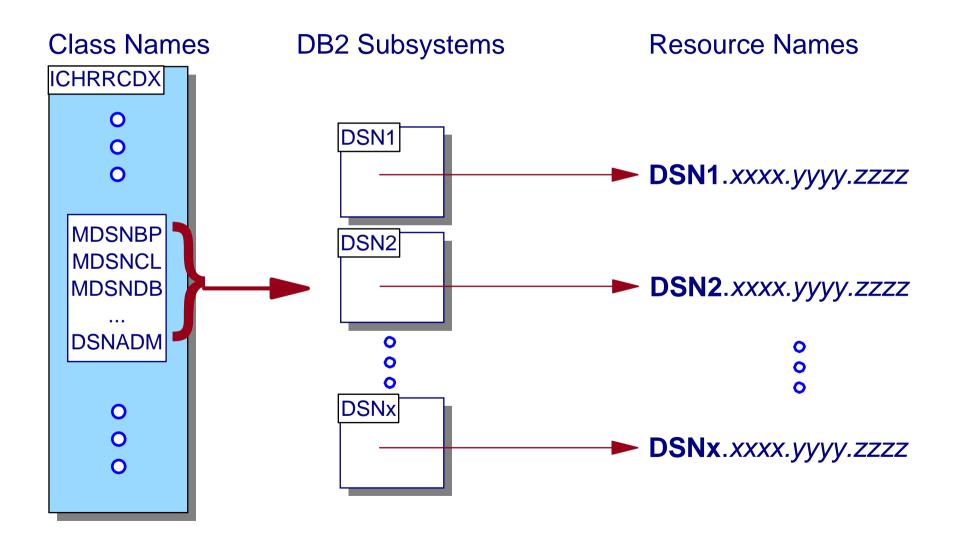
- One set of general resources classes that protect multiple subsystems
- General resource names are prefixed with DB2 subsystem name
- Classes provided in the IBM supplied CDT are multi-system scope
- Protect multiple subsystems with single set of resource profiles
- Fewer classes overall

Single Subsystem Scope (an option)

- One set of general resources classes dedicated to one subsystem
- General resource names are not prefixed with DB2 subsystem name
- Classes must be defined by the installation
- Segregates resources by subsystem
- Fewer profiles per class

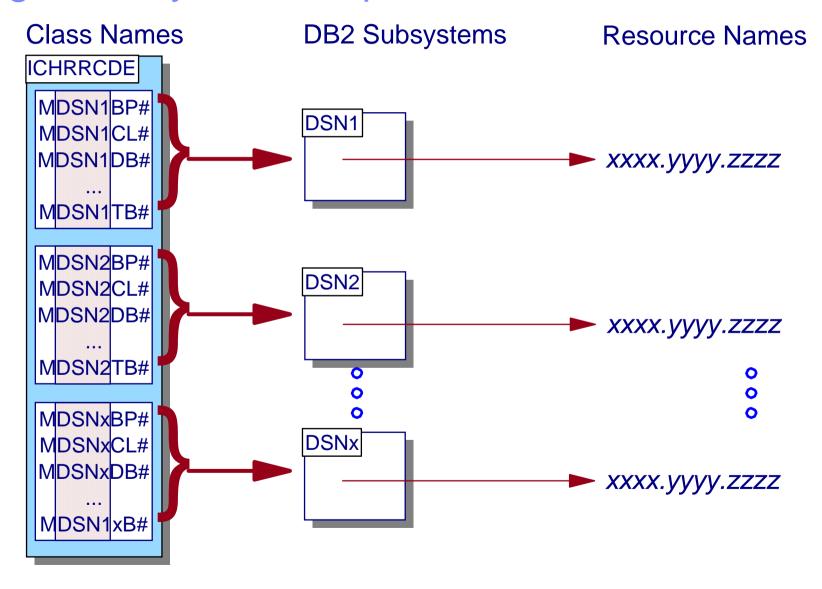


Multi-Subsystem Scope Classes





Single-Subsystem Scope Classes





DB2 Objects and their RACF Classes

DB2 Object Type RACF Class Name

Bufferpool MDSNBP

Collection MDSNCL

Database MDSNDB

Package MDSNPK

Plan MDSNPN

Storage Group MDSNSG

System MDSNSM

Table/Index/View MDSNTB

Table Space MDSNTS

User Defined Type MDSNUT

User Defined Function MDSNUF

Stored Procedure MDSNSP

Schema MDSNSC

Jar MDSNJR

Sequence MDSNSQ



DB2 Privileges

- A <u>privilege</u> allows a specific function to be performed, often on a specific object.
- Not all DB2 privileges are explicitly GRANTable
- Table
 - ALTER, DELETE, INDEX, INSERT, SELECT, TRIGGER, REFERENCES, UPDATE
- Database
 - CREATETAB, CREATETS, DISPLAYDB, DROP, IMAGCOPY, RECOVERDB, REORG, REPAIR, STARTDB, STATS, STOPDB, LOAD
- System
 - ARCHIVE, BINDADD, BINDAGENT, BSDS, CREATEALIAS, CREATEDBA, CREATEDBC, CREATESG, DISPLAY, MONITOR1, MONITOR2, STOPALL, STOSPACE, TRACE, RECOVER, CREATETMTAB
- Table space, buffer pool, storage group
 - USE



DB2 Privileges...

- Collection
 - CREATEIN
- Plan
 - BIND, EXECUTE
- Plan
 - BIND, COPY, EXECUTE
- Started procedure, user defined function
 - EXECUTE, DISPLAY(*), START(*,**), STOP(*,**)
- User defined distinct type
 - USAGE
- Schema
 - ALTER, COMMENT ON(**), CREATEIN, DROP, CHANGE QUALIFIER(**)
 - (*): Can be controlled by RACF starting with DB2 V8, prior releases defer to DB2
 - (**): Cannot be explicitly GRANTED



RACF Access Checks for DB2 Objects

- When a DB2 object is accessed, the RACF-supplied DSNX@XAC module performs a one or more RACF authorization checks to see if the user is allowed to access the resource.
- For example, when a table is accessed, RACF generates a resource access check of the form:
 - db2-subsystem.table-owner.table-qualifier.privilege in the MDSNTB class
 - Privilege names are: ALTER, DELETE, INDEX, INSERT, SELECT, TRIGGER, REFERENCES, UPDATE
 - If the privilege name is either UPDATE or REFERENCES, then if the check above fails, a check is driven against the resource DB2-subsystem.table-qualifier.tablename.column-name.privilege in the MDSNTB class
 - If the MDSNTB check does not allow access, other DB2 privilege checks (such as DBADM and SYSADM) are performed.



Termination Options

- You can tell DB2 what to do in the event of an "unexpected error" with the &ERROROPT setting
 - An "unexpected error" is an:
 - abend in the external security module
 - unexpected return and reason code returned by the external security module
- Your choices are
 - &ERROROPT='1' causes DB2 to continue processing (documented as the default value)
 - ERROROPT='2' causes the DB2 subsystem to terminate
 - Check your default setting! APAR OA05967 corrects the default to '1'
- If an error occurs during initialization
 - RACF issues diagnostic messages and message IRR912I ("Native DB2 Authorization is used")
- If an unexpected error is encountered
 - DB2 issues message DSNX210I ("ACCESS CONTROL AUTHORIZATION EXIT (DSNX@XAC) HAS INDICATED THAT IT SHOULD NOT BE CALLED, HAS ABENDED, OR HAS RETURNED AN INVALID RETURN CODE ")



Initialization Messages

 IRR9xxl initialization messages (issued in the xxxDBM1 address space) list information about the external security module

IRR908I RACF/DB2 EXTERNAL SECURITY MODULE FOR DB2 SUBSYSTEM DSND HAS A MODULE VERSION OF OA05967 AND A MODULE LENGTH OF 00005254.

IRR909I RACF/DB2 EXTERNAL SECURITY MODULE FOR DB2 SUBSYSTEM DSND

IS USING OPTIONS: &CLASSOPT=2

&CLASSNMT=DSN

&CHAROPT=1

&ERROROPT=1

&PCELLCT=50

&SCELLCT=50

IRR910I RACF/DB2 EXTERNAL SECURITY MODULE FOR DB2 SUBSYSTEM DSND

INITIATED RACLIST FOR CLASSES:

MDSNDB MDSNPK MDSNPN MDSNBP MDSNCL MDSNTS MDSNSG MDSNTB MDSNSM MDSNSC MDSNUT MDSNUF MDSNSP MDSNJR DSNADM

IRR911I RACF/DB2 EXTERNAL SECURITY MODULE FOR DB2 SUBSYSTEM DSND

SUCCESSFULLY RACLISTED CLASSES:

MDSNDB MDSNPK MDSNPN MDSNBP MDSNCL MDSNTS MDSNSG MDSNTB MDSNSM MDSNUT

MDSNSP MDSNJR DSNADM



DB2 Administrative Authorities

Database

- Authorities: DBADM, DBCTRL, DBMAINT
- Checks are performed against the DSNADM class
- Resource name is subsystem.database-name.privilege

System

- Authorities: SYSADM, SYSCTRL, SYSOPR
- Checks are performed against the DSNADM class
- Resource name is subsystem.privilege



Notes on Access Control

- Each DB2 SQL statement, Command, Utility, etc. requires a set of sufficient privileges and/or authorities
- The RACF/DB2 External Security Module will check the RACF profiles corresponding to that set of privileges and/or authorities
- Implicit privileges of ownership will only be checked for tables

RACF documents the profiles required to access DB2 resources



Example: Selecting from a Table

SELECT

- The SQL Reference indicates that the authorization ID must have at least one of the following:
 - Ownership of the table
 - SELECT privilege on the table
 - DBADM authority for the database
 - SYSCTRL authority (catalog tables only)
 - SYSADM authority



Example: Selecting from a Table...

SELECT

- The access is allowed only if one of the following is true:
 - Ownership of the table or view (DB2 owner compared to requester ID)
 - Read authority to one of these resources:

Class	Profile	Access
MDSNTB	subsystem.owner.table.SELECT	READ
DSNADM	subsystem.database-name.DBADM	READ
DSNADM	subsystem.SYSCTRL (catalog table only)	READ
DSNADM	subsystem.SYSADM	READ



Auditing

- Failure SMF records are cut only after entire list of profiles is exhausted
- SMF records for a single invocation of the exit will be "linked" using LOGSTR data which contains:
 - Time Stamp
 - Subset of exit input parameters
 - For the first profile in list
 - Class Name
 - Profile Name
- New DB2 trace record IFCID 314
 - DB2 trace record and RACF SMF records will also be "linked"



Example: SELECTing a Row (Not Authorized)

Selecting a row without authority

```
SELECT * FROM SYSIBM.SYSTABAUTH
```

The RACF Result

```
ICH408I USER(DBUSER) GROUP(SYS1)
    NAME(#####################) CL(MDSNTB)
    DSN.SYSIBM.SYSTABAUTH.SELECT INSUFFICIENT ACCESS
    AUTHORITY FROM ** (G)
    ACCESS INTENT(READ) ACCESS ALLOWED(NONE)
```

The DB2 Result

DSNT408I SQLCODE = -551, ERROR: DBUSER DOES NOT HAVE THE PRIVILEGE TO PERFORM OPERATION SELECT ON OBJECT SYSIBM.SYSTABAUTH



- The TRUSTED CONTEXT is a DB2 Version 9 construct which allows the assignment of authorization information to a connection.
- There are two types of TRUSTED CONTEXT:
 - LOCAL, for which the assignment of a context is based upon:
 - The JOB or started task name of the connection source
 - The USER ID associated with the connection source
 - REMOTE, for which the assignment of a context is based upon:
 - The client's IP address, domain name, or SERVAUTH security zone name of the connection source
 - The encryption level (NONE | LOW | HIGH) for the connection



Example: Assign the role TELLER to any job named MARKN which connects using the authID MARKN:

```
CREATE TRUSTED CONTEXT CONTEXT_01

BASED UPON CONNECTION USING SYSTEM AUTHID MARKN

ATTRIBUTES (JOBNAME 'MARKN')

DEFAULT ROLE TELLER

ENABLE;
```



 Example: Assign the role TELLER to a connection established from IP address 9.12.20.152 and the auth ID SRVR001

```
CREATE TRUSTED CONTEXT CONTEXT_02

BASED UPON CONNECTION USING SYSTEM AUTHID SRVR001

ATTRIBUTES (ADDRESS '9.12.20.152')

DEFAULT ROLE TELLER

ENABLE
```



- When DB2's native authorization mechanisms are used, RACF is completely uninvolved in the access control decision
- When RACF is used to control access to DB2 objects access is permitted using the CRITERIA keyword on the PERMIT command:

```
PERMIT DSNADM DSND.SYSADM ID(MARKN) WHEN(CRITERIA(SQLROLE(SysProg))
PERMIT DSNADM DSND.SYSADM ID(*) WHEN(CRITERIA(SQLROLE(SysProg)))
```

- Warning: The SQLROLE value is a mixed case value!
 - "SysProg" ^= "SYSPROG" ^= "sysprog"!



DB2 10: New Administrative Authorities

DB2 Version 10 introduces new administrative authorities which allow a more granular assignment of privileges

SECADM

- Performs security related tasks (GRANTs, REVOKEs)
- No inherent access to user data

System DBADM

- Allows management of objects in the DB2 subsystem
- Separates object management from data access and access control

DATAACCESS

- Access to data in all user tables
- Allow the user execute on plans, packages, functions, and procedures

ACCESSCTRL

Controls access to data

SQLADM

- Allows SQL EXPLAIN statements and PROFILE commands
- Execute RUNSTATS and MODIFY STATISTICS utities
- Cannot access data or perform DDL

EXPLAIN

- Allows a user to issue SQL EXPLAIN ALL without having the privileges to execute the SQL statement
- Allows a user to issue SQL PREPARE and DESCRIBE TABLE statements without any privileges on the object



DB2 10: New Administrative Authorities...

- New SEPARATE_SECURITY installation parameter ensures a "separation of duties" between SYSADM and SYSCTRL users and SECADM users
 - When SEPARATE_SECURITY=YES, only SECADMs can do "security things" like GRANT and REVOKE statements
- The RACF Access Control Module ('SYS1.SDSNSAMP(DSNXRXAC)') has been to:
 - Honor the setting of SEPARATE_SECURITY
 - Implement the new DB2 administrative authorities as RACF Resource Checks



DB2 10: RACF Support for the New Administrative Authorities

New DB2 System Privilege Checks

DB2 Authority	Resource	Class
SECADM	<subsystem>.SECADM</subsystem>	DSNADM
System DBADM	<subsystem>.SYSDBADM</subsystem>	DSNADM
DATAACCESS	<subsystem>.DATAACCESS</subsystem>	DSNADM
ACCESSCTRL	<subsystem>.ACCESSCTRL</subsystem>	DSNADM
SQLADM	<subsystem>.SQLADM</subsystem>	MDSNSM
EXPLAIN	<subsystem>.EXPLAIN</subsystem>	MDSNSM



DB2 10: More Security Integration with z/OS

- Support distributed identities introduced in RACF in z/OS V1R11
 - A distributed identity is a mapping between a RACF identity and one or more distributed identities as they are known to the application servers
- Support for client certificates and password phrases introduced in z/OS V1R10
 - AT-TLS secure handshake accomplishes identification and authentication when the client presents its certificate as identification and proof-of-possession
- Support for connection level security enforcement
 - Requires all DB2 connections to use strong authentication to access DB2



Installation

Installation process:

- Verify installation options and change if necessary
- Assemble and link-edit the module into a library which is on your DB2 subsystems searched libraries (e.g. STEPLIB)
- Start or restart your DB2 subsystem



Migration

- Can be implemented one DB2 Object at a time
 - If the RACF/DB2 External Security Module detects that an object class is not active or an object profile is not defined (and no administrative profile allows access) it will defer to DB2 authority checking
 - When additional classes have been setup and activated, restart DB2



DB2 to RACF Migration Tool

RACFDB2 utility

- DB2 to RACF migration tool
 - Converts contents of SYSIBM.SYSxxxAUTH tables to RACF profiles
- Internally developed, not officially supported
- Limitations:
 - One RACF profile per DB2 object
 - No support for user defined types, user defined functions, schemas, or sequences
 - Internally developed, not officially supported
- See README file for details
- Three versions:
 - RACFDB2/RXSQL Requires RXSQL
 - RACFDB2/BatchPipes Requires BatchPipes or MVS Pipes product.
 - RACFDB2 for V5/V6 Requires DB2 V6 or refreshed DB2 V5.1
- Available from the "downloads" section of the RACF web page at http://www.ibm.com/servers/eserver/zseries/zos/racf/



Considerations

- The exit returns a return code 4 ("defer to DB2") if an ACEE is not passed to it. This occurs when:
 - A DB2 "-" command is issued (DB2 V7 and earlier)
 - The DB2 request originated from an IMS transaction
- Be sure to RACLIST REFRESH general resource classes after defining, changing, or deleting a resource profile
- DB2 object names are mapped to upper case, with blanks replaced with a "_" (underscore, X'6D')
- DB2 object names which contain parenthesis, commas, or semicolons must be protected by RACF profiles with generic characters that will match these RACF-unsupported characters.



Considerations...

- The DB2 application plan is *not* invalidated when a security change is made to a RACF-protected resource
- Note that after the application of OW52799/PQ68177, ownership of a view is not sufficient to grant access
- DB2 does not call RACF for any requests made by the INSTALLSYSADM and INSTALLSYSOPR user IDs
- BINDAGENT support requires the use of TRUSTED CONTEXTS,
 ROLEs, and the RACF WHEN(CRITERIA(SQLROLE(...))) support



References

- RACF Access Control Module Guide (SC18-7433)
- RACF Security Administrator's Guide (SC28-1915)
- DB2 UDB for z/OS and OS/390 Administration (SC26-9931)
- RACF System Programmer's Guide (SC28-1913)
- OS/390 Security Server Enhancements (SG24-5158), available at http://www.redbooks.ibm.com
- Using RACF to Control Access to DB2 Objects, Adrian Lobo, Randy Love, Mark Nelson, zJournal, December 2003/January 2004, available at http://www.zjournal.com/PDF/nelson%20love%20lobo.pdf
- RACF and DB2: Teamed for Security, Michael Jordan, Roger Miller, Mark Nelson, Technical Support Magazine, October, 1997, available at http://www.naspa.com/PDF/98/06-pdf/T9806001.pdf



Summary

Controlling Access to DB2 Objects Using RACF

- Single point of control for administration and auditing
- Ability to define security rules before a DB2 object is created
- Allows security rules to persist when a DB2 object is dropped
- Ability to protect multiple DB2 objects with a single security rule using generic profiles and/or member/grouping profiles
- Eliminates DB2 cascading revoke
- Preserves DB2 privileges and administrative authorities
- Flexibility for multiple DB2 Subsystems
 - One set of RACF classes for multiple DB2 subsystems
 - One set of RACF classes for each DB2 subsystem
- Selectable on an object-by-object basis



Disclaimer

The information contained in this document is distributed on as "as is" basis, without any warranty either express or implied. The customer is responsible for use of this information and/or implementation of any techniques mentioned. IBM has reviewed the information for accuracy, but there is no guarantee that a customer using the information or techniques will obtain the same or similar results in its own operational environment.

In this document, any references made to an IBM licensed program are not intended to state or imply that only IBM's licensed program may be used. Functionally equivalent programs may be used instead. Any performance data contained in this document was determined in a controlled environment and therefore, the results which may be obtained in other operating environments may vary significantly. Users of this document should verify the applicable data for their specific environment.

It is possible that this material may contain reference to, or information about, IBM products (machines and programs), programming, or services that are not announced in your country. Such references or information must not be construed to mean that IBM intends to announce such IBM Products, programming or services in your country.

IBM retains the title to the copyright in this paper as well as title to the copyright in all underlying works. IBM retains the right to make derivative works and to republish and distribute this paper to whomever it chooses.