

>64K Jobs Considerations



SHARE 97, Session 2656

Wednesday, July 25, 2001

Permission is granted to SHARE Inc. to publish this presentation in the SHARE proceedings. IRM retains its right to distribute copies of this presentation to whomever it chooses. Chip Wood
JES2 Design/Development/Service
Poughkeepsie, NY

chipwood@us.ibm.com

>64K jobs challenges



- Increase maximum allowed job number
 - Halfword fields break at 65,536
 - -Jobid format JOBnnnnn breaks at 100,000
 - Job Index Table (JIX)
- Increase limits for JQEs, JOEs, TGs, BERTs
 - Chaining by 3-byte offset
 - ► JOEs break at 161,315
 - ► JQEs break at **167,773** (or less)
 - Checkpoint "track 1" data
 - ► Max checkpoint CTLBs don't fit on track 1
- Single-member warm start!

>64K jobs support



- Internal limits increased
 - -JOBDEF JOBNUM up to 200,000
 - -JOBDEF RANGE up to 999,999
 - -OUTDEF JOENUM up to 500,000
 - -CKPTSPACE BERTNUM up to 500,000
 - -SPOOLDEF TGSPACE=MAX up to 16,580,355
- Limits can now be decreased by operator command
 - Decrease fails if control block at or above new limit is in use
 - Code in compatibility APAR (OW47328) allows decrease to be recognized on down-level member

\$ACTIVATE



■ \$ACTIVATE,LEVEL=Z2

- -LEVEL=Z2 is a required parameter
- Allows new higher limits to be used
- Rebuilds JIX
- Changes job and output queue pointers in checkpoint from offsets to indices
- Remaps JQEs
- Builds additional checkpoint structures
- Updates checkpoint level (\$MSTRVER)

\$D ACTIVATE



\$D ACTIVATE

Displays current checkpoint level

\$d activate \$HASP895 JES2 CHECKPOINT LEVEL IS NOW z/OS 1.2

 Displays whether \$ACTIVATE,LEVEL=Z2 will work or not

\$\frac{1}{2}\$ \$\text{q}\$ activate
\$\text{\$HASP895}\$ JES2 CHECKPOINT LEVEL IS NOW OS/390 RELEASE 4
\$\text{\$HASP895}\$ A TOTAL OF 151 4K RECORDS ARE REQUIRED FOR \$\text{\$ACTIVATE}\$.
\$\text{\$HASP895}\$ ALL INUSE=YES DATA SETS ARE AVAILABLE AND LARGE ENOUGH.
\$\text{\$HASP895}\$ \$\text{\$ACTIVATE}\$ WILL SUCCEED IF ISSUED FROM THIS MEMBER

\$ACTIVATE



- \$ACTIVATE,LEVEL=R4
 - Reduces increased limits, if possible
 - Rebuilds JIX
 - Changes JQE and JOE indices in checkpoint back to offsets
 - Remaps JQEs
 - Updates checkpoint level (\$MSTRVER)
- Also can all-member-warm or all-member-hot start with PARM=UNACT
- Fails if:
 - -Job numbers above 65534 in use
 - -JQEs/JOEs/BERTs/TGs in use above R4 limits
 - ► If not in use, limits are automatically reduced

Determining checkpoint level



- Some code must work differently based on whether \$ACTIVATE level is z2 or R4
 - \$MSTRVER in checkpointed HCT
 - ► **R4** value is \$MSTRVR4 (6)
 - ► **z2** value is \$MSTRV12 (7)

```
CLI $MSTRVER,$MSTRV12 $ACTIVATE at z2 level BL NOTACT Branch if not Branch if so
```

- Many macros/services are updated to make R4/z2 differences transparent
 - -\$#JOE, \$QJQE, \$DOGJQE, \$QLOC
 - -\$QINO, \$QOIN, \$#INO, \$#OIN

Field Changes



- New structures imply many field changes
 - -JQE fields moved to create a 4 byte job number
 - -JQE and JOE offsets converted to indices
 - Queue heads converted from offsets to index
 - SPOOL control blocks continue to use 4-byte offsets
 - ► High order byte is now significant
 - ► WLM service class queue heads remain indices
 - -JQE fields are remapped
- ⇒ ALL AFFECTED FIELDS RENAMED TO CAUSE ASSEMBLY ERRORS IF NOT UPDATED
 - Review migration manual for details

Examining job and output queues



- Use macros to examine job/output queues in exits
 - Logic to determine whether offsets or indices are used is built in
 - \$QJQE runs job queues
 - ► WLM service class queues
 - ► Execution class queues
 - Special queues (\$HARDCPY, CNVT, etc.)
 - -\$#JOE runs output queues
 - SYSOUT class queues
 - ► Queues from JQE
 - ► Queues from Characteristics JOE
 - Special queues (Network, Hold, etc.)

\$QJQE operands



- LOOP=
 - Label generated within macro expansion
 - Branch here to get next JQE
- NOMORE= Where to go when end of queue is reached
- RX= Register for JQE or JQA address
- MODE=
 - -READ Read mode JQA
 - **REAL** Real JQEs (in performance paths only)
- One of the following
 - -TYPE=, CLASS=, SRVCLASS=, CAT=, WSCQ=
- All these options exist prior to z2



To look at all the jobs on a specific execution class queue:

```
CLASS=<8-byte-field>,
       $QJQE
              REG=Rx,
                              Register for JQE address
              MODE=READ,
              LOOP=LABEL1,
                             Label to keep looping
              NOMORE=LABEL2 Where to go at end of queue
        USING JQA, Rx
         cprocess JQE for job>
              LABEL1
                               Loop for more (LOOP=)
LABEL2
        DS
              ОH
                               Done with all JQEs (NOMORE=)
```



To look at all the jobs on a specific WLM service class queue:



To look at all the jobs on a specific non-execution queue:



To look at all the jobs on all execution class queues:

```
SLR Ry, Ry N
NEXTCAT $DOGCAT ACTION=FETCHNEXT,
                                  No previous CAT
                CAT=(Ry),
                                   Previous CAT
                ERRET=LABEL2
                                   Where to go if no more CATs
               Ry, R1
CAT= (Ry),
                                   Copy CAT address
        LR
        $QJQE
                REG=Rx,
                                   Register for JQE address
                MODE=READ,
                LOOP=LABEL1,
                                   Label to keep looping
                NOMORE=NEXTCAT
                                  Where to go at end of queue
         USING JQA, Rx
          cprocess JQE for job>
                LABEL1
                                   Loop for more (LOOP=)
LABEL2
         DS
                OН
                                  Done with all JQEs
```



■ To look at all the jobs on all queues:

```
SLR Ry, Ry NNEXTCAT $DOGCAT ACTION=FETCHNEXT,
                                  No previous CAT
                CAT=(Ry),
                                 Previous CAT
                ALLQUES=YES
                                  or... ALLQUES= (YES, REBLD)
                ERRET=LABEL2
                                  Where to go if no more CATs
        LR
                Ry,R1
        $QJQE CAT= (Ry),
                REG=Rx,
                                  Register for JQE address
               MODE=READ,
                LOOP=LABEL1,
                                  Label to keep looping
                NOMORE=NEXTCAT
                                  Where to go at end of queue
         USING JQA, Rx
         cprocess JQE for job>
               LABEL1
                                  Loop for more (LOOP=)
LABEL2
         DS
                OН
                                 Done with all JQEs
```

\$#JOE operands



- LOOP=
 - Label generated within macro expansion
 - Branch here to get next JQE
- NOMORE=
 - -Where to go when end of queue is reached
- **RX**=
 - Register for JOE address
- One of the following
 - -Q=, JQE=, CHAR=
- Most of these operands are NEW in z2



To look at all the JOEs associated with a particular JQE:

```
$#JOE JOE=<jqe-address>,
    REG=Rx, Register for JOE address
    LOOP=LABEL1, Label to keep looping
    NOMORE=LABEL2 Where to go at end of queue

USING JOE, Rx
.
. 
    Process JOE>
.
    B LABEL1 Loop for more (LOOP=)

LABEL2 DS OH Done with all JOEs (NOMORE=)
```



To look at all the Work JOEs associated with a particular Char JOE:



■ To run a special JOE queue (hold, network):

\$#JOE Q=JOTHOLDI, Hold queue
REG=Rx, Register for JOE address
LOOP=LABEL1, Label to keep looping
NOMORE=LABEL2 Where to go at end of queue

USING JOE, Rx

B LABEL1 Loop for more (LOOP=)

LABEL2 DS OH Done with all JOEs (NOMORE=)



To look at Work JOEs on a specific SYSOUT class queue:

 Requires multiple calls (DEST=LOC, DEST=RMT, DEST=USE) to run all queues for a class

Helper macros



- \$QINO JQE index to offset
 - Input: JQE index/offset (mode dependent)
 - -Output: JQE offset
- \$QOIN JQE offset to index
 - Input: JQE offset
 - Output: JQE index/offset (mode dependent)
- \$#INO JOE index to offset
 - Input: JOE index/offset (mode dependent)
 - Output: JOE offset
- \$#OIN JOE offset to index
 - Input: JOE offset
 - Output: JOE index/offset (mode dependent)

JOE to JQE



To find the JQE associated with a particular JOE:

	ICM N \$QINO	R5,B'0111',JOEJQEI R5,\$ZEROFFF R=R5	Get JQE index from JOE Clear hi-order byte Index to offset
+	CLI	\$MSTRVER,\$MSTRV12	Br if already
+	JL	INO2830	have an offset
+	MH	R5, \$JQELEN	else index->offset
+INO2830	DS	ОН	
	AL	R5.SJOBOPTR	Convert offset to addres

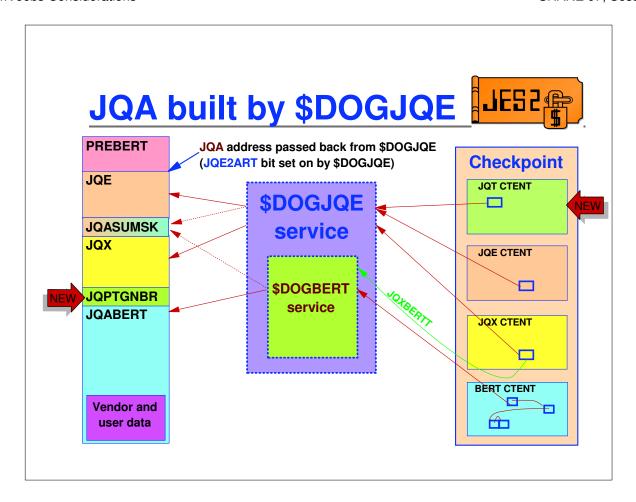
-\$QINO:

- ► Determines, based on mode, whether the value is an offset or an index
- ▶ If an index, converts to an offset

Job number fields



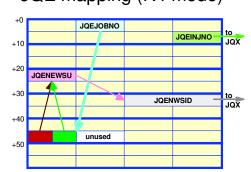
- SPOOL control blocks
 - -2 reserved bytes before xxxJOBNO reclaimed
 - New 4-byte field renamed to xxxJBNUM
- In-storage control blocks
 - Most are expanded and converted to 4-byte fields
- JQE
 - No room for 4-byte job number in R4 JQE
 - No room for 4-byte initial job number in R4 JQE
 - \$ACTIVATE moves some fields around in JQE
 - ⇒ JQAs **ALWAYS** map using Z2 mode JQE mapping




JQE field remapping



JQE mapping (R4 mode)



JQE mapping (z2 mode)



\$ACTIVATE,LEVEL=Z2 - remaps R4 fields to z2 fields **\$ACTIVATE,LEVEL=R4** - remaps z2 fields to R4 fields

\$DOGJQE always copies data to z2 fields in artificial JQE (JQA), regardless of current mode

JQE Field remapping



- JQEJOBNO, JQEINJNO, and JQENEWSU all require increase from 2 to 4 bytes
 - ► JQEJOBNO -> JQEJBNUM
 - ► JQEINJNO -> JQXIJNUM
 - ► JQENEWSU -> JQENWUSE
- Moving these fields displaces other rarely referenced fields
 - ► JQEARMID -> JQEARMMI
 - ► JQEWSLOK -> JQEWSLCK
 - ► JQENWSID -> JQXNWSID
- Always use new field names in JQA
- Use new fields in real JQE in z2 mode
- Use old fields in real JQE in R4 mode
 - ► Reference by old field name + R4

JQE field remapping



- Current job number is the only commonly referenced field
- Use new \$JQEJNUM macro to find job number

- \$JBIDBLD macro allows new JQE= specification
 - Uses \$JQEJNUM internally to get job number from JOF

JOBID format



- JOBID format changed based on upper limit of JOBDEF RANGE= high value
 - -< 100,000 then format unchanged (JOBnnnnn)</p>
 - ->= 100,000 then format is **J**nnnnnn
 - ► STCnnnnn becomes Snnnnnnn
 - ► TSUnnnnn becomes Tnnnnnnn
- Note: transition period if job number range increased above 99,999 via \$T command
 - -SPOOL and running jobs will have old format
 - Operator commands new format
 - -SMF records could contain either format
 - Transition period also exists when decreasing range

Converting jobids



- \$JBIDBLD macro
 - Converts binary job number to EBCDIC job id
 - Understands all rules for which form to use
 - -Input:
 - ► JQE=, JOBNUM=, or JNUMREG=
 - ► JOBTYPE= determines whether J, S, or T
 - ► Optional with JQE=
 - -Output:
 - ► JOBID= 8 byte field for job id
 - Example:

\$JBIDBLD JQE=(R6), JQE address in register 6
JOBID=\$DOUBLE Return job id in field \$DOUBLE

Converting jobids



- TSCNVJB service (\$CALL)
 - Converts EBCDIC job id to binary job number
 - Understands all forms of job id
 - -Input:
 - ► Register 0 length of job id field
 - ► Register 1 address of job id field
 - -Output:
 - ► Register 0 binary job number
 - Example:

\$CALL TSCNVJB, Convert job id to binary PARMO=L'JCTJOBID, Length of job id field Address of job id field

JOBID format



- Jobs from NJE or spool offload can use new job id format regardless of JOBDEF RANGE if:
 - -Original job number >99,999
 - -JOBDEF RASSIGN=YES
 - Original job number available
- If this is a problem
 - Set **JOBDEF RANGE** to desired range
 - Set JOBDEF RASSIGN=NO

Data structures - JIX



- JIX Job Index Table
 - R4 mode 32K or 64K 2-byte entries 1 per possible job number
 - ► Index into table by job number
 - ► 2 byte index of job for that job number
 - -Z2 mode 64K 4-byte entries hash table
 - ► Hash value is low 2-bytes of job number
 - ► Chained via JQXNJIXI (3-byte index)
- Change is transparent if \$QLOC used

\$QLOC performance



- Pre-z2 Many processes used \$QLOC in a loop to find all jobs in system
 - Much slower now that max job number is 999,999 (and could increase to 9,999,999 in the future)
- Solution 1:
 - Use \$QJQE to run all queues (if job number is not important)
- Solution 2:
 - New \$QLOCNXT macro to locate the job with the next highest job number (if order is important)
 - ► Input: JOBNUM= or JQE=
 - Output: Real JQE address of job with next highest job number

Data structures - JQT



- Prior to z2:
 - Master checkpoint record contained 2000 "JQE extensions"
 - Contains count of track groups used by executing job
 - Prevents checkpoint of JQE every time a track group is allocated
 - Reduces amount of checkpoint data written
 - -JQETGNUM contains either:
 - Count of track groups (high bit off)
 - ► Offset of JQE extension (high bit on)
 - Overflow bit (JQE6TGAE) turned on at 32K Track groups
 - Problem: More extensions are needed

Data structures - JQT



- Prior to \$ACTIVATE,LEVEL=Z2, same structure used
 - -JQETGNUM renamed to JQETGNBR
- After \$ACTIVATE,LEVEL=Z2
 - New JQT checkpoint CTENT with 20000 entries is used
 - ▶ JQT contains TG count modulo 32768
 - -JQETGNBR contains
 - ► Index of JQT (high bit on)
 - ► Track group count modulo 32768 (high bit off)
 - JQXTGRP contains number of times count has wrapped in either case
 - -JQE6TGAE set after 8,388,607 track groups

Counting track groups



- Code that relies on the count of the number of track groups must deal with both R4 and z2 mode
 - New field in JQA: JQPTGNBR
 - Composite of JQXTGWRP and value from JQT/JQE/JQE extension
 - Always filled in, regardless of mode
 - -JQE6TGAE (overflow bit) is set when
 - ► Job has allocated >8,388,607 track groups
 - ► Job has allocated >32767 track groups prior to \$ACTIVATE, LEVEL=Z2
 - ► Job has allocated >32767 track groups prior to \$ACTIVATE, LEVEL=R4

Migration summary



- Lots of field names have changed
 - Field size or usage has also changed
 - ► 4-byte job numbers
 - ▶ JQE remapping
 - Offsets changed to indices
 - ⇒ Just changing to use new names is not sufficient
 - ⇒ JQAs <u>ALWAYS</u> use new z2 mapping
 - ⇒ Services are provided (\$QJQE, \$#JOE, \$JQEJNUM, \$QLOC, etc.) to make most tasks easier
- Job id format changed from JOBnnnnn to Jnnnnnn
 - ⇒ Check automation and SMF records
 - ⇒ Both flavors of job id used in transition periods

Migration summary



- \$ACTIVATE,LEVEL=R4 makes return to R4 mode easier if there is a problem
 - ⇒ Can fail if new limits are in use
 - ⇒ JQE, JOE, BERT limits can be decreased via \$T
 - **→ JOBDEF RASSIGN=NO** can be used to force job numbers within specific limits (1-64K or 1-99999, for example)
- IBM recommends running in z2 mode for a while before implementing new limits
- Read the migration manual carefully!!!

Appendix

Data transformations (JQE chaining)



■ JQE offsets fields changed to JQE indexes

Old name	New name	Length
\$JQFREE in \$HCT	\$JQFREEI	4 bytes
\$JQHEADS in \$HCT	\$JQHEADI	47*4 bytes
\$JQRBLD in \$HCT	\$JQRBLDI	4 bytes
JOEJQEB in \$JOE	JOEJQEI	3 bytes
JQENEXTB in \$JQE	JQENEXTI	3 bytes
CATQHEAD in \$CAT	CATQHDI	4 bytes

Data transformations (JOE chaining)



■ JOE offsets fields changed to JOE indexes

Old name	New name	Length
JOTFREQ in \$JOT	JOTFREQI	4 bytes
JOTCHRQ in \$JOT	JOTCHRQI	4 bytes
JOTPURGQ in \$JOT	JOTPRGQI	4 bytes
JOTHOLDQ in \$JOT	JOTHLDQI	4 bytes
JOTCLSQ in \$JOT	JOTCLSQI	3*36 bytes
JOTNTWKQ in \$JOT	JOTNTWQI	4 bytes
JOTRDYWQ in \$JOT	JOTRDWQI	4*JOTNUMWQ
JOTRBLDQ in \$JOT	JOTRBLQI	4 bytes
JQEJOEB in \$JQE	JQEJOEI	3 bytes
JOENEXTB in \$JOE	JOENEXTI	3 bytes
JOEPREVB in \$JOE	JOEPREVI	3 bytes
JOEJQNXB in \$JOE	JOENXJQI	3 bytes
JOECHARB in \$JOE	JOECHARI	3 bytes
JOECHNXB in \$JOE	JOECHNXI	3 bytes
JOEWKPTB in \$JOE	JOEWKPTI	3 bytes
JOENETCH in \$JOE	JOENETCI	4 bytes



■ Job number fields changed from 2 to 4 bytes

Old field name	New field name	Control block
CRXJOBNO	CRXJBNUM	\$COMWORK
DCNVJBNO	DCNVJNUM	\$DTECNV
FAXBCJP	FAXBJCJP	\$FSAXB
GTWJQNUM	GTWJBNUM	\$GTW
GTWJQEMX	GTWJQMAX	\$GTW
GTWJQEFR	GTWJQFRE	\$GTW
JIBJOBNO	JIBJBNUM	\$JIB
JNEWJQE	JNEWJNUM	\$JNEW
PSOJOBNO	PSOJBNUM	\$PSO
ROTEJBNR	ROTEJNUM	\$ROTT
SFRJBNO	SFRJBNUM	\$SFRB
SSWJOBNO	SSWJBNUM	\$SFSWORK
SJBJOBNO	SJBJBNUM	\$SJB
TTEJOBNO	TTEJBNUM	\$TTE



■ Job number equates changed from 2 to 4 bytes

Old name	New name	New value	Control block
DSIDJBNO	DSIDJNUM	EQU 0,4	\$FSIEQU
\$MAXJBNO	\$MAXJNUM	EQU 999999	\$HASPEQU
\$MAXJQES	\$MAXNJQE	EQU 200000	\$HASPEQU
COFSEC	COFSEC	COFOPT2+1,4	\$COMWORK



 2 byte job number fields in SPOOLed control blocks changed to use preceeding 2 byte reserved fields

Old field name	New field name	Control block
HDBJOBNO	HDBJBNUM	\$BUFFER
CHKJOBNO	CHKJBNUM	\$CHK
IOTJOBNO Note: also delete the	IOTJBNUM	\$IOT
IOTJBNMB equate		
JCTJOBNO	JCTJBNUM	\$JCT
NHSJOBNO	NHSJBNUM	\$NHSB
OCTJOBNO	OCTJBNUM	\$OCT
SWBJOBNO	SWBJBNUM	\$SWBIT
&S.JOBNO	&S.JBNUM	\$SPID



2 bytes job number fields moved to create 4 byte fields

Old 2 byte field name	New 2 byte field name	4 byte field name	Control block
DASJOBNO	DASJOBNO_R4	DASJBNUM	\$DAS
\$MAXJOBS	\$MAXJOBS_R4	\$JQENUM	\$HCT
\$JQEFREC	\$JQEFREC_R4	\$JQEFRCN	\$HCT
JCTINJNO	Field deleted	Field deleted	\$JCT
JQEJOBNO	JQEJOBNO_R4	JQEJBNUM	\$JQE
JQEINJNO	JQEINJNO_R4	JQXIJNUM	\$JQE

■ Fields moved to create 4 byte fields

Old field name	New field name (R4 mode)	New field name (z2 mode/JQA)	Control block
JQEARMID	JQEARMID_R4	JQEARMMI	\$JQE
JQEWSLOK	JQEWSLOK_R4	JQEWSLCK	\$JQE

Data transformations (JESNEWS)



■ Fields updated to support JESNEWS

R4 field name	Change	Control block
JOEJNEWS	Name changed to JOEJNEWL. In R4 mode, job number. In z2 mode, JESNEWS level	\$JOE
JQENEWSU	JQENEWSU_R4 in R4 mode (2 bytes) JQENWUSE in z2 mode (4 bytes)	\$JQE
JQEJOEID (for JESNEWS JQE only)	JQENWSID_R4 in R4 mode JQXNWSID in z2 mode	\$JQE
JNEWJQE	Name change to JNEWJNUM (4 bytes)	\$JNEW
JNEWLEVL	Size changed to 4 bytes	\$JNEW